American Life











From farm-to-décor looks to rustic luxe, AMERICAN LIFE evokes a sense of community, easy living and authentic craftsmanship.



Elements



From farm-to-décor looks to rustic luxe, AMERICAN LIFE evokes a sense of community, easy living and authentic craftsmanship.

Roslyn County: This classic farm-to-décor collection offers heirloom quality and hand-crafted appeal with a simple style that demonstrates how Americans are living. Roslyn County is crafted in Walnut and Hickory, waxed and luxurious to the hand. Embracing authenticity, Roslyn County offers several intentionally 'deconstructed' pieces to create a sincere, approachable style. The most iconic piece is the Deconstructed Upholstered Bed. In addition to the bed, other deconstructed pieces include an upholstered dining bench, office tilt-swivel chair, counter stool and a host chair. In all of

these pieces, exposed rails and beams create drama on the back, allowing the pieces to float in the room.





Roslyn County's bigscale pieces will be at home all across America. Trestle bases, planking, rake-back spindles and marguetry add interest to the simple lines of Roslyn County. Metal-bar hardware in an oil-rubbed bronze finish with bolts on the ends complete the look.

Urban Elevation: This rustic luxe collection will appeal to sophisticated professionals who want to capture the serenity of hometown charm and tranquil atmospheres wherever they live. In a smaller-scale approach, Urban Elevation is crafted of resawn Maple, waxed and luxurious, along with waxed aluminum, small nails and solid maple hardware with exposed bolts. Soft, aluminum-wrapped legs distinguish the dining table, along with metal accents on other pieces. Adding to the serene, light color palette is a white plaster accent finish on several pieces including a chest and entertainment center, providing a cool contrast with the maple finish and the maple hardware with rustic bolts.





Quality _____

Drawer Construction & Operation

- Full height, full depth and full width drawers for maximum storage capacity.
- All drawers have strong, time-tested English or French dovetail construction, for years of problem-free use.
- Plywood drawer bottoms are attached to plywood drawer sides for strength and durability.
- Our top-of-the-line bedroom collections include bottom drawers on major case pieces that are cedar-lined for the aromatic benefit and preservation of clothing.
- Some night stands offer receptacles on the back of case.



Detail of felt lined drawer



Detail of cedar-lined bottom drawer



Drawer finished on bottom and sides

Quality From Start To Finish

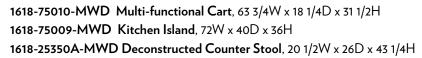
Of all the aspects of wood furniture, the finish most visibly reflects its character, quality and style. While the finish is one of the last things we do, it's the first thing you see. That's why at Hooker, we utilize a multiplestep finish process of up to 16 finish steps. This results in an unsurpassed clarity, depth and color richness and durability to our finishes. Through handcraftsmanship such as rubbing and padding, our finishes "feel" as good as they look, with a smoothness that is delightful to the touch.

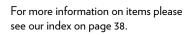
Wood & Veneer Construction

Many of our furniture items are constructed of hardwood solids and veneers or hand-painted finishes over durable wood products such as medium density fiberboard (MDF) and particle board. MDF and particle board are used in quality furniture for areas that need to be stable, such as large surfaces. These durable wood products do not expand and contract with heat and cold and do not absorb moisture as much as solid wood, which results in stronger and longer-lasting furniture. Due to a wide variety of wood species and decorative designs used in our furniture styles, variations in construction are possible.







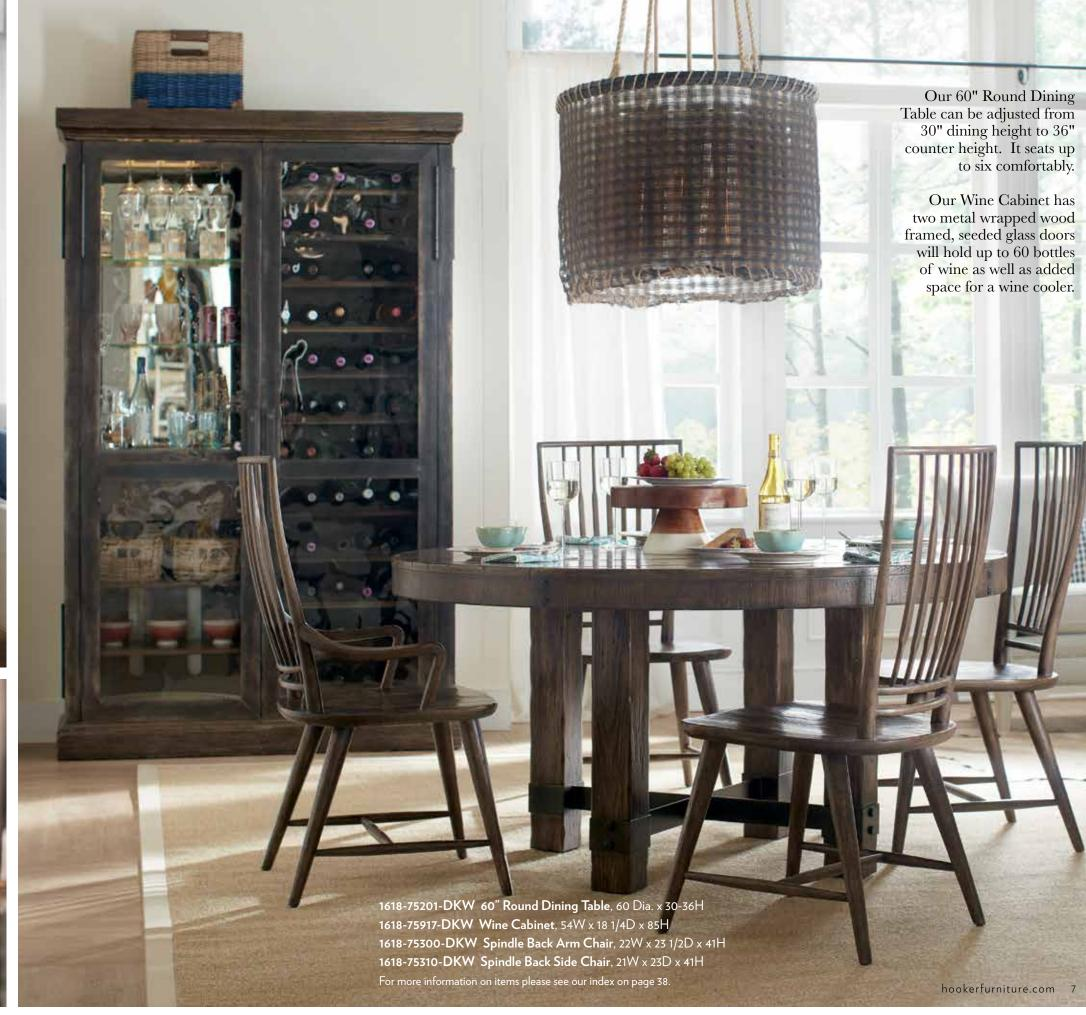




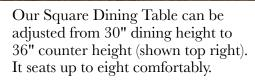












1618-75205-MWD Square Dining Table, 60W x 60D x 30-36H 1618-75300A-MWD Spindle Back Arm Chair, 22 1/4W x 24 1/4D x 41 3/4H 1618-75310A-MWD Spindle Back Side Chair, $21W \times 23D \times 41H$ 1618-75906A-DKW Bunching Display Cabinet, $42W \times 18D \times 82H$ 1618-75900-DKW Buffet, 84W x 20 3/4D x 42 1/4H

Shown above 1618-25350A-MWD Deconstructed Counter Stool 20 1/2W x 26D x 43 1/4H













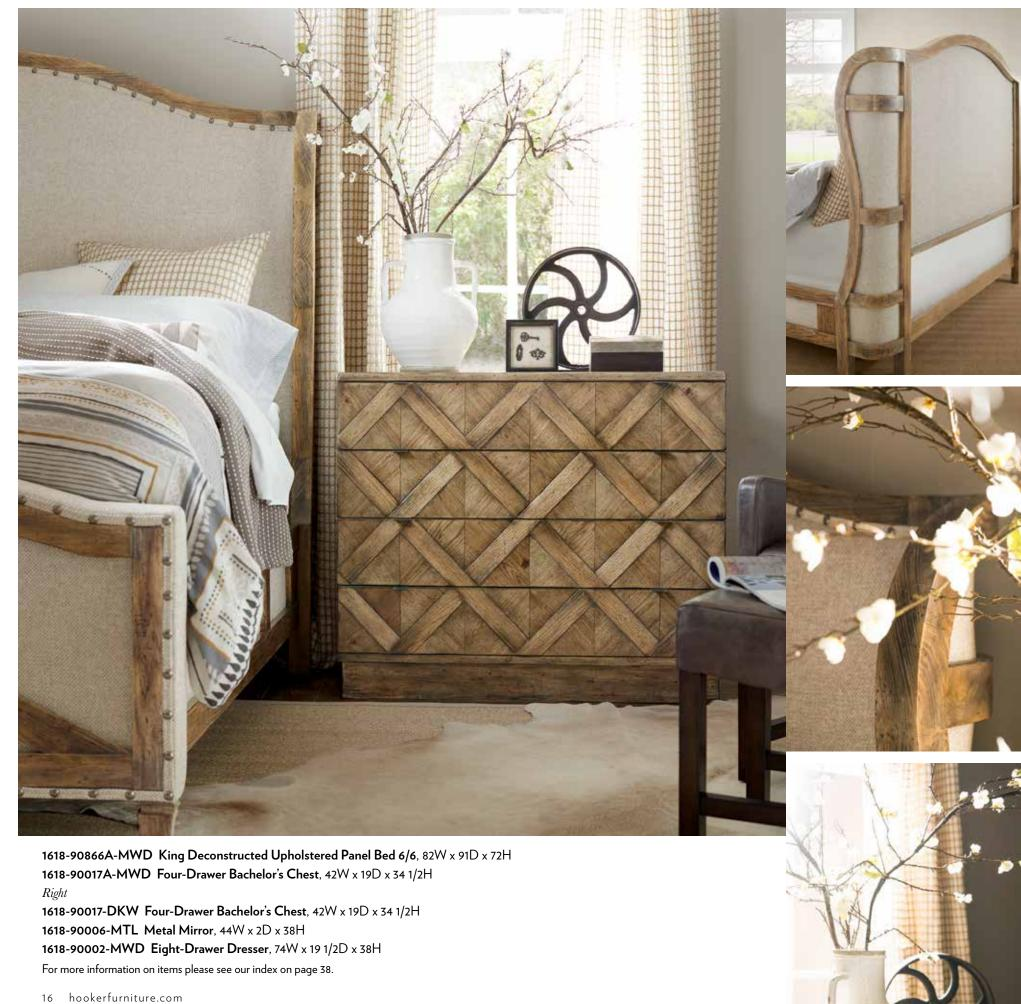

































































1620-75213-LTBR 54" Metal Dining Table 54 Dia. x 30H

1620-35001-LTBR Upholstered Dining Chair $24W \times 25 \text{ 1/2D} \times 35H$

1620-90007-LTBR Round Mirror 39 1/2 Dia. x 2D

1620-75903-LTBR Sideboard 74W x 18D x 34H

For more information on items please see our index on page 38.







1620-55488-WH Low Entertainment Console, $88W \times 19 \text{ 1/2D} \times 28H$

1620-50001-LTBR Nesting/Storage Table, Storage box: 19 $7/8W \times 18D \times 18H$ / Table: 24W x 18D x 24H

1620-80110-LTBR Square Ottoman/Cocktail Table, $40W \times 40D \times 181/4H$

7083-002 Langston 3 over 3 Sofa, $88W \times 41D \times 36 1/2H$, See sammoore.com for more information.

4730 Easy Breezy Chair, See sammoore.com for more information.

For more information on items please see our index on page 38.








DINING ROOM



Top View of 1618-75207-DKW Trestle Dining Table with Two 21" Leaves extends to 132"



Top View of 1620-75200-LTBR 72"Metal Leg Table with Two 22" Leaves extends to 116"



Top View of 1618-75009-MWD Kitchen Island



Top View of 1618-75205-MWD Square Dining Table



Top View of 1620-75213-LTBR 54" Metal Dining Table Also available: 1620-75213A-LTBR 44" Metal Dining Table



Top View of 1618-75201-DKW 60" Round Dining Table



1618-75201-DKW 60" Round Dining Table

Poplar and Hardwood Solids with Black Walnut Veneer and Metal Caps; Height is adjustable from 30" to 36"; Will seat up to six. 60 Dia. x 30-36H (152 x 76-91 cm) shown on page 6, 7, 10



1618-75207-DKW Trestle Dining Table with Two 21" Leaves

Poplar and Hardwood Solids with Black Walnut Veneer and Aluminum Sheet; Includes a rail system for adding/removing leaves that will cause the support legs to move in/out. Server tray included with table.; Will seat twelve with both leaves in place. Will seat eight with no leaves in place.

Table extends to 132" (335 cm) with both leaves in place. 90W x 44D x 30H (229 x 112 x 76 cm)

shown on page 2, 3



1618-75205-MWD Square Dining Table

Poplar and Hardwood Solids with Pecan Veneer, Metal Caps and Aluminum Sheet; Height is adjustable from 30" to 36"; Will seat up to eight. 60W x 60D x 30-36H (152 x 152 x 76-91 cm) shown on page 8, 9



1620-75200-LTBR

72"Metal Leg Table with Two 22" Leaves

Poplar, Maple and Hardwood Solids with Aluminum Sheet; Will seat 10 with both leaves in place. Note that the 1620-75800-LTBR chairs will only go approximately 12" under the table apron. Table extends to 116" (295 cm) with both leaves in place

72W x 40D x 30H (183 x 102 x 76 cm) shown on page 31



1620-75213A-LTBR 44" Metal Dining Table

Poplar, Maple and Hardwood Solids with Aluminum Sheet; Will seat up to four chairs. 44 Dia. x 30H (112 x 76 cm) shown on page 32



1620-75213-LTBR 54" Metal Dining Table

Poplar, Maple and Hardwood Solids with Aluminum Sheet. Will seat up to six chairs. 54 Dia. x 30H (137 x 76 cm) shown on page 33



1618-75009-MWD Kitchen Island Poplar and Hardwood Solids with Pecan Veneer Can also be used as a dining table or desk

72W x 40D x 36H (183 x 102 x 91 cm) shown on page 4, 5



1618-75010-MWD Multi-functional Cart

Poplar and Hardwood Solids with Pecan Veneer Two doors with one adjustable shelf behind each, five drawers - top LSF and RSF have drop in felt liner, top middle drawer has removable jewelry tray, finished on all sides, casters. Fits underneath kitchen island for added storage. 63 3/4W x 18 1/4D x 31 1/2H (162 x 46 x 80 cm) shown on page 4, 5, 13



1618-75900-DKW Buffet

Poplar and Hardwood Solids with Black Walnut, Maple. Pecan and White Oak Veneers and Four doors that are reversible with wood or burlap, two adjustable shelves behind each set of doors, one drawer behind each set of doors, LSF drawer has drop in felt silverware tray, RSF drawer has drop in felt liner, doors have soft close hinaes

84W x 20 3/4D x 42 1/4H (213 x 53 x 107 cm) shown on page 8, 10, 11



1620-75903-LTBR Sideboard

Poplar, Maple, Beech and Hardwood Solids with Maple and White Oak Veneers and Aluminum Sheet; Two doors with one adjustable shelf behind, four drawers, ventilated backpanel, sof close hinges 74W x 18D x 34H (188 x 46 x 86 cm) shown on page 30, 33



1618-75917-DKW Wine Cabinet

Poplar and Hardwood Solids with Black Walnut and White Oak Veneer, Seeded Glass, Antique Mirror, Aluminum Sheet and Pebble Stone

Two metal wrapped wood framed seeded glass doors, one drawer with drop in felt liner, two adjustable shelves behind LSF door, ten adjustable/reversible shelves behind RSF door (flat on one side and wine rack that holds up to six bottles on the opposite side), two fixed shelves on RSF (3rd and 8th from the top), two adjustable glass shelves, removable back panel in the LSF lower section to add a wine cooler (cooler will protrude slightly out the back of the unit) one electrical outlet, one light, pebble stone work surface, five slot wine glass rack in upper LSF section, RSF will hold up to 60 bottles of wine 54W x 18 1/4D x 85H (137 x 46 x 216 cm) shown on page 6, 7



1618-75906A-DKW **Bunching Display Cabinet**

Poplar and Hardwood Solids with Black Walnut Veneers and Seeded Glass Two wood framed doors with seeded glass and fretwork overlay, three adjustable wood framed glass shelves, one fixed wood framed glass shelf (3rd from top), one light controlled by three intensity touch switch 42W x 18D x 82H (107 x 46 x 208 cm) shown on page 8, 13



1618-75906-MWD

Bunching Display Cabinet Poplar and Hardwood Solids with Pecan Veneer and Seeded Glass Two wood framed doors with seeded glass and fretwork overlay, three adjustable wood framed glass shelves, one fixed wood framed glass shelf (3rd from top), one light controlled by three intensity touch switch

42W x 18D x 82H (107 x 46 x 208 cm)

shown on page 3, 13



1618-75019-DKW **Upholstered Dining Bench**

Rubberwood and Hardwood Solids with Fabric: Abbey 69W x 24 3/4D x 38 1/4H (175 x 63 x 97 cm) shown on page 2, 3



1618-75300-DKW Spindle Back Arm Chair

Poplar. Rubberwood and Beech Solids 22W x 23 1/2D x 41H (56 x 60 x 104 cm) shown on page 6

1618-75310-DKW Spindle Back Side Chair

Poplar, Rubberwood and Beech Solids 21W x 23D x 41H (53 x 58 x 104 cm) shown on page 7



1618-75300A-MWD Spindle Back Arm Chair

Poplar, Rubberwood and Beech Solids 22 1/4W x 24 1/4D x 41 3/4H (57 x 62 x 106 cm) shown on page 9

1618-75310A-MWD Spindle Back Side Chair

Poplar, Rubberwood and Beech Solids 21W x 23D x 41H (53 x 58 x 104 cm) shown on page 8



1620-75800-LTBR Low Windsor Arm Chair

Rubberwood and Poplar Solids with Metal 22 1/2W x 23 1/2D x 32 1/4H (57 x 60 x 82 cm) shown on page 31



1618-75710-DKW Deconstructed Upholstered Side Chair

Rubberwood and Hardwood Solids with Fabric: Abbey 20W x 25 3/4D x 41 1/2H (51 x 65 x 105 cm) shown on page 2, 3



1618-75500-DKW Deconstructed Upholstered Host Chair

Rubberwood and Hardwood Solids with Fabric: Abbey 25 1/4W x 28 1/4D x 45H (64 x 72 x 114 cm) shown on page 3



1620-75410-LTBR **Upholstered Side Chair**

Rubberwood and hardwood Solids with Maple Veneer and Fabric: Castle 21 1/4W x 25D x 34 1/4H (54 x 64 x 87 cm) shown on page 32, 37



1620-75600-LTBR Upholstered Arm Chair

Rubberwood and Hardwood Solids withFabric: Castle 23W x 23 1/2D x 36 1/2H (58 x 60 x 93 cm) shown on page 31



1620-35001-LTBR Upholstered Dining Chair

Rubberwood and Hardwood Solids with Fabric: Castle 24W x 25 1/2D x 35H (61 x 65 x 89 cm) shown on page 33



1618-25350-DKW Deconstructed Counter Stool

Rubberwood and Hardwood Solids with Copper, Fabric: Abbey; Copper foot Rest 20 1/2W x 26D x 43 1/4H (52 x 66 x 110 cm) shown on page 10



1618-25350A-MWD Deconstructed

Counter Stool

Rubberwood and Hardwood Solids with Copper and Fabric: Abbey; Copper foot rest 20 1/2W x 26D x 43 1/4H (52 x 66 x 110 cm) shown on page 4, 5, 9

BEDROOM



1618-90006-MTL Metal Mirror

Poplar and Hardwood Solids with Mirror and Aluminum Sheet; Beveled Mirror 44W x 2D x 38H (112 x 5 x 97 cm) shown on page 15, 17



1618-90008-DKW Landscape Mirror

Poplar and Hardwood Solids with Mirror Beveled Mirror 46W x 3D x 37 3/4H (117 x 8 x 96 cm) shown on page 18



1620-90007-LTBR Round Mirror

Maple and Hardwood Solids with Mirror and Aluminum Sheet 39 1/2 Dia. x 2D (100 x 5 cm) shown on page 29, 30, 32, 33



1620-90009-LTBR Landscape Mirror Maple and Hardwood Solids with Mirror

46W x 1 1/2D x 39H (117 x 4 x 99 cm) shown on page 27

40 hookerfurniture.com hookerfurniture.com 41



1618-90015A-DKW

Three-Drawer Nightstand

Poplar and Hardwood Solids with Black Walnut. Cedar, Maple and White Oak Veneers; Three drawers, top has drop in felt liner, bottom has cedar lined bottom, one live USB port and three electrical outlets, three stage touch dimmer switch on each side of case, one light underneath, cord clip 36W x 18 3/4D x 32 1/4H (91 x 48 x 82 cm) shown on page 19



1618-90116-MWD

Three-Drawer Nightstand

Poplar and Hardwood Solids with Pecan, Maple, Cedar and White Oak Veneers Three drawers, top has drop in felt liner. bottom has cedar lined bottom, one live USB port and three electrical outlets, three stage touch dimmer switch on each side of case, one light underneath, cord clip 36W x 18D x 32H (91 x 46 x 81 cm) shown on page 14



1620-90216-LTBR Three-Drawer Nightstand

Poplar and Hardwood Solids with Maple. White Oak and Cedar Veneers Three drawers, top drawer has drop in felt liner, bottom drawer has cedar lined bottom, one live USB port and three electrical outlets, three stage touch dimmer switch on each side of case, one light underneath, cord clip 32W x 18 1/4D x 29 1/2H (81 x 46 x 75 cm)



shown on page 28

1620-90317-LTBR Three-Drawer Nightstand

Poplar and Hardwood Solids with Maple, White Oak and Cedar Veneers and Aluminum Sheet; Three drawers, top has drop in felt liner, bottom has cedar lined bottom, one live USB port and three electrical outlets, cord clip 22W x 18D x 32 1/2H (56 x 46 x 83 cm) shown on page 26, 29



1618-90017-DKW

Four-Drawer Bachelor's Chest

Poplar and Hardwood Solids with Black Walnut, Maple, Cedar and White Oak Veneers; Four drawers, top has drop in felt liner, bottom has cedar lined bottom, one live USB port and three electrical outlets, cord clip 42W x 19D x 34 1/2H (107 x 48 x 88 cm) shown on page 17



1618-90017A-MWD Four-Drawer Bachelor's Chest

Poplar and Hardwood Solids with Black Walnut, Maple, Cedar and White Oak Veneer; Four drawers, top has drop in felt liner, bottom has cedar lined bottom, one live USB port and three electrical outlets, cord clip 42W x 19D x 34 1/2H (107 x 48 x 88 cm) shown on page 16



1618-90010-DKW Six-Drawer Chest

Poplar and Hardwood Solids with Black Walnut, Cedar, Maple and White Oak Veneers; Six drawers, top drawer has drop in felt liner, bottom drawer had cedar lined bottom 42W x 21D x 63H (107 x 53 x 160 cm)



1620-90210-LTBR Seven-Drawer Chest

Poplar, Beech and Hardwood Solids with Maple, White Oak and Cedar Veneers and Aluminum Sheet; Seven drawers, both top drawers have drop in felt liner, bottom drawer has cedar lined bottom 40W x 19D x 59 1/2H (102 x 48 x 151 cm)



1620-90101-WH Three-Drawer Chest

Maple, Beech and Hardwood Solids with Maple, White Oak and Cedar Veneers; Three drawers, top two drawers have two removable dividers, bottom drawer has one removable divider and cedar lined bottom 54W x 18D x 36H (137 x 46 x 91 cm) shown on page 29, 32



1618-90011-DKW Eight-Drawer Dresser

Poplar and Hardwood Solids with Black Walnut, Cedar, Maple and White Oak Veneers Eight drawers, top LSF has drop front and drop in felt liner, top RSF has removable felt jewelry tray, both bottom drawers have cedar lined bottom 74W x 20 1/2D x 44 1/4H (188 x 52 x 112 cm) shown on page 18



1618-90002-MWD Eight-Drawer Dresser

Poplar and Hardwood Solids with Pecan, Cedar, Maple and White Oak Veneers Eight drawers, top LSF has drop front and drop in felt liner, top RSF has removable felt jewelry tray, both bottom drawers have cedar lined bottom 74W x 19 1/2D x 38H (188 x 50 x 97 cm) shown on page 17



1620-90202-LTBR Eight-Drawer Dresser

Poplar, Maple and Hardwood Solids with Maple, White Oak and Cedar Veneers; Eight drawers, top LSF drawer has drop in felt liner, drop front, top RSF drawer has removable felt jewelry tray, both bottom drawers have cedar lined bottom 68W x 19D x 38H (173 x 48 x 97 cm) shown on page 27



1620-90203-LTBR Eight-Drawer Bureau

Maple and Hardwood Solids with Maple, White Oak and Cedar Veneers and Aluminum Sheet Eight Drawers are all metal wrapped, top LSF drawer has drop front and drop in felt liner, top middle drawer has drop in felt liner, top RSF drawer has removable felt jewelry tray, both bottom drawers have cedar lined bottom 56W x 19D x 42H (142 x 48 x 107 cm) shown on page 29



Deconstructed Upholstered Bed

Poplar and Hardwood Solids with Black Walnut Veneers, Fabric: Abbey and Nailheads Bed is designed to float in a room, back of headboard has gimp welt.

1618-90850-DKW Queen Deconstructed Upholstered Panel Bed 5/0 67W x 90D x 68 1/2H (170 x 229 x 174 cm)

1618-90860-DKW California King Deconstructed Upholstered Panel Bed 6/0 83W x 93 1/4D x 72 1/4H (211 x 237 x 184 cm)

1618-90866-DKW King Deconstructed Upholstered Panel Bed 6/6 83W x 90D x 72 1/4H (211 x 229 x 184 cm)

shown on page 18, 19



Deconstructed Upholstered Bed

Poplar and Hardwood Solids with Pecan Veneer, Fabric: Abbey and Nailheads Bed is designed to float in a room, back of headboard has gimp welt.

1618-90860A-MWD California King Deconstructed Upholstered Panel Bed 6/0 83W x 93 3/4D x 72 1/4H (211 x 237 x 184 cm)

1618-90866A-MWD King Deconstructed Upholstered Panel Bed 6/6

83W x 90D x 72 1/4H (211 x 229 x 184 cm) shown on page 14, 15, 16



Upholstered Bed

Poplar and Hardwood Solids with Maple Veneer and Fabric: Castle

1620-90150-LTBR Queen Upholstered Shelter Bed 5/0 64W x 92 3/4D x 62H (163 x 236 x 157 cm)

1620-90160-LTBR California King Upholstered Shelter Bed 6/0 81 1/2W x 96 3/4D x 62H (207 x 246 x 157 cm)

1620-90166-LTBR King Upholstered Shelter Bed 6/6

81 1/2W x 92 3/4D x 62H (207 x 236 x 157 cm) shown on page 26, 27



Wood Panel Bed

Poplar, Maple and Hardwood Solids with Maple Veneer, Metal and Nailheads Headboard height is adjustable, the lowest setting is 59 1/4" (150 cm) and the highest setting is 67" (170 cm)

1620-90350-LTBR Queen Wood Panel Bed 5/0

64W x 86D x 67H (163 x 218 x 170 cm)

1620-90360-LTBR California King Wood Panel Bed 6/0 83W x 91 1/2D x 67H (211 x 232 x 170 cm)

1620-90366-LTBR King Wood Panel Bed 6/6 83W x 87 1/2D x 67H (211 x 222 x 170 cm) shown on page 28, 29



ACCENTS



1618-85001-DKW Credenza

Poplar and Hardwood Solids with Black Walnut Veneer and Seeded Glass; Six wood framed doors with seeded glass and decorative overlay, one adjustable shelf behind each set of doors and one adjustable shelf behind each single door, soft close hinges

110W x 18D x 34 1/4H (279 x 46 x 87 cm) shown on page 22, 23



1618-85003-DKW Console Table

Poplar and Hardwood Solids with Black Walnut Veneer $105W \times 16D \times 34 \text{ 1/2H (267 x 41 x 88 cm)}$ shown on page 12



1620-50001-LTBR Nesting/Storage Table

Poplar and Hardwood Solids with Maple Veneer, Aluminum Sheet and Nailheads; Storage box has casters, table and storage box is fnished on back the same as the front.

Storage box: 19 $7/8W \times 18D \times 18H$ (50 x 46 x 46 cm) Table: 24W x 18D x 24H (61 x 46 x 61 cm) shown on page 34, 35



1620-85004-LTBR Four-Door Credenza

Poplar, Beech and Hardwood Solids with Maple and White Oak Veneers and Aluminum Sheet; Four doors with one adjustable shelf behind each set, ventilated backpanel, soft close hinges

48W x 16D x 38H (122 x 41 x 97 cm) shown on page back cover

LIVING ROOM TABLES



1618-80111-DKW Round Cocktail Table

Poplar and Hardwood Solids with Black Walnut Veneer and Aluminum Sheet 44 Dia. x 18H (112 x 46 cm) shown on page 22



1618-80115-DKW Round Lamp Table

Poplar and Hardwood Solids with Black Walnut Veneer and Aluminum Sheet 24 Dia. x 24 1/4H (61 x 62 cm) shown on page 23



1618-80310-DKW Rectangle Cocktail Table

Poplar and Hardwood Solids with Pecan Veneer 62 3/4W x 34 3/4D x 18 1/4H (159 x 88 x 46 cm) shown on page 23



1618-80114-MWD End Table

Poplar and Hardwood Solids with Pecan, Maple and White Oak Veneers One drawer, one shelf 24W x 29 1/2D x 24 1/4H (61 x 75 x 62 cm) shown on page 21



1618-80161-MWD Console Table

Poplar and Hardwood Solids with Pecan, Maple and White Oak Veneers; Two drawers, one shelf, one open area for storage 84W x 16D x 36H (213 x 41 x 91 cm) shown on page 22



1618-80210-MWD

Rectangle Cocktail Table

Poplar and Hardwood Solids with Pecan, Maple and White Oak Veneers; Two drawers, casters $52W \times 30D \times 18H (132 \times 76 \times 46 cm)$ shown on page 20, 21



1620-80110-LTBR

Square Ottoman/Cocktail Table

Poplar, Maple and Hardwood Solids with Maple Veneer and Fabric: Castle Removable tray included. 40W x 40D x 18 1/4H (102 x 102 x 46 cm) shown on page 34

HOME ENTERTAINMENT



1618-55472-MWD

Entertainment Console

Poplar and Hardwood Solids with Pecan Veneer and Aluminum Sheet; Six doors, two adjustable wood shelves behind each set of doors, FC 705 with three electrical outlets, soft close door hinges $78W \times 21D \times 36 \text{ 1/4H (198 } \times 53 \times 92 \text{ cm)}$ shown on page 20



1620-55484-LTBR

Metal Entertainment Credenza

Poplar, Beech and Hardwood Solids with Maple and White Oak Veneers and Aluminum Sheet Four doors with one adjustable shelf behind each set, ventilated backpanel, soft close hinges 85W x 19 1/2D x 32H (216 x 50 x 81 cm) shown on page 30



1620-55488-WH

Low Entertainment Console

Poplar, Beech and Hardwood Solids with Maple and White Oak Veneers and Aluminum Sheet; Two drawers, removable backpanel that has magnets to hold panel in place, three media openings

Left/Right media openings:

27 7/8W x 17 5/8D x 7H (71 x 45 x 18 cm)

Center media opening:

28W x 17 5/8D x 7H (71 x 45 x 18 cm)

88W x 19 1/2D x 28H (224 x 50 x 71 cm)

HOME OFFICE

shown on page 34, 35



1618-10445-DKW Etagere

Poplar and Hardwood Solids with Black Walnut Veneer and Metal Three fixed wood shelves, finished on all sides 34 1/2W x 16 1/2D x 80 1/4H (88 x 42 x 204 cm) shown on page 24, 25



1620-10443-LTBR Etagere

Poplar and Hardwood Solids with Maple Veneer and Metal Five fixed shelves 52W x 16D x 86H (132 x 41 x 218 cm) shown on page 36, 37



1618-10466-DKW Lateral File

Poplar and Hardwood Solids with Black Walnut Cedar, Maple and White Oak Veneers; Two utility drawers, one locking file drawer with Pendaflex letter/legal file system $34W \times 23 \ 1/2D \times 30 \ 1/4H \ (86 \times 60 \times 77 \ cm)$ shown on page 25



1620-10412-LTBR Mobile File

Poplar and Harwood Solids with Maple Veneer, Aluminum Sheet, Nailhead and Casters; Two utility drawers, one locking file drawer with Pendaflex letter/legal file system, finished on back $1/2W \times 20 1/2D \times 24 3/4H (47 \times 52 \times 63 cm)$ shown on page 37



1618-10459-DKW Trestle Desk

shown on page 24

Poplar and Hardwood Solids with Black Walnut, Maple and White Oak Veneers and Aluminum Sheet; Drop front drawer for keyboard use, finished on all sides $74.1/4W \times 32.1/4D \times 30.1/4H (189 \times 82 \times 77 cm)$



1620-10454-LTBR Writing Desk

Poplar, Maple and Hardwood Solids with Maple Veneers and Nailheads; finished on back $54W \times 24D \times 30H (137 \times 61 \times 76 \text{ cm})$ shown on page 37



1618-30220-DKW

Deconstructed Tilt Swivel Chair

Rubberwood and Hardwood Solids with Nailheads and Fabric: Abbey $27W \times 31 \, 1/2D \times 42H$ (69 x 80 x 107 cm) shown on page 24

RESOURCES

A listing of some distributors, and retailers featured in this catalog.

Page 2/3 - Pendant light from Bobo Intriguing Objects; Rug from Karastan

Page 4/5 - Pendant light from Bobo Intriguing Objects; Wall sconces from Carroll by Design

Page 7 - Pendant light Carroll by Design

Page 8/9 - Light fixture from Carroll by Design; Art from Ron Royals Art

Page 10/11 - Pendant and arm light from Carroll by Design; Art from Ron Royals Art

Page 12 - Rug from Surya

Page 14/15 - Duvet from Anthropologie; Draperies and pillows from Emdee International

Page 18/19 - Bedding from Anthropology; Lamp from Jamie Young; Art from Ron Royals Art

Page 22/23 - Wall sconces from Carroll by Design; Rug from Karastan

Page 26/27 - Bedding from West Elm

Page 28 - Bedding from Emdee International; Art from Ron Royals Art

Page 30 - Lamp from Mr. Brown

Page 31 - Light fixture from Carroll by Design; Art from Wendover

Page 32 - Pendant from Bobo Intriguing Objects

Page 34 - Lamps from Jamie Young; Rug from Karastan

44 hookerfurniture.com



1620-85004-LTBR Four-Door Credenza, $48W \times 16D \times 38H$ For more information on items please see our index on page 38.









Headquartered in Martinsville,
Va., Hooker Furniture employs
approximately 600 people at our
Virginia and North Carolina locations.
Our high-fashion custom upholstery by
Sam Moore Furniture is manufactured
in Bedford, Va., and our upscale leather
upholstery line is manufactured in
Hickory, N.C. by Bradington-Young.
Our designers travel the world to find
artisans and craftsmen who uniquely
posses the necessary skills to meet our
high quality standards.

We strive to provide an accurate representation of our finishes but due to changes in lighting and printing limitations, some color variation is possible. To determine the exact color of a finish, we suggest you visit a Hooker Furniture Retailer to see the actual product.



hookerfurniture.com

ooker Furniture strives to make the world a better place to live through leadership in all of our business practices. To learn more about our commitment to environmental stewardship, visit: www.hookerfurniture.com/environmentalstewardship.inc