
# 2018 CATALOGUE AND RETAIL PRICE LIST









architectural hardware

Presents




# SECURING YOUR WORLD

Cylinders, Keys, Panic Hardware and Mechanical Security Systems



edition 1





## ABOUT US.

### M.MARCUS LTD AND ISEO SECURITY PRODUCTS .....A LONG STANDING PARTNERSHIP

In 1969 ISEO security products was founded from Giuseppe Fachinetti's extraordinary entrepreneurial spirit. It began manufacturing locks, cylinders and padlocks in Pisogne, a village on Lake Iseo in Northern Italy, from which the company gets its name. Deeply rooted in its origins, ISEO has remained faithful to its roots and to the family values of the founders who still, today, remain in control of the business strategy for the much larger group. The core values of their business being SECURITY, RESPECT, RESEARCH, QUALITY and RELIABILITY ISEO has grown into today's multinational business with offices, warehousing and distribution in many different countries throughout the world.

More than two decades have passed since ISEO searched the U.K. to find a suitable and like minded company with the same values in order to be principal distributor and bring their product and brand to the British market. This company was M.Marcus Ltd, a similar family owned business with long established links throughout the architectural ironmongery market. A company still renowned for its proud family history since the 1940's with their Heritage Brass door furniture range.

An ideal partnership was formed and shortly after this the first Iseo branded products began appearing in the market through the support of customers who recognised a quality product.

In recent years ISEO and M.Marcus have worked together to find products that continue to give the best in SECURITY, QUALITY and RELIABILITY.









Vatican, Pontificia Università Lateranense. To limit the huge number of keys to access all rooms inside its University and Library, ISEO offered just one key ensuring access to all rooms as well as control over any unauthorized access. The electronic cylinder ensures higher security and flexibility since it can be completely programmed and disabled.

Paris, new Industrial and Technological Centre, La Defense. Installation of CSF Mechatronic System, the best ISEO solution to manage access control and security feature all in one.

Venice, Hilton Molino Stucky. Completely restructed in 1994, it became an 5-star hotel in 2007. The restructuring works highlighted the need to have a universal key for the Security Manager as well as special keys for the staff. ISEO supplied master keyed mechanical cylinders.





# ABOUT YOU. WHICH CYLINDER MEETS YOUR NEEDS BEST?

#### **PRIVATE HOUSES**

Do you live in a single house or in a multi-family residential building?

#### SINGLE HOUSE

Do you have a Property Card for the door cylinder of your main entrance?

Does your front door have an additional lock?

Do you need to give the keys to child minder, house cleaners, or other people?

Do you need to secure your main entrance, gates and garage doors too?

### MULTI-FAMILY RESIDENTIAL BUILDING

How many private accesses do you need to manage?

Do you have a Property Card for the door cylinder of your apartment main entrance?

How many common accesses need to be managed (gate, pedestrian entrance, front main door)?

Do you need to give the keys to other people?

#### PUBLIC BUILDING, COMMERCIAL PREMISES.

Are you managing an administrative building? Do you need to supervise hospitals or public institutions?

How is your building used?

What is your organizational structure like?

How strict are your security requirements?

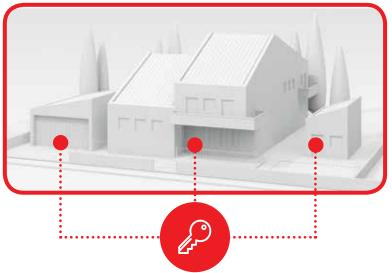
Do you need to use a different key for every door?

Are there important documents, which need to be securely stored in rooms with controlled access?

Do you need to comply with specific insurance standards?

Are there authorized people entering the site outside normal working hours?

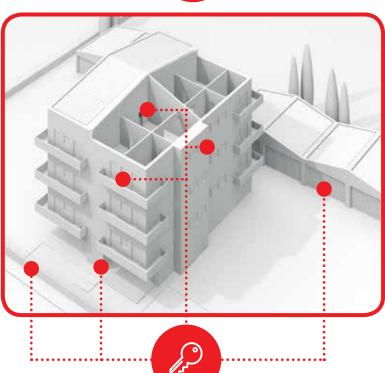
M.Marcus Ltd., offers comprehensive services, from preliminary analysis to detailed planning of the locking systems, to realize a tailor-made solution for all your security needs





### DO YOU LIVE IN A SINGLE HOUSE?

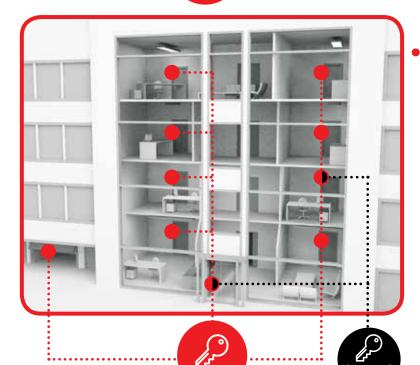
Using one unique key, you can open all accesses of your house, having on each door the right cylinder according to specific security needs.





### DO YOU LIVE IN A MULTI APARTMENT HOUSE?

Using the same key, you can open the common entrances like main front door and gate, and your private doors, like apartment entrance door, garage and cellar. Each homeowner cannot open other exclusive doors. Cylinders installed in private entrance doors and main front door may be of different security levels, based on the single needs of the specific room. For private entry door, we suggest to install high security cylinder.





### DO YOU NEED TO PROTECT A COMMERCIAL PREMISE OR PUBLIC BUILDING?

When managing public buildings (businesses, hospitals, schools, administrative offices, etc.), other factors gain primary importance such as access to emergency openings, protection against unauthorized copying of keys, permissions management. At the same time, many people must be enabled to share access without sacrifying security. Flexibility of ISEO products perfectly meets these requirements as hierarchical levels of access can be easily managed. For example, in a company the Production Manager will have access to all the doors of his department and the warehouse but will not have access to the offices of the Commercial Department, Financial Office and to the Chief Executive Office.



#### **HOW TO CHOOSE THE RIGHT CYLINDER**

Security of your home and personal belongings depends on a cylinder assuring good resistance against brutal attacks:



**RESISTANCE AGAINST DRILLING** 



**RESISTANCE AGAINST PULLING** 



**RESISTANCE AGAINST MANIPULATION** 



#### RESISTANCE AGAINST BREAKING SACRIFICIAL BREAK SLOT

In addition, to increase door protection against forced entries, it is worthwhile to install a protective security rose and/or lever on plate handle. This represents an effective barrier between the lock and the outside.

Security of your home means having a protected key which avoids undesired duplicates.

Some ISEO products can help protect in two ways: -



ONE UNIQUE KEY, HAVING A PROTECTED, TECHNICALLY PATENTED SOLUTION



THE CORRESPONDING PROPERTY CARD, WHICH HAS TO BE PRESENTED AT SPECIALIZED DEALERS' WHEN ASKING FOR A DUPLICATE.

THE PROPERTY CARD AIMS TO IDENTIFY THE GENUINE KEY HOLDER.



SECURED BY DESIGN

POLICE PREFERED SPECIFICATION

PAGE INDEX

#### FLAT VERTICAL KEY TYPE 'F'



If you need a cylinder performing essential security, F5 is the right choice. F5 is the basic level cylinder for your access requirements.









Do you need a basic level of security with good master keying capability? F6 Extra is the right cylinder to manage doors which do not need high security defence but which will protect against certain external attacks thanks to additional features within the cylinder itself.

Carries British Standard Kite mark certification TS007 1 Star and

Secured by Design accreditation.











F6 Extra S Page 16-17 Do you need a basic level of security with good master keying capability? F6 ExtraS is the right cylinder to manage doors which do not need high security defence but which will protect against certain external attacks thanks to additional features within the cylinder itself.

Carries British Standard Kite mark certification TS007 1 Star and Secured by Design accreditation.

Equipped with Sacrificial Cut and Metal Strengthening Bar for additional defence and resistance against snapping.

















#### **REVERSABLE KEY TYPE 'R'**

**R6**Page 18-20

Do you need a simple, reliable product to make secondary accesses in shops, homes, and buildings secure? R6 with its reversible key profile will protect you against certain external attacks thanks to additional features within the cylinder itself.











**R11**Page 21-23

R11 cylinders protects against unwelcome visitors. Featuring a reversible key system and additional internal features within the cylinder itself, this 11 pin system also offers enhanced master keying capability for larger commercial schemes.











R50

Do you need a high security product to make principal residential accesses secure or manage medium/big sized commercial buildings and shops? Having max grade of Attack Resistance, R50 will protect you against manipulation and break-in attempts. R50 obtained BSI certification stating its resistance against bumping and picking methods. Patented protection against copies increases security and guarantees legal defence against unauthorized duplication. (Exp. Dec 2020)

















#### **ACCESSORIES AND OTHER SERVICES**

Pinning - Kits & Tools

Page

Accessories

Page

Kits & Tools Components and Keys 27-28

Accessories and additional information

29-33



If you need a cylinder performing essential security, F5 is the right choice. F5 is the basic level cylinder for your access requirements.

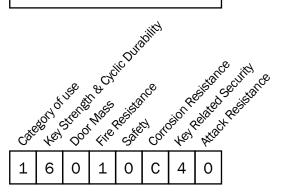
#### Approximate Master Keying capabilities are as follows:

- Simple MK and differs allows for approx. 480 differs under a single Master Key\*
- It can be possible to divide the master key system into sub groups. This reduces the number of differs
  available as they have to be split between the sub groups\*
  - \*\*The addition of a common entrance reduces the differ capability in every case above
- Differ cylinders provided with 3 keys
- Master keyed or Keyed alike cylinders provided with 2 keys





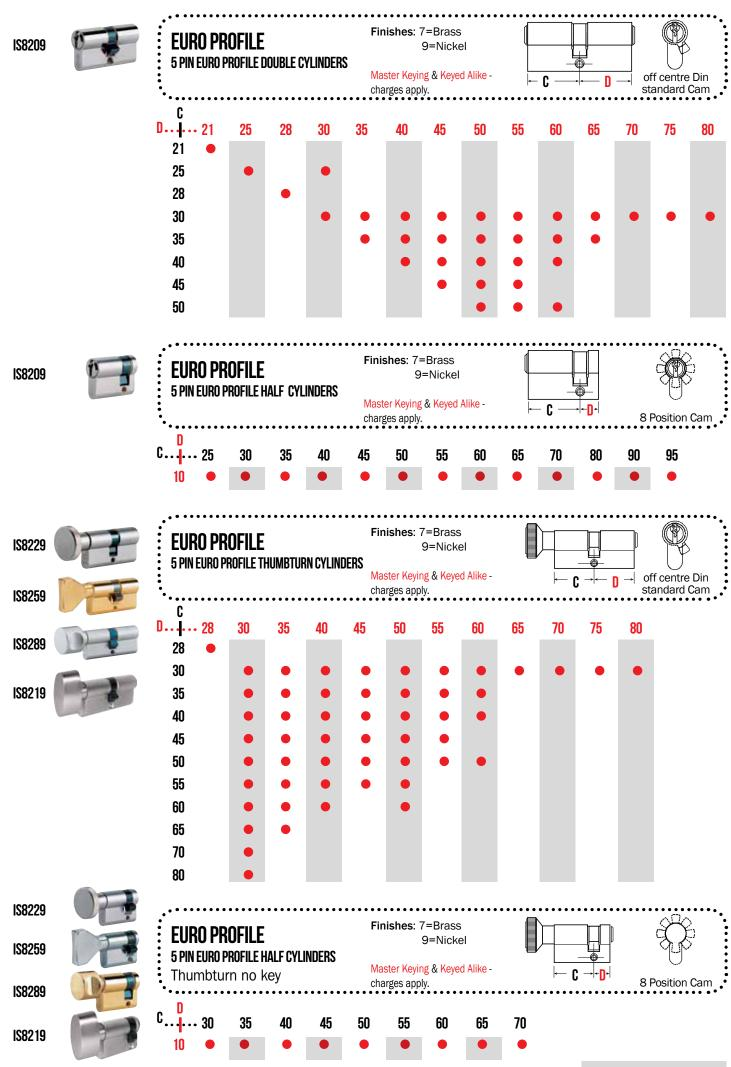
**EN1303 Classifications** 









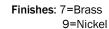






#### **UK OVAL PROFILE**

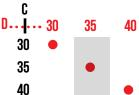
5 PIN OVAL PROFILE DOUBLE CYLINDERS

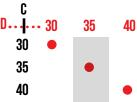


Master Keying & Keyed Alike -



charges apply.









**5 PIN OVAL PROFILE HALF CYLINDERS** 


Finishes: 7=Brass 9=Nickel

Master Keying & Keyed Alike charges apply.





standard Cam



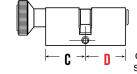


#### **UK OVAL PROFILE**

**5 PIN OVAL PROFILE THUMBTURN CYLINDERS** 

Finishes: 7=Brass 9=Nickel

Master Keying & Keyed Alike charges apply.

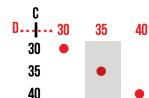






IS8281













IS8281



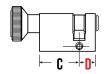
#### **UK OVAL PROFILE**

**5 PIN OVAL PROFILE HALF CYLINDERS** 

Thumbturn no key

Finishes: 7=Brass 9=Nickel

Master Keying & Keyed Alike charges apply.





**⊢** E →











#### MORTICE THREADED CYLINDER (PAIR) - RIM CYLINDER - RECTANGULAR PADLOCKS



**IS8506-32263** Nickel IS8506-32263.5 Nickel **IS8506-32267** Brass IS8506-32267.5 Brass

IS8500-35009 Nickel **IS8500-3500L** Brass

Finishes: 7=Brass 9=Nickel Master Keying & Keyed Alike charges apply.

REFERENCE A Ε **IS804-707 70mm** 20mm 15mm 12mm **IS804-907 90mm** 36mm 18mm 12mm **IS809-909 90mm** 36mm 17.5 12mm







#### PADLOCK - STANDARD

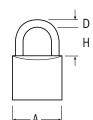
Finishes: 7=Brass 9=Nickel Master Keying & Keyed Alike charges apply.

 REFERENCE
 A
 H
 D

 IS800-507
 50mm
 28mm
 8mm

 IS800-607
 60mm
 35mm
 10mm

 IS800-707
 70mm
 44mm
 12mm





#### PADLOCK - LONG SHACKLE

Finishes: 7=Brass

Master Keying & Keyed Alike

9=Nickel charges apply.

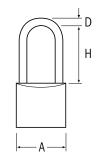
 REFERENCE
 A
 H
 D

 IS802-507
 50mm
 50mm
 8mm

 IS802-517
 50mm
 67mm
 8mm

 IS802-527
 50mm
 90mm
 8mm

 IS802-537
 50mm
 152mm
 8mm





#### PADLOCK

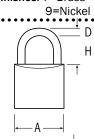
Finishes: 7=Brass

Master Keying & Keyed Alike

charges apply.

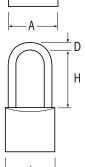
**REFERENCE** A **H** D **IS-4000630** 50mm **32mm** 8mm

Standard Shackle



**REFERENCE** A **H** D **IS-4000650** 50mm **51mm** 8mm

Long Shackle



#### SHUTTER LOCK

Finishes: 7=Brass

Master Keying & Keyed Alike -

9=Nickel charges apply.

IS642-001Single Point RH LockIS642-002Single Point LH LockIS642-003Pair RH and LH LockIS642-003Pair RH and LH LockIS642-0102 Point Shutter Lock

**IS004-907** Floor Anchor











# F6 Extra






Do you need a basic level of security with good master keying capability?

F6 Extra is the right cylinder to manage doors which do not need high security defence but which will protect against certain external attacks thanks to additional features within the cylinder itself. Carries British Standard Kite mark certification TS007 1 Star and Secured by Design accreditation.

#### Approximate Master Keying capabilities are as follows:

- Simple MK and differs allows for approx. 1200 differs under a single Master Key\*
- It can be possible to divide the master key system into sub groups. This reduces the number of differs available as they have to be split between the sub groups\*
  - \*\*The addition of a common entrance reduces the differ capability in every case above
- Differ cylinders provided with 3 keys
- Master keyed or Keyed alike cylinders provided with 2 keys

















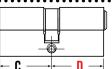




#### **EURO PROFILE**

Finishes: 7=Brass

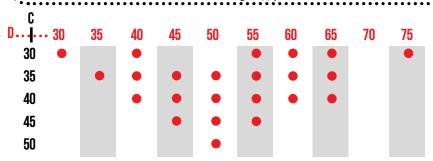




off centre Din standard Cam

**6 PIN EURO PROFILE DOUBLE CYLINDERS** 

Master Keying & Keyed Alike charges apply.



IS82F60



#### **EURO PROFILE**

**EURO PROFILE** 

Finishes: 7=Brass 9=Nickel






**6 PIN EURO PROFILE HALF CYLINDERS** 

Master Keying & Keyed Alike charges apply.

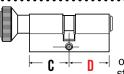
8 Position Cam







Finishes: 7=Brass 9=Nickel





IS82F659

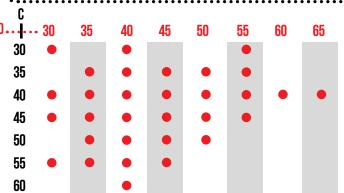
IS82F689







6 PIN EURO PROFILE THUMBTURN CYLINDERS Master Keying & Keyed Alike - charges apply.



#### **6 PIN SCANDINAVIAN PROFILE**

#### **RIM CYLINDER WITH 3 KEYS**



Master Keying & Keyed Alike charges apply.

off centre Din standard Cam

INTERNAL Scandinavian Profile cylinder **EXTERNAL Scandinavian Profile cylinder** 

IS8IS-51A329 IS8IS-21A329



**IS8100-3500L** Brass

# F6 Extra<sup>s</sup>





Do you need a basic level of security with good master keying capability?

F6 ExtraS is the right cylinder to manage doors which do not need high security defence but which will protect against certain external attacks thanks to additional features within the cylinder itself.

Carries British Standard Kite mark certification TS007 1 Star and Secured by Design accreditation.

Equipped with Sacrificial Cut and Metal Strengthening Bar for additional defence and resistance against snapping.

#### Approximate Master Keying capabilities are as follows:

- Simple MK and differs allows for approx. 1200 differs under a single Master Key\*
- It can be possible to divide the master key system into sub groups. This reduces the number of differs available as they have to be split between the sub groups\*
  - \*\*The addition of a common entrance reduces the differ capability in every case above
- Differ cylinders provided with 3 keys
- Master keyed or Keyed alike cylinders provided with 2 keys

























#### **EURO PROFILE**

9=Nickel






standard Cam

F6A 6 PIN EURO PROFILE DOUBLE CYLINDERS

Master Keying & Keyed Alike charges apply.



IS82F60/A



#### **EURO PROFILE**

Finishes: 7=Brass 9=Nickel





8 Position Cam

F6A 6 PIN EURO PROFILE HALF CYLINDERS

Master Keying & Keyed Alike -

charges apply.

C..... 30 55



#### **EURO PROFILE**

Finishes: 7=Brass 9=Nickel







F6A 6 PIN EURO PROFILE THUMBTURNS

Master Keying & Keyed Alike charges apply.





IS82F689/A

IS82F619/A

IS82F659/A



30 35 40

C .... 30 **50** 60 **75** 45 50 55 60

Master Keying & Keyed Alike -

#### **F6A 6 PIN SCANDINAVIAN PROFILE**

#### **RIM CYLINDER WITH 3 KEYS**



off centre Din standard Cam

INTERNAL Scandinavian Profile cylinder IS8IS-51A329 **EXTERNAL Scandinavian Profile cylinder** IS8IS-21A329

charges apply.



IS8100-35009 Nickel **IS8100-3500L** Brass

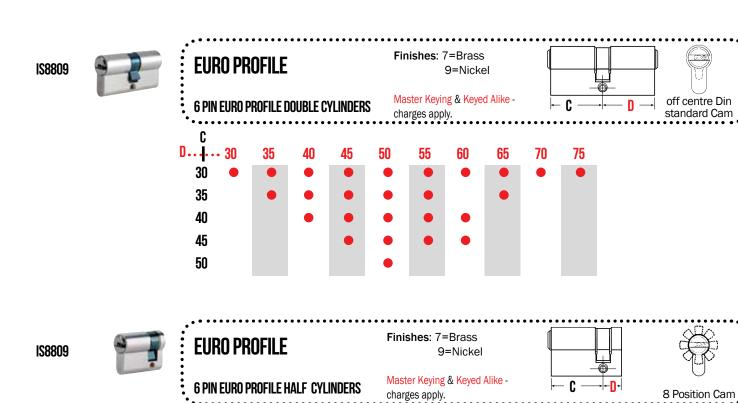


Do you need a simple, reliable product to make secondary accesses in shops, homes, and buildings secure? R6 with its reversible key profile will protect you against certain external attacks thanks to additional features within the cylinder itself.

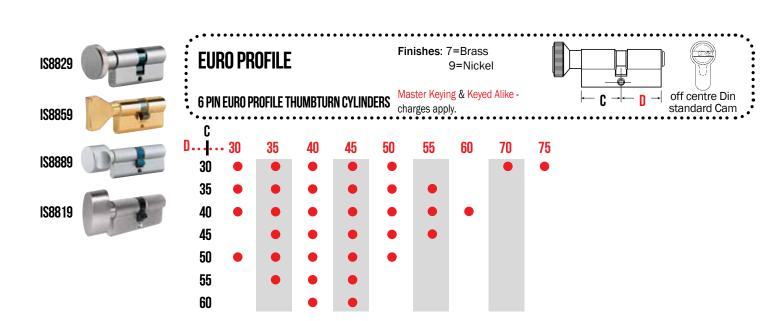
#### Approximate Master Keying capabilities are as follows:


- Simple MK and differs allows for maximum 80 differs under a single Master Key
- Differ cylinders provided with 3 keys
- Master keyed or Keyed alike cylinders provided with 2 keys





C..... 30



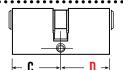






#### **UK OVAL PROFILE**

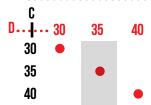
Finishes: 7=Brass 9=Nickel



standard Cam

**6 PIN OVAL PROFILE DOUBLE CYLINDERS** 

Master Keying & Keyed Alike charges apply.



#### IS8811




#### **UK OVAL PROFILE**

Finishes: 7=Brass 9=Nickel standard Cam

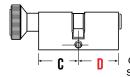
**6 PIN OVAL PROFILE HALF CYLINDERS** 

Master Keying & Keyed Alike charges apply.



### **IS8873**



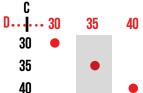










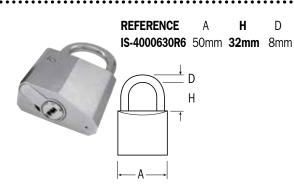


D



Satin Nickel plated brass body with Bright Plated Inox shackel. No cutting down of cylinder required

Master Keying & Keyed Alike charges apply.









R11 cylinders protect against unwelcome visitors. Featuring a reversible key system and additional internal features within the cylinder itself, this 11 pin system also offers enhanced master keying capability for larger commercial schemes.

#### Approximate Master Keying capabilities are as follows:

- Simple MK and differs allows for maximum 60,000 differs under a single Master Key\*
- It can be possible to divide the master key system into sub groups. This reduces the number of differs available as they have to be split between the sub groups\*
  - $\star\star$ The addition of a common entrance reduces the differ capability in every case above
- Differ cylinders provided with 3 keys
- Master keyed or Keyed alike cylinders provided with 2 keys





















#### **EURO PROFILE**


Finishes: 7=Brass 9=Nickel





11 PIN EURO PROFILE DOUBLE CYLINDERS

Master Keying & Keyed Alike charges apply.



**IS8909** 



#### **EURO PROFILE**

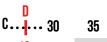
Finishes: 7=Brass 9=Nickel



8 Position Cam

11 PIN EURO PROFILE HALF CYLINDERS

Master Keying & Keyed Alike charges apply.







60



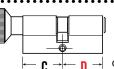








Finishes: 7=Brass 9=Nickel



standard Cam

**IS8959** 

**IS8989** 

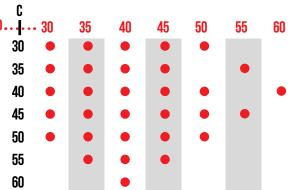
IS8919



Master Keying & Keyed Alike charges apply.







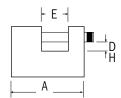
#### RECTANGULAR PADLOCKS

#### MORTICE THREADED CYLINDER (PAIR)

#### **RIM CYLINDER WITH 3 KEYS**

D REFERENCE Ε Η **IS809-909R11 90mm** 36mm 17.5mm 12mm







IS8706-32263 Nickel IS8706-32263.5 Nickel IS8706-32267 Brass **IS8706-32267.5** Brass



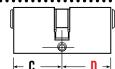
IS8700-35009 Nickel IS8700-3500L **Brass** 





#### **UK OVAL PROFILE**

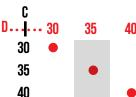
Finishes: 7=Brass 9=Nickel




standard Cam

11 PIN OVAL PROFILE DOUBLE CYLINDERS

Master Keying & Keyed Alike charges apply.





#### IS8911



#### **UK OVAL PROFILE**

Finishes: 7=Brass 9=Nickel

charges apply.

Master Keying & Keyed Alike -



off centre Din standard Cam

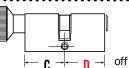
11 PIN OVAL PROFILE HALF CYLINDERS

C..... 30



#### **UK OVAL PROFILE**

Finishes: 7=Brass 9=Nickel



off centre Din standard Cam

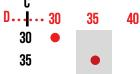
11 PIN OVAL PROFILE THUMBTURN CYLINDERS

Master Keying & Keyed Alike -

charges apply.







40



Master Keying & Keyed Alike

charges apply.



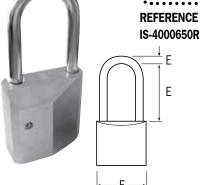
INTERNAL Scandinavian Profile cylinder **EXTERNAL Scandinavian Profile cylinder DOUBLE Scandinavian Profile cylinder** 

**IS8975INT** IS8972EXT IS8975DBL



#### EURO CYLINDER PADLOCK - LONG SHACKLE

**EURO CYLINDER PADLOCK - BODY STANDARD** 



**IS-4000650R11** 50mm **51mm** 8mm









Do you need a high security product to make principal residential accesses secure or manage medium/big sized commercial buildings and shops? Having max grade of Attack Resistance, R50 will protect you against manipulation and break-in attempts. R50 obtained BSI certification stating its resistance against bumping and picking methods.

Patented protection against copies increases security and guarantees legal defence against unauthorized duplication. (Exp. Dec 2020)

#### Approximate Master Keying capabilities are as follows:

- Simple MK and differs allows for maximum 60,000 differs under a single Master Key\*
- It can be possible to divide the master key system into sub groups. This reduces the number of differs available as they have to be split between the sub groups\*
  - \*\*The addition of a common entrance reduces the differ capability in every case above
- Differ cylinders provided with 2 keys
- Master keyed or Keyed alike cylinders provided with 2 keys



















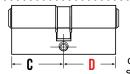






#### **EURO PROFILE**

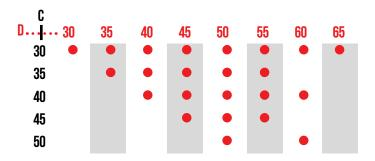
Finishes: 7=Brass 9=Nickel



off centre Din standard Cam

11 PIN EURO PROFILE DOUBLE CYLINDERS

Master Keying & Keyed Alike charges apply.



**IS8A09** 



**EURO PROFILE** 

Finishes: 7=Brass 9=Nickel

8 Position Cam

11 PIN EURO PROFILE HALF CYLINDERS

Master Keying & Keyed Alike -

charges apply.

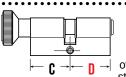
C..... 30 60 80 10

**EURO PROFILE** 

45

Finishes: 7=Brass 9=Nickel

60



off centre Din standard Cam

**IS8A59** 



..... 30 **55** 30 35 40

11 PIN EURO PROFILE THUMBTURN CYLINDERS Master Keying & Keyed Alike - charges apply.

**50** 55 60

Master Keying & Keyed Alike

charges apply



INTERNAL Scandinavian Profile cylinder **EXTERNAL Scandinavian Profile cylinder DOUBLE Scandinavian Profile cylinder** 

IS8A75INT IS8A72EXT IS8A75DBL

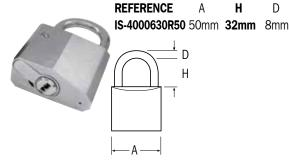


D





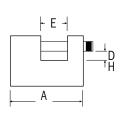
**REFERENCE** Α Н D **IS-4000650R50** 50mm **51mm** 8mm



#### **RECTANGULAR PADLOCKS**



REFERENCE Α Ε D **IS809-909R50 90mm** 36mm 17.5mm 12mm



#### \* MORTICE THREADED CYLINDER (PAIR)




IS8A06-32263 Nickel IS8A06-32263.5 Nickel IS8A06-32267 **Brass** IS8A06-32267.5 Brass

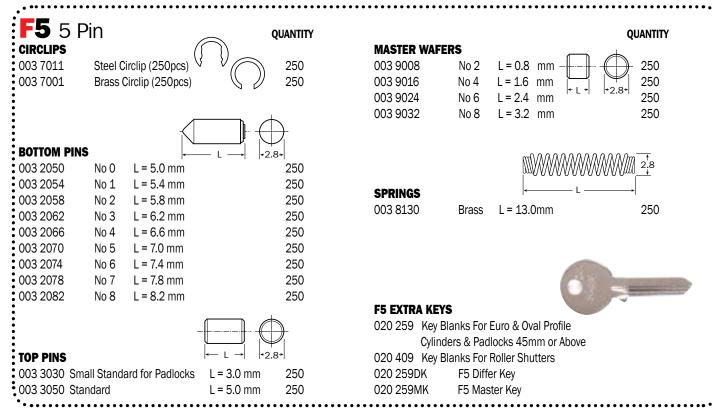
#### **RIM CYLINDER WITH 3 KEYS**

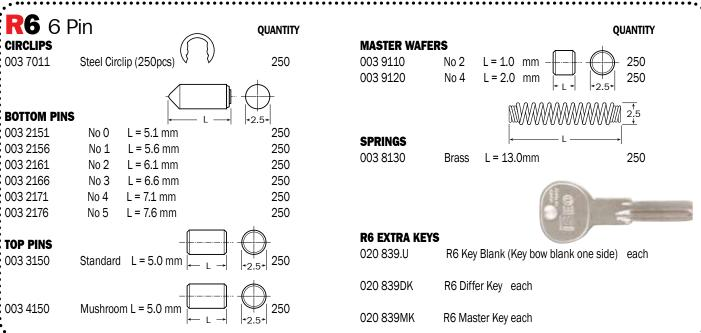


IS8A00-35009 Nickel IS8A00-3500L Brass



#### Pinning Components & Extra Keys







R11 Extra Keys

020 9001DK
R11 Differ Key
each
020 9001MK
R11 Master Key
each
each
KEY CENTRES

GENUINE R11 KEY BLANKS ARE
ONLY AVAILABLE TO REGISTERED
KEY CENTRES

R50 Extra Keys

020 9901DK R50 Differ Key each
020 9901MK R50 Master Key each

GENUINE R50 KEY BLANKS ARE ONLY AVAILABLE TO REGISTERED KEY CENTRES


#### **Accessories**



### **F5** Key Identifiers

each

IS-8008EFSR Red IS-8008EFSB Blue IS-8008EFSY Yellow



### F6 Extra Key Identifiers each

IS-8004EFSR Red IS-8004EFSB Blue IS-8004EFSY Yellow



#### **R6 R11 R50**

each

### Key Identifiers

IS-8004FSR Red IS-8004FSB Blue IS-8004FSY Yellow



### R6 R11 R50 Key Caps each

IS-044180 Nylon Blue Key Cap - Covered

#### FURTHER COMPONENTS

#### TEN TOOTH COG

IS-003271

Available on Double Cylinder only

each



#### **Double Clutch Function CAM**

IS-003222 35mm IS-003220 30mm Available on Double Cylinder only

each



These functions can be included on assembled cylinders if required. Enquire for details





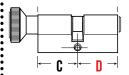
### **Security Escutcheon**

each

IS-SSEDKC TS007 2 STAR Security Escutcheon

## ANTI-BARRIER Cylinder & Turn INCLUDES 3 KEYS WITH CYLINDER TO DIFFER. 2 KEYS MASTER KEYED AND KEYED ALIKE

Anti-Barrier Turn - Turn system which enables access from outside with a key, even when the turn is being held inside



**F**5

IS8244- 30 30 9 IS8244- 35 35 9 IS8244- 40 40 9 R6

IS8844- 30 30 9 IS8844- 35 35 9 IS8844- 40 40 9



**R11** 

IS8944- 30 30 9 IS8944- 35 35 9 IS8944- 40 40 9

### **R50**

IS8A44- 30 30 9 IS8A44- 35 35 9 IS8A44- 40 40 9

#### F6 Extra

IS82F644-30 30 9 IS82F644-35 35 9 IS82F644-40 40 9

#### **THUMBTURN PIECES**



IS8219-TT7 BRASS IS8219-TT9 NICKEL

IS8229-TT7 BRASS IS8229-TT9 NICKEL

IS8289-TT7 BRASS IS8289-TT9 NICKEL

IS8259-TT7 BRASS IS8259-TT9 NICKEL



IS8219-TT7



IS8219-TT9



IS8289-TT7



IS8289-TT9



IS8229-TT7



IS8229-TT9



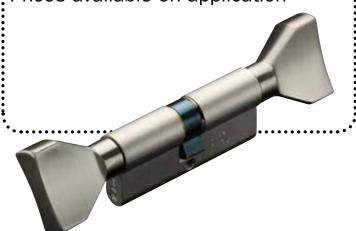
S8259-TT7



IS8259-TT9

### **THUMBTURN BOTH SIDES**

Prices available on application



#### **Cylinder pull**

suitable for ISEO Rim Cyinders



IS-V930-PB Cylinder Pull Polished Brass

IS-V930-SC Cylinder Pull Satin Chrome

#### **ISEO Colours**



- \*Most cylinder types available in colour finishes.
- \*Please enquire for details.
- When ordering use code **IS-SERVCOL** there is an addition to the regular product code retail price. (This excludes the other additional MK/KA charge)
- Lead time for colour finishes 4 weeks from the date of ordering, stating finish required.
- Please be aware that colours shown here are representative only, and M.Marcus Ltd., do not guarantee
  colour matches as finishes are designed to be 'scheme complimentary' in nature.

### What is Master Keying?

- A master key system enables the owner/manager of a building (or group of buildings) to control the
  access rights of inhabitants and visitors to their property.
- Master key systems include the option of a master key which may allow access to every part of the
  property, while individuals may be issued with a key which allows them access to their own room/area,
  and shared areas of the building.
- Any building or group of buildings can be master keyed, from a basic system such as having a home secured all on one key, to the more complex systems where several buildings are secured on one master key, with each individual room also operating on an individual key.
- Master key systems are produced by software using mathematical algorithms to generate a set of cylinder pinning and key cutting information. The software calculates the system based on the data entered by your M. Marcus technical advisor in relation to the design of the suite. This is why it is so important that we get ALL of the relevant information about the suite before it is designed.
- Master Key systems are now calculated and generated within our Security Service centre in Dudley

#### **Factors to be Considered**

Master key systems are designed using mathematical algorithms, and no two sets of pinning will be the same. Therefore it may be possible to get the maximum 60000 differs from one suite, but only 50000 differs from another. This is because all suites are generated in the first instance from a master key bitting combination. Some bitting combinations will allow for more differs than others due to the number of odd/ even cuts and the size of the steps between cuts.

Your first order for a master key suite may only call for a small number of cylinders, but as the building becomes extended or the room designations change, you may need to add more cylinders, or include the use of a common entrance. You may even need to add another building to operate under the same master key. We would need to know these future plans (to the best of your knowledge) at the point of suite design, otherwise such extensions may not be possible.

The addition of subs and common entrances on your master key suite will decrease the maximum number of differs possible on the suite. Your Territory Manager or technical advisor at M. Marcus will be able to talk through the options with you on larger, more complex suites.\*

<sup>\*</sup> Common entrance cylinders contain more master wafers than a standard differ cylinder. They are also used more frequently in most instances. The increase in moving parts in each pin chamber, along with the additional use can result in common entrance cylinders needing to be maintained/replaced more frequently than a standard differ cylinder.

#### **Important Information** & key product facts

- We recommend that in order to maintain the smooth operation of your cylinder lock you lubricate from
  time to time using the following product (ISEO cylinders only): Interflon Finlube TF. There is no specific
  timed requirement for lubricating cylinders as atmospheric differences can vary from site to site.
  However, we recommend this particular lubricant be used should you feel that the cylinder operation is
  becoming less smooth.
- Master Keyed and Keyed Alike product lead time is generally 3-5 working days from the date of receipt
  of official purchase order.
- Additional keys/cylinders for previously manufactured systems will only be made upon receipt of a
  completed official letter of authority form, provided by M.Marcus Ltd, upon request. Where end users
  require alternative supply routes other than the originator.
- Although M.Marcus Ltd maintain a thorough and concise record of previous Master Key suites
  ordered for a maximum period of ten years from original date, we do not give a guarantee that suite
  extensions or additional cylinders/keys can be supplied after the original suite has been written.

#### Ordering your Cylinders

To order your cylinder please insert prefix code. For example:

#### **IS8209**

followed by the size: C / D

35 35

and then the finish: 9 = Nickel

7 = Brass

Resulting in an order code - for the **F5** Double Differ Cylinder 70mm in Nickel finish in this example:

**IS8209**-3535 9

If you require a Masterkeyed version or Keyed Alike version: Please use the suffix **MK** or **KA**Using the example code above that would give:

**IS8209**-3535 9 **MK** (Masterkeyed) **IS8209**-3535 9 **KA** (Keyed Alike)

# **PANIC EXIT DEVISES**

NO PANIC, NO BACTERIA, NO ADDITIONAL COST.



AntiGerm is an absolutely safe permanent antibacterial treatment which ISEO has decided to use on its range of Panic Exit Devices.



It is based on the slow and constant release of silver ions which penetrate the microbial organism and prevent its reproduction by attacking its DNA and finally inhibiting cellular respiration.

### 4.1 MILLION INFECTIONS IN EUROPEAN HOSPITALS

Infections in hospitals are often underestimated both from a medical and cultural point of view. Every year in Europe 4.1 million patients acquire an infection in hospitals.\*

\* Source: Sanità in Cifre, 23/02/2012

### 650+ BACTERIAL SPECIES

In a few minutes AntiGerm kills more than 650 viruses, molds, alga, mycosis and bacteria species (such as Legionella, Salmonella and MRSA) thanks to a continuous action 24 hours a day, 7 days a week reducing bacteria levels by 99%







#### ANTIGERM CERTIFICATION



#### **INDEX TO RANGES**

presented by



est. 1940

**ISEO** has an ability to integrate Italian high design and technical innovation into a range of emergency exit devices that are setting new standards in both design and performance.

ISEO offers, without compromise, a wide range of emergency exit hardware devices together with a choice of superior finishes to compliment the appearance of any project.

ISEO emergency exit devices endure rigorous testing to achieve the performance and fire resistance requirements of either BS EN1125 or BS EN 179 emergency exit devices as applicable.

ISEO emergency exit devices can be installed to most door material types by adding the relevant additional components found within the accessories section of this catalogue.

Page:

38 - 43

44 - 47

48 - 51

52 - 55

56 - 59

60 - 61

**62 - 66** 

67 - 74

**Applicable** where you see these symbols





Guild of Architectural Ironmongers

ENVIRONMENTAL MANAGEMENT



QUALITY MANAGEMENT





**UK RANGE** 



**PULLMAN RANGE** 



**TOUCH RANGE** 



**INOX RANGE** 



TRIM ACCESS DEVICES



**PUSH SIRENA** 



PANIC HARDWARE ACCESSORIES



**BELVEDERE FOR GLASS DOORS** 







#### product certification



# **OUR STANDARDS.**

#### THE NEW 2008 EN179:2008

### STANDARDS FOR PANIC EXIT & EMERGENCY DEVICES

The new standards do not oblige ISEO to introduce any further changes to its products, as they are already designed in total compliance with the new regulations which have been effective since January 1, 2009.

Dealers will be allowed to sell the products marked according to the old standards until stock exhaustion, without time limits.

ISEO dealers know they are selling products which fully complied with the standards before January 1, 2009, and for which only the mark has been changed.

The new certificates also show compliance of products with the previous mark.



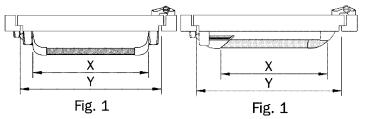
Our products have also obtained the ICIM "P" voluntary certification which provides for further external testing to assert product quality.

#### **Warning**

The field of application of these panic exit devices is limited to the following:

Maximum	Maximum	Maximum	Temperature
door mass	door height	door width	interval
200 Kg	2520 mm	1320 mm	-10°C+60°C

The limits indicated above are identified by EN1125 standard. ISEO Serrature declares that the performances of the devices and their accessories are in compliance with the requirements of the standard, for doors with mass max. 200 kg, height max. 3400 mm and width max. 1500 mm.



The effective length (dimension X) of the bar shall be as near as possible to the effective width (dimension Y) of the door for which the device is intended, but never less than 60% (Fig.1)

The door leaves and frames must be made of a material with sufficient rigidity to ensure that any distortions that occur during use can not exceed 5 mm in any position. The device must be fitted to the door leaf using materials that guarantee a tensile strength for each screw of >1.5KN.

#### Products certifications

Iseo Serrature has been awarded by Warrington Certification Limited (WCL) the certificate of conformity with EN 1125:08 standard allowing to apply the CE mark on panic exit devices, compulsory from 01/04/2003.

ISEO panic exit devices have already obtained the Voluntary Product Certification by an independent organisation, ICIM, as provided for in EN 1125:08.

The ICIM voluntary certification establishes stricter requirements than the CE mark.

All the updated certificates can be downloaded from our web site: www.m-marcus.com

## How to read the marking EN 1125:2008

Suitable for fire/smoke doors  3 7 6 B 1 4 2 2 A A A Suitability for use on fire/smoke resistant doors after the suitability for use on fire/smoke resistance of device of Darability for use of Darability for use on fire/smoke resistance of Corrosion resistance of Safety and Safety and Safety are suitable for the suitable for th	Not suitable for fire/smoke doors	3	7	6	0	1	4	2	2	A	A
Caregory of use Durability  Test door mass Suitability for use on fire/smoke resistant Safety  Corrosion resistance Security Projection of device Type of bar operation Field of application	Suitable for fire/smoke doors	3	7	6	В	1	4	2	2	A	A
		► Caregory of use	10000	Cest door mass	for use on resistant	Signal I			Projection	Туре	



There is only one category which refers to a high frequency of use where there is little incentive to exercise care, i. e. where there is a chance of an accident and misuse.

**Durability.** There are two grades of durability.

grade 6 = 100,000 operations grade 7 = 200,000 operations

**Test door mass.** There are three door mass categories:

grade 5 = up to 100 kg grade 6 = up to 200 kg grade 7 = over 200 kg

#### Suitability for use on fire/smoke resistant doors.

Three fire/smoke resistance categories:

grade 0 = not suitable for fire/smoke resistant doors

grade A = suitable for smoke resistant doors

grade B = suitable for fire/smoke resistant doors

#### Safety.

There is only one category representing the maximum grade, since panic exit devices must ensure people's safety.

#### **Corrosion resistance.**

There are two categories as per prEN1670:

grade 3 = 96 h (high resistance)

grade 4 = 240 h (very high resistance)

#### Security.

Only one grade of security shall be used: the security requirements are secondary to those of safety.

#### **Projection of device.** There are two categories:

grade 1 = bar projection up to mm 150 (large projection)

grade 2 = bar projection up to mm 100 (standard projection)

#### **Type of bar operation.** There are two types of operations:

A = panic exit device with "push-bar" operation

B = panic exit device with "touch-bar" operation (Push-Bar)

#### **Field of application.** There are three categories:

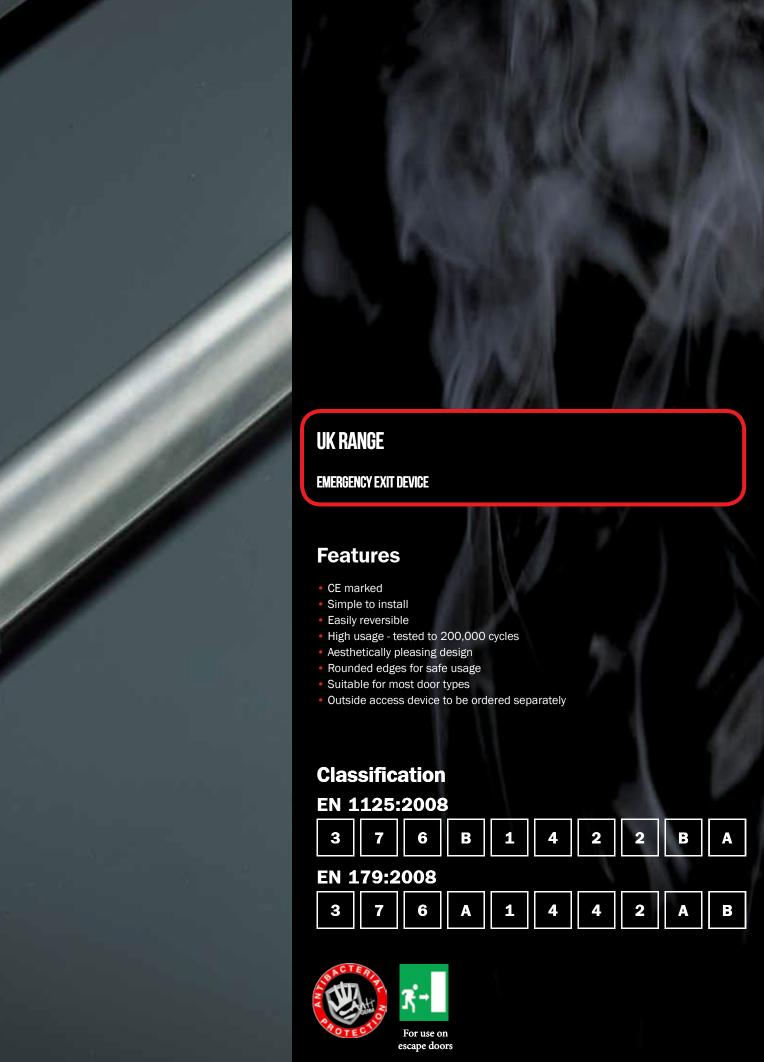
A = single door, double door: active or inactive leaf

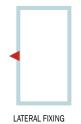
B = single door only

C = double door, inactive leaf only

For further information please refer to EN1125:97+ A1:2001 standard.











Push Pad Latch Emergency Exit Device

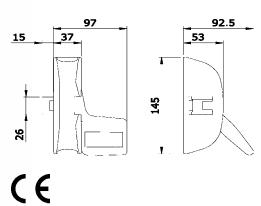
Ref: **IS946-1000705** 

Finish: Grey




## **UK RANGE**

- For use on single doors
- Suitable for most door types in accordance with EN179:2008
- Operated by means of push pad



Standard
EN 179:2008
(see explanation opposite)





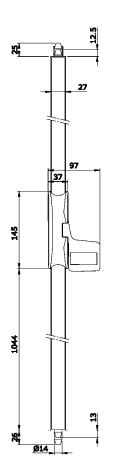


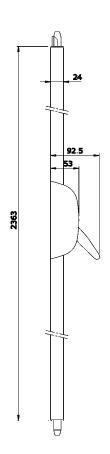
Push Pad Bolt Emergency Exit Device

Ref: IS947-2020704

Finish: Grey

- For use on single doors
- Suitable for most door types in accordance with EN179:2008
- Rods and Covers to a maximum door height of 2400mm
- Operated by means of push pad
- Non-rebated double doors







#### Standard

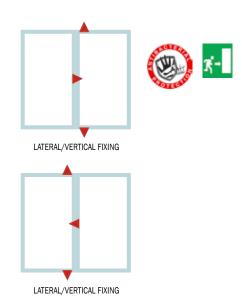
#### EN 179:2008

Emergency exit devices in compliance with standard EN 179 are conceived to be used where there is a very low probability for panic situations to happen, people are aware of the use of the emergency exit device and qualified for it. The aim of the standard requirements is mainly to ensure a reliable and safe evacuation through a door making use of the minimum effort, even though a prior knowledge of the door device might be necessary.









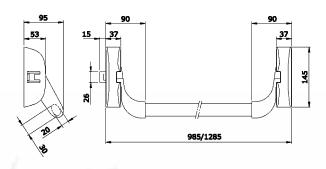
### Reversible Panic Latch Emergency Exit Device

LATERAL FIXING

Ref: **IS941-1083775** 

Finish: Grey

- For use on single doors, or as active leaf on double rebated door sets (See IS943-5083335 right)
- Bar supplied is 840 mm in width, For wider doors add bar IS945-923 (up to 1130 mm)
- Pre-set for manual hold open device
- · Pre-set for micro switch
- EN-1125:2008



## Rebated Double Door Package Emergency Exit Device Ref: IS943-5083775 Finish: Grey

- For use on rebated door sets.
- For specifics refer to page 5
- EN-1125:2008





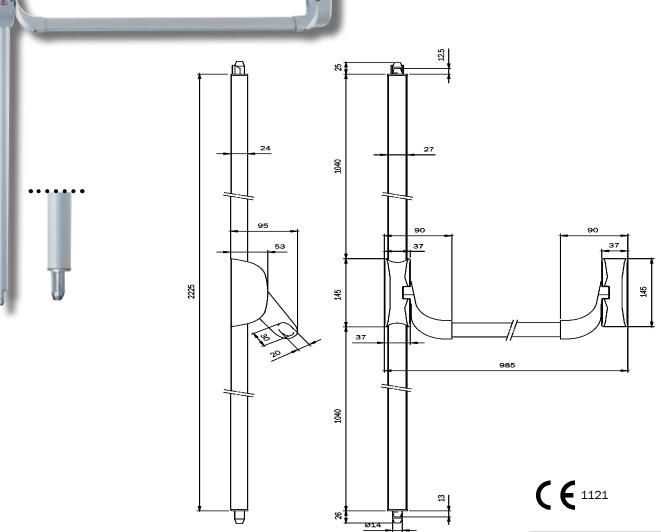


### Vertical Panic Bolt Emergency Exit Device

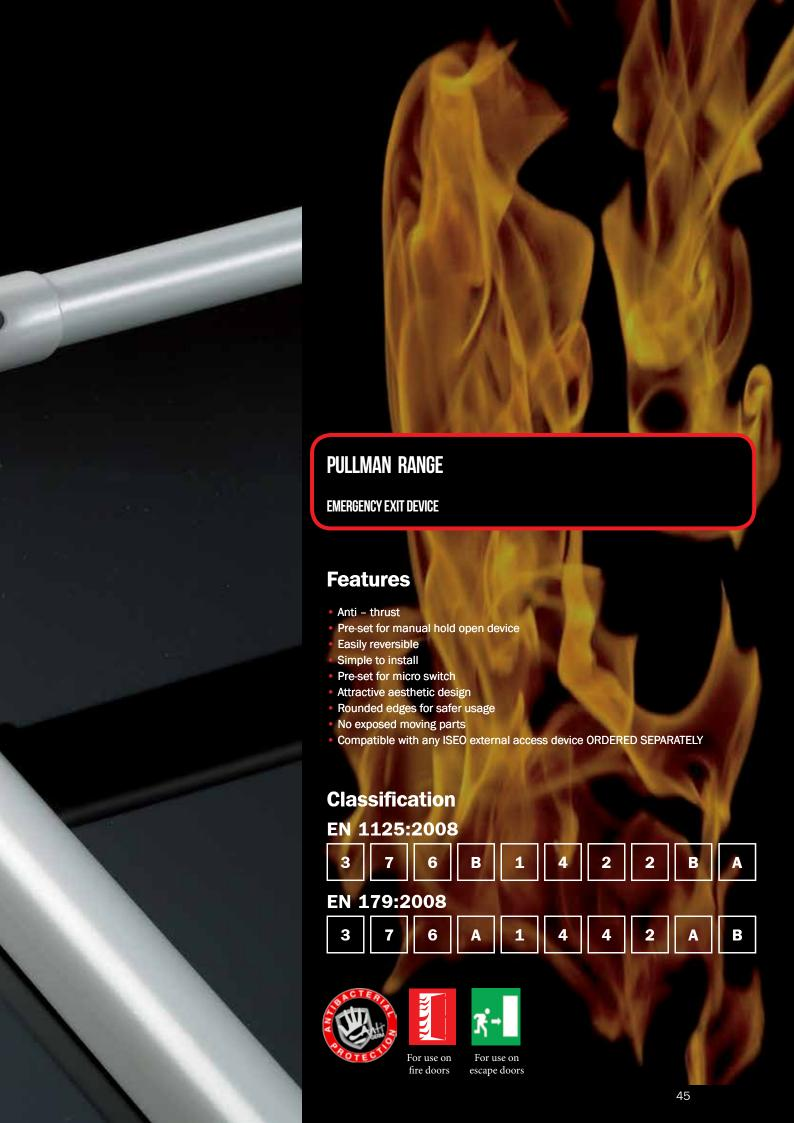
Ref: IS943-2083774

Finish: Grey

- For use on single doors, or as passive leaf on double rebated door sets (See IS943-5083335 right)
- Bar supplied is 840mm in width, For wider doors add bar IS945-923 (up to 1130mm)
- Suitable for doors up to 2225mm high, for taller doors add rods and covers set, IS943-00303 (up to 3400mm)
- Anti thrust
- 2 point locking for higher security
- Pre-set for manual hold open device
- · Pre-set for micro switch
- EN-1125:2008



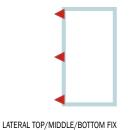
















LATERAL FIXING



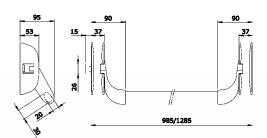
### Single Panic Latch Emergency Exit Device

Ref: **IS941-4113774** 

Finish: Grey

• For use on single doors, or as active leaf on double rebated door sets

• EN-1125:2008







## 3 Point Lateral Side Latching Emergency Exit Device

Ref: **IS941-6113774** 

Finish: Grey

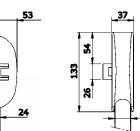
Dimensions as Diagram 1 except side latching

top and bottom (see Diagram 2)

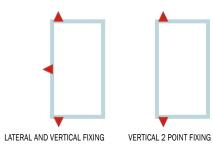


- Suitable for doors up to 2256mm in height for taller doors add rods and covers set IS941-00303 (up to 3400mm)
- EN-1125:2008















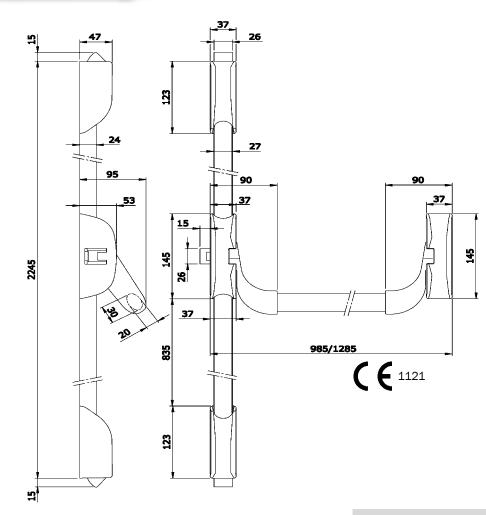


### 3 Point Vertical Emergency Exit Device

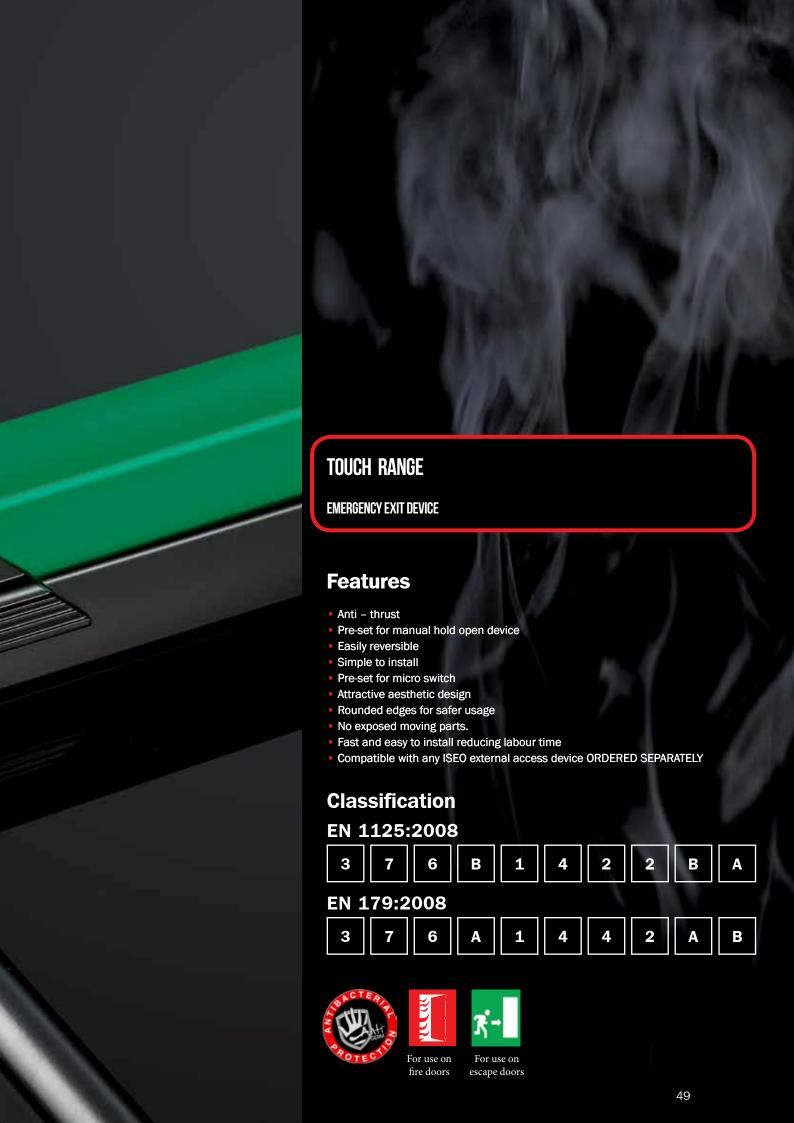
Ref: **IS941-3113774** 

Finish: **Grey** 

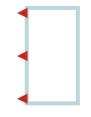
- For use on single doors, or as passive leaf on double rebated door sets
- Suitable for doors up to 2245mm in height, for taller doors add rods and covers set, IS941-00303 (up to 3400mm)
- Can be modified to two point latch
- EN-1125:2008















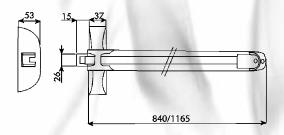
LATERAL TOP/MIDDLE/BOTTOM FIX



### **Single Panic Latch Emergency Exit Device**

Ref: IS942-41175VT Finish: Black/Green

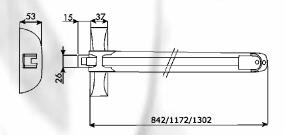
- For use on single doors, or as active leaf on double rebated door sets.
- Bar supplied at 1165mm width, can be shortened to 330mm
- EN-1125:2008



## **Single Panic Latch**

Ref: IS942-413058T Finish: Black/Red



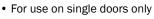






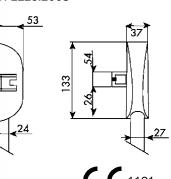
Ref: IS942-60845VT Finish: Black/Green

Dimensions as Diagram 1 except side latching top and bottom (see Diagram 2)

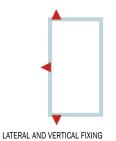


- Bar supplied at 840mm width, can be shortened to 330mm
- Suitable for doors up to 2245mm in height, for taller doors add rods and covers set, IS941-00305 (up to 3400mm)
- EN-1125:2008











VERTICAL 2 POINT FIXING



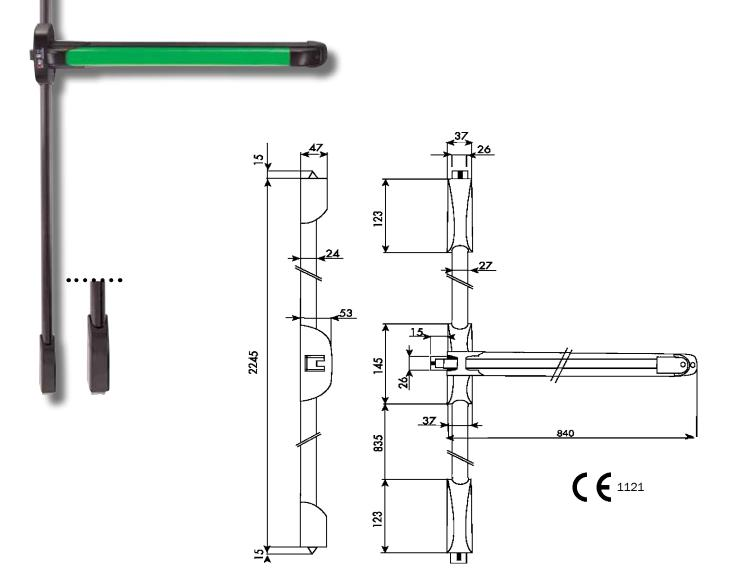




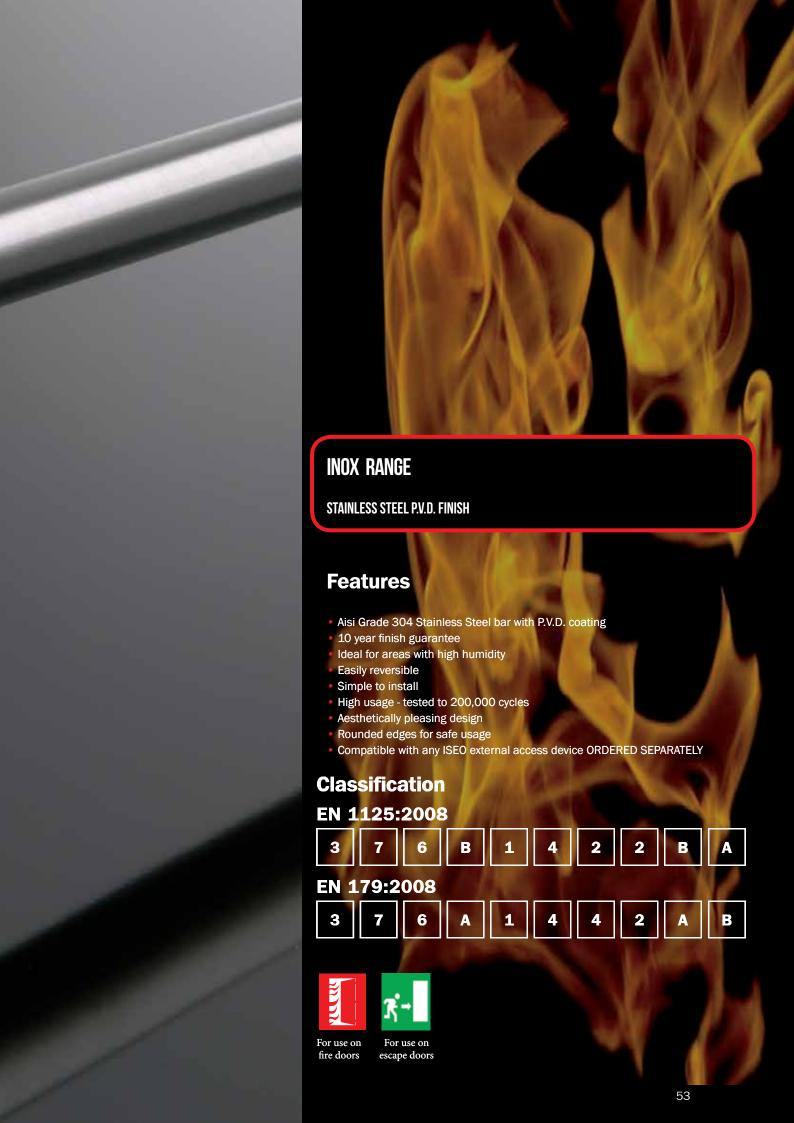



Ref: IS942-30845VT Finish: Black/Green

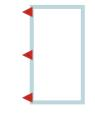
- For use on single doors, or as passive leaf on double rebated door sets
- Bar supplied at 840mm width, can be shortened to 330mm
- Suitable for doors up to 2245mm in height, for taller doors add rods and covers set, IS941-00305 (up to 3400mm)
- EN-1125:2008















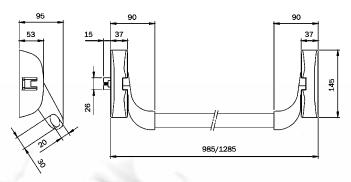
LATERAL FIXING LATERAL TOP/MIDDLE/BOTTOM FIX



#### Reversible Panic Latch Emergency Exit Device

Ref: IS941-4113224
Finish: Stainless Steel
PVD Finish

- For use on single doors, or as active leaf on double rebated door sets
- Bar supplied is 1130mm in width, for wider doors add INOX bar IS945-932 (up to 1300mm)
- EN-1125:2008





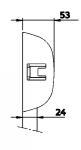
# **Belvedere**Patch Fittings for Glass Doors Page 67-74

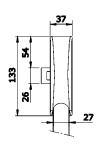


## 3 Point Lateral Side Latching MODULAR FORMAT

# Finish: **Stainless Steel PVD Dimensions as Diagram except side latching top and bottom**

- For use on single doors, or as passive leaf on double rebated door sets.
- Pre-set for manual hold open device
- · Pre-set for micro switch
- · No exposed moving parts
- EN-1125:2008







#### MODULAR FORMAT

#### To order this version please use codes below

CODE	DESCRIPTION	QTY
IS941-4113224	INOX Panic Latch kit	x1
IS941-00202	Rods & covers suitable for 2400mm doors	x1
IS941-0203524	Lateral latches - pair	x1
IS941-00112	Side Keep	x2











## 3 Point Vertical Emergency Exit Device MODULAR FORMAT

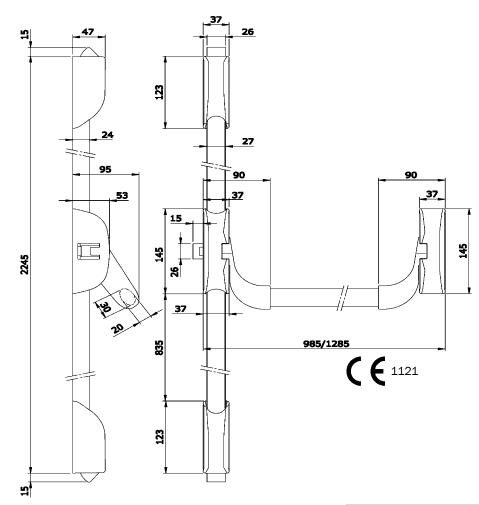
## Finish: **Stainless Steel PVD Finish**

- For use on single doors, or as passive leaf on double rebated door sets
- Suitable for doors up to 2245mm in height, for taller doors add rods and covers set, IS941-00303 (up to 3400mm)
- Can be modified to two point latch
- Pre-set for manual hold open device
- Pre-set for micro switch
- No exposed moving parts
- EN-1125:2008


#### **MODULAR FORMAT**

#### To order this version please use codes below

CODE	DESCRIPTION	QTY
IS941-4113224	INOX Panic Latch kit	x1
IS941-00202	Rods & covers suitable for 2400mm doors	x1
IS941-0201524	Vertical latches - pair	x1
IS941-00112	Side Keep	x1
IS941-00227	Floor Keep	x1







#### **Lever Handle With 5 Pin Single Cylinder**

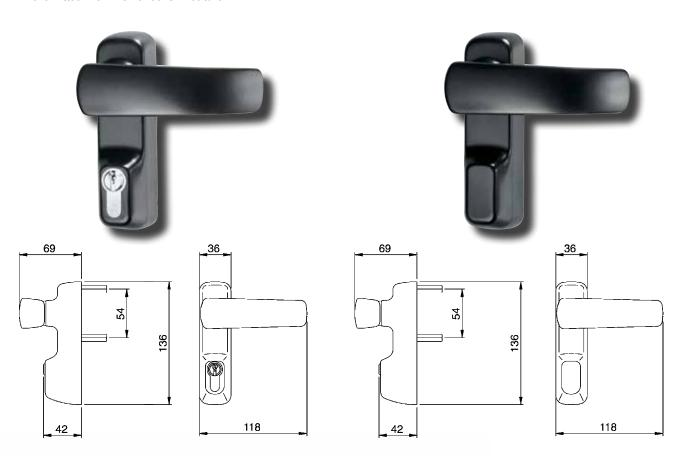
Ref: **IS940-11007** - **GREY**Ref: **IS940-11005** - **BLACK**Ref: **IS940-11002T** - **INOX** 

• Can be used with any 40mm euro single cylinder

· Lever fitted with Anti-Vandalism feature

#### Lever Handle Without Cylinder

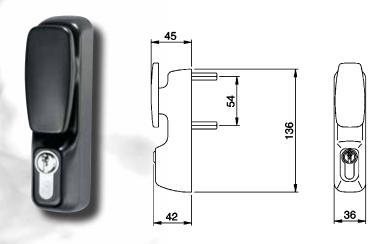
Ref: **IS940-14007 - GREY** Ref: **IS940-14005 - BLACK** 



#### **Vertical Lever Handle With 5 Pin Cylinder**

Ref: **IS940-12007** - **GREY**Ref: **IS940-12005** - **BLACK**Ref: **IS940-12002T** - **INOX** 

• Can be used with any 40mm euro single cylinder



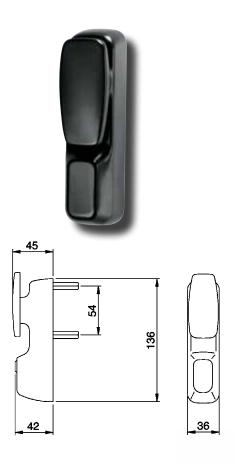
#### **Vertical Lever Handle Without Cylinder**

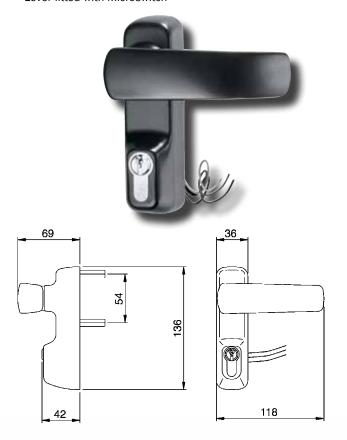
Ref: **IS940-15007 - GREY** Ref: **IS940-15005 - BLACK** 

#### Lever Handle With 5 Pin Cylinder & Micro Switch

Ref: **IS940-11017T - GREY** Ref: **IS940-11015T - BLACK** 

- Can be used with any 40mm euro single cylinder
- Lever fitted with Anti-Vandalism feature
- Lever fitted with Microswitch

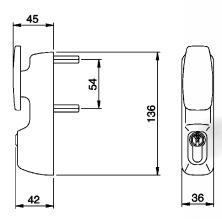




## **FIXED Knob With 5 Pin Cylinder**

Ref: **IS940-13007 - GREY** Ref: **IS940-13005 - BLACK** 

- Can be used with any 40mm euro single cylinder
- Fixed lever design
- Requires key after every action







Escape routes represent a guarantee for people's safety in case of fire or emergency. Yet, they are always critical points for the security of the buildings and the goods they contain. If not adequately monitored, they become the ideal way for intruders to walk in and out. Push Sirena by ISEO offers the solution to these problems.

No need for complex and expensive alarm systems on your door. Push Sirena is installed as a traditional panic exit device but has an acoustic alarm: when it is activated, it immediately detects any unauthorized opening of the escape route door. Therefore, it represents the ideal solution for shops, small warehouses and all places where escape routes need constant monitoring.

Through a selector operated by a key half-cylinder the user can program the functions and choose the device status, namely: ON, OFF and BREAK (courtesy function allowing exit without triggering the alarm). If the bar is pressed and the alarm is ON, the powerful siren emits a strong acoustic signal (90dB). The device LEDs show the current status as well as the battery status.

#### To order Push Sirena use the following order codes:

Sirena Attachment Grey: IS942-00093
Sirena Attachment Black: IS942-00095
Please note that ISEO Touch Bar is ordered separately

## **Device Status** (Key operated)

OFF:

the bar can be pressed without triggering the alarm.

• ON:

the alarm, both acoustic and visual, comes into operation when the bar is pressed.

- Break or courtesy function:
   a temporary status (5 sec.) within the ON status allowing exit without triggering the alarm.
- Ongoing alarm:
   when the alarm is ON and the bar is pressed, the
   device emits a strong acoustic signal and a red
   LED flashes.



## **PUSH SIRENA**

#### **ALARMED PERMANENT SECURITY FOR PUBLIC SPACES**

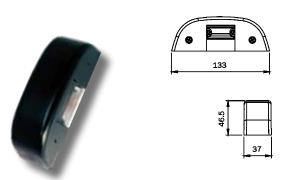
- Courtesy function allowing exit without alarm.
- Alarm reset by key only.
- Acoustic and LED signals showing the device and battery status.
- Powered by 2 AA alkaline batteries (over 2 years of life without alarms).
- 3-level battery charge indicator allowing scheduled replacement.
- Selector compatible with European half-cylinders (size 30+10 with 8-position DIN cam.





#### **Electric Strike**

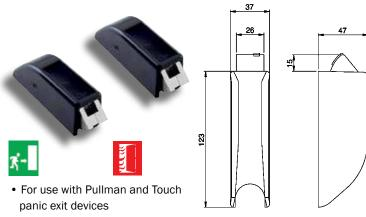
Ref: IS568-0003 - GREY IS568-0000 - BLACK



- Suitable for use with Pullman and Touch panic exit devices
- 12V 15 Watt (AC)
- For INOX finish add cover plate IS568-0012
- · Anti-thrust feature

#### **Pair Of Steel Vertical Latches**

Ref: IS941-0201704 - GREY IS941-0201504 - BLACK



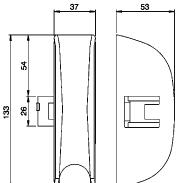
- Self locking
- Steel latch suitable for fire doors
- · Anti-thrust feature

#### **PVD Lateral Latch**

Ref: IS941-0203524 - INOX

- For ISEO INOX Panic Exit Device
- Self Locking
- · Suitable for fire doors
- Anti-thrust feature





#### **PVD Vertical Latch**

Ref: IS941-0201524 - INOX

- For ISEO INOX Panic Exit Device
- · Self Locking

123

- Suitable for fire doors
- Anti-thrust feature



**PVD Vertical/Lateral Latch** 

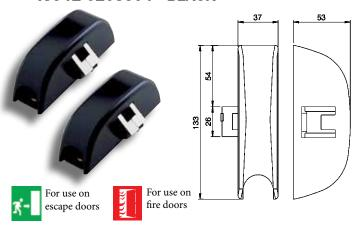
Ref: IS941-0204524 - INOX

- For ISEO INOX Panic Exit Device
- Self Locking



#### **Pair of Lateral Latches**

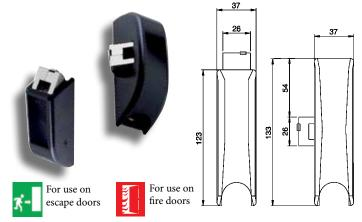
Ref: IS941-0203704 - GREY IS941-0203504 - BLACK



- Suitable for use with Pullman and Touch panic exit devices
- · Self locking
- · Steel latch suitable for fire doors
- Anti-thrust feature

#### **Pair of Vertical & Lateral Mix Latches**

Ref: IS941-0204704 - GREY IS941-0204504 - BLACK



- Suitable for use with Pullman & Touch panic exit devices
- · Self locking
- · Steel latch suitable for fire doors
- · Anti-thrust feature

## Replacement Central Mechanisms

For use on

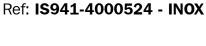
escape doors

Ref: IS941-4000704 - GREY



For use on

fire doors



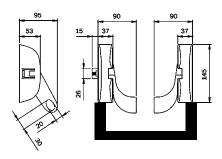
**Mechanisms** 



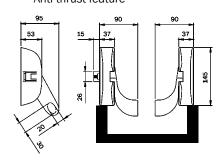
**INOX Replacement Central** 



- Use ONLY with Pullman panic exit devices
- Use with all variations of latching points
- · Steel latch suitable for fire doors
- NOT Suitable for use with UK panic hardware rods & bolts
- Anti-thrust feature



- Use with INOX panic exit devices
- Use with all variations of latching points
- · Steel latch suitable for fire doors
- NOT Suitable for use with UK panic hardware rods & bolts
- Anti-thrust feature



#### 1300mm Long Touch Bar Unit

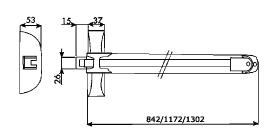
Ref: IS942-413058T Finish: Black/Red







- Single panic latch
- Can be either vertical, lateral or vertical lateral mix by adding relevant component parts of rods, covers & latches (accessories section)
- $\bullet$  For use on doors up to 1300mm in width
- Anti-thrust feature



#### Micro-switch

Ref: IS941-00060



- Mechanisms for UK, Pullman and INOX, are pre-set for this microswitch
- · Used to detect door opening
- Can be used with security system

### **Micro-switch For Touch Devices**

Ref: IS942-00060



- Mechanisms for Touch panic are bar pre-set for this microswitch
- · Used to detect door opening
- · Can be used with security system

#### **Thermo-expanding Gasket Kit**

Ref: **IS940-00030** 

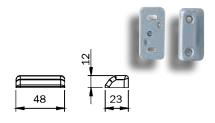


- Suitable for use with UK,
   Pullman, Touch & INOX devices
- For use with smoke doors

#### **Side Striker**

Ref:

IS941-00117 - GREY IS941-00110 - BLACK IS941-00112 - INOX

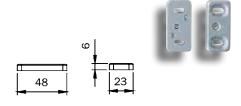


- Suitable for use with UK, Pullman, Touch & INOX panic exit devices
- For lateral latch, single or double

## **Lateral Sriker For Double Doors**

Ref:

IS941-00107 - GREY IS941-00100 - BLACK IS941-00102 - INOX

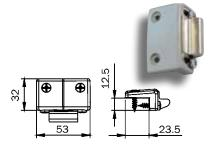


Suitable for use with UK, Pullman, Touch
 INOX panic exit devices

#### **Lateral Keep For PVCu Doors**

Ref:

IS941-00157 - GREY IS941-00150 - BLACK IS941-00152 - INOX



- IUse in bracket of UK, Pullman & INOX panic exit devices
- For use with profiles with an overlap of 14 to 24mm

#### UK Range 3400mm Rods & Covers

Ref:

IS943-00307 - GREY



#### 2400mm Rods & Covers

Ref:

IS941-00207 - GREY IS941-00205 - BLACK IS941-00202 - INOX



#### 3400mm Rods & Covers

Ref:

IS941-00307 - GREY IS941-00305 - BLACK IS941-00302 - INOX





## **Hold Open Device**

Ref: **IS941-00070** 



- Use in bracket of UK, Pullman & INOX panic exit devices
- Mechanically holds panic exit device in 'open' mode

## Fixing Plate For Central Mechanism

Ref: IS941-00040



- Suitable for use with UK, Pullman, Touch & INOX panic exit devices
- · For use with steel doors

## Fixing Plate For Top & Bottom Latches or Bolts

Ref: **IS941-00050** 

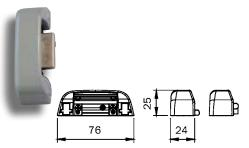


 Use with UK, Pullman, Touch & INOX panic exit devices

#### **Adjustable Keep**

Ref:

IS941-00137 - GREY IS941-00130 - BLACK IS941-00132 - INOX

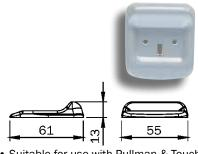


- Suitable for use in bracket of UK, Pullman & INOX panic exit devices
- Use with profiles with an overlap up to 11mm

#### Floor Keep

Ref:

IS941-00127 - GREY IS941-00120 - BLACK IS941-00227 - INOX

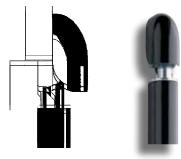


 Suitable for use with Pullman & Touch panic exit devices

## IDEA UK Top Keep (for PVCu doors)

Ref:

IS943-00167 - GREY



Suitable for UK panic exit devices only

## **Blanking Plates for Latch Piece**

Ref:

IS941-00705 - BLACK IS941-00707 - GREY



 Suitable for use with all Ranges

## **Blanking Plates for Rods**

Ref:

IS-KW50395C



 Suitable for use with Touch Range only

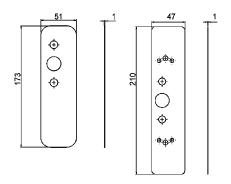
#### **Long Central Bar**

Ref

IS945-927 - GREY - 1130mm IS945-932 - INOX - 1330mm



 Suitable for use with UK, Pullman & INOX panic exit devices





## **RETROFIT PLATES**

FOR THE REPLACEMENT OF PANIC EXIT DEVICES NOT MANUFACTURED BY ISEO

#### **Retrofit Plates**

Ref: **IS941 00655** 

• Kit made of: a plate for external control and two plates for devices







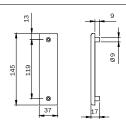
ASSEMBLY KIT FOR GLASS DOORS

## Fittings for:

- ISEO Bolt
- Pullman and Touch
- Panic Exit Devices







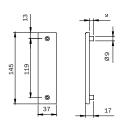
Assembly kit for glass doors thickness max 12 mm. FOR CENTRAL LOCK ASSEMBLY TYPE - PULLMAN | BOLT WITHOUT EXTERNAL CONTROL. Reversible. PVD finish cover plates, gaskets, fixing screws. Instructions.

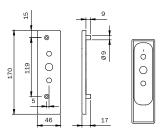
IS941-00506



External left-hand









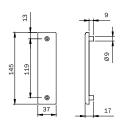
PVD finish cover plates, gaskets, fixing screws. Instructions.

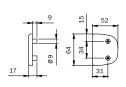
Can be used in conjunction with:



IS941-00516 IS941-00526





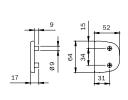


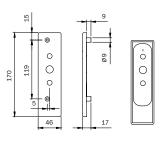
Assembly kit for glass thickness max 12 mm. FOR CENTRAL LOCK ASSEMBLY TYPE TOUCH BAR WITHOUT EXTERNAL CONTROL. REVERSIBLE. PVD finish cover plates, gaskets, fixing screws. Instructions.

IS941-00536









Assembly kit for glass thickness max 12 mm. **FOR CENTRAL LOCK ASSEMBLY TYPE TOUCH BAR CAN BE USED WITH EXTERNAL CONTROL FOR DOOR OPENING.** PVD finish cover plates, gaskets, fixing screws. Instructions.

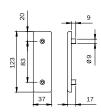


EXTERNAL RIGHT-HAND
EXTERNAL LEFT-HAND

IS941-00546

IS941-00556





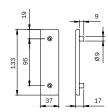
Assembly kit for glass thickness max 12 mm. **FOR PAIR OF VERTICAL LATCHES PULLMAN|TOUCH** PVD finish cover plates, gaskets, fixing screws. Instructions.

#### Can be used in conjunction with:

Pair of vertical latches 94102015\*

IS941-00566





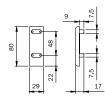
Assembly kit for glass thickness max 12 mm. FOR PAIR OF LATERAL LATCHES PULLMAN|TOUCH PVD finish cover plates, gaskets, fixing screws. Instructions.

#### Can be used in conjunction with:

Pair of lateral latches 94102035\*

IS941-00576

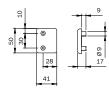


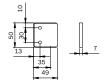


Assembly kit for glass thickness max 12 mm. FOR PAIR OF VERTICAL RODS "Bolt".

PVD finish cover plates, gaskets, fixing screws. Instructions.

IS941-00586

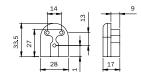




Assembly kit for glass thickness max 12 mm. FOR LATERAL KEEP AND TOP VERTICAL KEEP.

PVD finish cover plates, gaskets, fixing screws. Instructions.

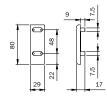
IS941-00596



Assembly kit for glass thickness max 12 mm. FOR ADJUSTABLE TOP KEEP

FOR PANIC EXIT DEVICES "Bolt". PVD finish cover plates, gaskets, fixing screws. Instructions.

IS941-00606



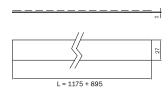
Assembly kit for glass thickness max 12 mm. FOR RODS COVER EXTENSION.

PVD finish cover plates, gaskets, fixing screws. Templates. Instructions.

Can be used in conjunction with:

All rod and cover kits for door with maximum height of 3400 mm

IS941-00636

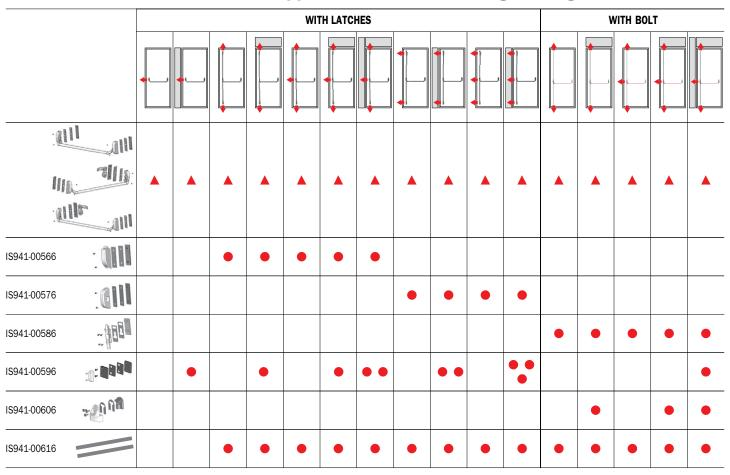


Kit of rod covering profiles for assembly on glass doors

IS941-00616



## ISEO Pullman Application scheme for single leaf glass doors



lacktriangle = Necessary items ( lacktriangle = 2 pcs, lacktriangle = 3 pcs)

<sup>▲ =</sup> Choose 1 kit according to the external control and the "hand" of door

<sup>=</sup> Choose 2 kits according to the external control and the "hand" of door



## ISEO Pullman Application scheme for double glass doors

	WITH LATCHES						WITH BOLT	
IS941-00506 IS941-00516	_		_		_		_	
IS941-00526	•	•	•	•	•	•	•	•
IS941-00566	•	•	•	•	•	•		
IS941-00576			•	•	•	•		
IS941-00586							•	•
IS941-00596	•	• •	•	• •	• •	•	•	•
IS941-00606								•
IS941-00616	•	•	• •	• •	• •	• •	•	•

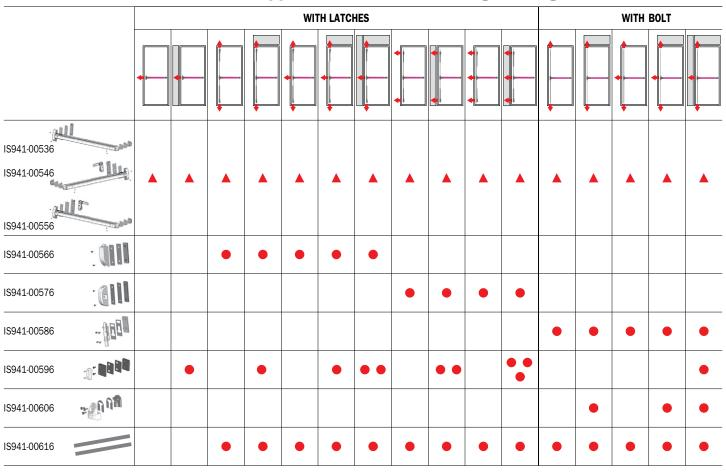
lacktriangle = Necessary items ( lacktriangle = 2 pcs, lacktriangle = 3 pcs)

<sup>▲ =</sup> Choose 1 kit according to the external control and the "hand" of door

<sup>=</sup> Choose 2 kits according to the external control and the "hand" of door



## ISEO Touch Application scheme for single leaf glass doors



lacktriangle = Necessary items ( lacktriangle = 2 pcs, lacktriangle = 3 pcs)

<sup>▲ =</sup> Choose 1 kit according to the external control and the "hand" of door

<sup>=</sup> Choose 2 kits according to the external control and the "hand" of door



## **ISEO Touch** Application scheme for double glass doors

			WITH L	ATCHES			WITH	BOLT
IS941-00536 IS941-00546								
IS941-00556								
IS941-00566	•	•	•	•	•	•		
IS941-00576			•	•	•	•		
IS941-00586							•	•
IS941-00596	•	• •	•	• •	• •	•	•	•
IS941-00606								•
IS941-00616	•	•	• •	• •	• •	• •	•	•

lacktriangle = Necessary items ( lacktriangle = 2 pcs, lacktriangle = 3 pcs)

<sup>▲ =</sup> Choose 1 kit according to the external control and the "hand" of door

<sup>=</sup> Choose 2 kits according to the external control and the "hand" of door

## **ELECTRONIC SOLUTIONS**

A new range of electronic products by ISEO Group which totally changes the way to manage security and access control systems



**ibra** SMART **Electronic Knob Cylinder** 



Aries SMART **Electronic Trim Set** 



F9000 Electromechanical **Profile cylinder** 



tylos SMART **Credential Reader** 



Thesis 2.0 **High Security Solenoid Bolt** 



Push Sirena Panic Exit **Devise with Acoustic Alarm** 



1R SMART **Electromechanical Lock for Armoured Doors** 



Multiblindo Motion EXIT **Electronic Multipoint Lock** 



Trim Tronic **Electronic Access Device** 

presented by



**M. Marcus Limited** 

Unit 7, Narrowboat Way, Dudley, West Midlands, DY2 0XQ, England Fax:01384 253687

Tel: 01384 457900

Web: www.m-marcus.com Email: iseosales@m-marcus.com

#### **TERMS & CONDITIONS**

- 1. This price list cancels all previous price lists.
- 2. Prices charged will be those ruling at date of despatch of goods.
- 3. Carriage paid order minimum £100.00 at nett invoice value.
- For orders under £100.00 nett invoice value a carriage charge of £4.50 will apply.
- In the case of Northern Ireland, the Republic of Ireland, Channel Islands, the Scottish Highlands and Islands, the Isle of Man, for orders under £200.00 nett invoice value there is a carriage charge of £20.00
- For reasons of security products cannot be delivered direct to site, all items will only be delivered to the business or trade premises of our account holders.
- 7. Payment Terms: 30 days nett.
- Stock orders are dispatched in 1-2 working days, master keyed or keyed alike orders are normally dispatched in 3 working days. However, to guarantee receipt by 12.00 noon next working day, orders must be placed before 12.00 and are subject to a £20.00 charge.
- 9. Shortages must be notified to us within 3 days of receipt of a consignment otherwise no claims can be entertained.
- 10. Returns: No returns will be accepted without prior written agreement. "Unauthorised returns will be refused and those agreed may be subject to a minimum restocking charge of 40%.

It is the responsibility of distributors to ensure that the correct product code and description is quoted/used when placing orders by phone/fax with our sales office. Failure to do so may result in the implementation of the full restocking charge for incorrectly ordered items.

(Returns procedure applies, please contact the M. Marcus Call Centre for information).

- 11. Any order or balance cancellation will ONLY be accepted by fax or email.
- 12. Any specially ordered non-stock lines cannot be cancelled unless agreed otherwise in writing by us.
- 13. All goods invoiced remain the property of M. Marcus Ltd until paid for in full.
- 14. Due to a continuous programme of development, M. Marcus Ltd., reserves the right to make alterations without notice.
- 15. For technical reasons connected with colour reproduction the colours shown may vary slightly from those of the product.
- 16. All dimensions provided are for guidance only.
- 17. Use of our images on the website: The Advertising Standards Authority have issued a ruling update from 1st March 2011 regarding website marketing and advertising please refer to www.asa.org.uk for "The CAP Code" to ensure you are not in breach of any regulations.

presented by



M. Marcus Limited Unit 7, Narrowboat Way, Dudley, West Midlands, DY2 0XQ, England

Tel: 01384 457900 Fax: 01384 253687

Web: www.m-marcus.com