
Name:

Date:

Year 12 Mandatory Practical

Apply the Lincoln Index in a modelled capture-recapture scenario



© Marine Education 2019



© Marine Education 2019

CC BY: Attribution-NonCommercial-NoDerivatives 4.0 International (CC BY-NC-ND 4.0).

This license is only granted to the school or persons named on a receipt of payment for an annual subscription to Marine Education which allows them to print from a private printer, school printer, or commercial printer, copy and distribute the material in any medium or format in unadapted form only, for noncommercial purposes only, for within-school use only, for a period of one year only from date of payment on the receipt, so long as attribution is given to the creator or publisher.

Publisher

Gail Riches Marine Education ABN: 48765406873 PO Box 394 Bli Bli Qld 4560 Email: info@marineeducation.com.au www.marineeducation.com.au

Edited by Maria Bavins

Course Overview and Learning Objectives derived from Marine Science 2019 v1.2 General Senior Syllabus^[1] Front Page Photograph: Justin Gilligan^[2]

ISBN: 13: 978-0-6484089-3-2

[1] Queensland Curriculum and Assessment Authority (2018). Marine Science 2019 v1.2: General Senior Syllabus. QCAA.
 Accessed 10 February 2019. https://www.qcaa.qld.edu.au/senior/senior-subjects/sciences/marine-science/syllabus
 [2] National Geographic 2021. Accessed 25 July 2021 from: https://www.australiangeographic.com.au/topics/wildlife/2015/04/gallery-protecting-the-grey-nurse-shark//

Interested persons are invited to contact the author for information or to indicate errors and omissions.

Name:

Marine Education

modelled capture-recapture scenario 146

Date:


1


BEFORE GOING ANY FURTHER, REVISE CONCEPTS INTRODUCED ON PAGE 134 TITLED, 'CAPTURE AND RECAPTURE'

Natural Tags on Grey Nurse Sharks (Carcharias taurus)

Below are pictures that were kindly donated by Grey Nurse Shark Watch (GNSW), a community Grey Nurse Shark photographic identification program^[1]. The Australian east coast sub-population of Grey Nurse Shark were hunted almost to extinction in the 1950's. They are now **critically endangered**. The Grey Nurse Shark Watch program tags each shark by giving it a name. Each shark is recognizable from the unique arrangement of spots on the side of its body that act as a 'natural tag'. Once a shark has been photographed, it is named or matched to a previous photograph. *Note:* the sharks often swim in a circuit-like configuration, allowing divers to sit in one spot and wait for the sharks to predictably swim past (usually very close) and have their picture taken. The sharks only 'look' dangerous because they can not cover their teeth (another common name is 'ragged-tooth shark'). They are not dangerous at all.


Activity: 'Tag' each shark by giving it a name (write the name in the empty box provided). *Note:* for a closer look, you can view all original colour photos at marineeducation.com.au








2





First Catch (tagging)









Name:

Date:

4

Activity: This 'second catch' also includes 10 sharks. Identify the sharks that you already named (tagged) in the first catch. If it is a new shark, give it a new name in the box provided. *Note:* for a closer look, you can view all original colour photos at marineeducation.com.au






5_1FLFtR310704cbg




Second Catch (recapture)

5





Second Catch (recapture)



Total number of sharks in the first catch	М	10
Total number of sharks in the second catch	n	10
Number of recaptures in the second catch (how many already had a name?)	m	3
Estimated population size (to the nearest whole number) $\frac{N = M x n}{m}$	Ν	33

Activity: Refer to Figure 1 (below) to check your estimate of the population.

Activity: Discuss the assumptions that are made when estimating population size using this method.

Code Names

Grey Nurse Shark Watch use a code to name their sharks. The code goes like this: the first number is the unique ID number for that shark. Underscore. The photo number for that individual shark on that day and at one site. Then, the gender of the shark, whereby males have claspers (Male/Female/Unknown). Then, the side of the shark that the photograph was taken (Left/Right). Followed by the maturity of the shark (Adult/Sub-Adult/Juvenile). Then, the site code (*note:* these sharks often aggregate at a particular site at a particular time of year, e.g. Solitary Islands, Wolf Rock, Flat Rock, Julian Rocks). If applicable, any other information such as fishing gear (f) jaw injury (j) mating scars (m) pregnant (p) tag or tag tether present (t). Lastly the date, the initials of the photographer and the photo quality (good, medium, poor)^[2].

Q. Is the following shark male or female? 1_3FRSAWRjp100815jgm Ans. Female

Combing through the Grey Nurse Shark database to find a match for a photograph of a shark is quite the task. The code names make it a little easier to narrow it down. But a software program would make it a lot easier! You just tried to find a match for 10 sharks. Imagine trying to find a match for hundreds of sharks!

If you would like to donate to Grey Nurse Shark Watch to help them raise money for a shark matching software program, or if you want to volunteer to match sharks, or take photographs of grey nurse sharks in the wild to upload to the database, visit their website at *https://www.reefcheckaustralia.org/grey_nurse_shark_watch*

(1) Department of Environment (2014). Recovery Plan for the Grey Nurse Shark (Carcharius taurus). Commonweath of Australia. Accessed 12.05.2019 from: https://www.environment.gov.au/resource/recoveryplan-grey-nurse-shark-carcharias-taurus
(2) Methodology © Dr. Carley Kilpatrick from Grey Nurse Shark Watch - Reef Check Australia at https://www.reefcheckaustralia.org/grey_nurse_shark_watch

Figure 1: All the sharks in the first catch are pointing to the right. All the sharks in the second catch (recaptures) are in the cave (although, they may *not* have been photographed whilst in a cave; and the size of the sharks in Figure 1 are not representative of the size of the sharks in the photographs).