

Friends of CITY DOGS Cleveland

EIN: 84-5003484 Report Generated on: 07/15/2022

CONTENTS

Executive Summary	2
Programs & Results	4
Financial Review	5
Operations & Leadership	7

APPENDIX

Key Documents	11
Charity Check Report	12

Friends of CITY DOGS Cleveland

- Cleveland, OH
- https://friendsofcitydogscleveland.com/
- **L** 216-577-7372

View GuideStar Profile 2





MISSION

To provide financial assistance for the animals at Cleveland Animal Care and Control, which includes daily enrichment opportunities, medical care and supporting the CITY DOGS adoption and volunteer programs.

EIN 84-5003484

RULING YEAR 2020

IRS SUBSECTION 501(c)(3) Public Charity

FOUNDING YEAR

2020

MAIN ADDRESS 1212 West 67th St. Cleveland, OH 44102

PRINCIPAL OFFICER Michelle deBock

BOARD CHAIR Michelle deBock

SUBJECT AREA Domesticated animals

Animal welfare

NTEE Code Single Organization Support (D11)

AFFILIATION TYPE

Independent Organization

CONTACT

Michelle deBock, Board President (216) 577-7372 info@friendsofcitydogsclevelan d.com

PROGRAMS

1. CITY DOGS Cleveland

Population(s) served: Adults

POPULATIONS SERVED

1. Adults

COMPLIANCE

- ✓ IRS Pub 78 Verified as of July 2022
- ✓ IRS BMF 509(a) (2) as of July 11, 2022
- ★ A-133 Audit Required/Performed?
- ✓ Conflict of Interest Policy
- ✓ Written whistleblower policy

Section 509(a)(2) organization

TRANSPARENCY MEASURES

- ✓ Board Practices Reported?
- X Diversity Data Reported?
- **3** Number of Independent Board Members

Programs & Results

PROGRAMS

Source: Self-Reported by Organization, July 2022

CITY DOGS Cleveland

Population(s) Served: General/Unspecified

In 2014, Cleveland Animal Care and Control launched CITY DOGS Cleveland, a volunteer and adoption program designed to "increase adoptions by changing the image of the pit bull type dogs who make up the majority of the kennel population, preparing them for adoption into loving homes, and providing as many opportunities as possible for the public to get to know them as the amazing family members they were meant to be."

4 GUIDESTAR PRO REPORT for Friends of CITY DOGS Cleveland | EIN: 84-5003484 | Report Generated: 07 / 15 / 2022

Financials

FISCAL YEAR START: 01/01 FISCAL YEAR END: 12/31

Financial Trends Analysis

Business Model Indicators

Created in Partnership with



Profitability	2020
Unrestricted surplus (deficit) before depreciation	\$217,539
As a % of expenses	329.7%
Unrestricted surplus (deficit) after depreciation	\$213,650
As a % of expenses	305.7%
Revenue Composition	
Total revenue (unrestricted & restricted)	\$378,111
Total revenue, % change over prior year	0.0%
Program services revenue	0.0%
Membership dues	0.0%
Investment income	0.0%
Government grants	0.0%
All other grants and contributions	96.2%
Other revenue	3.8%
Expense Composition	
Total expenses before depreciation	\$65,989
Total expenses, % change over prior year	0.0%
Personnel	0.0%
Professional Fees	0.0%
Occupancy	0.0%
Interest	0.0%
Pass-Through	0.0%

All other expenses

100.0%

Financial Trends Analysis, continued

Moving Toward Full Cost Coverage

Full Cost Components (estimated)	2020
Total Expenses (after depreciation)	\$69,878
One Month of Savings	\$5,499
Debt Principal Repayment	\$0
Fixed Asset Additions	\$20,000
Total Full Costs (estimated)	\$95,377

Capital Structure Indicators

Liquidity	
Months of cash	51.6
Months of cash and investments	51.6
Months of estimated liquid unrestricted net assets	35.9
Balance Sheet Composition	
Cash	\$283,727
Investments	\$0
Receivables	\$2,000
Gross land, buildings, and equipment (LBE)	\$20,000
Accumulated depreciation (% of LBE)	19.4%
Liabilities (as % of assets)	0.3%
Unrestricted net assets	\$213,650
Temporarily restricted net assets	N/A
Permanently restricted net assets	N/A
Total restricted net assets	\$94,582
Total net assets	\$308,232

Key Data Checks

Material Data Errors	2020
	No

Note: This issue is relevant to a small number of organizations: The nonprofit subject(s) of this report may have affiliates. The Form 990 data may not include information about any or all potential affiliates. If an organization does have affiliates and these affiliates have substantial financial activity, the financial data in this report may not present a comprehensive picture of the nonprofit's financial condition. Please consult the 990s of any potentially related affiliates for additional information.

- Formulas for key metrics
- Key Revenue & Expense Data from Form 990'
- Key Balance Sheet Data from Form 990'

Operations

Source: Self-Reported by Organization, July 2022

PRINCIPAL OFFICER

Michelle deBock

NUMBER OF EMPLOYEES

Source: IRS Form 990



board chair Michelle deBock

Cleveland Municipal School District Term: **2023 - 2020**

BOARD MEMBERS

Caitlyn DiFilippo Self-Employed

Robert Heffner

Moen

OFFICERS, DIRECTORS, TRUSTEES, AND KEY EMPLOYEES

FISCAL YEAR 2020

Name	Title	Compensation	Other	Related
Michelle Debock	President	\$0	\$0	\$0
Caitlyn Difilippo	Secretary	\$0	\$0	\$0
Robert Heffner	Treasurer	\$0	\$0	\$0

BOARD LEADERSHIP PRACTICES

GuideStar worked with BoardSource, the national leader in nonprofit board leadership and governance, to create this section, which enables organizations and donors to transparently share information about essential board leadership practices.

BOARD ORIENTATION & EDUCATION Does the board conduct a formal orientation for new board members and require all Yes board members to sign a written agreement regarding their roles, responsibilities, and expectations? **CEO OVERSIGHT** Not Applicable Has the board conducted a formal, written assessment of the chief executive within the past year? **ETHICS & TRANSPARENCY** Have the board and senior staff reviewed the conflict-of-interest policy and Yes completed and signed disclosure statements in the past year? **BOARD COMPOSITION** Does the board ensure an inclusive board member recruitment process that results Yes in diversity of thought and leadership? **BOARD PERFORMANCE** Has the board conducted a formal, written self-assessment of its performance within Not Applicable the past three years?

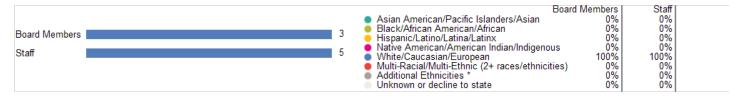
Who works and leads organizations that serve our diverse communities? This organization has voluntarily shared information to answer this important question and to support sector-wide learning. GuideStar partnered on this section with CHANGE Philanthropy and Equity in the Center.

Leadership


The organization's leader identifies as:

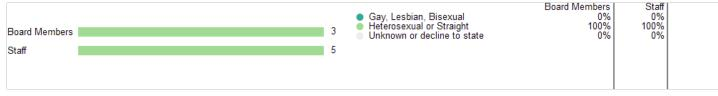
Race & Ethnicity	White/Caucasian/European
Gender Identity	Female, Not transgender (cisgender)
Sexual Orientation	Heterosexual or Straight
Disability Status	Person without a disability

Race & Ethnicity



Gender Identity





Disability

No data.

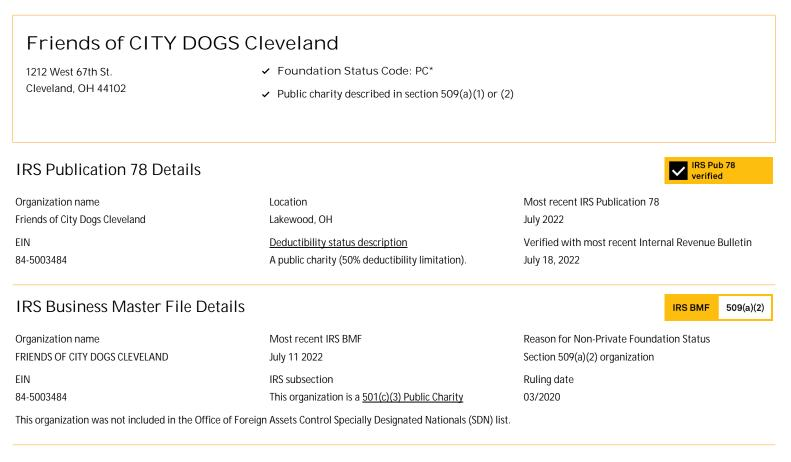
We do not display staff or senior staff disability information for organizations with fewer than 15 staff.

Appendix

Key Documents	
IRS Forms 990	Z <u>2020 990</u>
IRS Forms 990T	Not Available
Audited Financial Statements	Not Available
Key Organization Documents	2021 Annual Report
	Key Revenue & Expense Data from Form 990'
	Key Balance Sheet Data from Form 990'

www.guidestar.org

Candid. GuideStar Charity Check



On September 8, 2011, the IRS issued regulations which eliminated the advance ruling process for a section 501(c)(3) organization. Learn more

* The Foundation Status Code is the code that foundations are required to provide for each grantee annually on part XV of Form 990PF. Note that this code cannot be derived in some cases (e.g., supporting organizations for which 'type' can't be determined).

IRS Revenue Procedure 2011-33 allows grantors to rely on third-party resources, such as GuideStar Charity Check, to obtain required Business Master File (BMF) data

concerning a potential grantee's public charity classification under section 509 (a) (1), (2) or (3).

GuideStar Charity Check Data Sources

-GuideStar acquires all IRS data directly from the Internal Revenue Service.

-<u>IRS Publication 78 (Cumulative List of Organizations)</u> lists organizations that have been recognized by the Internal Revenue Service as eligible to receive tax-deductible contributions.

-The <u>IRS Internal Revenue Bulletin</u> (IRB) lists changes in charitable status since the last Publication 78 release. Between the release of IRS Publication 78 and the subsequent IRS Internal Revenue Bulletin, the IRB date will reflect the most recent release date of IRS Publication 78.

-The IRS Business Master File lists approximately 1.7 million nonprofits registered with the IRS as tax-exempt organizations. -The IRS Automatic Revocation of Exemption List contains organizations that have had their federal tax-exempt status automatically revoked for failing to file an annual return or notice with the IRS for three consecutive years.

-The Foundation Status Code is a value derived by mapping the codes found on the <u>990PF filing instructions</u> to the corresponding codes in the IRS BMF. Note that not all codes are able to be mapped due to insufficient data.

-The Office of Foreign Assets Control (OFAC) <u>Specially Designated Nationals (SDN) list</u> organizations that are owned or controlled by targeted individuals, groups, and entities, such as terrorists or narcotics traffickers. Their assets are blocked and U.S. persons are generally prohibited from dealing with them.