FORM 4500 APRIL 2024

-

MT375-AC/DC

WC375

RODUC



THE STANDARD IN TIG WELDING

Toll Free: (800) 426.0877 ww.CKWORLDWIDE.com

A FIG

Since 1967, CK Worldwide has brought more innovations to TIG Welding equipment than any other manufacturer. With more patents on product design and improvements than anyone else, CK Worldwide sets THE STANDARD IN TIG WELDING.

CK INNOVATIONS THAT CHANGED AN INDUSTRY:

- Silicone rubber insulation replaces phenolic for better drop protection
- Efficient Gas Saver[®] technology reduces operating costs with improved weld quality
- Max-Flo[®] water-cooled torches provide up to 4X the cooling capacity—reducing downtime and allowing torches to run longer
- Wedge collet lasts up to 10X longer than standard split collet
- Fail-Safe hose connectors create a positive seal and offer years of dependable service





ere preserve represerve

NORLDW

WNOVATI

Our standard line of TIG torches are premium adaptations of the industry classic torches, made by The Linde Group, such as the 9,17,18, 20, 24, and 26 styles. These torches are some of the most widely used in the world and come with CK-exclusive features designed over our 50 years in the welding industry.



MasterTIG torches are the highest quality TIG torches available on the market as they include the most cutting-edge designs created by CK Worldwide. These torches were specifically designed to be smaller, lighter, and more compact than our standard line while providing technical advantages that can't be matched.

TORCHES

TUNGSTEN

CONTENTS

TIG WELDING MACHINES

MT375-AC/DC Water-Cooled TIG System
WC375 Water Cooler & MT375 Machine Only7
MT200-AC/DC Compact TIG Welding Unit

STANDARD TIG TORCHES

Gas Cooled	
AIRCO TORCHES	
Water Cooled	

MASTERTIG SERIES TORCHES

MasterTIG Technology & Innovations	
MICRO TORCH	
Gas Cooled	
Water Cooled	

ULTRATIG TORCHES

Gas Cooled	28
Water Cooled	29

GAS SAVER KITS

COLD WIRE FEED

Cold Wire Feed Unit	32
Cold Wire Torches Hand Held	33
Cold Wire Torches Machine Mounted	34
Cold Wire Conduits / Extension Bracket	35

MACHINE TORCHES

Robotic Torches	36
Barrel Front & Back Loading	37

REMOTE AMPERAGE CONTROLS

Steady-Grip [™] Trigger & Foot Pedal Control	
Rotary Amperage Control	
Linear Amperage Control	
Wheel Amperage Control	
Electric Switches	

SAFE-LOC HOSE/CABLE CONNECTORS

Dinse	4
Tweco / Cam-Lock	5

CABLE ACCESSORIES

Power Cable Adapters	
Cable Extensions	
Cable Extensions / Hose Covers	
CK SCHOLARSHIP & TECH RESOURCES	
PURGE CHAMBER	
CABLES / HOSES	
Cable / Hose Types	
Gas Cooled Cables / Hoses All Models	52 - 53
Water Cooled Cables / Hoses All Models	54 - 55
Airco Power Cables / Hoses	
Machine Torch Power Cables / Hoses	
ARGON HOSE / REGULATORS / GAS FLOW TESTER	58
WEDGE COLLET / TORCH HOLDER /	
E-Z DABR	
PURGE CUPS & TRAILING SHIELDS	
TUNGSTEN	
Electrode Grinder Turbo-Sharp®X	61
Selection Guide / Stick-Out Gauge	
TORCH ACCESSORIES & PARTS	
Super Cups 2 Series & 3 Series	64-65
2 Series 9 / 20 & Gas Saver 9 / 20	
3 Series 17 / 18 / 26	
3 Series Gas Saver 17 / 18 / 26	
4 Series Stubby 17 / 18 / 26	
51 Series CK510	
8 Series 24 / 24W	
OZMO & CUT-DOWN 24 / 24W / 80 / 90 / 18	<i>0</i>
Micro Torch MR70 / MR140	
Standard Machine Series	
AIRCO A2 Series 10 / 20	
AIRCO A3 Series 16 / 35	
Accessory Kits	
Flex-Loc Series FL130 / FL150 / FL230 / FL25	
Replacement Torch Heads & Handles	



CONNECT WITH US ON:

Need technical information? Call or email to request a copy of our Technical Guide (Form 116) MT200-AC/DC TIG Welding System Precision welding in a conveniently packaged system, see pages 8 & 9.

MT375-AC/DC TIG WELDING SYSTEM POWER, PERFORMANCE & PRODUCTIVITY



The MT375-AC/DC is the answer to both creativity and production driven TIG welding. This innovative water cooled TIG welding system provides the ability to quickly and efficiently adapt to dynamic welding situations, while maintaining the same quality of experience you have come to expect from CK Worldwide.

The MT375AC/DC is a dual voltage powerful 375 amp inverter with; AC balance and frequency, post gas flow settings, and pulse settings that use analog dials allowing for ease of use and range. The MT375 is fully equipped with a dual pump water cooler, utility cart, TL18 Trim-Line 350 amp flex neck torch with Super-Flex cables, ground cable and clamp, argon hose, accessory kit, and new patented Steady-Grip Foot Pedal.

With background testing performed by production welders and the best TIG welding professionals in the industry the MT375 delivers precision welding.

PATENTED STEADY-GRIP FOOT PEDAL AMPERAGE CONTROL

This new foot pedal design provides maximum flexibility due to the integrated Steady-Grip pistol grip amperage control. Simply open up the foot pedal using two quick release bolts and extract the popular Steady-Grip pistol grip amperage control when needed. Attach your torch via the hook-and-loop straps and you're ready to weld!

Steady-Grip[™] Foot Pedal is compatible with other welding machines, see page 38 for details.



MT375-AC/DC








Remove handle to use as linear slide configuration (torch shown not included)

PHONE: (253) 854.5820 | FAX: (253) 939.1746

MT375-AC/DC TIG WELDING SYSTEM

INCLUDES: MT375-AC/DC TIG Welding Machine, Water Cooler, Torch, Cables, Cart & Accessories





Advanced technology with an easy-to-use interface, perfect for all welders, from the novice to the master craftsman

MT375 SPECIFICATIONS

Input Voltage	230VAC ±10%, 50/60Hz, single phase	
	460VAC ±10%, 50/60Hz, single phase	
Input Current	230V: 44 Amps / 26 Amps	
(I max)(I eff)	460V: 38 Amps / 23 Amps	
Output Current	230V: 5 - 275 Amps DC; 5 - 260 Amps AC	
Range GTAW	460V: 5 - 375 Amps DC; 5 - 360 Amps AC	
Output Current	230V: 10 - 200 Amps DC	
Range SMAW	460V: 10 - 300 Amps DC	
Rated Output GTAW	230V: 275 Amps @ 21.0 VDC, 35% duty cycle 260 Amps @ 20.4 VAC, 35% duty cycle	
	460V: 375 Amps @ 25.0 VDC, 35% duty cycle 360 Amps @ 24.2 VAC, 35% duty cycle	
Rated Output	230V: 200 Amps @ 28.0 VDC, 40% duty cycle	
SMAW	460V: 300 Amps @ 32.0 VDC, 40% duty cycle	
Max. Open Circuit Volts	84 volts	

Gas Pre-flow	0.5 seconds
Gas Post-flow	0.5 - 20 seconds
AC Frequency	20 – 200 Hz
Pulse Frequency	1 – 200 Hz
Pulse Width	50%
Background Current	10 - 100%
Arc Start	High Frequency
MT375	Height: 15 in. (381mm)
Dimensions	Width: 10.5 in. (267mm)
	Length: 20.5 in. (521mm)
MT375 Weight	82 lb. (37.2kg)
Full System	Height: 45 in. (1143mm)
Dimensions	Width: 20 in. (508mm)
	Length: 42 in. (1067mm)
System Weight	170 lb. (77.1kg)

PLEASE NOTE WHEN USING GENERATOR POWER: MINIMUM SUGGESTED POWER IS 15KVA @ 230 Volts

DUAL-PUMP WATER COOLER

The WC375 water cooler included with the MT375 TIG welding system may also be purchased separately. The WC375 delivers maximum coolant flow due to the unit's twin pumps. Dual pumps work in tandem, one to pull coolant from system and one to push coolant into system maintaining proper volume of coolant. Twin fans insure maximum cooling on extra-large heat exchangers.

KEY FEATURES:

- Corrosion free
- No priming required
- Quick fill and drain, no-spill tank
- Easy maintenance



WC375 SPECIFICATIONS

Input Voltage	110VAC ±10%, 50/60Hz	
Input Current (I max)	5 Amps	
BTU (max)	14,200	
Coolant Capacity	9 liters / 2.5 gallons	
Coolant Type	Binzel® BTC-15 is recommended. 80% distilled water/20% organic coolant.	
	Height: 18 in. (457mm)	
Unit Dimensions	Width: 10.5 in. (267mm)	
	Length: 24 in. (610mm)	

Order # WC375

MT375-AC/DC MACHINE ONLY

The MT375AC/DC is a dual voltage powerful 375 amp inverter with; AC balance and frequency, post gas flow settings, and pulse settings that use analog dials allowing for ease of use and range.

Order # MT375-AC/DC-MO





MT2OO-AC/DC TIG WELDING SYSTEM CREATE, REPAIR & CUSTOMIZE



The MT200-AC/DC is the answer to both creativity and production driven TIG welding. This innovative TIG welding machine provides the ability to quickly and efficiently adapt to dynamic welding situations, while maintaining the same quality of experience you have come to expect from CK Worldwide.

Its compact portable design allows you to easily tackle any project from fabrication and education to aerospace and nuclear applications. Whether you TIG weld for enjoyment or as a career you will find that the MT200 can help you accomplish your toughest welding challenges.

With background testing performed by production welders and the best TIG welding professionals in the industry the MT200 delivers precision welding in a conveniently packaged system.

COMPLETE WELDING SYSTEM INCLUDES:

- MT200-AC/DC
- CK17 Flex-Head Torch with 12.5' (3.8m) Super-Flex Cables CK17-12-RSF FX
- Dinse Connector SL2-35MT
- AK-3 Accessories/Consumables Kit AK-3
- Steady-Grip[™] Foot Pedal Amperage Control
- Ground Clamp with 12.5' (3.8m) Cable
- Single Flow Regulator
- 6' (1.8 m) Gas Hose ARH-6
- 220V to 115V Power Adapter

STEADY-GRIP FOOT PEDAL AMPERAGE CONTROL





CK17 FLEX-HEAD TORCH CK-17-12-RSF FX

150 amp ACHF or DCSP @ 100% Gas-Cooled

Length: 8-3/4" (22.2cm) Weight: 5 oz. (141gm)



SUPER-FLEX[™] POWER CABLES 12.5 feet (3.8m) long

DINSE CONNECTOR SL2-35MT





1 Short Backcap

3 Tungsten Electrodes

1 Long Backcap



GROUND







"As a welder of critical aircraft hardware, this machine is extremely easy to use and runs as smooth as our more expensive machines at work."

- R. Harper, AIRCRAFT WELDER, 38 YEARS EXPERIENCE



MT200 SPECIFICATIONS

Input Voltage	115VAC ±15%, 50/60Hz
	220VAC ±15%,
	50/60Hz, single phase
Input Current	115V: 21 Amps
(I max)	220V: 34 Amps
Output Current	<i>115V:</i> 5 – 140 Amps
Range GTAW	220V: 5 – 200 Amps
Output Current	<i>115V:</i> 10 – 110 Amps
Range SMAW	I
	220V: 10 – 160 Amps
Rated Output GTAW	<i>115V:</i> 140A @ 15.6V, 40% duty cycle
Girar	220V: 200A @ 18.0V,
	25% duty cycle
Rated Output	115V: 110A @ 24.4V,
SMAW	25% duty cycle
	220V: 160A @ 26.4V,
	30% duty cycle
Max. Open Circuit Volts	74 volts
Gas Pre-flow	0.5 seconds
Gas Post-flow	0.5 - 20 seconds
AC Frequency	20 – 250 Hz
Pulse Frequency	1 – 200 Hz
Pulse Width	50%
Base Current	10 – 100%
Arc Start	High Frequency
Dimensions	Height: 15 in. (381mm)
	Width: 8.5 in. (217mm)
	Length: 20 in. (502mm)
Weight	32 lb. (14.5 kg)

Order # MT200-AC/DC



Advanced technology with an easy-to-use interface, perfect for all welders, from the novice to the master craftsman

CK24



GAS COOLED | **SAME AS CK80 & CK90** 80 amp/90 amp ACHF or DCSP @ 100% 8 Series Head Accessories

CK24 & CK24V | RIGID | 80 AMP

	-					
HEAD STYLE	CABLE	CABLE LENGTH	STANDARD #	SUPER-FLEX #	SPECIFICATIONS	
	1 Piece	12.5 ft. (3.8m)	CK24-12-R RG	CK24-12-RSF RG	8-1/4"	
DIGID	I FIECE	25 ft. (7.6m)	CK24-25-R RG	CK24-25-RSF RG	(20.9cm)	
RIGID	2 Piece	12.5 ft. (3.8m)	CK24-12-2 RG	CK24-12-2SF RG	2-1/4 oz (64gm)	
		25 ft. (7.6m)	CK24-25-2 RG	CK24-25-2SF RG	(04giii)	
	1 Piece	12.5 ft. (3.8m)	CK24V-12-R RG	CK24V-12-RSF RG		
RIGID		25 ft. (7.6m)	CK24V-25-R RG	CK24V-25-RSF RG		
+ VALVE		12.5 ft. (3.8m)	CK24V-12-2 RG	CK24V-12-2SF RG		
	2 Piece	25 ft. (7.6m)	CK24V-25-2 RG	CK24V-25-2SF RG		
PARTS CONSUMABLES 69 / TORCH 75 / HANDLE 75 / CABLES 52 / ADAPTER/DINSE 43-44 & 46						

CK24 & CK24V | FLEX | 90 AMP

HEAD STYLE	CABLE	CABLE LENGTH	STANDARD #	SUPER-FLEX #	SPECIFICATIONS	
	1 Piece	12.5 ft. (3.8m)	CK24-12-R FX	CK24-12-RSF FX	8-1/4"	
	I Piece	25 ft. (7.6m)	CK24-25-R FX	CK24-25-RSF FX	(20.9cm)	
FLEX	2 Piece	12.5 ft. (3.8m)	CK24-12-2 FX	CK24-12-2SF FX	2-1/4 oz (64gm)	
		25 ft. (7.6m)	CK24-25-2 FX	CK24-25-2SF FX	(o-giii)	
	1 Piece	12.5 ft. (3.8m)	CK24V-12-R FX	CK24V-12-RSF FX		
FLEX		25 ft. (7.6m)	CK24V-25-R FX	CK24V-25-RSF FX		
+ VALVE		12.5 ft. (3.8m)	CK24V-12-2 FX	CK24V-12-2SF FX		
	2 Piece	25 ft. (7.6m)	CK24V-25-2 FX	CK24V-25-2SF FX		
PARTS CONSUMABLES 69 / TORCH 75 / HANDLE 75 / CABLES 52 / ADAPTER/DINSE 43-44 & 46						





PARTS CONSUMABLES 69 / TORCH 75 / HANDLE 75 / CABLES 52 / ADAPTER/DINSE 43-44 & 46

LOW PROFILE TORCH & KIT PACKAGES

		ronon					
80AN	IP OZMC)		огмо			
HEAD STYLE	CABLE	CABLE LENGTH	SUPER-FLEX #	111" 28.2mm			
RIGID	1 Piece	12.5 ft. (3.8m)	CK24-12SF-OZMO		ACCESSORY KIT ONLY KIT-OZMO		
nuid	SUPER-FLEX	25 ft. (7.6m)	CK24-25SF-OZMO				
PARTS	TORCH BODY C	K24 / HANDL	EHS / CABLES 52	.38" 9.5mm			
80AM	IP CUT-E	DOWN		CUT-DOWN			
HEAD STYLE	CABLE	CABLE LENGTH	SUPER-FLEX #				
RIGID	1 Piece	12.5 ft. (3.8m)	CK24-12SF-CD	129" 32.8mm			
nab	SUPER-FLEX	25 ft. (7.6m)	CK24-25SF-CD		ACCESSORY KIT ONLY KIT-CD		
PARTS	TORCH BODY C	K24 / HANDL	EHS / CABLES 52				
				.46" 118mm			
NORMER CONVERSE Variable Conversion of the set of the s							



CK9

GAS COOLED 125 amp ACHF or DCSP @ 100% 2 Series Head Accessories

	CK9 &	CK9V	' RIGID			
	HEAD STYLE	CABLE	CABLE LENGTH	STANDARD #	SUPER-FLEX #	SPECIFICATIONS
		1 Piece	12.5 ft. (3.8m)	CK9-12-R RG	CK9-12-RSF RG	7-1/2"
	RIGID	TFIECE	25 ft. (7.6m)	CK9-25-R RG	CK9-25-RSF RG	(19.0cm)
	пар	2 Piece	12.5 ft. (3.8m)	CK9-12-2 RG	CK9-12-2SF RG	2.75 oz (78gm)
_			25 ft. (7.6m)	CK9-25-2 RG	CK9-25-2SF RG	(70gm)
		1 Piece	12.5 ft. (3.8m)	CK9V-12-R RG	CK9V-12-RSF RG	
	RIGID	I Piece	25 ft. (7.6m)	CK9V-25-R RG	CK9V-25-RSF RG	
+ VALVE	2 Piece	12.5 ft. (3.8m)	CK9V-12-2 RG	CK9V-12-2SF RG		
		25 ft. (7.6m)	CK9V-25-2 RG	CK9V-25-2SF RG		
⊾.Ē	PARTS CON	SUMABLE	5 66 / TORCH 75	/ HANDI F 75 / CABLE	S 52 / ADAPTER/DINS	F 43-44 & 46

PARTS CONSUMABLES 66 / TORCH 75 / HANDLE 75 / CABLES 52 / ADAPTER/DINSE 43-44 & 46

K9 & CK9V | FLEX

HEAD STYLE	CABLE	CABLE LENGTH	STANDARD #	SUPER-FLEX #	SPECIFICATIONS		
	1 Piece	12.5 ft. (3.8m)	CK9-12-R FX	CK9-12-RSF FX	8"		
	TFIECE	25 ft. (7.6m)	CK9-25-R FX	CK9-25-RSF FX	(20.3cm)		
FLEX	2 Piece	12.5 ft. (3.8m)	CK9-12-2 FX	CK9-12-2SF FX	3.5 oz (99gm)		
		25 ft. (7.6m)	CK9-25-2 FX	CK9-25-2SF FX	(JJgili)		
	1 Piece	12.5 ft. (3.8m)	CK9V-12-R FX	CK9V-12-RSF FX			
FLEX		25 ft. (7.6m)	CK9V-25-R FX	CK9V-25-RSF FX			
+ VALVE		12.5 ft. (3.8m)	CK9V-12-2 FX	CK9V-12-2SF FX			
	2 Piece	25 ft. (7.6m)	CK9V-25-2 FX	CK9V-25-2SF FX			
PARTS CONSUMARIES 66 / TORCH 75 / HANDLE 75 / CARLES 52 / ADAPTER/DINSE 43-44 & 46							

PARTS CONSUMABLES 66 / TORCH 75 / HANDLE 75 / CABLES 52 / ADAPTER/DINSE 43-44 & 46

CK9P & CK9PV | PENCIL

HEAD STYLE	CABLE	CABLE LENGTH	STANDARD #	SUPER-FLEX #	SPECIFICATIONS	
RIGID	1 Piece	12.5 ft. (3.8m)	CK9P-12-R	CK9P-12-RSF	7-3/4"	
	I FIECE	25 ft. (7.6m)	CK9P-25-R	CK9P-25-RSF	(19.7cm)	
	2 Piece	12.5 ft. (3.8m)	CK9P-12-2	CK9P-12-2SF	3 oz (85gm)	
		25 ft. (7.6m)	CK9P-25-2	CK9P-25-2SF	(osgili)	
	1 Piece	12.5 ft. (3.8m)	CK9PV-12-R	CK9PV-12-RSF		
RIGID		25 ft. (7.6m)	CK9PV-25-R	CK9PV-25-RSF		
+ VALVE	2 Piece	12.5 ft. (3.8m)	CK9PV-12-2	CK9PV-12-2SF		
	2 Piece	25 ft. (7.6m)	CK9PV-25-2	CK9PV-25-2SF		
PARTS CONSUMABLES 66 / TORCH 75 / HANDLE 75 / CABLES 52 / ADAPTER/DINSE 43-44 & 46						

CKPF130 | PENCIL FLEX 10" (25.4cm) length available, call for ordering information.

HEAD STYLE	CABLE	CABLE LENGTH	STANDARD #	SUPER-FLEX #	SPECIFICATIONS	
FLEX	1 Piece	12.5 ft. (3.8m)	CKPF1312H	CKPF1312HSF	11" (27.9cm)	
FLEA	I Flece	25 ft. (7.6m)	CKPF1325H	CKPF1325HSF	3 oz (85gm)	
PARTS CON	ISUMABLE	S 66 / TORCH 75	/ HANDLE 75 / CA	BLES 52 / ADAPT	ER/DINSE 43-44 & 46	
	6" (15.2cm) Neck					

2 Series Accessory Kits available on pages 72 & 73 for these torches.







II

GAS COOLED | SAME AS CK150 150 amp ACHF or DCSP @ 100% 3 Series Head Accessories



CK17 & CK17V | RIGID

	-					
HEAD STYLE	CABLE	CABLE LENGTH	STANDARD #	SUPER-FLEX #	SPECIFICATIONS	
	1 Piece	12.5 ft. (3.8m)	CK17-12-R RG	CK17-12-RSF RG	8-1/8"	
RIGID	I Piece	25 ft. (7.6m)	CK17-25-R RG	CK17-25-RSF RG	(20.6cm)	
	2 Piece	12.5 ft. (3.8m)	CK17-12-2 RG	CK17-12-2SF RG	5 oz (141gm)	
		25 ft. (7.6m)	CK17-25-2 RG	CK17-25-2SF RG	(i+igili)	
	1 Piece	12.5 ft. (3.8m)	CK17V-12-R RG	CK17V-12-RSF RG		
RIGID		25 ft. (7.6m)	CK17V-25-R RG	CK17V-25-RSF RG		
+ VALVE	2 Piece	12.5 ft. (3.8m)	CK17V-12-2 RG	CK17V-12-2SF RG		
		25 ft. (7.6m)	CK17V-25-2 RG	CK17V-25-2SF RG		
PARTS CONSUMABLES 67-68 / TORCH 75 / HANDLE 75 / CABLES 52 / ADAPTER/DINSE 43-44 & 46						

CK17 & CK17V | FLEX

HEAD STYLE	CABLE	CABLE LENGTH	STANDARD #	SUPER-FLEX #	SPECIFICATIONS	
	1 Piece	12.5 ft. (3.8m)	CK17-12-R FX	CK17-12-RSF FX	8-3/4"	
FLEX	I Piece	25 ft. (7.6m)	CK17-25-R FX	CK17-25-RSF FX	(22.2cm)	
FLEX	2 Piece	12.5 ft. (3.8m)	CK17-12-2 FX	CK17-12-2SF FX	5 oz (141gm)	
		25 ft. (7.6m)	CK17-25-2 FX	CK17-25-2SF FX	(IHIGIII)	
	1 Piece	12.5 ft. (3.8m)	CK17V-12-R FX	CK17V-12-RSF FX		
FLEX		25 ft. (7.6m)	CK17V-25-R FX	CK17V-25-RSF FX		
+ VALVE	2 Piece	12.5 ft. (3.8m)	CK17V-12-2 FX	CK17V-12-2SF FX		
		25 ft. (7.6m)	CK17V-25-2 FX	CK17V-25-2SF FX		
DADTS CONSUMADIES 67 69 / TODOU 75 / HANDLE 75 / CADLES 52 / ADADTED/DINSE 42 44 9/46						





PARTS CONSUMABLES 67-68 / TORCH 75 / HANDLE 75 / CABLES 52 / ADAPTER/DINSE 43-44 & 46

CK17RG-T & CK17VRG-T | THREAD-ON

HEAD STYLE	CABLE	CABLE LENGTH	STANDARD #	SUPER-FLEX #	SPECIFICATIONS
	1 Piece	12.5 ft. (3.8m)	CK17-12-R RG-T	CK17-12-RSFRG-T	8-1/8"
RIGID	TFIECE	25 ft. (7.6m)	CK17-25-R RG-T	CK17-25-RSFRG-T	(20.6cm)
пар	2 Piece	12.5 ft. (3.8m)	CK17-12-2 RG-T	CK17-12-2SFRG-T	5 oz (141gm)
	2 Fiece	25 ft. (7.6m)	CK17-25-2 RG-T	CK17-25-2SFRG-T	(inigiti)
	1 Piece	12.5 ft. (3.8m)	CK17V-12-R RG-T	CK17V-12-RSFRGT	
RIGID		25 ft. (7.6m)	CK17V-25-R RG-T	CK17V-25-RSFRGT	
+ VALVE	2 Piece	12.5 ft. (3.8m)	CK17V-12-2 RG-T	CK17V-12-2SFRGT	
	2 Piece	25 ft. (7.6m)	CK17V-25-2 RG-T	CK17V-25-2SFRGT	
PARTS CONSUMABLES 67-68 / TORCH 75 / HANDLE 75 / CABLES 52 / ADAPTER/DINSE 43-44 & 46					

CK17P | PENCIL

HEAD STYLE	CABLE	CABLE LENGTH	STANDARD #	SUPER-FLEX #	SPECIFICATIONS
	1 Piece	12.5 ft. (3.8m)	CK17P-12-R RG	CK17P-12-RSF	8-1/2"
RIGID		25 ft. (7.6m)	CK17P-25-R RG	CK17P-25-RSF	(21.6cm)
пил	2 Piece	12.5 ft. (3.8m)	CK17P-12-2	CK17P-12-2SF	3 oz (85gm)
		25 ft. (7.6m)	CK17P-25-2	CK17P-25-2SF	
PARTS CONSUMABLES 67-68 / TORCH 75 / HANDLE 75 / CABLES 52 / ADAPTER/DINSE 43-44 & 46					







CK26

GAS COOLED 200 amp ACHF or DCSP @ 100% **3 Series Head Accessories**

CK26 & CK26V | RIGID

HEAD STYLE	CABLE	CABLE LENGTH	STANDARD #	SUPER-FLEX #	SPECIFICATIONS
	1 Piece	12.5 ft. (3.8m)	CK26-12-R RG	CK26-12-RSF RG	9-1/2"
RIGID	I Flece	25 ft. (7.6m)	CK26-25-R RG	CK26-25-RSF RG	(24.1cm)
пар	2 Piece	12.5 ft. (3.8m)	CK26-12-2 RG	CK26-12-2SF RG	7-1/2 oz
	2 Fiece	25 ft. (7.6m)	CK26-25-2 RG	CK26-25-2SF RG	(212gm)
	1 Piece	12.5 ft. (3.8m)	CK26V-12-R RG	CK26V-12-RSF RG	
RIGID	TFIECE	25 ft. (7.6m)	CK26V-25-R RG	CK26V-25-RSF RG	7/8" x 14RH
+ VALVE	2 Piece	12.5 ft. (3.8m)	CK26V-12-2 RG	CK26V-12-2SF RG	power cable connections
	2 Fiece	25 ft. (7.6m)	CK26V-25-2 RG	CK26V-25-2SF RG	connections
PARTS CON	ISUMABLE	S 67–68 / TORC	H 75 / HANDLE 75 /	CABLES 52 / ADAPTER/DI	NSE 43-44 & 46

CK26 & CK26V | FLEX

HEAD STYLE	CABLE	CABLE LENGTH	STANDARD #	SUPER-FLEX #	SPECIFICATIONS
	1 Piece	12.5 ft. (3.8m)	CK26-12-R FX	CK26-12-RSF FX	9-5/8"
FLEX	I Flece	25 ft. (7.6m)	CK26-25-R FX	CK26-25-RSF FX	(24.4cm)
FLEA	2 Piece	12.5 ft. (3.8m)	CK26-12-2 FX	CK26-12-2SF FX	7-1/2 oz
	ZFIECE	25 ft. (7.6m)	CK26-25-2 FX	CK26-25-2SF FX	(212gm)
	1 Piece	12.5 ft. (3.8m)	CK26V-12-R FX	CK26V-12-RSF FX	
FLEX	TFIECE	25 ft. (7.6m)	CK26V-25-R FX	CK26V-25-RSF FX	7/8" x 14RH
+ VALVE	2 Piece	12.5 ft. (3.8m)	CK26V-12-2 FX	CK26V-12-2SF FX	power cable
	2 Piece	25 ft. (7.6m)	CK26V-25-2 FX	CK26V-25-2SF FX	connections
PARTS CON	ISUMABLE	S 67–68 / TORC	H 75 / HANDLE 75 /	CABLES 52 / ADAPTER/D	INSE 43-44 & 46

CK26P | PENCIL

HEAD STYLE	CABLE	CABLE LENGTH	STANDARD #	SUPER-FLEX #	SPECIFICATIONS
	1 Piece	12.5 ft. (3.8m)	CK26P-12-R	CK26P-12-RSF	9-1/4"
RIGID	TFIECE	25 ft. (7.6m)	CK26P-25-R	CK26P-25-RSF	(23.5cm)
nidiD	2 Piece	12.5 ft. (3.8m)	CK26P-12-2	CK26P-12-2SF	
	2 Piece	25 ft. (7.6m)	CK26P-25-2	CK26P-25-2SF	3 oz (85gm)
PARTS CON	SUMABLE	S 67-68 / TORCH	75 / HANDLE 75 / CABL	ES 52 / ADAPTER/DI	NSE 43-44 & 46



3 Series Accessory Kits available on pages 72 & 73 for these torches.







CK56HD

GAS COOLED | HEAVY DUTY 300 amp ACHF or DCSP @ 60% 3 Series Head Accessories

Designed for heavy duty applications where watercooled torches aren't an option. The CK26 Heavy Duty torch packages allow for higher amperage capabilities by utilizing a larger gauge power cable and separate SuperFlex[®] gas/argon line.

CK26HD | RIGID STANDARD LUG CONNECTOR

HEAD STYLE	CABLE	CABLE LENGTH	STANDARD #	SPECIFICA- TIONS
RIGID	2 Piece	12.5 ft. (3.8m)	CKCS26122RG	9-1/2" (24.1cm)
NIGID	2 Fiece	25 ft. (7.6m)	CKCS26252RG	7-1/2 oz
RIGID	2 Piece	12.5 ft. (3.8m)	CKCS26V122RG	(212gm)
+ VALVE	2 Fiece	25 ft. (7.6m)	CKCS26V252RG	
DA DTO OOL				04015050

PARTS CONSUMABLES 67–68 / TORCH 75 / HANDLE 75 / CABLES 53

CK26HD | FLEX STANDARD LUG CONNECTOR

HEAD STYLE	CABLE	CABLE LENGTH	STANDARD #	SPECIFICATIONS
FLEX	2 Piece	12.5 ft. (3.8m)	CKCS26122FX	9-5/8" (24.4cm)
FLEX	2 Piece	25 ft. (7.6m)	CKCS26252FX	7-1/2 oz
FLEX	2 Piece	12.5 ft. (3.8m)	CKCS26V122FX	(212gm)
+ VALVE	2 Fiece	25 ft. (7.6m)	CKCS26V252FX	
PARTS COM	SUMABLE	ES 67–68 / TOR	CH 75 / HANDLE 75 /	CABLES 53

CK26HD | RIGID & FLEX TWECO CONNECTOR

HEAD STYLE	CABLE	CABLE LENGTH	STANDARD #	SPECIFICATIONS
RIGID	2 Piece	12.5 ft. (3.8m)	CKCS26V122RGGI	9-1/2" (24.1cm)
+ VALVE	2 Fiece	25 ft. (7.6m)	CKCS26V252RGGI	7-1/2 oz
FLEX	2 Piece	12.5 ft. (3.8m)	CKCS26V122FXGI	(212gm)
+ VALVE	2 Piece	25 ft. (7.6m)	CKCS26V252FXGI	
PARTS COM	SUMABLE	S 67–68 / TOR	CH 75 / HANDLE 75 /	CABLES 53

CK26HD uses same torch body as CK26.



Standard Lug Connector

WORLDWIDE

AIRCO TORCHES

Super-Flex[®] cables available upon request, contact customer service for details.

CKA10 & CKA10V AIRCO 100 AMP

HEAD STYLE	CABLE	CABLE LENGTH	STANDARD #	SPECIFICATIONS
RIGID	1 Piece*	12.5 ft. (3.8m)	CKA102	8-1/8" (20.6cm)
пар	TFIECE	25 ft. (7.6m)	CKA105	3-1/2 oz (99gm)
RIGID	1 Piece*	12.5 ft. (3.8m)	CKA102V	A2 Series Head Accessories
+ VALVE	I Piece.	25 ft. (7.6m)	CKA105V	AZ Selles Head Accessories
PARTS	CONSUMAB	LES 71 / TORCH	75 / HANDLE 75 / C	ABLES 56 / ADAPTER 46

CKA16 & CKA16V AIRCO 200 AMP

HEAD STYLE	CABLE	CABLE LENGTH	STANDARD #	SPECIFICATIONS
	1 Piece*	12.5 ft. (3.8m)	CKA162 RG	9-3/8" (23.8cm)
RIGID	TFIECE	25 ft. (7.6m)	CKA165 RG	7-1/2 oz (212gm)
niuiD	2 Piece*	12.5 ft. (3.8m)	CKA162N RG	A3 Series Head Accessories
	Z Flece	25 ft. (7.6m)	CKA165N RG	AS Selles field Accessories
	1 Piece*	12.5 ft. (3.8m)	CKA162V RG	
RIGID	TFIECE	25 ft. (7.6m)	CKA165V RG	
+ VALVE	2 Piece*	12.5 ft. (3.8m)	CKA162VN RG	
	Z Piece*	25 ft. (7.6m)	CKA165VN RG	
PARTS CON	SUMABLES 7	1/ TORCH 75 / H	ANDLE 75 / CABLES	56 / ADAPTER/DINSE 43-44 & 46

CKA16 & CKA16V FLEX AIRCO 200 AMP

HEAD STYLE	CABLE	CABLE LENGTH	STANDARD #	SPECIFICATIONS
	1 Piece*	12.5 ft. (3.8m)	CKA162 FX	9-3/8" (23.8cm)
FLEX	TFIECE	25 ft. (7.6m)	CKA165 FX	7-1/2 oz (212gm)
FLEA	2 Piece*	12.5 ft. (3.8m)	CKA162N FX	A3 Series Head Accessories
	Z Piece*	25 ft. (7.6m)	CKA165N FX	AS Selles head Accessories
	1 Piece*	12.5 ft. (3.8m)	CKA162V FX	
FLEX	I Piece"	25 ft. (7.6m)	CKA165V FX	
+ VALVE	2 Piece*	12.5 ft. (3.8m)	CKA162VN FX	
	Z Piece*	25 ft. (7.6m)	CKA165VN FX	
PARTS CON	SUMABLES 7	1/ TORCH 75 / H	ANDLE 75 / CABLES	56 / ADAPTER/DINSE 43-44 & 46

CKA20 & CKA20V AIRCO 250 AMP

HEAD STYLE	CABLE	CABLE LENGTH	TRI-FLEX #	SPECIFICATIONS
RIGID	3 Piece*	12.5 ft. (3.8m)	CKA202	8-1/2" (21.6cm)
RIGID	3 Piece	25 ft. (7.6m)	CKA205	4 oz (113gm)
RIGID	3 Piece*	12.5 ft. (3.8m)	CKA202V	A2 Series Head Accessories
+ VALVE	3 Piece	25 ft. (7.6m)	CKA205V	AZ Selles Head Accessories
PARTS	CONSUMABI	LES 71 / TORCH		ABLES 56 / ADAPTER 46

CKA35 & CKA35V AIRCO 350 AMP

HEAD STYLE	CABLE	CABLE LENGTH	TRI-FLEX #	SPECIFICATIONS
RIGID	3 Piece*	12.5 ft. (3.8m)	CKA352	8-1/2" (21.6cm)
niuiD	3 FIECE	25 ft. (7.6m)	CKA355	4 oz (113gm)
RIGID	3 Piece*	12.5 ft. (3.8m)	CKA352V	A3 Series Head Accessories
+ VALVE	3 Piece	25 ft. (7.6m)	CKA355V	AS Series field Accessories
PARTS	CONSUMAB	LES 71 / TORCH	75 / HANDLE 75 / C	ABLES 56 / ADAPTER 46



CK24W

WATER COOLED 180 amp ACHF or DCSP @ 100% 8 Series Head Accessories

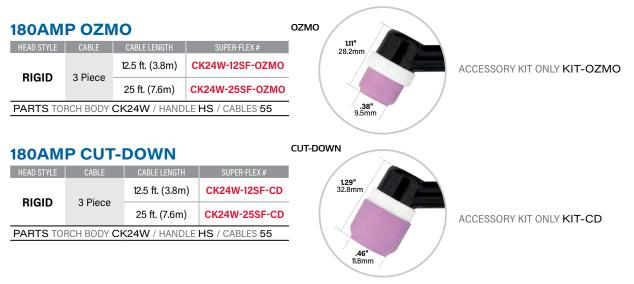


10

HEAD STYLE	CABLE	CABLE LENGTH	STANDARD #	TRI-FLEX #	SUPER-FLEX #	SPECIFICATIONS	
RIGID	3 Piece	12.5 ft. (3.8m)	CK24W-12	CK1812	CK24W-12SF	8-1/8" (20.6cm)	
RIGID	3 Piece	25 ft. (7.6m)	CK24W-25	CK1825	CK24W-25SF	3-1/2 oz (99gm)	
ARTS CON	SUMABLE	69 / TORCH 75	/ HANDLE 75 / (CABLES 54 / ADAF	PTER/DINSE 43-4	4 & 46	
			LENGTH			4-1/2	" (11.4cm) Neck
HEAD STYLE		CABLE LENGTH				4-1/2	(II.4cm) Neck
			TRI-FLEX #	SERIES SUPER-FLEX #		4-1/2	
HEAD STYLE LONG HEAD	CABLE	CABLE LENGTH 12.5 ft. (3.8m)	TRI-FLEX #) CKL1812	SUPER-FLEX #	ļ.	7-1/2" (19.00	CKL180 Overall Length: 10" (25.4cm)
HEAD STYLE LONG HEAD 4-1/2" Neck X-LONG	CABLE 3 Piece	CABLE LENGTH 12.5 ft. (3.8m 25 ft. (7.6m) 12.5 ft. (3.8m	TRI-FLEX #) CKL1812) CKL1825	SUPER-FLEX #			CKL180 Overall Length: 10" (25.4cm)
HEAD STYLE LONG HEAD 4-1/2" Neck	CABLE 3 Piece 3 Piece	CABLE LENGTH 12.5 ft. (3.8m 25 ft. (7.6m) 12.5 ft. (3.8m	TRI-FLEX #) CKL1812) CKL1825) CKXL1812	SUPER-FLEX # CKL1812SF CKL1825SF	11	7-1/2" (19.0c	CKL180 Overall Length: 10" (25.4cm) m) Neck CKXL180 Overall Length: 13" (33.0cm)
LONG HEAD 4-1/2" Neck X-LONG HEAD	CABLE 3 Piece 3 Piece	CABLE LENGTH 12.5 ft. (3.8m 25 ft. (7.6m) 12.5 ft. (3.8m 25 ft. (7.6m) 12.5 ft. (3.8m 12.5 ft. (3.8m)	TRI-FLEX # CKL1812 CKL1825 CKXL1812 CKXL1812 CKXL1812	SUPER-FLEX # CKL1812SF CKL1825SF CKXL1812SF	11		CKL180 Overall Length: 10" (25.4cm) m) Neck CKXL180 Overall Length: 13" (33.0cm)

PARTS CONSUMABLES 69 / TORCH 75 / HANDLE 75 / CABLES 54 / ADAPTER/DINSE 43-44 & 46

LOW PROFILE TORCH & KIT PACKAGES





8 Series, OZMO, and **Cut-Down Accessory Kits** available on page 73 for these torches.

CK20 CK25

WATER COOLED 250 amp ACHF or DCSP @ 100% 2 Series Head Accessories

4-1/2" (11.4cm)

7-1/2" (19.0cm) Neck

11-1/2" (29.2cm) Neck



CK20 & CK20V | RIGID

	HEAD STYLE	CABLE	CABLE LENGTH	STANDARD #	TRI-FLEX #	SUPER-FLEX #	SPECIFICATIONS
	RIGID	3 Piece	12.5 ft. (3.8m)	CK20-12	CK212	CK20-12SF	7-1/2"
	NIGID	3 Fiece	25 ft. (7.6m)	CK20-25	CK225	CK20-25SF	(19.0cm)
	RIGID	3 Piece	12.5 ft. (3.8m)	CK20V-12	CK212V	CK20V-12SF	3 oz (85gm)
	+ VALVE	3 Piece	25 ft. (7.6m)	CK20V-25	CK225V	CK20V-25SF	(osgiii)
Р	ARTS CON	ISUMABLE	S 66 / TORCH 75 /	/ HANDLE 75 / (CABLES 54 /	ADAPTER/DINSE 43	8-44&46

CK20 & CK20V | FLEX

HEAD STYLE	CABLE	CABLE LENGTH	STANDARD #	TRI-FLEX #	SUPER-FLEX #	SPECIFICATIONS
FLEX	3 Piece	12.5 ft. (3.8m)	CK20-12 FX	CK212 FX	CK20-12SF FX	7-1/2"
FLEX	3 Piece	25 ft. (7.6m)	CK20-25 FX	CK225 FX	CK20-25SF FX	(19.0cm)
FLEX	3 Piece	12.5 ft. (3.8m)	CK20V-12 FX	CK212V FX	CK20V-12SF FX	3 oz (85gm)
+ VALVE	3 Piece	25 ft. (7.6m)	CK20V-25 FX	CK225V FX	CK20V-25SF FX	(osgiii)
PARTS COM	SUMABL	ES 66 / TORCH	75 / HANDLE 75	/ CABLES 54	/ ADAPTER/DINSE	43-44&46

CK20P | PENCIL

HEAD STYLE	CABLE	CABLE LENGTH	STANDARD #	SUPER-FLEX #	SPECIFICATIONS
RIGID	3 Piece	12.5 ft. (3.8m)	CK20P-12	CK20P-12SF	7-1/2" (19.0cm)
RIGID	3 Piece	25 ft. (7.6m)	CK20P-25	CK20P-25SF	3 oz (85gm)
PARTS CON	SUMABLE	S 66 / TORCH 75	/ HANDLE 75 / (CABLES 54 / ADAP	TER/DINSE 43-44 & 46

CK200 | RIGID EXTRA LENGTH SERIES

HEAD STYLE	CABLE	CABLE LENGTH	TRI-FLEX #	SUPER-FLEX #	
LONG HEAD	3 Piece	12.5 ft. (3.8m)	CKL212	CKL212SF	MAX-FLO
4-1/2" Neck	511666	25 ft. (7.6m)	CKL225	CKL225SF	
X-LONG HEAD	3 Piece	12.5 ft. (3.8m)	CKXL212	CKXL212SF	. 7
7-1/2" Neck	5 FIECE	25 ft. (7.6m)	CKXL225	CKXL225SF	11-1/2
XX-LONG HEAD	3 Piece	12.5 ft. (3.8m)	CKXXL212	CKXXL212SF	
11-1/2" Neck	5 FIECE	25 ft. (7.6m)	CKXXL225	CKXXL225SF	
PARTS CON	SUMABLES 66	/ TORCH 75 / HA	NDLE 75 / CAB	LES 54 / ADAPTE	R/DINSE 43-44 & 46

CK25 & CKPF200 | PENCIL FLEX

HEAD STYLE	CABLE	CABLE LENGTH	STANDARD #	TRI-FLEX #	SUPER-FLEX #	SPECIFICATIONS
FLEX	3	12.5 ft. (3.8m)	CK25-12	CKPF212	CK25-12SF	11-1/2" (29.2cm)
FLEA	Piece	25 ft. (7.6m)	CK25-25	CKPF225	CK25-25SF	3 oz (85gm)
PARTS COM	SUMABI	ES 66 / TORCH	1 75 / Handle	75 / CABLES	54 / ADAPTER	/DINSE 43-44 & 46
		6" (15.2cm) N	eck			



CKL200 Overall Length: 10" (25.4cm)

CKXL200 Overall Length: 13" (33.0cm)

CKXXL200 Overall Length: 16" (40.6cm)

2

8

2

CKI8

WATER COOLED 350 amp ACHF or DCSP @ 100% 3 Series Head Accessories

CK18 & CK18V | RIGID

HEAD STYLE	CABLE	CABLE LENGTH	STANDARD #	TRI-FLEX #	SUPER-FLEX #	SPECIFICATIONS
RIGID	3 Piece	12.5 ft. (3.8m)	CK18-12	CK312	CK18-12SF	9-1/2"
nidiD	511666	25 ft. (7.6m)	CK18-25	CK325	CK18-25SF	(24.1cm)
RIGID	3 Piece	12.5 ft. (3.8m)	CK18V-12	CK312V	CK18V-12SF	6.5 oz (184gm)
+ VALVE	3 Piece	25 ft. (7.6m)	CK18V-25	CK325V	CK18V-25SF	(io q giii)
PARTS COM	SUMABLE	S 67–68 / TORCI	H 75 / HANDLE	75 / CABLES 54	4 / ADAPTER/DIN	SE 43-44 & 46





CK18 & CK18V | FLEX

HEAD STYLE	CABLE	CABLE LENGTH	STANDARD #	TRI-FLEX #	SUPER-FLEX #	SPECIFICATIONS
FLEX	3 Piece	12.5 ft. (3.8m)	CK18-12 FX	CK312 FX	CK18-12SF FX	9-1/2"
FLEX	3 Piece	25 ft. (7.6m)	CK18-25 FX	CK325 FX	CK18-25SF FX	(24.1cm)
FLEX	2 Diana	12.5 ft. (3.8m)	CK18V-12 FX	CK312V FX	CK18V-12SF FX	6.5 oz (184gm)
+ VALVE	3 Piece	25 ft. (7.6m)	CK18V-25 FX	CK325V FX	CK18V-25SF FX	(104911)
PARTS CON	ISUMABLE	S 67-68 / TORC	H 75 / HANDLE	75 / CABLES 54	4 / ADAPTER/DINSE	43-44 & 46

CK18P | PENCIL

HEAD STYLE	CABLE	CABLE LENGTH	STANDARD #	SUPER-FLEX #	SPECIFICATIONS
RIGID	3 Piece	12.5 ft. (3.8m)	CK18P-12	CK18P-12SF	9-1/4" (23.5cm)
RIGID	3 Piece	25 ft. (7.6m)	CK18P-25	CK18P-25SF	3 oz (85gm)
PARTS CON	SUMABLE	S 67-68 / TORCH	75 / HANDLE 75 / C	ABLES 54 / ADAPTER	R/DINSE 43-44 & 46





3 Series Accessory Kits available on pages 72 & 73 for these torches.

CKI8HD

WATER COOLED | HEAVY DUTY 400 amp ACHF or DCSP @ 100% 3 Series Head Accessories

CK18 & CK18V | HEAVY DUTY

HEAD STYLE	CABLE	CABLE LENGTH	STANDARD #	SUPER-FLEX #	SPECIFICATIONS
RIGID	3 Piece	12.5 ft. (3.8m)	CK18-12-R	CK18-12-RSF	9-1/2"
пир	5 FIECE	25 ft. (7.6m)	CK18-25-R	CK18-25-RSF	(24.1cm)
RIGID	3 Piece	12.5 ft. (3.8m)	CK18V-12-R	CK18V-12-RSF	6.5 oz (184gm)
+ VALVE	3 Piece	25 ft. (7.6m)	CK18V-25-R	CK18V-25-RSF	(IO-gill)
PARTS CON	SUMABLES	67-68 / TORCH 7	75 / HANDLE 75 / CABLE	S 54 / ADAPTER/DINSE	43-44 & 46

The CK18 Heavy Duty uses the same torch body as the CK18 and the same power cable as the CK510, located on page 51. Super-Flex part numbers include standard power cable, with Super-Flex argon and water hoses.

GET YOUR GRIND ON!

Our Turbo-Sharp X tungsten grinder makes tungsten preparation quick, easy, and efficient. No more breathing hazardous dust or particles with this multi-angle and completely enclosed unit.







MasterTIG torches are the highest quality TIG torches available on the market as they include the most cutting-edge designs created by CK Worldwide. These torches were specifically designed to be smaller, lighter, and more compact than our standard line while providing technical advantages that can't be matched.

Look for these exclusive MasterTIG developed TIG technologies throughout this catalog. Each has been developed to maximize efficiencies and performance in TIG applications.



ROTATION

Slots weaken

the collet

llowing it to

twist, deform,

or iam

Precision

cut gives

"wedae"

action for

firm hold

angled end

FLEX-LOC[™]TORCHES CK EXCLUSIVE

Designed to allow ergonomic access to hard-to-reach welds and help prevent carpal tunnel syndrome, these 360-degree variable angle torch heads lock in any position.

CK EXCLUSIVE TRIM-LINE[™] TORCHES

Trim-Line[®] torches were designed to reduce the size and weight of standard 3 Series torches allowing for better maneuverability and comfort when TIG welding. They feature a smaller handle size, and machine side fittings, so that you can use the same amperage as your standard torch while retaining the mobility of a smaller torch such as a 9 or 20.



WEDGE COLLET CK EXCLUSIVE

Lasts 10 times longer than standard split collets. Improves arc starts and arc stability. Fits any standard collet body or gas lens, see pages 30–31 and 59.

CK EXCLUSIVE SUPER CUPS

For high-amperage and high-reflective heat applications, Super Cups minimize cracking, saving time and money. Available to fit all 2 and 3 Series torches, see pages 64–65.





SUPER-FLEX CABLES CK EXCLUSIVE

Innovative design replaces heavy, stiff cables to increase range of motion, reducing fatigue and improving productivity. Available for all gas-cooled and water-cooled torches, see pages 51–57.

MICRO TORCH

The Micro Torch is the smallest and most versatile TIG torch on the market! With three angular heads this torch allows multiple options for narrow applications where precision is needed and space is limited. This torch package comes complete with an AK-MR accessory kit and tungsten stick-out gauge.

MR70	AIR COOLED	70AMP

HEAD STYLE	CABLE	CABLE LENGTH	SUPER-FLEX #
RIGID	1 Piece	12.5 ft. (3.8m)	MR712SF
nidiD	SUPER-FLEX	25 ft. (7.6m)	MR725SF
PARTS	CONSUMABLE	S70 / CABLES	52

MR140 | WATER COOLED 140AMP

3 Piece	12.5 ft. (3.8m)	MR1412SF
0		
SUPER-FLEX	25 ft. (7.6m)	MR1425SF
CONSUMABLE	S70 / CABLES	54
		25 ft. (7.6m)ONSUMABLES 70 / CABLES

- 45,° 90° and 180° interchangeable heads
- .040" (1.0mm), 1/16" (1.6mm) and 3/32" (2.4mm) collets
- 2 Clear cups
- 1 Alumina cup
- 3 Pieces of tungsten (3 different diameters)
- Tungsten installs easily with tungsten gauge and wrench



SPECIFICATIONS:

MICRO TORCH ACCESSORIES

Micro Torch Kit (Part # AK-MR) included in torch package



Replacement Parts Accessory Kit on page 70

MR70 & MR140 PARTS

DESCRIPTION	ORDER #	DESCRIPTION	ORDER #	DESCRIPTION	ORDER #
Head 90°	MR90H	Collet .040" (1.0mm)	MR040C	Cup Alumina	MR4A
Head 45°	MR45H	Collet 1/16" (1.6mm)	MR116C	Cup Clear	MR4P
Head 180°	MR180H	Collet 3/32" (2.4mm)	MR332C	Handle Bushing	MRHB

TUNGSTEN | 2% CERIATED

DIAMETER	DIAMETER	REPLACEMENT PART #	ACTUAL SIZE PHOTO	SPECIFICATIONS
.040"	1.0mm	T0409S20GC2	-	LENGTH 0.9" (22.9mm)
1/16"	1.6mm	T1169S20GC2		GRIND 20°
3/32"	2.4mm	T3329S20GC2		QTY. 5/pkg.

Threaded gauge rod

Knurled lock nut

Gauge body



TUNGSTEN STICK-OUT

- Loosen knurled lock nut
- Turn threaded gauge rod to adjust gauge depth, markings are in 1/16" (1.6mm) increments
- Lock gauge by turning knurled lock nut firmly against the gauge body

FLI30



GAS COOLED 130 amp ACHF or DCSP @ 100% 2 Series Head Accessories

FL130 & FL130V | FLEX-LOC

HEAD STYLE	CABLE	CABLE LENGTH	STANDARD #	SUPER-FLEX #	SPECIFICATIONS	
FL2L	1 Piece	12.5 ft. (3.8m)	FL1312	FL1312SF	7-3/4″	
FL2L FL2L	TFIECE	25 ft. (7.6m)	(7.6m) FL1325 FL1		(19.6cm)	
	1 Piece	12.5 ft. (3.8m)	FL1312V	FL1312VSF	4-3/4 oz (135gm)	
+ VALVE	TFIECE	25 ft. (7.6m)	FL1325V	FL1325VSF		
PARTS CONSUMABLES 66 / TORCH 74 / HANDLE 74 / CABLES 53 / ADAPTER/DINSE 43-44 & 46						

2 Series Accessory Kits available on pages 72 & 73 for these torches.

GAS COOLED

150 amp ACHF or DCSP @ 100% 3 Series Head Accessories

FL150 & FL150V | FLEX-LOC

HEAD STYLE	CABLE	CABLE LENGTH	STANDARD #	SUPER-FLEX #	SPECIFICATIONS
EI 21	1 Piece	12.5 ft. (3.8m)	FL1512	FL1512SF	8-1/2"
FL3L FL3L + VALVE	1 Piece	25 ft. (7.6m)	FL1525	FL1525SF	(21.6cm)
		12.5 ft. (3.8m)	FL1512V	FL1512VSF	7 oz (198gm)
		25 ft. (7.6m)	FL1525V	FL1525VSF	(150gill)
PARTS CONSUMABLES 67-68 / TORCH 74 / HANDLE 74 / CABLES 53 / ADAPTER/DINSE 43-44 & 46					

3 Series Accessory Kits available on pages 72 & 73 for these torches.







CKCI50

GAS COOLED 150 amp ACHF or DCSP @ 100% 3 Series Head Accessories

TWIST GAS VALVE

CKC150 | CONTRACTOR SPECIAL

	HEAD STYLE	CABLE	CABLE LENGTH	STANDARD #	SUPER-FLEX #	SPECIFICATIONS	
		1 Piece	12.5 ft. (3.8m)	CKC1512H	CKC1512HSF	7-3/4"	
	RIGID	I Piece	25 ft. (7.6m)	CKC1525H	CKC1525HSF	(19.6cm)	
		2 Piece	12.5 ft. (3.8m)	CKC1512N	CKC1512NSF	4-1/2 oz (127gm)	0
			25 ft. (7.6m)	CKC1525N	CKC1525NSF	STAINLESS	
_		1 Piece	12.5 ft. (3.8m)	CKC1512VH	CKC1512VHSF	STEEL	
			25 ft. (7.6m)	CKC1525VH	CKC1525VHSF	HEAD	STAINLESS STEEL HEAD
+ VALVE	0.0	12.5 ft. (3.8m)	CKC1512VN	CKC1512VNSF]	STEEL HEAD	
_		2 Piece	25 ft. (7.6m)	CKC1525VN	CKC1525VNSF		_

PARTS CONSUMABLES 67-68 / TORCH 75 / HANDLE 75 / CABLES 53 / ADAPTER/DINSE 43-44 & 46



3 Series Accessory Kits available on pages 72 & 73 for these torches.

TL26

GAS COOLED 200 amp ACHF or DCSP @ 100% 3 Series Head Accessories



TL26 & TL26V | RIGID | TRIM-LINE SERIES

HEAD STYLE	CABLE	CABLE LENGTH	STANDARD #	SUPER-FLEX #	SPECIFICATIONS	
	1 Piece	12.5 ft. (3.8m)	TL26-12-R RG	TL26-12-RSF RG	8-1/8"	
RIGID	TPiece	25 ft. (7.6m)	TL26-25-R RG	TL26-25-RSF RG	(20.6cm)	
עוטוח	2 Piece	12.5 ft. (3.8m)	TL26-12-2 RG	TL26-12-2SF RG	5 oz	
	2 Piece	25 ft. (7.6m)	TL26-25-2 RG	TL26-25-2SF RG	(141gm)	
	1 Piece	12.5 ft. (3.8m)	TL26V-12-R RG	TL26V-12-RSF RG	7/8" x 14RH	
RIGID		25 ft. (7.6m)	TL26V-25-R RG	TL26V-25-RSF RG	power cable	
+ VALVE	2 Diago	12.5 ft. (3.8m)	TL26V-12-2 RG	TL26V-12-2SF RG	connections	
	2 Piece	25 ft. (7.6m)	TL26V-25-2 RG	TL26V-25-2SF RG		
PARTS CONSUMABLES 67-68 / TORCH 75 / HANDLE 75 / CABLES 52 / ADAPTER/DINSE 43-44 & 46						

TL26 & TL26V | FLEX | TRIM-LINE SERIES

HEAD STYLE	CABLE	CABLE LENGTH	STANDARD #	SUPER-FLEX #	SPECIFICATIONS
	1 Piece	12.5 ft. (3.8m)	TL26-12-R FX	TL26-12-RSF FX	8-1/8"
FLEX FLEX + VALVE	TFIECE	25 ft. (7.6m)	TL26-25-R FX	TL26-25-RSF FX	(20.6cm)
	2 Piece	12.5 ft. (3.8m)	TL26-12-2 FX	TL26-12-2SF FX	5 oz
	2 Piece	25 ft. (7.6m)	TL26-25-2 FX	TL26-25-2SF FX	(141gm)
	1 Piece	12.5 ft. (3.8m)	TL26V-12-R FX	TL26V-12-RSF FX	7/8" x 14RH
		25 ft. (7.6m)	TL26V-25-R FX	TL26V-25-RSF FX	power cable
	2 Diago	12.5 ft. (3.8m)	TL26V-12-2 FX	TL26V-12-2SF FX	connections
	2 Piece	25 ft. (7.6m)	TL26V-25-2 FX	TL26V-25-2SF FX	
PARTS CON	SUMABLE	S 67-68 / TORCH	75 / HANDLE 75 / CA	BLES 52 / ADAPTER/DIN	SE 43-44 & 46



TRIMAL



3 Series Accessory Kits available on pages 72 & 73 for these torches.





FL230

WATER COOLED 230 amp ACHF or DCSP @ 100% 2 Series Head Accessories

ותרים

FL230	FLEX-	LOC			
HEAD STYLE	CABLE	CABLE LENGTH	TRI-FLEX #	SUPER-FLEX #	SPECIFICATIONS
FI 21	3 Piece	12.5 ft. (3.8m)	FL2312	FL2312SF	7-3/4" (19.6cm) 5 oz (141gm)
FLZL	3 Piece	25 ft. (7.6m)	FL2325	FL2325SF	
PARTS CON	ISUMABLES 6	6 / TORCH 74 / H	ANDLE 74 / CABL	ES 54 / ADAPTER/	DINSE 43-44 & 46

2 Series Accessory Kits available on pages 72 & 73 for these torches.



WATER COOLED 250 amp ACHF or DCSP @ 100% **3 Series Head Accessories**

FL250

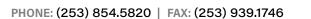
FL250 FLEX-LOC

HEAD STYLE	CABLE	CABLE LENGTH	TRI-FLEX #	SUPER-FLEX #	SPECIFICATIONS
	2 Diana	12.5 ft. (3.8m)	FL2512	FL2512SF	7-3/4" (19.6cm) 5 oz (141gm)
FL3L	3 Piece	25 ft. (7.6m)	FL2525	FL2525SF	5 02 (141gill)
PARTS CON	ISUMABLES 6	7-68 / TORCH 74	/ HANDLE 74 / CA	BLES 54 / ADAPTER	/DINSE 43-44 & 46

3 Series Accessory Kits available on pages 72 & 73 for these torches.

AMP WATER COC

Ŷ



CK230

WATER COOLED 300 amp ACHF or DCSP @ 100% 2 Series Head Accessories

CK230 & CK230V | HEAVY DUTY

HEAD STYLE	CABLE	CABLE LENGTH	TRI-FLEX #	SUPER-FLEX #	SPECIFICATIONS	
RIGID	3 Piece	12.5 ft. (3.8m)	CK2312	CK2312SF	8-1/4"	
RIGID RIGID + VALVE		25 ft. (7.6m)	CK2325	CK2325SF	(20.9cm)	
		12.5 ft. (3.8m)	CK2312V	CK2312VSF	3-3/4 oz (106gm)	
	3 Piece	25 ft. (7.6m)	CK2325V	CK2325VSF	(loogili)	
PARTS CONSUMABLES 66 / TORCH 75 / HANDLE 75 / CABLES 55 / ADAPTER/DINSE 43-44 & 46						



HEAD STYLE	CABLE	CABLE LENGTH	TRI-FLEX #	SUPER-FLEX #	SPECIFICATIONS		
FLEX	2 Diago	12.5 ft. (3.8m)	CK2312 FX	CK2312SF FX	8-1/4"		
	3 Piece	25 ft. (7.6m)	CK2325 FX	CK2325SF FX	(20.9cm)		
FLEX	3 Piece	12.5 ft. (3.8m)	CK2312V FX	CK2312VSF FX	3-3/4 oz (106gm)		
+ VALVE	3 FIECE	25 ft. (7.6m)	CK2325V FX	CK2325VSF FX	(loogili)		
DADTS CON	DADTS CONSUMARIES 66 / TOPCH 75 / HANDLE 75 / CARLES 55 / ADADTED/DINSE 43 44 8/46						





2 Series Accessory Kits available on pages 72 & 73 for these torches. Kits allow you to quickly reconfigure your torch based on project requirements to use different tungsten sizes, or convert to Gas-Saver or Stubby.



TLI8

WATER COOLED 350 amp ACHF or DCSP @ 100% 3 Series Head Accessories

TL18 & TL18V | RIGID | TRIM-LINE SERIES

HEAD STYLE	CABLE	CABLE LENGTH	STANDARD #	TRI-FLEX #	SUPER-FLEX #	SPECIFICATIONS	
RIGID	3 Piece	12.5 ft. (3.8m)	TL18-12	TL312	TL18-12SF	8" (20.3cm)	
RIGID	3 Piece	25 ft. (7.6m)	TL18-25	TL325	TL18-25SF	5 oz (141gm)	
PARTS CONSUMABLES 67-68 / TORCH 75 / HANDLE 75 / CABLES 55 / ADAPTER/DINSE 43-44 & 46							

TL18 & TL18V | FLEX | TRIM-LINE SERIES

HEAD STYLE	CABLE	CABLE LENGTH	STANDARD #	TRI-FLEX #	SUPER-FLEX #	SPECIFICATIONS
	2 Diago	12.5 ft. (3.8m)	TL18-12 FX	TL312 FX	TL18-12SF FX	8" (20.3cm)
FLEX	3 Piece	25 ft. (7.6m)	TL18-25 FX	TL325 FX	TL18-25SF FX	5 oz (141gm)
PARTS CONSUMABLES 67-68 / TORCH 75 / HANDLE 75 / CABLES 55 / ADAPTER/DINSE 43-44 & 46						

3 Series Accessory Kits available on pages 72 & 73 for these torches.



WATER COOLED 500 amp ACHF or DCSP @ 100% 3 or 51 Series Head Accessories

CK510 | HEAVY DUTY

HEAD STYLE	CABLE	CABLE LENGTH	STANDARD #	SUPER-FLEX #	SPECIFICATIONS
DICID	3 Piece	12.5 ft. (3.8m)	CK5112	CK5112SF	9-1/4"
RIGID 3 Pie	3 Piece	25 ft. (7.6m)	CK5125	CK5125SF	(23.5cm)
RIGID + VALVE	3 Piece	12.5 ft. (3.8m)	CK5112V	CK5112VSF	6-3/4 oz (191gm)
		25 ft. (7.6m)	CK5125V	CK5125VSF	(isigili)
PARTS CONSUMABLES 67/69 / TORCH 75 / HANDLE 75 / CABLES 55 / ADAPTER/DINSE 43-44 & 46					

Uses .020" ~ 1/4" (0.5mm ~ 6.4mm) Tungsten

CK510 Super-Flex part numbers include standard power cable, with Super-Flex argon and water hoses.

SMALLEST 500 AMP TORCH IN THE WORLD!



AMP

JAS CO(

USFLI30 **USFLISO**

GAS COOLED

130/150 amp ACHF or DCSP @ 100%

2 & 3 Series Head Accessories

Flex-Loc FL2L and FL3L heads included, allowing torch to operate at 130 amps or 150 amps as needed.

USFL130/USFL150 FLEX-LOC

HEAD STYLE	CABLE	CABLE LENGTH	SUPER-FLEX #	SPECIFICATIONS	
FLEX- LOC	SUPER	12.5 ft. (3.8m)	USFL1312SF	WITH FL2L 8-5/8" (21.9cm) 5-1/4 oz (150gm)	Note: Measured
FL2L & FL3L	FL2L -FLEX	25 ft. (7.6m)	USFL1325SF	WITH FL3L 9-1/8" (23.2cm) 6-1/3 oz (180gm)	from heatshield to back of handle, does not include cable or consumable/ accessory weight.

PARTS CONSUMABLES 66-68 / TORCH 74 / CABLES 53 / ADAPTER/DINSE 43-44 & 46

- **KIT INCLUDES:**
- Textured torch handle

360° HEAD ROTATION

- Steady-Grip[™] ergonomic handle
- Ball strain relief
- Super-Flex[™] cable
- Leather hose cover
- FL2L and FL3L heads
- ULT-FL accessory kit complete with Gas Saver[™] parts

complete with Gas Saver[®] parts

USTL2IO GAS COOLED

200 amp ACHF or DCSP @ 100% **3 Series Head Accessories**

US

		RIM-LINE [®]			
HEAD STYLE	CABLE	CABLE LENGTH	SUPER-FLEX #	SPECIFICATIONS	
		12.5 ft. (3.8m)	USTL2112SF	9-3/8" (23.8cm)	
RIGID	SUPER	-FLEX 25 ft. (7.6m)		5-1/4 oz (150gm)	
-FL	-FLEX		USTL2125SF	Note: Measured from heatshield to back of handle,	
	SUPER	12.5 ft. (3.8m)	USTL2112SF FX		
	-FLEX	25 ft. (7.6m)	USTL2125SF FX	does not include cable or consumable/accessory weight.	
		25 II. (7.011)	0311212556 FX		

PARTS CONSUMABLES 67-68 / TORCH 75 / CABLES 52 / ADAPTER/DINSE 43-44 & 46

UltraTIG Series torch packages include one of the following kits, depending on the torch ordered:



RIM-

MADE IN THE U.S.A.

USFL230 USFL250

WATER COOLED

230/250 amp ACHF or DCSP @ 100%

2 or 3 Series Head Accessories

Flex-Loc FL2L and FL3L heads included, allowing torch to operate at 130 amps or 150 amps as needed.

USFL230/USFL250 | FLEX-LOCTM

HEAD STYLE	CABLE	CABLE LENGTH	SUPER-FLEX #	SPECIFICATIONS		 Leather hose cov
FLEX- LOC SUPE	SUPER	12.5 ft. (3.8m)	USFL2312SF	WITH FL2L* 8-5/8" (21.9cm) 4-3/4 oz (135gm) WITH FL3L*	Note: Measured from heatshield to back of handle, does not include	 Gas and water he disconnects FL2L and FL3L h ULT-FL accessor
	-FLEX	25 ft. (7.6m)	USFL2325SF	9-1/8" (23.2cm) 5-2/3 oz (160gm) *Argon/water lines are 18" longer than power cable	cable or consumable/ accessory weight.	complete with Gas Saver [®] parts

360° HEAD

ROTATION

PARTS CONSUMABLES 64-68 / TORCH 74 / CABLES 54 / ADAPTER/DINSE 43-44 & 46

US230

WATER COOLED 230 amp ACHF or DCSP @ 100% 2 Series Head Accessories

Leather hose cover

ULT-2 accessory kit

disconnects

Gas and water hose quick

complete with Gas Saver[™] parts

KIT INCLUDES:

- Textured torch handle
- Steady-Grip[™] ergonomic handle
- Ball strain relief
- Super-Flex[™] cables

IIS220 HEAVY DUTY

05230		TDUIT		
HEAD STYLE	CABLE	CABLE LENGTH	SUPER-FLEX #	SPECIFICATIONS
BICID	SUPER	12.5 ft. (3.8m)	US2312SF	9-3/8" (23.8cm) 4-1/4 oz (120gm)
RIGID	-FLEX	25 ft. (7.6m)	US2325SF	Argon/water lines are 18" longer than power cable
FLEX	SUPER -FLEX	12.5 ft. (3.8m)	US2312SF FX	Note: Measured from heatshield to back of handle, does not include cable or consumable/
		25 ft. (7.6m)	US2325SF FX	accessory weight.

CONSUMABLES 66 / TORCH 75 / CABLES 55 / ADAPTER/DINSE 43-44 & 46

USTL300

KIT INCLUDES:

- Textured torch handle
- Steady-Grip[™] ergonomic handle
- Ball strain relief

FLEX

and the second

Super-Flex[™] cables

USTL300 TRIM-LINF HE

SUPER

WATER COOLED 350 amp ACHF or DCSP @ 100% **3 Series Head Accessories**

- Leather hose cover
- Gas and water hose quick disconnects
- ULT-3 accessory kit complete with
- Gas Saver[™] parts

IEAD STYLE	CABLE	CABLE LENGTH	SUPER-FLEX #	SPECIFICATIONS			
RIGID	SUPER	12.5 ft. (3.8m)	USTL312SF	9-3/8" (23.8cm) 5-1/			
	-FLEX	25 ft. (7.6m)	USTL325SF	Argon/water lines are 18			

12.5 ft. (3.8m)

/2 oz (155gm) 8" longer than power cable

Note: Measured from heatshield to back of handle, does not include cable or consumable/ accessory weight.

KIT INCLUDES:

- Textured torch handle
- Steady-Grip" ergonomic handle
 - Ball strain relief
- Super-Flex[®] cables
- over
- hose quick
- heads
- ory kit s

AMP

2	FLEA	-FLEX	25 ft. (7.6m)	USTL325SF FX	accessory weight.	
	CONSUMABLES 66 / TORCH 75 / CABLES 55 / ADAPTER/DINSE 43-44 & 46					

USTL312SF FX

AMP

STANDARD & STUBBY GAS SAVER[®] KITS

Use these conversion kits and save up to 40% of shield gas consumption plus save money on replacement parts.

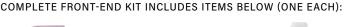
- Provides better gas coverage versus standard collet bodies
- Tungsten stick-out can be up to 6 times the electrode diameter
- Clear or Alumina push on nozzles available
- Improves visibility
- Less expensive replacement parts than standard gas lenses
- Fits most standard silicone rubber insulated torch bodies
- Replaceable screen adapter

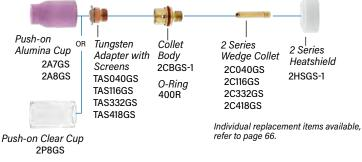
2 SERIES | STANDARD | GAS SAVER KITS

TORCHES	TUNGSTEN	CUP TYPE/SIZE	ORDER #
CK9,	1/16" (1.6mm)	ALUMINA/Size 5	D2GS116
	3/32" (2.4mm)	ALUMINA/Size 6	D2GS332
	1/8" (3.2mm)	ALUMINA/Size 7	D2GS418
CK20 (2 SERIES)	1/16" (1.6mm)	CLEAR/Size 8	D2GS116-P
	3/32" (2.4mm)	CLEAR/Size 8	D2GS332-P
	1/8" (3.2mm)	CLEAR/Size 8	D2GS418-P

SAVE UP TO 40% of shield gas consumption

KITS INCLUDE WEDGE COLLET

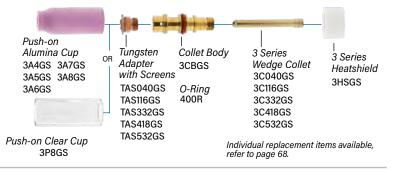




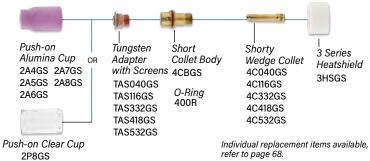
3 SERIES | STANDARD **|** GAS SAVER KITS

TORCHES	TUNGSTEN	CUP TYPE/SIZE	ORDER #
	1/16" (1.6mm)	ALUMINA/Size 5	D3GS116
CK17,	3/32" (2.4mm)	ALUMINA/Size 6	D3GS332
CK18, CK26	1/8" (3.2mm)	ALUMINA/Size 7	D3GS418
(3 SERIES)	1/16" (1.6mm)	CLEAR/Size 8	D3GS116-P
(0 02:::20)	3/32" (2.4mm)	CLEAR/Size 8	D3GS332-P
	1/8" (3.2mm)	CLEAR/Size 8	D3GS418-P

COMPLETE FRONT-END KIT INCLUDES ITEMS BELOW (ONE EACH):



COMPLETE FRONT-END KIT INCLUDES ITEMS BELOW (ONE EACH):



4 SERIES | STUBBY | GAS SAVER KITS

TORCHES	TUNGSTEN	CUP TYPE/SIZE	ORDER #
СК17,	1/16" (1.6mm)	ALUMINA/Size 5	D4GS116
	3/32" (2.4mm)	ALUMINA/Size 6	D4GS332
CK18,	1/8" (3.2mm)	ALUMINA/Size 7	D4GS418
CK26 (3 SERIES)	1/16" (1.6mm)	CLEAR/Size 8	D4GS116-P
	3/32" (2.4mm)	CLEAR/Size 8	D4GS332-P
	1/8" (3.2mm)	CLEAR/Size 8	D4GS418-P

TOLL FREE: (800) 426.0877 | www.CKWORLDWIDE.com

LARGE DIAMETER GAS SAVER[™]KITS

Alloys such as Titanium that require extra shield gas coverage are now being used for aerospace and motorsport components. Standard and large diameter gas lenses are not adequate to insure a larger surface area of shield gas coverage. CK Worldwide's Large Diameter Gas Saver[™] is ideal for titanium tubing. High-temperature clear glass gas cups insure full visibility of the weld puddle and directs a uniform gas flow pattern over a very large surface area.

Aerospace and motorsport components present odd angles that need to be welded. Standard tungsten stick-out beyond the gas cup does not allow the torch to be put in the proper position to weld those angles. The Large Diameter Gas Saver[™] allows the tungsten to extend up to 1-1/2" (3.81cm) beyond the edge of the gas cup giving the welder the ability to access the weld without getting the torch into the angle.

- Improved visibility allows odd-angle welding
- Tungsten stick-out can extend up to 1-1/2" (3.81cm) beyond the edge of the gas cup
- Clear or Alumina push on nozzles available
- Less expensive replacement parts than standard gas lenses
- Fits most standard silicone rubber insulated torch bodies
- Replaceable screen adapter

2 SERIES | LRG. DIAMETER | GAS SAVER KITS

TORCHES	TUNGSTEN	CUP TYPE/SIZE	ORDER #
	1/16" (1.6mm)	ALUMINA/Size 18	D2GS116LD-A
	3/32" (2.4mm)	ALUMINA/Size 18	D2GS332LD-A
CK9, CK20	1/8" (3.2mm)	ALUMINA/Size 18	D2GS418LD-A
(2 SERIES)	1/16" (1.6mm)	CLEAR/Size 18	D2GS116LD
. ,	3/32" (2.4mm)	CLEAR/Size 18	D2GS332LD
	1/8" (3.2mm)	CLEAR/Size 18	D2GS418LD

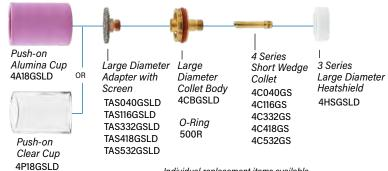


GREAT FOR TITANIUM!

3 SERIES | LRG. DIAMETER | GAS SAVER KITS

TORCHES	TUNGSTEN	CUP TYPE/SIZE	ORDER #
	1/16" (1.6mm)	ALUMINA/Size 18	D4GS116LD-A
CK17,	3/32" (2.4mm)	ALUMINA/Size 18	D4GS332LD-A
CK17, CK18,	1/8" (3.2mm)	ALUMINA/Size 18	D4GS418LD-A
CK26	1/16" (1.6mm)	CLEAR/Size 18	D4GS116LD
(3 SERIES)	3/32" (2.4mm)	CLEAR/Size 18	D4GS332LD
	1/8" (3.2mm)	CLEAR/Size 18	D4GS418LD

COMPLETE FRONT-END KIT INCLUDES ITEMS BELOW (ONE EACH):



Individual replacement items available, refer to page 68.



COLD WIRE FEEDER

Automate the addition of filler metal with the touch of a button using the WF-5 Cold Wire Feeder. This machine works independently to provide continuous filler metal for your TIG welding needs.

- Increases productivity
- Automates adding of filler metal
- All parameters can be duplicated for consistency
- Dual groove drive roll accepts multiple wire sizes
- Accepts standard wire spool sizes
- Eliminates filler rod stub loss
- Machine cover keeps filler metal clean and uncontaminated
- Makes fully-automated, or one-handed, TIG welding possible

Note: For complete installation of a Cold Wire Feed system you need both the Cold Wire Feeder and a Wire Feed Application method, such as those listed below, in conjunction with your welding machine. The Cold Wire Feeder works independently and needs its own power source.

WF5 COLD WIRE FEED UNIT | CK EXCLUSIVE

APPLICATION	DRIVE ROLL	WIRE SIZE	ORDER #
HAND	30-45DR	.030" – .045" (.8mm–1.1mm)	WF5-035
HELD/ MACHINE	.030" – .045" (.8mm-1.1mm)		WF5-045
MOUNTED	45-564DR	045" – 1/16" (1.1mm–1.6mm)	WF5-116



WF-5 FRONT PANEL CONTROLS

Main Power ON/OFF Switch		— Pilot Light — 10-Turn Wire Speed Potentiometer
Delay Wire Start Control		— Wire Retract Control
Delay Wire ON/OFF Switch	Ģ	
Pulse Wire On Time Control		 Pulse Wire Off Time Control Pulse/Continuous Toggle Switch

WIRE FEED APPLICATIONS



HANDHELD



HANDHELD PENDANT



WF-5 SPECIFICATIONS

Voltage 115V AC (220V AC 50 hz. – Special Order)
Phase Single Phase
Frequency50/60 Hz.
Height
Width
Length
Weight
Filler Wire Spool Size 12" (30.5cm)
Filler Wire Sizes
.035" (.9mm), .045" (1.1mm), 1/16" (1.6mm)
Wire Feed Speed Range 0-700 in/min (0-1,775cm/min)
Feed Time (pulsed mode) continuously variable
Dwell Time (pulsed mode)continuously variable
Delay Start Time continuously variable
Wire Retract Time continuously variable



HANDHELD PENDANT

CWH PENDANT

HEAD STYLE	LENGTH	WIRE SIZE / TYPE	ORDER#	SPECIFICATIONS
	8 ft. (2.4m)	.030" (.8mm) / Soft	CWH-030S	Pendant unit
	10 ft. (3.0m)	.030" (.8mm) / Hard	CWH-030H	Used in conjuction with
ELECTRIC	8 ft. (2.4m)	.035" (.9mm) / Soft	CWH-035S	TIG torch
SWITCH W/ STRAIGHT	10 ft. (3.0m)	.035" (.9mm) / Hard	CWH-035H	Standard feed cable length:
WIRE	8 ft. (2.4m)	.045" (1.1mm) / Soft	CWH-045S	10' hard wire (3m)
GUIDE	10 ft. (3.0m)	.045" (1.1mm) / Hard	CWH-045H	8' soft wire (2.4m)
	8 ft. (2.4m)	1/16" (1.6mm) / Soft	CWH-116S	
	10 ft. (3.0m)	1/16" (1.6mm) / Hard	CWH-116H	

COLD WIRE TORCHES

CWH1812 COLD WIRE | WATER COOLED | 180AMP

STYLE	WIRE SIZE / TYPE	TRI-FLEX #	SUPER-FLEX #	SPECIFICATIONS
	.030" (.8mm) / Soft	CWH1812-030S	CWH1812SF-030S	180 amp ACHF or
RIGID W/OUT	.030" (.8mm) / Hard	CWH1812-030H	CWH1812SF-030H	DCSP @ 100%
VALVE	.035" (.9mm) / Soft CWH1812-035S		CWH1812SF-035S	8-1/8" (20.6cm)
12.5 ft.	.035" (.9mm) / Hard	5" (.9mm) / Hard CWH1812-035H		3-1/2 oz. (99gm)
12.5 π. (3.8m) Tri-Flex or Super-Flex Cables	.045" (1.1mm) / Soft	CWH1812-045S	CWH1812SF-045S	8 Series Head
	.045" (1.1mm) / Hard	CWH1812-045H	CWH1812SF-045H	Accessories
	1/16" (1.6mm) / Soft	CWH1812-116S	CWH1812SF-116S	
	1/16" (1.6mm) / Hard	CWH1812-116H	CWH1812SF-116H	

CWH2312 COLD WIRE | WATER COOLED | 300AMP

STYLE	WIRE SIZE / TYPE	TRI-FLEX #	SUPER-FLEX #	SPECIFICATIONS
	.030" (.8mm) / Soft	CWH2312-030S	CWH2312SF-030S	300 amp ACHF or
RIGID W/OUT	.030" (.8mm) / Hard	CWH2312-030H	CWH2312SF-030H	DCSP @ 100%
VALVE	.035" (.9mm) / Soft	CWH2312-035S	CWH2312SF-035S	8-1/4" (20.9cm)
10 F (1	.035" (.9mm) / Hard CWH2312-035H CWH23		CWH2312SF-035H	3-3/4 oz. (106gm)
12.5 ft. (3.8m)	.045" (1.1mm) / Soft	CWH2312-045S	CWH2312SF-045S	2 Series Head
Tri-Flex or	.045" (1.1mm) / Hard	CWH2312-045H	CWH2312SF-045H	Accessories
Super-Flex Cables	1/16" (1.6mm) / Soft	CWH2312-116S	CWH2312SF-116S	
	1/16" (1.6mm) / Hard	CWH2312-116H	CWH2312SF-116H	

CWHTL312 COLD WIRE | WATER COOLED | 350AMP

STYLE	WIRE SIZE / TYPE	TRI-FLEX #	SUPER-FLEX #	SPECIFICATIONS
	.030" (.8mm) / Soft	CWHTL312-030S	CWHTL312SF-030S	350 amp ACHF
RIGID	.035" (.9mm) / Soft CWHTL312-035S CWHTL312SF-0		CWHTL312SF-030H	or
W/OUT VALVE			CWHTL312SF-035S	DCSP @ 100%
12.5 ft. (3.8m) Tri-Flex or			CWHTL312SF-035H	8" (20.3cm)
	.045" (1.1mm) / Soft	CWHTL312-045S	CWHTL312SF-045S	5 oz. (141gm)
	.045" (1.1mm) / Hard CWHTL312-045H		CWHTL312SF-045H	3 Series Head
Super-Flex Cables	1/16" (1.6mm) / Soft	CWHTL312-116S	CWHTL312SF-116S	Accessories
	1/16" (1.6mm) / Hard	CWHTL312-116H	CWHTL312SF-116H	

CWH3512 COLD WIRE |WATER COOLED | 400AMP

STYLE	WIRE SIZE / TYPE	3-PIECE VINYL #	SUPER-FLEX #	SPECIFICATIONS
RIGID W/OUT VALVE	.030" (.8mm) / Soft	CWH3512-030S	CWH3512SF-030S	400 amp ACHF or
	.030" (.8mm) / Hard	CWH3512-030H	CWH3512SF-030H	DCSP @ 100%
	.035" (.9mm) / Soft	CWH3512-035S	CWH3512SF-035S	9-1/2" (24.1cm)
12.5 ft. (3.8m)	.035" (.9mm) / Hard	CWH3512-035H	CWH3512SF-035H	6-1/2 oz. (184gm)
	.045" (1.1mm) / Soft	CWH3512-045S	CWH3512SF-045S	3 Series Head
3-Piece Vinyl or	.045" (1.1mm) / Hard	CWH3512-045H	CWH3512SF-045H	Accessories
Super-Flex	1/16" (1.6mm) / Soft	CWH3512-116S	CWH3512SF-116S	
Cables	1/16" (1.6mm) / Hard	CWH3512-116H	CWH3512SF-116H	

CK 340 Rida

COLD WIRE

COLD WIRE TORCHES MACHINE MOUNTED

When these torches are used in conjunction with the WF-5 wire feeder, complete automatic feeding of the filler wire is possible.

Please specify size: .030" (.8mm), .035" (.9mm), .045" (1.1mm), 1/16" (1.6mm) And type: (HARD – steel or SOFT – aluminum) when ordering.

A separate remote switch (CWMES) is required for complete installation. Standard feed cable length: 8 ft. (2.4m) for soft wire, and 10 ft. (3m) for hard wire.

CWM2312 MACHINE COLD WIRE TORCH WATER COOLED 300 AMP

HEAD STYLE	CABLE	WIRE SIZE / TYPE	TRI-FLEX #	SPECIFICATIONS
		.030" (.8mm) / Soft	CWM2312-030S	300 amp ACHF or
	12-1/2 ft.	.030" (.8mm) / Hard	CWM2312-030H	DCSP @ 100%
BARREL	(3.8m) Tri-Flex	.035" (.9mm) / Soft	CWM2312-035S	18" (45.7cm)
FRONT LOAD	IT	.035" (.9mm) / Hard	CWM2312-035H	6 oz. (170gm)
LUAD		.045" (1.1mm) / Soft	CWM2312-045S	1-3/8" (35mm)
		.045" (1.1mm) / Hard	CWM2312-045H	O.D. Barrel
		1/16" (1.6mm) / Soft	CWM2312-116S	2 Series Head
		1/16" (1.6mm) / Hard	CWM2312-116H	Accessories

CWM3512 MACHINE COLD WIRE TORCH WATER COOLED 350 AMP

HEAD STYLE	CABLE	WIRE SIZE / TYPE	ORDER #	SPECIFICATIONS				
	12-1/2 ft.	.030" (.8mm) / Soft	CWM3512-030S	350 amp ACHF or		and the second second		
	(3.8m)	.030" (.8mm) / Hard	CWM3512-030H	DCSP @ 100%				
BARREL	BARRELSeparateFRONTCables	.035" (.9mm) / Soft	CWM3512-035S	18" (45.7cm) 6 oz. (170gm)	18" (45.7cm)		Contraction in Law	
		.035" (.9mm) / Hard	CWM3512-035H		The second local is been seen			
LOAD Special length	.045" (1.1mm) / Soft	CWM3512-045S	1-3/8" (35mm)	Concession of the local division of the loca				
	cables are	.045" (1.1mm) / Hard	CWM3512-045H	O.D. Barrel	O.D. Barrel			
	available upon	1/16" (1.6mm) / Soft	CWM3512-116S	3 Series Head				
	request.	1/16" (1.6mm) / Hard	CWM3512-116H	Accessories				

CWM412 MACHINE COLD WIRE TORCH WATER COOLED 400 AMP

	COOLLD				1
HEAD STYLE	CABLE	WIRE SIZE / TYPE	ORDER #	SPECIFICATIONS	
	12-1/2 ft.	.030" (.8mm) / Soft	CWMT412-030S	400 amp ACHF or	
	(3.8m)	.030" (.8mm) / Hard	CWMT412-030H	DCSP @ 100%	
SCREW	Separate	.035" (.9mm) / Soft	CWMT412-035S	4-1/16" (10.3cm)	
MOUNTED	Cables	.035" (.9mm) / Hard	CWMT412-035H	6-1/4 oz. (177gm)	
LOAD	Special length cables are	.045" (1.1mm) / Soft	CWMT412-045S	Machine Series Head Accessories (see page 75)	
		.045" (1.1mm) / Hard	CWMT412-045H		
	available upon	1/16" (1.6mm) / Soft	CWMT412-116S		
	request.	1/16" (1.6mm) / Hard	CWMT412-116H		

CWMT512 MACHINE COLD WIRE TORCH WATER COOLED | 500 AMP

• •		COCLED							
HE	AD STYLE	CABLE	WIRE SIZE / TYPE	ORDER #	SPECIFICATIONS				
		12-1/2 ft.	.030" (.8mm) / Soft	CWMT512-7-030S	500 amp ACHF or			≧·ã	er 🗤
	7" 17.8cm) or	(3.8m) Separate	.030" (.8mm) / Hard	CWMT512-7-030H	DCSP @ 100%	10			91 E
(.035" (.9mm) / Soft	CWMT512-7-035S	7" (17.8cm)				
18" (45.7cm) Barrel* BACK LOAD ONLY		Cables	.035" (.9mm) / Hard	CWMT512-7-035H	12 oz. (340gm)				
		Special length	.045" (1.1mm) / Soft	CWMT512-7-045S	Machine Series Head Accessories (see page 75)				÷.
		cables are available upon	.045" (1.1mm) / Hard	CWMT512-7-045H					
			1/16" (1.6mm) / Soft	CWMT512-7-116S					
	request.	1/16" (1.6mm) / Hard	CWMT512-7-116H						
*	ontact C	K Worldwide fo	r 18 inch (45 7cm) h	arrel part numbers	*	-			

*Contact CK Worldwide for 18 inch (45.7cm) barrel part numbers.

possible.

Wire Conduit

COLD WIRE CONDUITS AND WIRE GUIDES

The chart below can be used for finding part numbers based on the torch and size/type of wire that is being used. Our standard lengths for the Wire Conduit is 8 ft. (2.4m) for SOFT wire, and 10 ft. (3m) for HARD wire to help prevent feeding problems.



RECOMMENDED COLD WIRE CONDUIT AND WIRE GUIDES

				WIRE GUIDE		
		WIRE		(Tube and		
TIG TORCH	WIRE SIZE	TYPE	WIRE CONDUIT	Tip)	TUBE	TIP
Body	.023" (.5 mm) – .030" (.8 mm)	Hard	CW-FC	CWG030B	CWGB	CWT030
Mounted	.023" (.5 mm) – .030" (.8 mm)	Soft	NOT RECOMMENDED	N/A	N/A	N/A
CWH180	.035" (.9 mm)	Hard	CW-FC	CWG035B	CWGB	CWT035
CWH230	.035" (.9 mm)	Soft	CW-FCN	CWG035B	CWGB	CWT035
CWH230 CWM230	.045" (1.1 mm)	Hard	CW-FC	CWG045B	CWGB	CWT045
CWW230	3/64" (1.2 mm)	Soft	CW-FCN116	CWG116B	NONE	NONE
	022"(Emm) = 020"(0mm)	Hard	CW-FC	CWG030H	CWGH	CWT030
Front	.023" (.5 mm) – .030" (.8 mm) .023" (.5 mm) – .030" (.8 mm)	Soft	NOT RECOMMENDED	N/A	N/A	N/A
Mounted	.035" (.9 mm)	Hard	CW-FC	CWG035H	CWGH	CWT035
CWHTL300	.035" (.9 mm)	Soft	CW-FCN	CWG035H	CWGH	CWT035
CWH350	.045" (1.1 mm)	Hard	CW-FC	CWG045H	CWGH	CWT045
CWM350	3/64" (1.2 mm)	Soft	CW-FCN116	CWG116H	NONE	NONE
CWMT400	1/16" (1.6 mm)	Hard	CW-FC116	CWG116H	NONE	NONE
CWMT500	1/16" (1.6 mm)	Soft	CW-FCN116	CWG116H	NONE	NONE
		Llaud	014/50	0000000000	014/01/10	01// T000
	.023" (.5 mm) – .030" (.8 mm)	Hard	CW-FC	CWG030HS	CWGHS	CWT030
	.023" (.5 mm) – .030" (.8 mm)	Soft	CW-FCN	CWG030HS	CWGHS	CWT030
	.035" (.9 mm) .035" (.9 mm)	Hard Soft	CW-FC CW-FCN	CWG035HS CWG035HS	CWGHS CWGHS	CWT035 CWT035
CWH	.045" (1.1 mm)	Hard	CW-FCN	CWG035HS CWG045HS	CWGHS	CW1035 CWT045
	3/64" (1.2 mm)	Soft	CW-FCN116	CWG116HS	NONE	NONE
	1/16" (1.6 mm)	Hard	CW-FC116	CWG116HS	NONE	NONE
	1/16" (1.6 mm)	Soft	CW-FCN116	CWG116HS	NONE	NONE

COLD WIRE EXTENSION BRACKET

- Used for multiple different angles
- Works well with both soft and hard wire types
- Increases the feedability of the wire






MACHINE ROBOTIC TORCHES

Largest Line of Machine Robotic Torches

- All torches are back-loaded, no need to remove cup to make adjustments
- Adjust tungsten up to 3/4" (19mm) without removing tungsten from torch (MT100, MT400)
- Uses standard 10N Series cup and collet body, 10N "stubby" collet
- High temperature phenolic resin insulation





MT100 | GAS COOLED | COMPACT | 100 AMP

HEAD STYLE	CABLE	CABLE LENGTH	STANDARD #	SUPER-FLEX#	SPECIFICATIONS	
FACE PLATE	1 Piece	12.5 ft. (3.8m)	MT112	MT112SF	4-1/16" (10.3cm) 5-3/4 oz (163gm)	
MOUNTED	1 Piece	25 ft. (7.6m)	MT125	MT125SF	Machine Series Head Accessories (4 Series Collet)	100 Amps
PARTS MT	CONSUM	ABLES 70 / TO	—			

MT400 | WATER COOLED | COMPACT | 400 AMP

HEAD STYLE	CABLE	CABLE LENGTH	STANDARD #	SUPER-FLEX#	SPECIFICATIONS	
FACE PLATE	3 Piece	12.5 ft. (3.8m)	MT412-1	MT412SF-1	4-1/16" (10.3cm) 6-1/4 oz (177gm) Machine Series Head	
MOUNTED	3 Piece	25 ft. (7.6m)	MT425-1	MT425SF-1	Accessories (4 Series Collet)	400 Amps

PARTS MT CONSUMABLES 70 / TORCH 75 / CABLES 57 / ADAPTER/DINSE 43-44 & 46

*90 Degree power cable elbow available - 90EMT300



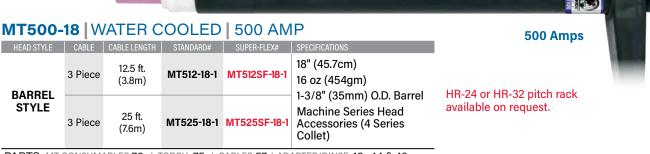
ţ

BARREL MACHINE TORCHES

FRONT OR BACK LOADING SERIES

The MT500 Series torch body is available in lengths of 7" (17.8cm) or 18" (45.7cm) with a 1-3/8" (35mm) O.D. The unique adjusting cap design of the MT torches provides 1/2" (12.7mm) tungsten adjustment while welding, and for ease of setup. A factory-installed 24 or 32 pitch rack is available on 18" (45.7cm) version only.

MT500-	7 W/	ATER CO	OOLED	500 AMF		
HEAD STYLE	CABLE	CABLE LENGTH	STANDARD#	SUPER-FLEX#	SPECIFICATIONS	
BARREL	3 Piece	12.5 ft. (3.8m)	MT512-7-1	MT512SF-7-1	7" (17.8cm) 12 oz (340gm) 1-3/8" (35mm) O.D. Barrel	500 Amps
STYLE	3 Piece	25 ft. (7.6m)	MT525-7-1	MT525SF-7-1	Machine Series Head Accessories (4 Series Collet)	
PARTS MT	CONSUM	ABLES 70 / 1	TORCH 75 / 0			



PARTS MT CONSUMABLES 70 / TORCH 75 / CABLES 57 / ADAPTER/DINSE 43-44 & 46

BARREL MACHINE TORCHES FRONT LOADING ONLY

The CKM230 and CKM350 torches come with a 1-3/8" (35mm) O.D. x 12" (30.5cm) high temperature phenolic resin handle as standard.

CKM23	0 WA	ATER CC	Constant of the	ALC: NOTE:			
HEAD STYLE	CABLE	CABLE LENGTH	STANDARD#	SUPER-FLEX#	SPECIFICATIONS		
BARREL	3 Piece	12.5 ft. (3.8m)	CKM2312	CKM2312SF	14" (35.6cm) 6 oz (170gm)		300 Amps
STYLE	3 Piece	25 ft. (7.6m)	CKM2325	CKM2325SF	1-3/8" (35mm) O.D. Barrel 2 Series Head Accessories	HR-24 or HR-32 pitch rack • available on request.	ocornipo
PARTS CO	NSUMABL	.ES 66 / TOR	available on request.				

CKM35	o WA	TER CO	OLED	400 AMF		TIN THE REAL PROPERTY OF	
HEAD STYLE	CABLE	CABLE LENGTH	STANDARD#	SUPER-FLEX#	SPECIFICATIONS		
BARREL	3 Piece	12.5 ft. (3.8m)	CKM3512	CKM3512SF	15" (38.1cm) 6-1/4 oz (177gm)		400 Amps
STYLE	3 Piece	25 ft. (7.6m)	CKM3525	CKM3525SF	1-3/8" (35mm) O.D. Barrel 3 Series Head Accessories	HR-24 or HR-32 pitch rack	
PARTS CON	SUMABLE	ES 67-68 / TO	available on request.				

STEADY-GRIP & STEADY-GRIP FOOT PEDAL REMOTE AMPERAGE CONTROLS

CK Exclusive

With a removable or adjustable pistol-grip style handle the Steady-Grip[®] gives the operator smooth, accurate, and ergonomic control over the TIG welding process. This full amperage control can be fitted to almost any machine and provides machine contactor ON/OFF and gas solenoid activation.

- ON/OFF
- Full amperage control
- Gas solenoid activation
- Ergonomic grip
- Adjustable / removable handle
- Trigger control

Torch not included

REMOVE HANDLE FOR USE AS LINEAR SLIDE CONFIGURATION

SEE PAGES 5 & 6 FOR

TRIGGER AMPERAGE CONTROL SELECTOR CHART						
MACH MAI POTENTIC RATII	KE METER	CONTROL TYPE	PLUG CONFIG & PIN COUNT	CONTROL CABLE LENGTH	HOOK AND LOOP STRAPS* ONE SIZE FITS ALL	FO
CK WORL	DWIDE		5.0	14 ft. (4.2 m)	SGACV-10-1-MT5	
MT200-/		Steady-Grip	5 Pin Plug	26.5 ft. (8.0 m)	SGACV-10-2-MT5	
10K O	hm			53 ft. (16.2 m)	SGACV-10-3-MT5	
			5 Pin	14 ft. (4.2 m)	SGACV-10-1-L5	
LINCO	NN	Steady-Grip	Plug	26.5 ft. (8.0 m)	SGACV-10-2-L5	
ELECT				53 ft. (16.2 m)	SGACV-10-3-L5	
10K O			6 Pin Plug	14 ft. (4.2 m)	SGACV-10-1-L6	
				26.5 ft. (8.0 m)	SGACV-10-2-L6	
			i lug	53 ft. (16.2 m)	SGACV-10-3-L6	
				14 ft. (4.2 m)	SGACV-1-1-M14	1
			14 Pin Plug	26.5 ft. (8.0 m)	SGACV-1-2-M14	
MILL			Flug	53 ft. (16.2 m)	SGACV-1-3-M14	
ELEC1		Steady-Grip	E Dire	14 ft. (4.2 m)	SGACV-1-1-M5	
1K Ol	nm		5 Pin Plug	26.5 ft. (8.0 m)	SGACV-1-2-M5	
			liug	53 ft. (16.2 m)	SGACV-1-3-M5	

CONTACT FACTORY FOR OTHER TIG MACHINES *Hook and loop style is the only available style for Steady-Grip[™]



OOT PEDAL VERSION*

SGFP-10-1-MT5 SGFP-10-2-MT5 SGFP-10-3-MT5 SGFP-10-2-L5 SGFP-10-3-L5 SGFP-10-3-L6 SGFP-10-2-L6 SGFP-10-3-L6 SGFP-1--M14 SGFP-1-2-M14 SGFP-1-3-M14

STEADY-GRIP FOOT PEDAL AMPERAGE CONTROL

This new foot pedal design provides maximum flexibility due to the integrated Steady-Grip pistol grip amperage control. Simply open up the foot pedal using two quick release bolts and extract the popular Steady-Grip pistol grip amperage control when needed. Attach your torch via the hook-and-loop straps and you're ready to weld!



ROTARY AMPERAGE CONTROL

Remote amperage controls provide welding power source contactor on-off, activate gas and/or water solenoids, and provide full range current output control. Handle styles include hook and loop straps where one size fits all handle diameters and retrofits easily on all makes of torches or built into the handle as original equipment. A built in strainrelief prevents the control cord from being pulled out or damaged.

- Replace foot pedal amperage controls with fingertip operated amperage controls
- Hook and loop strap allows amperage control to quickly mount on any TIG torch or Stick electrode holder
- Amperage controls available as a complete handle assembly
- Fits most popular TIG machines
- Custom lengths available up to 200 ft. (61m)



Hook and Loop Model

TEKI

ROTARY AMPERAGE CONTROL SELECTOR CHART

			HOOK AND LOOP STRAPS*	BUILT-IN HANDLE F	OR CK TORCHES
	PLUG			SMALL	MEDIUM
MACHINE MAKE POTENTIOMETER RATING	CONFIG & PIN COUNT	CONTROL CABLE LENGTH	ONE SIZE FITS ALL	CK9, CK17, CK20, CK24, CK24W, CK80, CK90, CK100, CK130, CK150, CKC150* CK200, CKT200, FLEX-LOC*	CK230, CKA10, CKA20, TL18, TL26, TL210, TL30(
CK WORLDWIDE		14 ft. (4.2m)	RACCV-10-1-MT5	RAC2S-10-1-MT5	RAC2M-10-1-MT5
MT200-AC/DC	5 Pin Plug	26.5 ft. (8.0 m)	RACCV-10-2-MT5	RAC2S-10-2-MT5	RAC2M-10-2-MT5
10K Ohm	, lug	53 ft. (16.2 m)	RACCV-10-3-MT5	RAC2S-10-3-MT5	RAC2M-10-3-MT5
		14 ft. (4.2m)	RACCV-1-1-M14	RAC2S-1-1-M14	RAC2M-1-1-M14
	14 Pin	26.5 ft. (8.0 m)	RACCV-1-2-M14	RAC2S-1-2-M14	RAC2M-1-2-M14
	Plug	53 ft. (16.2 m)	RACCV-1-3-M14	RAC2S-1-3-M14	RAC2M-1-3-M14
MILLER	5 Pin Plug	14 ft. (4.2 m)	RACCV-1-1-M5	RAC2S-1-1-M5	RAC2M-1-1-M5
ELECTRIC		26.5 ft. (8.0 m)	RACCV-1-2-M5	RAC2S-1-2-M5	RAC2M-1-2-M5
1K Ohm		53 ft. (16.2 m)	RACCV-1-3-M5	RAC2S-1-3-M5	RAC2M-1-3-M5
	6 Pin Plug	14 ft. (4.2m)	RACCV-1-1-M6	RAC2S-1-1-M6	RAC2M-1-1-M6
		26.5 ft. (8.0 m)	RACCV-1-2-M6	RAC2S-1-2-M6	RAC2M-1-2-M6
		53 ft. (16.2 m)	RACCV-1-3-M6	RAC2S-1-3-M6	RAC2M-1-3-M6
	14 Pin Plug	14 ft. (4.2 m)	RACCV-5-1-TD14	RAC2S-5-1-TD14	RAC2M-5-1-TD14
		26.5 ft. (8.0 m)	RACCV-5-2-TD14	RAC2S-5-2-TD14	RAC2M-5-2-TD14
TWECO**		53 ft. (16.2 m)	RACCV-5-3-TD14	RAC2S-5-3-TD14	RAC2M-5-3-TD14
5K Ohm	0.0	14 ft. (4.2m)	RACCV-5-1-TD8	RAC2S-5-1-TD8	RAC2M-5-1-TD8
5K UNITI	8 Pin Plug	26.5 ft. (8.0 m)	RACCV-5-2-TD8	RAC2S-5-2-TD8	RAC2M-5-2-TD8
	riug	53 ft. (16.2 m)	RACCV-5-3-TD8	RAC2S-5-3-TD8	RAC2M-5-3-TD8
		14 ft. (4.2 m)	RACCV-10-1-L14	RAC2S-10-1-L14	RAC2M-10-1-L14
	14 Pin Plug	26.5 ft. (8.0 m)	RACCV-10-2-L14	RAC2S-10-2-L14	RAC2M-10-2-L14
	Flug	53 ft. (16.2 m)	RACCV-10-3-L14	RAC2S-10-3-L14	RAC2M-10-3-L14
LINCOLN		14 ft. (4.2 m)	RACCV-10-1-L5	RAC2S-10-1-L5	RAC2M-10-1-L5
ELECTRIC	5 Pin Plug	26.5 ft. (8.0 m)	RACCV-10-2-L5	RAC2S-10-2-L5	RAC2M-10-2-L5
10K Ohm	Flug	53 ft. (16.2 m)	RACCV-10-3-L5	RAC2S-10-3-L5	RAC2M-10-3-L5
	0 D'	14 ft. (4.2 m)	RACCV-10-1-L6	RAC2S-10-1-L6	RAC2M-10-1-L6
	6 Pin Plug	26.5 ft. (8.0 m)	RACCV-10-2-L6	RAC2S-10-2-L6	RAC2M-10-2-L6
	Flug	53 ft. (16.2 m)	RACCV-10-3-L6	RAC2S-10-3-L6	RAC2M-10-3-L6

BUILT-IN (For CK torches)

CONTACT FACTORY FOR OTHER TIG MACHINES

*Only Hook and Loop Style will fit Valved CKC150s and Valved Flex-Locs

**Tweco 186 AC/DC not available

LINEAR AMPERAGE CONTROL

The Amptrak[®] remote current control provides remote on-off control of the welding power source contactor and/or gas and water solenoid control, as well as full range remote current output control. A built in strain-relief prevents the control cord from being pulled out or damaged. The Amptrak[®] remote current control can be ordered either built into a CK torch handle as original equipment or in the hook and loop model where one size fits all.

- Linear slide actuator for complete ON/OFF and full amperage control
- Built in handle or hook and loop strap design to fit all TIG torches
- Adapts to most standard TIG power sources
- Protected against high frequency

Hook and Loop Model

LINEAR AMPERAGE CONTROL SELECTOR CHART

			HOOK & LOOP STRAPS*	BUILT-IN HANDLE FOR CK TORCHES		8
	PLUG			SMALL	MEDIUM	LARGE
MACHINE MAKE POTENTIOMETER RATING	CONFIG & PIN COUNT	CONTROL CABLE LENGTH	ONE SIZE FITS ALL	CK9, CK17, CK20, CK24, CK24W, CK80, CK90, CK100, CK130, CK150, CKC150* CK200, CKT200, FLEX-LOC*	CK230, CKA10, CKA20, TL18, TL26, TL210, TL300	CK18, CK26, CK210, CK300, CK350, CK510
CK WORLDWIDE		14 ft. (4.2 m)	AMTCV-10-1-MT5	AMT2S-10-1-MT5	AMT2M-10-1-MT5	AMT2L-10-1-MT5
MT200-AC/DC	MT200-AC/DC 5 Pin Plug		AMTCV-10-2-MT5	AMT2S-10-2-MT5	AMT2M-10-2-MT5	AMT2L-10-2-MT5
10K Ohm	riug	53 ft. (16.2 m)	AMTCV-10-3-MT5	AMT2S-10-3-MT5	AMT2M-10-3-MT5	AMT2L-10-3-MT5
	14.0	14 ft. (4.2 m)	AMTCV-1-1-M14	AMT2S-1-1-M14	AMT2M-1-1-M14	AMT2L-1-1-M14
	14 Pin Plug	26.5 ft. (8.0 m)	AMTCV-1-2-M14	AMT2S-1-2-M14	AMT2M-1-2-M14	AMT2L-1-2-M14
	Tiug	53 ft. (16.2 m)	AMTCV-1-3-M14	AMT2S-1-3-M14	AMT2M-1-3-M14	AMT2L-1-3-M14
MILLER	5 D'	14 ft. (4.2 m)	AMTCV-1-1-M5	AMT2S-1-1-M5	AMT2M-1-1-M5	AMT2L-1-1-M5
ELECTRIC	5 Pin Plug	26.5 ft. (8.0 m)	AMTCV-1-2-M5	AMT2S-1-2-M5	AMT2M-1-2-M5	AMT2L-1-2-M5
1K Ohm	Tiug	53 ft. (16.2 m)	AMTCV-1-3-M5	AMT2S-1-3-M5	AMT2M-1-3-M5	AMT2L-1-3-M5
	6 Pin	14 ft. (4.2 m)	AMTCV-1-1-M6	AMT2S-1-1-M6	AMT2M-1-1-M6	AMT2L-1-1-M6
	Plug	26.5 ft. (8.0 m)	AMTCV-1-2-M6	AMT2S-1-2-M6	AMT2M-1-2-M6	AMT2L-1-2-M6
	Tiug	53 ft. (16.2 m)	AMTCV-1-3-M6	AMT2S-1-3-M6	AMT2M-1-3-M6	AMT2L-1-3-M6
		14 ft. (4.2 m)	AMTCV-5-1-TD14	AMT2S-5-1-TD14	AMT2M-5-1-TD14	AMT2L-5-1-TD14
	14 Pin Plug	26.5 ft. (8.0 m)	AMTCV-5-2-TD14	AMT2S-5-2-TD14	AMT2M-5-2-TD14	AMT2L-5-2-TD14
TWECO**		53 ft. (16.2 m)	AMTCV-5-3-TD14	AMT2S-5-3-TD14	AMT2M-5-3-TD14	AMT2L-5-3-TD14
	8 Pin Plug	14 ft. (4.2 m)	AMTCV-5-1-TD8	AMT2S-5-1-TD8	AMT2M-5-1-TD8	AMT2L-5-1-TD8
5K Ohm		26.5 ft. (8.0 m)	AMTCV-5-2-TD8	AMT2S-5-2-TD8	AMT2M-5-2-TD8	AMT2L-5-2-TD8
		53 ft. (16.2 m)	AMTCV-5-3-TD8	AMT2S-5-3-TD8	AMT2M-5-3-TD8	AMT2L-5-3-TD8
	14 0	14 ft. (4.2 m)	AMTCV-10-1-L14	AMT2S-10-1-L14	AMT2M-10-1-L14	AMT2L-10-1-L14
	14 Pin Plug	26.5 ft. (8.0 m)	AMTCV-10-2-L14	AMT2S-10-2-L14	AMT2M-10-2-L14	AMT2L-10-2-L14
	Tiug	53 ft. (16.2 m)	AMTCV-10-3-L14	AMT2S-10-3-L14	AMT2M-10-3-L14	AMT2L-10-3-L14
LINCOLN	E Dia	14 ft. (4.2 m)	AMTCV-10-1-L5	AMT2S-10-1-L5	AMT2M-10-1-L5	AMT2L-10-1-L5
ELECTRIC	5 Pin Plug	26.5 ft. (8.0 m)	AMTCV-10-2-L5	AMT2S-10-2-L5	AMT2M-10-2-L5	AMT2L-10-2-L5
10K Ohm	i iug	53 ft. (16.2 m)	AMTCV-10-3-L5	AMT2S-10-3-L5	AMT2M-10-3-L5	AMT2L-10-3-L5
	C Dim	14 ft. (4.2 m)	AMTCV-10-1-L6	AMT2S-10-1-L6	AMT2M-10-1-L6	AMT2L-10-1-L6
	6 Pin Plug	26.5 ft. (8.0 m)	AMTCV-10-2-L6	AMT2S-10-2-L6	AMT2M-10-2-L6	AMT2L-10-2-L6
	i iug	53 ft. (16.2 m)	AMTCV-10-3-L6	AMT2S-10-3-L6	AMT2M-10-3-L6	AMT2L-10-3-L6

CONTACT FACTORY FOR OTHER TIG MACHINES

*Only Hook and Loop Style will fit Valved CKC150s and Valved Flex-Locs **Tweco 186 AC/DC not available BUILT-IN (For CK torches)

ST ABOUT

Ш

WHEEL AMPERAGE CONTROL

Remote amperage controls provide welding power source contactor ON/OFF, activate gas and/or water solenoids, and provide full range current output control. Handle style includes hook and loop straps where one size fits all handle diameters and retrofits easily on all makes of TIG torches.

- Returns to off automatically
- Insures electrode not "hot" when not in use
- Great for tack welding, short or long welds, and "bumping" technique
- Can be positioned closer to torch head for optimum torch control

BUILT-IN SPRING FOR AUTOMATIC RETURN TO OFF

Hook and Loop Model

WHEEL AMPERAGE CONTROL

- SKIE MOREON

SELECTOR C	HARI			
			HOOK AND LOOP	
			STRAPS*	
MACHINE MAKE				
	PLUG CONFIG &	CONTROL		
POTENTIOMETER RATING	PIN COUNT	CABLE LENGTH	ONE SIZE FITS ALL	
		14 ft. (4.2m)	WACCV-10-1-MT5	ł
CK WORLDWIDE		. ,		-
MT200-AC/DC 10K Ohm	5 Pin Plug	26.5 ft. (8.0 m)	WACCV-10-2-MT5	~
		53 ft. (16.2 m)	WACCV-10-3-MT5	
		14 ft. (4.2m)	WACCV-1-1-M14	
	14 Pin Plug	26.5 ft. (8.0 m)	WACCV-1-2-M14	
		53 ft. (16.2 m)	WACCV-1-3-M14	_
MILLER		14 ft. (4.2 m)	WACCV-1-1-M5	
ELECTRIC	5 Pin Plug	26.5 ft. (8.0 m)	WACCV-1-2-M5	
1K Ohm		53 ft. (16.2 m)	WACCV-1-3-M5	<u> </u>
	6 Pin Plug	14 ft. (4.2 m)	WACCV-1-1-M6	
		26.5 ft. (8.0 m)	WACCV-1-2-M6	
		53 ft. (16.2 m)	WACCV-1-3-M6	
	14 Pin Plug	14 ft. (4.2 m)	WACCV-5-1-TD14	_
		26.5 ft. (8.0 m)	WACCV-5-2-TD14	_
TWECO*		53 ft. (16.2 m)	WACCV-5-3-TD14	-
5K Ohm		14 ft. (4.2m)	WACCV-5-1-TD8	_
SK UNIT	8 Pin Plug	26.5 ft. (8.0 m)	WACCV-5-2-TD8	_
		53 ft. (16.2 m)	WACCV-5-3-TD8	
		14 ft. (4.2 m)	WACCV-10-1-L14	CO
	14 Pin Plug	26.5 ft. (8.0 m)	WACCV-10-2-L14	FO
		53 ft. (16.2 m)	WACCV-10-3-L14	MA
LINCOLN		14 ft. (4.2m)	WACCV-10-1-L5	*Twe
ELECTRIC	5 Pin Plug	26.5 ft. (8.0 m)	WACCV-10-2-L5	not
10K Ohm		53 ft. (16.2 m)	WACCV-10-3-L5	
		14 ft. (4.2 m)	WACCV-10-1-L6	
	6 Pin Plug	26.5 ft. (8.0 m)	WACCV-10-2-L6	
		53 ft. (16.2 m)	WACCV-10-3-L6	

CONTACT FACTORY FOR OTHER TIG MACHINES

*Tweco 186 AC/DC not available **NHU**

unnan an

PHONE: (253) 854.5820 | FAX: (253) 939.1746

REMOTE CONTACTOR CONTROL/ ELECTRIC SWITCH


- Locking switch
- Momentary switch
- TIG power source contactor on/off
- Good for 2T / 4T applications

ELECTRIC SWITCHES LOCKING | MOMENTARY

Electric Switch Clipper Hook and Loop Models*					
SWITCH TYPE	CABLE LENGTH	ONE SIZE FITS ALL / ORDER #			
LOCKING	14 ft. (4.3m)	ESLCV12			
SW2	26.5 ft. (8m)	ESLCV25			
MOMENTARY	14 ft. (4.3m)	ESCV12			
SW3	26.5 ft. (8m)	ESCV25			

*Built-In handle options available, please contact CK Worldwide for part numbers.


DOES NOT INCLUDE AMPHENOL PLUG, PLEASE CONTACT US OR CONSULT YOUR DISTRIBUTOR FOR THE CORRECT PART NUMBER FOR YOUR WELDING MACHINE



TO REPLACE SW2 ELECTRIC SWITCH:

- Carefully solder the control wires to the switch leads and insulate the connection with heat shrink tubing or tape. Make sure that final diameter is not too great to fit inside the control wire housing.
- For best results, ease the switch into the rear part of the handle cavity first (a small screwdriver is useful in easing the lead wires into the cavity). Then, gently push the switch forward and down into the proper position and secure it with the switch screws.
- 3. Secure the control wire with the nylon set screw at the rear of the handle.





- 1. Remove the nylon switch cover screws, switch cover and switch button.
- 2. Unplug the inoperative micro switch and plug in a new micro switch.
- 3. Re-assemble the switch and switch cover over the new micro switch and secure the cover to the handle with the nylon switch screws.

CAUTION: DO NOT OVERTIGHTEN THE NYLON SCREWS.

DINSE 25 / DINSE 35

These are the industry standard Dinse 25 and Dinse 35 SAFE-LOC adapters used to connect TIG torches to your welding machine dependent on its functionality and the torch you are using.



DINSE 25 GAS COOLED 3/8-INCH 9.5MM

TORCHES	ORDER #
CK24, 80, 90, 100	SL2-25-24
CK9, 17, 130, 150, FL130, FL150, MR70	SL2-25
MT100, CKC150, CK210, TL210, CKA16	SL5-25
CK26, TL26	SL8-25

DINSE 35 | GAS COOLED 1/2-INCH | 12.8MM

TORCHES	ORDER #
CK24, 80, 90, 100	SL2-35-24
CK9, 17, 130, 150, FL130, FL150, MR70	SL2-35
MT100, CKC150, CK210, TL210, CKA16	SL5-35
CK26, TL26	SL8-35

For a quick disconnect installed on your argon/gas line add "QD" to the end of the dinse part number.

DINSE 25 | WATER COOLED 3/8-INCH | 9.5MM

TORCHES	ORDER #
CK18, 20, 24W, 25, 180, 200, TL18	
CKT200, CK230, CK300, TL300	
CK510, CK24W, CKM230, CKM350,	SLWHAT-25
FL230, FL250	
MR140, MT400, MT500	

DINSE 35 WATER COOLED

TORCHES	ORDER #
CK18, 20, 24W, 25, 180, 200, TL18	
CKT200, CK230, CK300, TL300	
CK510, CK24W, CKM230, CKM350,	SLWHAT-35
FL230, FL250	
MR140, MT400, MT500	

For a quick disconnect installed on your water lines add "QD" to the end of the dinse part number.



For size reference only.

INSTALLATION OF STANDARD GAS-COOLED TORCHES WITH ONE PIECE POWER CABLE Connect to power source Clamshell Only Part# SL-HB

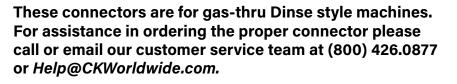
INSTALLATION OF STANDARD WATER-COOLED TORCHES Connect to power source Clamshell Only Part# SL-HB WATER RETURN WATER IN GAS IN



Scan to see our Dinse/Amphenol selector list online

DINSE 25M / 35M

These are the industry standard gas-thru Dinse 25 and Dinse 35 SAFE-LOC adapters used to connect TIG torches to your welding machine dependent on its functionality and the torch you are using.



DINSE 25M GAS COOLED 3/8-INCH 9.5MM

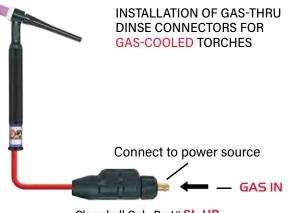
TORCHES	ORDER #
CK24, 80, 90, 100	SL2-25M-24
CK9, 17, 130, 150, FL130, FL150, MR70	SL2-25M
MT100, CKC150, CK210, TL210, CKA16	SL5-25M
CK26, TL26	SL8-25M

DINSE 35M GAS COOLED 1/2-INCH 12.8MM

TORCHES	ORDER #
CK24, 80, 90, 100	SL2-35M-24
CK9, 17, 130, 150, FL130, FL150, MR70	SL2-35M
MT100, CKC150, CK210, TL210, CKA16	SL5-35M
CK26, TL26	SL8-35M

DINSE 25 (3/8" 9.5mm) DINSE 35 (1/2" 12.8mm)

For size reference only.



Clamshell Only Part# SL-HB

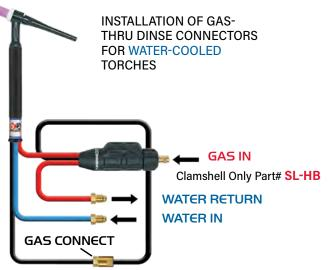
DINSE 25M WATER COOLED 3/8-INCH 9.5MM TORCHES CK18, 20, 24W, 25, 180, 200, TL18 CKT200, CK230, CK300, TL300 CK510, CK24W, CKM230, CKM350 SLWHAT-25M

CK510, CK24W, CKM230, CKM350, FL230, FL250 MR140, MT400, MT500

DINSE 35M | WATER COOLED 1/2-INCH | 12.8MM

ORDER #	
SLWHAT-35M	

For a quick disconnect installed on your water lines add "QD" to the end of the dinse part number.





TWECO/CAM-LOCK SAFE-LOC®


These are the industry standard TWECO / CAM-LOCK SAFE-LOC adapters used to connect TIG torches to your welding machine dependent on its functionality and the torch you are using.

These connectors are for non gas-thru Tweco/Cam-Lock style machines. For assistance in ordering the proper connector please call or email our customer service team at (800) 426.0877 or *Help@CKWorldwide.com*.

TWECO	GAS COOLED (2MPC-Male)		
	TORCHES	ORDER #	
CK24, 80, 90	SL2-2-24		
CK9, 17, 130, 1	50, FL130, FL150, MR70	SL-2	
MT100, CKC1	50, CK210, TL210, CKA16	SL-5	
CK26, TL26		SL-8	

CAM-LOCK | GAS COOLED

TORCHES	ORDER #
CK24, 80, 90, 100	SL2-CL-24
CK9, 17, 130, 150, FL130, FL150, MR70	SL2-CL
MT100, CKC150, CK210, TL210, CKA16	SL5-CL
CK26, TL26	SL8-CL

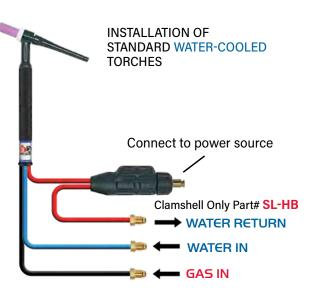


TWECO | WATER COOLED (2MPC-Male)

TORCHES	ORDER #
CK18, 20, 24W, 25, 180, 200, TL18	
CKT200, CK230, CK300, TL300	
CK510, CK24W, CKM230, CKM350,	SLWHAT-T
FL230, FL250	
MR140, MT300, MT400, MT500	

CAM-LOCK | WATER COOLED

TORCHES	ORDER #
CK18, 20, 24W, 25, 180, 200, TL18	
CKT200, CK230, CK300, TL300	
CK510, CK24W, CKM230, CKM350,	SLWHAT-CL
FL230, FL250	
MR140, MT300, MT400, MT500	





Scan to see our Dinse/Amphenol selector list online

QUICK-DISCONNECT CABLE ADAPTERS

These adapters are for gas-cooled and water-cooled torch setups that have quick-disconnect female adapters on either the machine or water-cooler.

QDGAP | GAS COOLED

9mm male quick disconnect for argon. Female 5/8" x 18 right hand threads to 9mm male spud.



QDWAP | WATER COOLED

9mm male quick disconnect for water. Female 5/8"x 18 left hand threads to 9mm male spud.

POWER CABLE ADAPTERS

These adapters are for connecting TIG torches to machines with stud/lug-nut/bolt-on type connectors versus the DINSE or TWECO/CAM-LOCK SAFE-LOC style connectors. Refer to the charts below to find for the proper connector to match your torch setup.

Note: These connectors are for lug connector style machines—if you have any questions regarding which connector to purchase please call or email us for help.

GAS COOLED ADAPTERS 15PCA | 105Z57 1PCA 53N43 45V62 Used with: Used with: Used with: CK24, CK80, CK9, CK17, CK130, CK26, TL26 CK90, CK100 CK150, FL130, FL150, 7/8"-14 RH 5/8"x18 RH 3/8"x 24 5/8"x18 BH 5/8"x 18 RH 3/8"x24 21HPCA 2310-1879 APCA10 2310-2101 Used with: Used with: CKC150, CK210, TL210, CKA10 MT100, CKA16 5/8**"x**18 RH 5/8"x18 7/16"x 20 RH 🔰 5/8"x18 RH WATER COOLED ADAPTERS APCA20 | 2310-1824 APCA35 2310-0375 2PCA 45V11 Used with: Used with: Used with: CK18, CK20, CK24W, CKA35 CKA20 CK25, CK180, CK200, CK230, CK300, CK510, TL18, TL300, FL230, FL250, MR140, MT400, MT500 5/8"x18 LH 5/8"x18 LH 5/8"x18 LH 3/8"x 24 5/8"x18 LH 7/8"x14 LH

CABLE EXTENSIONS (DINSE / TWECO SAFE-LOC)

Below are DINSE 35M and TWECO SAFE-LOC cable extensions used to increase the active length of your welding lead(s) for gas-cooled or water-cooled torches.

GCKD-25-35M KIT | GAS COOLED

Used for Gas-Cooled Torches. GCKD-25-35M consists of:

 One 25 foot (7.6m) power and gas extension with 35 Dinse Gas-Thru connectors

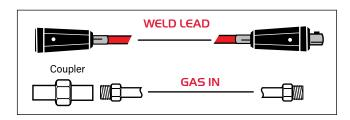


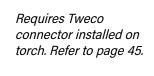


GCKD-25-35 KIT | GAS COOLED

Used for Gas-Cooled Torches, single piece or two piece cable assemblies. GCKD-25-35 consists of:

- One 25 foot (7.6m) #2 AWG weld lead power cable with female Tweco connector on the torch end, and a 35 Dinse Non Gas-Thru Connection on the machine end
- One argon hose extension (Part # 40V77L)
- One argon hose coupler





Clamshell Only Part# SL-HB

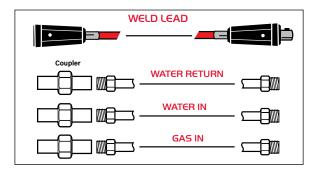
GAS IN

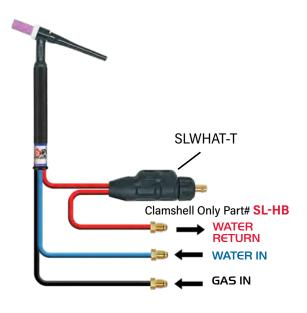
CABLE

WCK-25-35 KIT | WATER COOLED

Used for Water-Cooled Torches. WCK-25-35 kit consists of:

- One 25 foot (7.6m) #2 AWG weld lead power cable with female Tweco connector on the torch end, and a 35 Dinse Non Gas-Thru Connection on the machine end
- One argon hose extension (Part # 40V77L)
- One argon hose coupler (Part # 3026)
- Two water hose extensions (Part # 40V76L)





CABLE EXTENSIONS

Below are standard cable extensions used to increase the active length of your welding lead(s) for gas-cooled or water-cooled torches.

EK-2-25 GAS COOLED

EK-2-25 kit includes:

- One power cable 25' (7.6m) Part #57Y03R
- One power cable (Part # 150CE), coupler (Part # 2654) and insulator



EK-1-25 | WATER COOLED

EK-1-25 kit includes:

- One 25' (7.6m) power cable (Part # 40V78LR)
- One 25' (7.6m) extension Water Hose (Part # 40V76L)
- One 25' (7.6m) extension gas hose (Part # 40V77L)
- One power cable coupler (Part # 2678) and insulator (Part # 2677)
- One water hose coupler (Part # 3027)
- One gas hose coupler (Part # 3026)



LEATHER HOSE COVERS CK EXCLUSIVE

These durable leather protective hose covers are abrasion, heat, flame, UV and oil resistant.

- Easy hook and loop opening and closing
- Lightweight, supple, remains flexible in all climates
- No more damaged zippers or snaps

LEATHER HOSE COVERS

TORCHES	LENGTH*	WIDTH	INSIDE DIAMETER	ORDER#
CK9, CK17,	10 ft. (3.0m)	3-3/4" (95mm)	1" (25mm)	212HCLV
CK20	22 ft. (7.0m)	3-3/4" (95mm)	1" (25mm)	225HCLV
CK18,	10 ft. (3.0m)	4-1/2" (114mm)	1-1/4" (31mm)	312HCLV
CK26	22 ft. (7.0m)	4-1/2" (114mm)	1-1/4" (31mm)	325HCLV

ZIPPER NYLON HOSE COVERS

Durable woven nylon with zipper fasteners.

Abrasion resistant NYLON ZIPPER HOSE COVERS

UV resistant

- Lightweight
- Zipper fastener

USE WITH	LENGTH*	WIDTH	INSIDE DIAMETER	ORDER#
CK9, CK17,	10 ft. (3.0m)	3" (76mm)	1" (25mm)	CC-3-10
СК20	22 ft. (7.0m)	3" (76mm)	1" (25mm)	CC-3-22
CK18,	10 ft. (3.0m)	4" (101mm)	1-1/4" (31mm)	CC-4-10
CK26	22 ft. (7.0m)	4" (101mm)	1-1/4" (31mm)	CC-4-22



48

CK WORLDWIDE SCHOLARSHIP

CK Worldwide, in collaboration with the AWS Foundation, annually awards the Art Kleppen Family – CK Worldwide Scholarships, providing two \$2,500 scholarships to students seeking an Associate's Degree in welding, focusing on TIG Welding (GTAW). This initiative reflects CK Worldwide's commitment to the welding community, supporting the educational and professional growth of future welders by funding tuition and essential equipment.

Beyond its scholarship program, CK Worldwide is committed to supporting welding education by offering educational discounts through their distributors. These discounts aim to alleviate the financial burden on colleges, vocational schools, and union training programs, making high-quality TIG welding equipment more accessible for both educators and students. By providing these discounts,

CK Worldwide enhances the educational experience in TIG welding, ensuring that future welding professionals have the tools they need for success while reinforcing the company's dedication to the advancement of the welding industry.



To learn more about the Art Kleppen Family Scholarship please visit: www.AWS.org/Career-Resources/Students/Scholarships/ National-Scholarships/



TECHNICAL RESOURCES

CK Worldwide, as the standard in TIG welding offers a variety of technical resources online at www.CKWorldwide.com under the Literature section you will find downloadable versions of:

- Torch Manuals for 2 Series (Standard + MasterTIG), 3 Series (Standard + MasterTIG), and 8 Series
- CK's Solution Guide (Form 3010)
- Product flyers
- CK's Technical Guide (Form 116) An in-depth technical guide with detailed information on
 - Torch connection diagrams
 - Characteristics of current types
 - Shield gas selection and use
 - Tungsten selection and preparation
 - Characteristics of current types
 - Detailed welding parameters for aluminum, titanium, magnesium, deoxidized copper, stainless steel and low alloy steel



CUSTOM-SIZED | PATENTED CK EXCLUSIVE

The patented CK Flexible Purge Chamber is used in the Tungsten Inert Gas (TIG) process to provide a completely inert atmosphere for the welding of reactive metals such as titanium, molybdenum, nickel-based and aluminumbased alloys, as well as non-reactive metals like stainless steel. Unique to this design is the ability to draw a vacuum around the product to be welded by collapsing the chamber. The chamber is then filled through a perforated hose that encircles the bottom of the chamber allowing the argon gas to expel all atmospheric gases more effectively through the top valve port. This significantly reduces the time required to reach an inert atmosphere suitable for welding, while using considerably less gas than traditional rigid purge chambers. ORDER # PC2000-24

BENEFITS

- Less argon required
- Collapsible, easily stored
- Multiple accessory & glove ports
- Less expensive
- Less time to fill
- Vacuum drawn
- Facilitates welding grade atmosphere
- 30" (76.8cm) diameter



*Contact CK Worldwide for price and availability on other sizes.

SPECIFICATIONS

HEIGHT	20" (51.2cm)
WIDTH	30" (76.8cm)*
SHIPPING WEIGHT	47 lbs. (21.3kg)
ZIPPER LENGTH	60" (153.6cm)
	30" (76.8cm) diameter
STANDARD SIZE	24" (61.4cm) base

Custom-designed chambers are also available – ANY SIZE

INCLUDED PARTS:

- 115V Vacuum pump (220V also available)
- Dual flowmeter/regulator
- 2 Work stations
- 2 Sets of gloves
- 4 Accessory ports
- Heat blanket
- 10 ft. (3m) Argon hose
- 10 ft. (3m) Vacuum hose
- Repair kit
- Storage container



PATENTED CK EXCLUSIVE





Available for all gas-cooled and water-cooled torches

SUPER-FLEX[™]CABLES

Innovative design replaces heavy, stiff cables to increase range of motion, reducing fatigue and improving productivity.

- Lightweight silicon rubber with durable nylon overbraid protection
- Stays flexible in harsh weather conditions

TRI-FLEX CABLES

CK EXCLUSIVE

CK Worldwide Tri-Flex cables are bonded vinyl hoses allowing for easy movement and no tangles when welding with water-cooled torches. These cables resist dirt and streamline your cabling for efficient work in the shop or in the field.

3-PIECE VINYL CABLES

The 3-Piece cables we offer are the same as the Tri-Flex cables except they are un-bonded. These cables are what most TIG welders are familiar with, and know from experience in the industry.

RUBBER HOSE

Our rubber hoses are the industry standard for gas-cooled torches and feature internal braiding for increased strength and durability.





Efficient Tri-Flex cables streamline your cabling



Un-bonded vinyl cables—the traditional choice for TIG welding



Rubber hose with internal braiding for durability

CK9, CKI7, CKI30, CKI50, CKMI50, MR70 gas cooled

1 PIECE STANDARD POWER CABLE				STANDARD	SUPER-FLEX
			LENGTH	1 PIECE CABLE	1 PIECE CABLE
			12-1/2 ft. (3.8m)	1512PCHF (57Y01R)	1512PCSF (57Y01RSF)
3/8"x24 RH		3/8"x24 RH	25 ft. (7.6m)	1525PCHF (57Y03R)	1525PCSF (57Y03RSF)
1 PIECE SUPER-FLEX POWER CABLE				, , , , , , , , , , , , , , , , , , ,	
			LENGTH	2 PIECE CABLES	2 PIECE CABLES
			12-1/2 ft. (3.8m)	1512PCN (57Y01-2)	1512PCNSF (57Y01-2SF)
3/8"x24 RH		3/8"x24 RH	25 ft. (7.6m)	1525PCN (57Y03-2)	1525PCNSF (57Y03-2SF)
2 PIECE STANDARD POWER CABLE	ARGON HOSE	5/8"x18 RH			
	7111001111002		LENGTH	WELD LEAD	
			12-1/2 ft. (3.8m)	1512CN	
3/8"x24 RH	WELD LEAD	and the second sec	25 ft. (7.6m)	1525CN	
2 PIECE SUPER-FLEX POWER CABLE	ARGON HOSE	5/8"x18 RH	LENGTH	ARGON HOSE	ARGON HOSE
		and a state of the	12-1/2 ft. (3.8m)	212AH (45V09)	212AHSF (45V09SF)
3/8"x24 RH	WELD LEAD		25 ft. (7.6m)	225AH (45V10)	225AHSF (45V10SF)

CK24, CK80, CK90, CKI00 gas cooled

CE CABLE (56Y38RSF)
· · · · ·
F (56Y97RSF)
CE CABLES
F (56Y38-2SF)
SF (56Y97-2SF)
ON HOSE
F (45V09SF)
SF (45V10SF)
S


CK26, TL26, CK2IO, TL2IO, CKM2IO GAS COOLED

1 PIECE STANDARD POWER CABLE CK26	/TL26	-		7/8" STANDARD	7/8" SUPER-FLEX
		7/8"x14 RH	LENGTH	1 PIECE CABLE	1 PIECE CABLE
		7/8 X14 RH	12-1/2 ft. (3.8m)	46V28R	46V28RSF
5/8"x18 RH			25 ft. (7.6m)	46V30R	46V30RSF
1 PIECE SUPER-FLEX POWER CABLE CK2	6/TL26				
		7/8"-14 RH			
		and the second second	LENGTH	2 PIECE CABLES	2 PIECE CABLES
5/8"-18 RH		5/8"x18 BH	12-1/2 ft. (3.8m)	. ,	412PCNSF (46V28-2SF)
2 PIECE STANDARD POWER CABLE	ARGON HOSE	5/8 X 18 HH	25 ft. (7.6m)	425PCN (46V30-2)	425PCNSF (46V30-2SF)
			LENGTH	WELD LEAD	
5/8"x18 RH	WELD LEAD		12-1/2 ft. (3.8m)	412CN	
			25 ft. (7.6m)	425CN	
2 PIECE SUPER-FLEX POWER CABLE	ARGON HOSE	5/8"x18 RH	LENGTH	ARGON HOSE	ARGON HOSE
			12-1/2 ft. (3.8m)	312AH (40V75)	312AHSF (40V75SF)
				. ,	· · · · · ·
5/8"x18 RH	WELD LEAD		25 ft. (7.6m)	325AH (41V30)	325AHSF (41V30SF)
1 PIECE STANDARD POWER CABLE CK210	/TL210/CKM210				
	,			5/8" STANDARD	5/8" SUPER-FLEX
and a state of the second		5/8"x18 RH	LENGTH	1 PIECE CABLE	1 PIECE CABLE
5/8"x18 RH			12-1/2 ft. (3.8m)	412PCHF	412PCSF
1 PIECE SUPER-FLEX POWER CABLE CK2	0/TL210/CKM210		25 ft. (7.6m)	425PCHF	425PCSF
5/8*x8 RH		5/8"x18 RH			

CK26HD GAS COOLED

2 PIECE SUPER-FLEX POWER CABLE	ARGON HOSE	5/8"x18 RH	LENGTH	STANDARD 2 PIECE CABLES	SUPER-FLEX 2 PIECE CABLES
			12-1/2 ft. (3.8m)		412PCNSFHD
1/8"x28 BSP	WELD LEAD		25 ft. (7.6m)		425PCNSFHD
#0 X20 DOI	WELD LEAD		LENGTH	WELD LEAD	
			12-1/2 ft. (3.8m)	412CNHD	
			25 ft. (7.6m)	425CNHD	
			LENGTH	ARGON HOSE	ARGON HOSE
			12-1/2 ft. (3.8m)		312AHSF
			25 ft. (7.6m)		325AHSF
	ARGON HOSE	5/8"x18 RH			
			TWECO	SETUP	
1/8"x28 BSP		the second se		STANDARD	SUPER-FLEX
		TWECO DINSE	LENGTH	2 PIECE CABLES	2 PIECE CABLES
			12-1/2 ft. (3.8m)		412PCNSFHDT
			25 ft. (7.6m)		425PCNSFHDT
			LENGTH	WELD LEAD	
			12-1/2 ft. (3.8m)	412CNHDT	
			25 ft. (7.6m)	425CNHDT	
			LENGTH	ARGON HOSE	ARGON HOSE
			12-1/2 ft. (3.8m)		312AHSF
			25 ft. (7.6m)		325AHSF

CKCI50 GAS COOLED




FU3O, FU5O gas cooled



CK20,CK24W,CK25,CKI80,CK200,CKM200, FL230,FL250, MRI40 water cooled

STANDARD POWER CABLE			7/8"x14 LH	LENGTH 12-1/2 ft. (3.8m) 25 ft. (7.6m)	STANDARD POWER CABLE 212PC (45V03) 225PC (45V04)	SUPER-FLEX POWER CABLE 212PCSF (45V03SF) 225PCSF (45V04SF)
SUPER-FLEX POWER CABLE			7/8"x14 LH			
1/4"x28 RH				LENGTH	TRI-FLEX CABLES	3-PIECE ASSEMBLY
1/4 X20 RH		- Annun		12-1/2 ft. (3.8m)	212TF	212SF
STANDARD TRI-FLEX CABLES		5/8"x18 RH		25 ft. (7.6m)	225TF	225SF
POWER CABLE	ARGON HOSE					
1/4"x28 RH				LENGTH	WATER HOSE	WATER HOSE
	WATER HOSE	5/8"x18 LH		12-1/2 ft. (3.8m)	212WH (45V07)	212WHSF (45V07SF)
				25 ft. (7.6m)	225WH (45V08)	225WHSF (45V08SF)
ARGON HOSE	The stands in the	5/8"x18 RH				
		- tunn		LENGTH	ARGON HOSE	ARGON HOSE
WATER HOSE		E (01.40.11)		12-1/2 ft. (3.8m)	212AH (45V09)	212AHSF (45V09SF)
WILLINGE		5/8"x18 LH		25 ft. (7.6m)	225AH (45V10)	225AHSF (45V10SF)

CKI8, CK300 water cooled

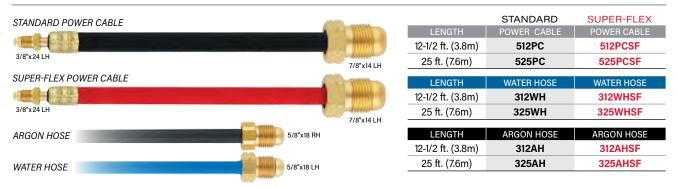


CABLES/ HOSES

CK230, TLI8, TL300 WATER COOLED

				STANDARD	SUPER-FLEX
STANDARD POWER CABLE			LENGTH	POWER CABLE	POWER CABLE
			12-1/2 ft. (3.8m)	2312PC	2312PCSF
3/8"x24 LH		- deline	25 ft. (7.6m)	2325PC	2325PCSF
		7/8"x14 LH			
SUPER-FLEX POWER CABLE		C C MMM	LENGTH	TRI-FLEX CABLES	3-PIECE ASSEMBLY
	and the second		12-1/2 ft. (3.8m)	2312TF	2312SF
3/8"x24 LH		7/8"×14 LH	25 ft. (7.6m)	2325TF	2325SF
STANDARD TRI-FLEX CABLES	ARGON HOSE	8"x18 RH			
		A CONTRACTOR OF	LENGTH	WATER HOSE	WATER HOSE
3/8"x24 LH	WATER HOSE	7/8"x14 LH	12-1/2 ft. (3.8m)	212WH (45V07)	212WHSF (45V07SF)
	5/5	8"x18 LH	25 ft. (7.6m)	225WH (45V08)	225WHSF (45V08SF)
ARGON HOSE		5/8"x18 BH			
And on Hooe			LENGTH	ARGON HOSE	ARGON HOSE
			12-1/2 ft. (3.8m)	212AH (45V09)	212AHSF (45V09SF)
WATER HOSE		5/8"x18 LH	25 ft. (7.6m)	225AH (45V10)	225AHSF (45V10SF)

CK350,CK5I0, CKI8HD water cooled



CABLES, HOSES

AIRCO TORCH POWER CABLES/HOSES


CKAIO GAS COOLED

1 PIECE STANDARD POWER CABLE		STANDARD	SUPER-FLEX
7/16"x20	LENGTH	1 PIECE CABLE	1 PIECE CABLE
7/16"x20 Female	12-1/2 ft. (3.8m)	A2PC10	A2PC10SF
1 PIECE SUPER-FLEX POWER CABLE	25 ft. (7.6m)	A5PC10	A5PC10SF
Female 7/16*x20			
7/16"x20 Female			

CKAIG GAS COOLED

1 PIECE STANDARD POWER CABLE		_		STANDARD	SUPER-FLEX
		5/8"x18 RH	LENGTH	1 PIECE CABLE	1 PIECE CABLE
Contraction of the second s	_		12-1/2 ft. (3.8m)	412PCHF	412PCSF
5/8"x18 RH		_	25 ft. (7.6m)	425PCHF	425PCSF
1 PIECE SUPER-FLEX POWER CABLE		_			
		5/8"x18 RH	LENGTH	2 PIECE CABLES	2 PIECE CABLES
and and a start of			12-1/2 ft. (3.8m)	412PCN	412PCNSF
5/8"x18 RH			25 ft. (7.6m)	425PCN	425PCNSF
2 PIECE STANDARD POWER CABLE	ARGON HOSE	5/8"x18 RH	LENGTH	WELD LEAD	
			12-1/2 ft. (3.8m)	412CN	
			25 ft. (7.6m)	425CN	
5/8"x18 RH	WELD LEAD				
2 PIECE SUPER-FLEX POWER CABLE	ARGON HOSE	5/8"x18 RH	LENGTH	ARGON HOSE	ARGON HOSE
			12-1/2 ft. (3.8m)	312AH	312AHSF
			25 ft. (7.6m)	325AH	325AHSF
5/8"x18 RH	WELD LEAD	and the second			

CKA2O WATER COOLED



STANDARD	SUPER-FLEX
TRI-FLEX CABLES	
A2TF20	
A5TF20	
POWER CABLE	POWER CABLE
A2PC20	A2PC20SF
A5PC20	A5PC20SF
WATER HOSE	WATER HOSE
212WH	212WHSF
225WH	225WHSF
ARGON HOSE	ARGON HOSE
212AH	212AHSF
225AH	225AHSF
	TRI-FLEX CABLES A2TF20 A5TF20 POWER CABLE A2PC20 A5PC20 WATER HOSE 212WH 225WH ARGON HOSE 212AH

CKA35 water cooled



AIRCO CABLES/


MACHINE POWER CABLES/HOSES

MTIOO GAS COOLED




	STANDARD	SUPER-FLEX
LENGTH	1-PIECE CABLE	1-PIECE CABLE
12-1/2 ft. (3.8m)	M112PC	M112PCSF
25 ft. (7.6m)	M125PC	M125PCSF

MT400 WATER COOLED




MT500 water cooled



	STANDARD	SUPER-FLEX
LENGTH	1-PIECE CABLE	1-PIECE CABLE
12-1/2 ft. (3.8m)	M512PC-1	M512PCSF-1
25 ft. (7.6m)	M525PC-1	M525PCSF-1
LENGTH	WATER HOSE	WATER HOSE
12-1/2 ft. (3.8m)	312WH	312WHSF
25 ft. (7.6m)	325WH	325WHSF
LENGTH	ARGON HOSE	ARGON HOSE
12-1/2 ft. (3.8m)	312AH	312AHSF
25 ft. (7.6m)	325AH	325AHSF

CKM230 WATER COOLED



	STANDARD	SUPER-FLEX
LENGTH	TRI-FLEX CABLES	3-PIECE ASSEMBLY
12-1/2 ft. (3.8m)	2312TF	2312SF
25 ft. (7.6m)	2325TF	2325SF
LENGTH	POWER CABLE	POWER CABLE
12-1/2 ft. (3.8m)	2312PC	2312PCSF
25 ft. (7.6m)	2325PC	2325PCSF
LENGTH	WATER HOSE	WATER HOSE
12-1/2 ft. (3.8m)	212WH	212WHSF
25 ft. (7.6m)	225WH	225WHSF
LENGTH	ARGON HOSE	ARGON HOSE
12-1/2 ft. (3.8m)	212AH	212AHSF
25 ft. (7.6m)	225AH	225AHSF

CKM350 WATER COOLED

STANDARD POWER CABLE	
SUPER-FLEX POWER CABLE	7/8*x14 LH
ARGON HOSE 5/8*x158 I	
WATER HOSE 5/8*x18 LI	1

	STANDARD	SUPER-FLEX
LENGTH	POWER CABLE	POWER CABLE
12-1/2 ft. (3.8m)	512PC	512PCSF
25 ft. (7.6m)	525PC	525PCSF
LENGTH	WATER HOSE	WATER HOSE
12-1/2 ft. (3.8m)	312WH	312WHSF
25 ft. (7.6m)	325WH	325WHSF
LENGTH	ARGON HOSE	ARGON HOSE
12-1/2 ft. (3.8m)	312AH	312AHSF
25 ft. (7.6m)	325AH	325AHSF

Reinforced clear vinyl 1/4" (6.4mm) inside diameter hose can be ordered in multiple lengths from 12-1/2' (3.8m) to 100' (30.5m) with fittings and as a bulk 300' (91.4m) bulk reel without fittings.

REINFORCED GAS HOSE | 1/4" (6.4mm)

FITTINGS	LENGTH*	INSIDE DIAMETER	ORDER#
	12-1/2 ft. (3.8 m)	1/4" (6.4mm)	ARH-12
5/8"-18RH	25 ft. (7.6 m)	1/4" (6.4mm)	ARH-25
MALE	50 ft. (15.2m)	1/4" (6.4mm)	ARH-50
BOTH ENDS	75 ft. (22.9 m)	1/4" (6.4mm)	ARH-75
	100 ft. (30.5 m)	1/4" (6.4mm)	ARH-100
BULK NO FITTINGS	300 ft. (91.4m)	1/4" (6.4mm)	ARH-BULK*



*300' (91.4m) reels only, NO EXCEPTIONS

REGULATORS

Our Regulator/Flowmeter combinations are specially designed for TIG welding applications. Unique design and construction features make these units equally suited for applications from the industrial job site to the laboratory.

191AR-60 | SINGLE


- Regulator/flowmeter combination in one compact unit
- Ideal for applications where dependability is needed
- Regulator is preset at 50PSIG
- Machined brass body and housing cap
- Cover tube contains overpressure protection



196AR-60 | DOUBLE

- Monitors two separate gas flow settings at the same time
- Dual flowmeter allows for purging operations
- Regulator is preset at 50PSIG
- Single-stage construction
- Body machined from class "A" brass







TOLL FREE: (800) 426.0877 | www.CKWORLDWIDE.com

WEDGE COLLET CK EXCLUSIVE

LASTS UP TO 10 TIMES LONGER THAN STANDARD SPLIT COLLETS

- Improves arc starts and arc stability
- Requires less pressure from the backcap, improving thread life on torch head
- Tungsten is in direct contact with collet body creating less resistance heating
- Runs cooler, minimizing down time replacing collets
- Eliminates twisting and deformation of collet
- Fits any standard collet body or gas lens

Precision angled _ end cut gives "wedge" action for firm hold

Slots weaken the collet allowing it to twist, deform or jam



USE ON TORCHES	TUNGSTEN SIZE	ORDER#	USE ON TORCHES	TUNGSTEN SIZE	ORDER#
	.040" (1.0 mm)	2C040GS		.040" (1.0 mm)	3C040GS
CK9, CK20	1/16" (1.6 mm)	2C116GS	CK17,	1/16" (1.6 mm)	3C116GS
(2 Series)	3/32" (2.4mm)	2C332GS	CK18, CK26	3/32" (2.4mm)	3C332GS
()))	1/8" (3.2 mm)	2C418GS	(3 Series)	1/8" (3.2 mm)	3C418GS
				5/32" (4.0 mm)	3C532GS

MAGNETIC TORCH HOLDER

MTH-15 | HOLDER

Keep your torch and consumables safe from drops or falls!

- Attaches vertically or horizontally to fit your needs
- Magnetic base for easy attachment and strong hold
- Protects your torch and consumables

Magnetic base attaches vertically or horizontally to work surfaces IK EXCLUSIV

E-Z DABR[™] EZ DABR | TUNGSTEN HOLDER

The E-Z DABR is your perfect companion in mastering one of TIG welding's most intricate skills—feeding filler wire. Whether you're a beginner eager to learn quickly or a disabled welder seeking a stable hand to feed

your puddle, the E-Z DABR has your back. This tool is equipped with a flexible guide tube that attaches to your gloved finger, offering a hands-on experience to develop the dexterity and control needed for precise filler metal delivery. The kit includes the filler feeder along with tips suitable for 1/16" and 3/32" filler wire sizes. Flexible spring head

PREMIUM PURGE CUPS & TRAILING SHIELDS

When welding with metals such as Titanium, a secondary inert shielding gas application is necessary to protect the cooling weld bead and heat-affected zone. Trailing cups prevent oxidation by shielding the weld from the atmosphere until it has cooled to a safe temperature. 12-1/2 foot (3.8m) argon hose included with each item.



STANDARD TRAILING SHIELDS

- Clips onto standard or jumbo gas lens cups
- Uses a modified jumbo gas lens as trailing shield
- Can be repositioned for different weld angles
- Includes 25 foot (7.62m) Argon hose





3"– 5" (7.6 –12.7*cm*) Diameter Pipe ORDER # **TC-3R**

TRAILING SHIELDS

	-	
USE ON TORCHES	CUP SIZE	ORDER#
CK9, CK20	Standard	TS200
CK17, CK18, CK26	Standard	TS300
CK9, CK17, CK18, CK20, CK26	Large Diameter	TS300LD

TUNGSTEN ELECTRODE GRINDER

The Turbo-Sharp[®] X enclosed electrode grinder minimizes dust exposure to both the user and the environment while delivering consistent tip geometry.

- Standard head for diameters: .040" (1.0mm) 1/16" (1.6mm) 3/32" (2.4mm) 1/8" (3.2mm)
- Angles adjustable from 20° 60°
- Eliminate grinding wheel contamination

SPECIAL FEATURES:

- Multi-functional cover
 Through a slot in the cover one can flatten the electrode to prepare a truncated cone.
- Setting the angle Angles adjustable from 20°- 60°
- Grinding disc Both sides coated with diamondpowder, giving double wheel life.
- Unbelievable result TURBO-SHARP[®] X allows exact repetition of longitudinal grinding.
- Ergonomic TURBO-SHARP' X is optimal with respect to weight and handling.

SPECIFICATIONS

VOLTAGE	120V AC		
SINGLE PHASE	60 Hz		
POWER	710 W		
AMPS	6.45		
NO LOAD SPEED	34,000 RPM		
WFIGHT	4.1 pounds		
WEIGHT	1,860 grams		
SHIP WEIGHT	10.1 pounds		
	4,581 grams		
WARRANTY	2 years		
0001/ 11/1 / / /			

230V available, contact us for more information

IURBO-SHARP[®]X



Both sides coated with diamond-powder

TURBO-SHARP[®] X can be equipped with an optional grinder head (TS3-HR).

Using the red head, you can grind electrodes of diameter: 1/8" (3.2mm), 5/32" (4.0mm), 3/16" (4.8mm) and 1/4" (6.4mm)



Turbo-Sharp^{*} X is a registered trademark of JAS.

CONSISTENT RESULTS: Stepless grinding angles 20°- 60°

SHORT TUNGSTEN KIT FOR USE WITH TS3-HR GRINDER HEAD ONLY HOLDS SHORTER LENGTH TUNGSTEN

Grind tungstens as short as 3/4" (1.9cm)



INCLUDES: .040" (1.0mm), 1/16" (1.6mm) and 3/32" (2.4mm) collets

TURBO-SHARP X ORDERING INFO

DESCRIPTION	ORDER #
120 V GRINDER (Includes TS3-HB)	TS10
230 V GRINDER (Includes TS3-HB)	TS10-230
REPLACEMENT WHEEL	TS3-W
GRINDER HEAD .040"-1/8" (1.0mm - 3.2mm)	TS3-HB
GRINDER HEAD 1/8" (3.2mm), 5/32" (4.0mm), 3/16" (4.8mm), 1/4" (6.4mm)	TS3-HR
SHORT TUNGSTEN KIT (TS3-HR required)	TS3-STK

TUNGSTEN ELECTRODES

2% THORIATED (RED) EWTh-2/WT20

Principal Oxide: 1.7-2.2% Thorium Oxide

Radioactive. Best for use in Direct Current (D/C) applications using transformer based constant current power sources. Best for use on non corroding steels, titanium alloys, nickel alloys, copper alloys. Good D/C arc starts and stability, medium erosion rate, medium amperage range, medium tendency to spit.

0.8% ZIRCONIATED (WHITE) EWZr-8/WZ8

Principal Oxide: 0.7-0.9% Zirconium Oxide

Non-Radioactive. Best for use in Alternating Current (A/C) for aluminum alloys and magnesium alloys using inverter or transformer based constant current power sources. Balls well, handles higher amperage than pure tungsten with less pitting, better arc starts and arc stability than pure tungsten.

1.5% LANTHANATED (GOLD) EWLa-1.5/WL15

Principal Oxide: 1.3-1.7% Lanthanum Oxide

Non-Radioactive. Best for use in Direct Current (D/C) as an alternative to 2% Thoriated using inverter or transformer based constant current power sources. Best for non corroding steels, titanium alloys, nickel alloys, copper alloys. Best D/C arc starts and stability, low erosion rate, wide amperage range, no spitting.

2% CERIATED (GRAY) FORMERLY ORANGE EWCe-2/WC20

Principal Oxide: 1.8-2.2% Cerium Oxide

Non-Radioactive. Best for use in Alternating Current (A/C) or Direct Current (D/C) applications using inverter or transformer based constant current power sources. Good for low-alloyed steels, non corroding steels, aluminum alloys, magnesium alloys, titanium alloys, nickel alloys, copper alloys. Good ignition and re-ignition properties, long service life, excellent arc stability. Low erosion rate, best at low amperage range, no spitting, good D/C arc starts and stability.

PURE (GREEN) EWP/WP

Principal Oxide: None

NON-RADIOACTIVE. Good for use in Alternating Current (A/C) for aluminum alloys and magnesium alloys in low to medium amperage applications using transformer based constant current power sources only. Balls easy, tends to spit at higher amperages. Used for non-critical welds only.

2% LANTHANATED (BLUE) EWLa-2/WL20

Principal Oxide: 1.8-2.2% Lanthanum Oxide

Non-Radioactive. Best general purpose electrode for both Alternating Current (A/C) or Direct Current (D/C) using inverter or transformer based constant current power sources. Good for low-alloyed steels, non corroding steels, aluminum alloys, magnesium alloys, titanium alloys, nickel alloys, copper alloys. Good arc starts and stability, medium to high amperage range, low erosion rate.

LaYZr^{^{*}} (CHARTREUSE) EWG

Principal Oxides: 1.5% Lanthanum, 0.8% Yttrium Oxides, 0.8% Zirconium

Non-Radioactive. Best for automated or robotic applications in Alternating Current (A/C) or Direct Current (D/C) due to low voltage tolerance (changes in tip to work piece distance) using inverter or transformer based constant current power sources. Good for low-alloyed steels, non corroding steels, aluminum alloys, magnesium alloys, titanium alloys, nickel alloys, copper alloys. Very stable tip geometry, runs cooler than 2% Thoriated with longer life, low to medium amperage range. Very best low amperage starts.

Color Code and Alloying Elements for Various Tungsten Electrode Alloys

Designation		Chemical Composition Impurities		
ISO 6848	AWS A5.12	OXIDE ADDITIVE	TUNGSTEN	TIP COLOR
WT20	EWTh-2	ThO ₂ : 1.70–2.20%	≥97.30%	Red 🔴
WP	EWP	~~~~~	≥99.95%	Green
WL15	EWLa-1.5	LaO ₂ : 1.30 –1.70%	≥97.80%	Gold
WC20	EWCe-2	CeO ₂ : 1.80 – 2.20%	≥97.30%	Gray
WL20	EWLa-2	La ₂ O ₃ : 1.80-2.20%	≥97.30%	Blue
WZ8	EWZr-8	ZrO ₂ : 0.70-0.90%	≥98.60%	White
LaYZr	EWG	La ₂ O ₃ : 1.3–1.7%; ZrO ₂ : 0.06–0.10%; Y ₂ O ₃ : 0.6–1.0%	≥98.34%	Chartreuse

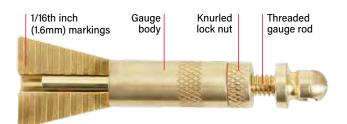
TUNGSTEN RETAIL PACKS

Oxides used are primarily zirconium, thorium, lanthanum or cerium. Additions are usually 1% – 4%. These oxides greatly improve arc initiation, especially when direct current (DC) welding is employed. Thorium oxide (thoria) has been used for many years, having been found effective in terms of long life and thermal efficiency. Zirconium oxide (zirconia) has been commonly used for alternating (AC) TIG welding, normally for welding aluminum.

ISO 6848	S	IZE	PA	RT #	TIG welding electrodes
COLOR CHART	INCHES	MILLIMETERS	10 PIECE	3 PIECE P.O.P.	🚺 📲 📲 usually contain small
	.020 x 7"	0.5 x 175mm	T0207GT2		🔹 👖 📗 quantities of metallic
2% Thoriated	.040 x 7"	1.0 x 175mm	T0407GT2		oxides, which can offer the
Red	1/16 x 7"	1.6 x 175mm	T1167GT2	T1167GT2-3	following benefits:
AWS A5.12 EWTh-2	3/32 x 7"	2.4 x 175mm	T3327GT2	T3327GT2-3	
ISO 6848 WT20	1/8 x 7"	3.2 x 175mm	T187GT2	T187GT2-3	 Facilitate arc starting
	5/32 x 7"	4.0 x 175mm	T5327GT2		🛛 🔪 🔰 👘 Increase arc stability
	.020 x 7"	0.5 x 175mm	T0207GZ		- Improve current carrying
.8% Zirconiated	.040 x 7"	1.0 x 175mm	T0407GZ		capacity of the electrode
White	1/16 x 7"	1.6 x 175mm	T1167GZ	T1167GZ-3	- Reduce the risk of weld
AWS A5.12 EWZr-8	3/32 x 7"	2.4 x 175mm	T3327GZ	T3327GZ-3	contamination
ISO 6848 WZ8	1/8 x 7"	3.2 x 175mm	T187GZ	T187GZ-3	Increase electrode life
	5/32 x 7"	4.0 x 175mm	T5327GZ		 Increase electrode life
	.020 x 7"	0.5 x 175mm	T0207GL		
1.5% Lanthanated	.040 x 7"	1.0 x 175mm	T0407GL		Layzr-
Gold	1/16 x 7"	1.6 x 175mm	T1167GL	T1167GL-3	2 mms/70mm
AWS A5.12 EWLa-1.5	3/32 x 7"	2.4 x 175mm	T3327GL	T3327GL-3	
ISO 6848 WL15	1/8 x 7"	3.2 x 175mm	T187GL	T187GL-3	
	5/32 x 7"	4.0 x 175mm	T5327GL		
2% Ceriated	.020 x 7"	0.5 x 175mm	T0207GC2		
Gray	.040 x 7"	1.0 x 175mm	T0407GC2		
AWS A5.12 EWCe-2	1/16 x 7"	1.6 x 175mm	T1167GC2	T1167GC2-3	Million of Million
ISO 6848 WC20	3/32 x 7"	2.4 x 175mm	T3327GC2	T3327GC2-3	
(Formerly Orange)	1/8 x 7"	3.2 x 175mm	T187GC2	T187GC2-3	
	5/32 x 7"	4.0 x 175mm	T5327GC2		
Pure	.020 x 7"	0.5 x 175mm	T0207G		
	.040 x 7"	1.0 x 175mm	T0407G		
Green	1/16 x 7"	1.6 x 175mm	T1167G	T1167G-3	
AWS A5.12 EWP	3/32 x 7"	2.4 x 175mm	T3327G	T3327G-3	WORLDWARE SE
ISO 6848 WP	1/8 x 7"	3.2 x 175mm	T187G	T187G-3	THE STANDARD
	5/32 x 7"	4.0 x 175mm	T5327G		Tasang
2% Lanthanated	.020 x 7"	0.5 x 175mm	T0207GL2		-OSZ/GTM
Blue	.040 x 7"	1.0 x 175mm	T0407GL2	T116701 0 0	13327GT2
	1/16 x 7"	1.6 x 175mm	T1167GL2	T1167GL2-3	10 PICES Ground Finish Maska strate Maska strategy
AWS A5.12 EWLa-2	3/32 x 7"	2.4 x 175mm	T3327GL2	T3327GL2-3	Entre City of the
ISO 6848 WL2O	1/8 x 7"	3.2 x 175mm	T187GL2	T187GL2-3	Addatoset i
	5/32 x 7" .020 x 7"	4.0 x 175mm 0.5 x 175mm	T5327GL2 T0207GTM		97 034007345
LaYZr [™]	.020 x 7 .040 x 7"	1.0 x 175mm	T0207GTM T0407GTM		March 200 All Anno 200 March 200 All Anno 200 March 200 All Anno 200 March 200 All Anno 200 March 200 All Anno 200 Al
Chartreuse	.040 x 7 1/16 x 7"	1.6 x 175mm	T1167GTM	T1167GTM-3	
	3/32 x 7"	2.4 x 175mm	T3327GTM	T3327GTM-3	LARGER DIAMETER 3/16" – 1/4"
AWS A5.12 EWG ISO 6848	3/32 x 7 1/8 x 7"	3.2 x 175mm	T187GTM	T187GTM-3	TUNGSTEN 5-PACKS AVAILABLE
130 0848	5/32 x 7"	4.0 x 175mm	T5327GTM	10/01W-5	Call for details.
I	5/52 87		13527GTM		

TUNGSTEN STICK OUT GAUGE

- Loosen knurled lock nut
- Turn threaded gauge rod to adjust gauge depth (markings are in 1/16th inch increments)
- Lock gauge by turning knurled lock nut firmly against the gauge body



STICK-OUT GAUGE

DESCRIPTION	ORDER #	DETAILS
Standard Gauge	TG1	Includes convenient
Small Tunsten Gauge	TG1-24	key ring



SUPER CUPS

THE RIGHT NOZZLE FOR THE TOUGHEST TIG WELDING APPLICATIONS

Super Cups withstand high-amperage and highreflective heat applications while minimizing cracking problems related to thermal shock.

- Lasts longer in high-heat applications than alumina cups
- Reduce downtime
- Reduce replacement part costs
- Reduce thermal conductivity by approximately 40%



Super Cups minimize cracking problems related to thermal shock. Save time and money while reducing thermal conductivity by 40%.

Available to fit all 2 and 3 Series torches.

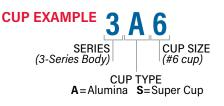


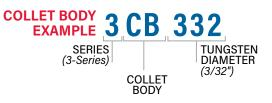
(53N61SSC)

GAS LENS LARGE DIAMETER **3S4** (10N50SC) 3SG4 (54N18SC) 3SG6LD (57N75SC) (10N49SC) 3SG5 (54N17SC) 3SG8LD **3S5** (57N74SC) **3S6** (10N48SC) 3SG6 (54N16SC) **3SG10LD** (53N88SC) **3S7** (10N47SC) **3SG7** (54N15SC) 3SG12LD (53N87SC) **3S8** (10N46SC) **3SG8** (54N14SC) 3S10 (10N45SC) (10N44SC) **3S12**

UNDERSTANDING CK WORLDWIDE PART NUMBERS

Please note this is a general formula that works for most CK part numbers and that there may be products that do not follow these guidelines. If you have any questions, please call our customer service line at 1 (800) 426-0877.





SERIES 3 SUPER CUPS TORCH MODELS 17, 18, 26


2S8

2S10

(13N12SC)

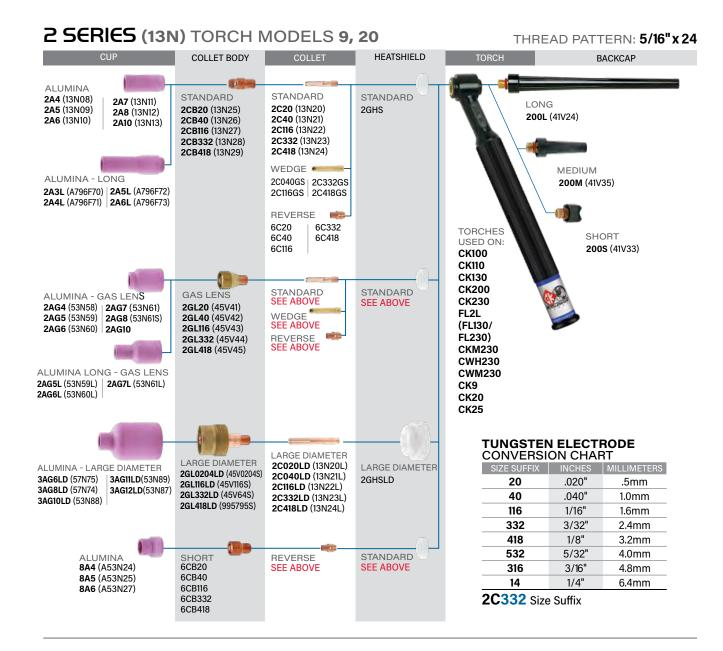
(13N13SC)

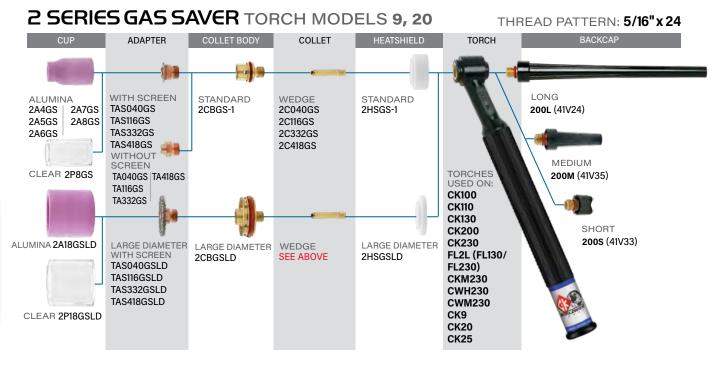
2SG8

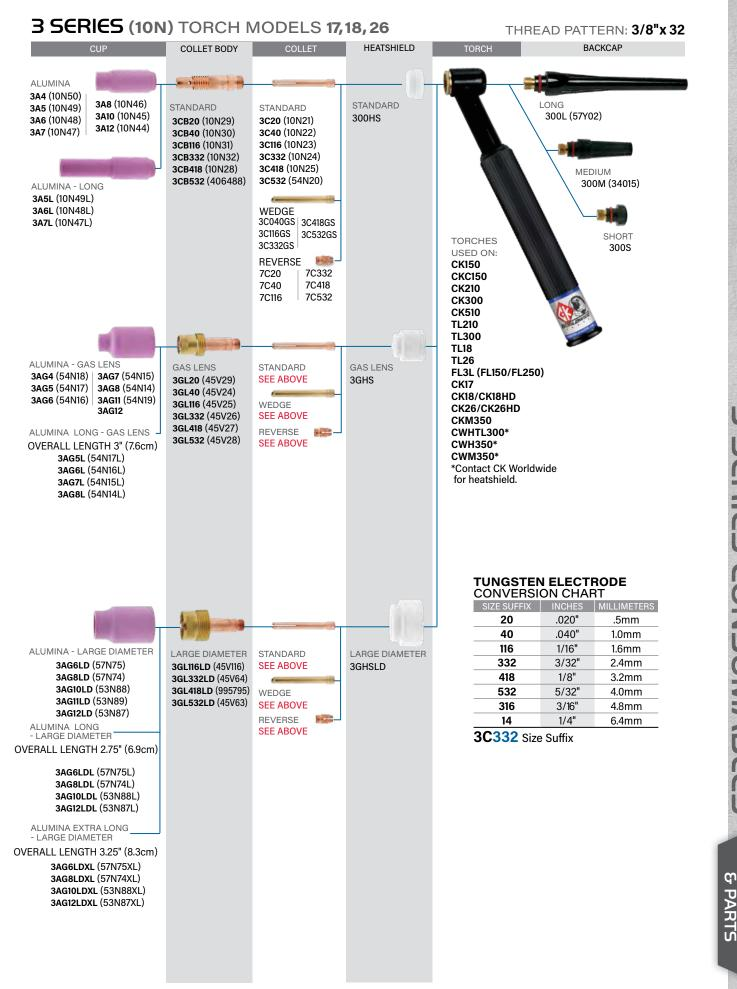


SUPER CUPS

E PARTS

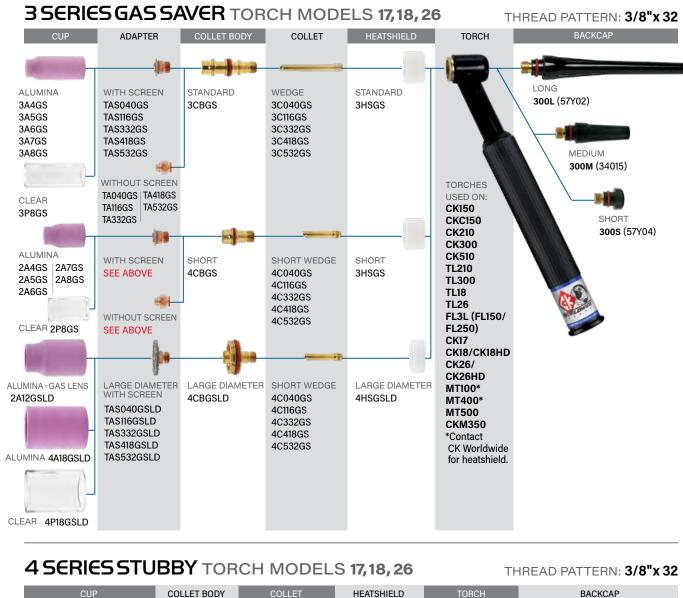


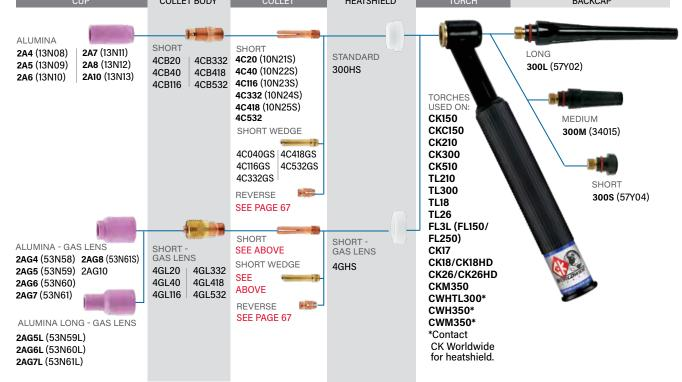


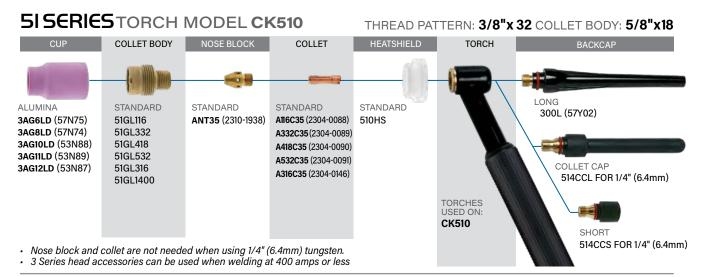


ന

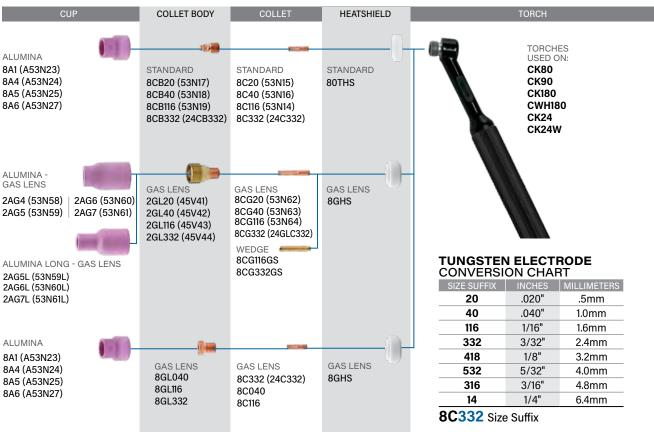
π

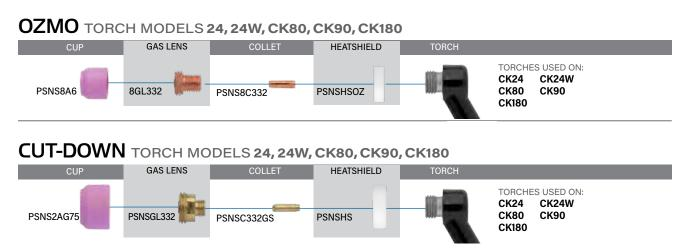






8 SERIES TORCH MODELS 24, 24W





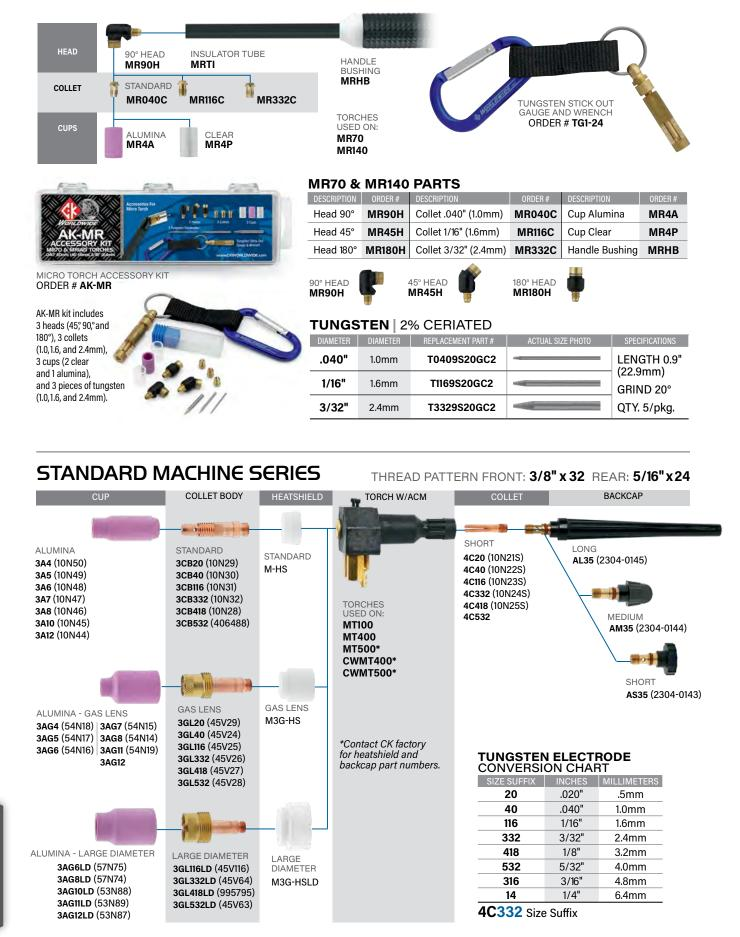
S

ዋ

PARTS

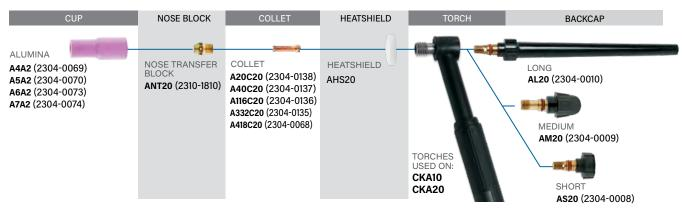
MICRO TORCH PARTS MODELS MR70, MR140

THREAD PATTERN: 10 x 32



AIRCO A2 SERIES MODELS 10, 20

THREAD PATTERN FRONT: 5/16" x 32 REAR: 1/4" x 28



TUNGSTEN ELECTRODE

SIZE SUFFIX	INCHES	MILLIMETERS		
20	.020"	.5mm		
40	.040"	1.0mm		
116	1/16"	1.6mm		
332	3/32"	2.4mm		
418	1/8"	3.2mm		
532	5/32"	4.0mm		
316	3/16"	4.8mm		
14 1/4" 6.4mm				
A332C20 Size Code				

AIRCO A3 SERIES MODELS 16, 35 THREAD PATTERN FRONT: 3/8" x 32 REAR: 5/16" x 24 NOSE BLOCK HEATSHIELD BACKCAP 0.+ ALUMINA NOSE TRANSFER BLOCK COLLET HEATSHIELD A4A3 (2304-0079) LONG A20C35 (2304-0086) AHS35 AL35 (2304-0145) A5A3 (2304-0080) ANT35 (2310-1938) A40C35 (2304-0087) (2310-2014) A6A3 (2304-0081) A116C35 (2304-0088) A8A3 (2304-0082) A332C35 (2304-0089) A10A3 (2304-0083) A418C35 (2304-0090) MEDIUM A532C35 (2304-0091) AM35 (2304-0144) A316C35 (2304-0146) (merer TORCHES SHORT USED ON: AS35 (2304-0143) CKA16 CKA35

TUNGSTEN ELECTRODE CONVERSION CHART

SIZE SUFFIX	INCHES	MILLIMETERS		
20	.020"	.5mm		
40	.040"	1.0mm		
116	1/16"	1.6mm		
332	3/32"	2.4mm		
418	1/8"	3.2mm		
532	5/32"	4.0mm		
316	3/16"	4.8mm		
14	1/4"	6.4mm		
A332C35 Size Code				

ACCESSORI ዋ

MS

PARTS

Pre-packaged kits containing common consumables for our most popular torches.

2 SERIES	ì
TORCHES	
CK9	
CK20	
CK25	
CK100	
CK110	
CK130	Ī
CK200	
CK230	
CKM200	
CKM230	
CKPF130	
CKPF200	
CWH230	
CWM230	
FL130	
FL230	



	ITEM (Quantity 1 Each)	PART #
	Long Backcap	200L (41V24)
_	.040" (1.0mm) Collet	2C40 (13N21)
0	1/16" (1.6mm) Collet	2C116 (13N22)
0	.040" (1.0mm) Collet Body	2CB40 (13N26)
0	1/16" (1.6mm) Collet Body	2CB116 (13N27)
0	#4 (1/4" 6.4mm) Alumina Cup	2A4 (13N08)
0	#5 (5/16" 8.0mm) Alumina Cup	2A5 (13N09)
0	#6 (3/8" 9.6mm) Alumina Cup	2A6 (13N10)
	.040" (1.0mm) x 7" 2% Ceriated Tungsten	T0407GC2
	1/16" (1.6mm) x 7" 2% Ceriated Tungsten	T1167GC2

2 SERIES | ORDER #AK-4



#5		2A5 (13N09
#6	(3/8" 9.6mm) Alumina Cup	2A6 (13N10)
#8	(1/2" 12.8mm) Alumina Cup	2A8 (13N12)
1/16	6" (1.6mm) x 7" 2% Ceriated Tungsten	T1167GC2
3/3	2" (2.4mm) x 7" 2% Ceriated Tungsten	T3327GC2
1/8	" (3 2mm) x 7" 2% Ceriated Tungsten	T187GC2


3 SERIES TORCHES **CK17 CK18/CK18HD** CK26/CK26HD **CK150** CK210 CK30 **CK51** CKC1 CKM2 СКМЗ CWH3 CWHTL CWM3 FL15 FL25 TL18 TL26 TL210 **TL30**



00		
	ITEM (Quantity 1 Each)	PART #
10	Short Backcap	300S (57Y04)
150	.040" (1.0mm) Collet	3C40 (10N22)
210	1/16" (1.6mm) Collet	3C116 (10N23)
350	3/32" (2.4mm) Collet	3C332 (10N24)
350	.040" (1.0mm) Collet Body	3CB40 (10N30)
L300	1/16" (1.6mm) Collet Body	3CB116 (10N31)
350	3/32" (2.4mm) Collet Body	3CB332 (10N32)
50	#4 (1/4" 6.4mm) Alumina Cup	3A4 (10N50)
50 8	#5 (5/16" 8.0mm) Alumina Cup	3A5 (10N49)
8 26	#6 (3/8" 9.6mm) Alumina Cup	3A6 (10N48)
.o 10	.040" (1.0mm) x 7" 2% Ceriated Tungsten	T0407GC2
00	1/16" (1.6mm) x 7" 2% Ceriated Tungsten	T1167GC2
00	3/32" (2.4mm) x 7" 2% Ceriated Tungsten	T3327GC2

3 SERIES | ORDER #AK-3

3/3 1/8"



ITEM (Quantity 1 Each)	PART #
Long Backcap	300L (57Y02)
Short Backcap	300S (57Y04)
1/16" (1.6mm) Collet	3C116 (10N23)
3/32" (2.4mm) Collet	3C332 (10N24)
1/8" (3.2mm) Collet	3C418 (10N25)
1/16" (1.6mm) Collet Body	3CB116 (10N31)
3/32" (2.4mm) Collet Body	3CB332 (10N32)
1/8" (3.2mm) Collet Body	3CB418 (10N28)
#5 (5/16" 8.0mm) Alumina Cup	3A5 (10N49)
#6 (3/8" 9.6mm) Alumina Cup	3A6 (10N48)
#8 (1/2" 12.8mm) Alumina Cup	3A8 (10N46)
1/16" (1.6mm) x 7" 2% Ceriated Tungsten	T1167GC2
3/32" (2.4mm) x 7" 2% Ceriated Tungsten	T3327GC2
1/8" (3.2mm) x 7" 2% Ceriated Tungsten	T187GC2

STUBBY GAS LENS **KITS** 4 Series Consumables for 3 Series Torches

LOW AMPERAGE STUBBY	ORDER #SGL-KIT
	• · · · • • • • • • • • • • • • • • • •



T3327GT2

3/32" (2.4mm) x 7" 2% Thoriated Tungsten

HIGH AMPERAGE STUBBY | ORDER #SGL-KITM




2 SERIES GAS SAVER | ORDER #AK-4GS



2 SERIES TORCHES CK9 CK20 **CK25 CK100** CK110 CK130 CK200 CK230 **CKM200** CKM230 CKPF130 CKPF200 **CWH230** CWM230 FL130 FL230

3 SERIES GAS SAVER | ORDER #AK-3GS



ITEM (Quantity 1 Each)	PART #
Short Backcap	300S (57Y04)
1/16" (1.6mm) Collet	3C116GS
3/32" (2.4mm) Collet	3C332GS
1/8" (3.2mm) Collet	3C418GS
1/16" (1.6mm) Tungsten Adapter	TAS116GS
3/32" (2.4mm) Tungsten Adapter	TAS332GS
1/8" (3.2mm) Tungsten Adapter	TAS418GS
Collet Body	3CBGS
Heatshield	3HSGS
#5 (5/16" 8.0mm) Alumina Cup	3A5GS
#6 (3/8" 9.6mm) Alumina Cup	3A6GS
#8 (1/2" 12.8mm) Clear Cup	3P8GS
1/16" (1.6mm) x 7" 2% Ceriated Tungsten	T1167GC2
3/32" (2.4mm) x 7" 2% Ceriated Tungsten	T3327GC2
1/8" (3.2mm) x 7" 2% Ceriated Tungsten	T187GC2

8 SERIES TORCHES CK80 CK90 CK180 CWH180 CK24 CK24W

8 SERIES | ORDER #AK-5



ITEM (Quantity 1 Each)	PART #
.040" (1.0mm) Collet	8C40 (53N16)
1/16" (1.6mm) Collet	8C116 (53N14)
.040" (1.0mm) Collet Body	8CB40 (53N18)
1/16" (1.6mm) Collet Body	8CB116 (53N19)
#4 (1/4" 6.4mm) Ceramic Cup	8C4 (53N24)
#5 (5/16" 8.0mm) Ceramic Cup	8C5 (53N25)
#6 (3/8" 9.6mm) Ceramic Cup	8C6 (53N27)
.040" (1.0mm) x 7" 2% Ceriated Tungsten	T0407GC2
1/16" (1.6mm) x 7" 2% Ceriated Tungsten	T1167GC2

OZMO KIT | ORDER #KIT-OZMO



	<u> </u>	F3N30C332
3/32" (2.4mm) Gas Lens	2	8GL332
.38" (9.5mm) Alumina Cup	2	PSNS8A6
Heatshield	1	PSNSHSOZ
3/32"(2.4mm) x 0.9" 2% Ceriated Tungsten – 5 Pack	1	T3329S20GC2

USE OZMO ON TORCHES CK24 CK24W CK80 CK90 CK180

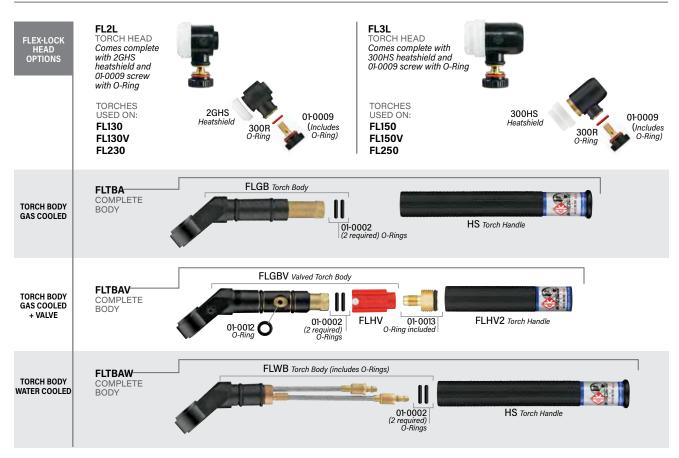
CUT DOWN KIT | ORDER #KIT-CD



USE CUT-DOWN ON TORCHES

CK24 CK24W CK80 CK90 CK180

FLEX-LOC^TORCH REPLACEMENT PARTS



FLEX-LOC 2 SERIES MODELS FL130 & FL230

FL130 & FL130V GAS COOLED 130 AMP

DESCRIPTION	ORDER #	DETAILS
2 Series Flex-Loc Head	FL2L	Complete with 2GHS & 01-0009 screw
Heatshield for FL2L	2GHS	
Screw with O-Ring	01-0009	Includes 300R O-ring
Torch Body	FLGB	Includes two 0-rings (01-0002)
Valved Torch Body	FLGBV	
Torch Handle	HS	For non-valved torch
Valved Torch Handle	FLHV2	For valved torch
Complete Body	FLTBA	Includes body, handle, and O-rings
Complete Valve Body	FLTBAV	Includes body, valve, handle, & O-rings

FL230 | WATER COOLED | 230 AMP

DESCRIPTION	ORDER #	DETAILS
2 Series Flex-Loc Head	FL2L	Complete with 2GHS & 01-0009 screw
Heatshield for FL2L	2GHS	
Screw with O-Ring	01-0009	Includes 300R O-ring
Torch Body	FLWB	Includes two 0-rings (01-0002)
Torch Handle	HS	
Complete Body	FLTBAW	Includes body, handle, and O-rings

FLEX-LOC 3 SERIES MODELS FL150 & FL250 FL150 & FL150V | GAS COOLED | 150 AMP FL250

DESCRIPTION	ORDER #	DETAILS
3 Series Flex-Loc Head	FL3L	Complete with 300HS & 01-0009 screw
Heatshield for FL3L	300HS	
Screw with O-Ring	01-0009	Includes 300R O-ring
Torch Body	FLGB	Includes two 0-rings (01-0002)
Valved Torch Body	FLGBV	
Torch Handle	HS	For non-valved torch
Valved Torch Handle	FLHV2	For valved torch
Complete Body	FLTBA	Includes body, handle, and O-rings
Complete Valve Body	FLTBAV	Includes body, valve, handle, & O-rings

FL250 | WATER COOLED | 250 AMP

DESCRIPTION	ORDER #	DETAILS
3 Series Flex-Loc Head	FL3L	Complete with 300HS & 01-0009 screw
Heatshield for FL3L	300HS	
Screw with O-Ring	01-0009	Includes 300R O-ring
Torch Body	FLWB	Includes two 0-rings (01-0002)
Torch Handle	HS	
Complete Body	FLTBAW	Includes body, handle, and O-rings

TORCH BODIES

STANDA	ARD	VALVED		MASTE	R TIG	VALVE	D
PART #	STYLE	PART #	STYLE	PART #	STYLE	PART #	STYLE
CK9 RG	Rigid	CK9V RG	Valved Rigid	CK130 FX	Flex	CK130V R	G Valved Rigid
CK9 FX	Flex	CK9V FX	Valved Flex	CK130 RG	Rigid	CK130V F	X Valved Flex
СК9Р	Pencil	CK9PV	Valved Pencil	CK200	Rigid	CK150V R	G Valved Rigid
CK17 RG	Rigid	CK17V RG	Valved Rigid	CK200 FX	C Flex	CK200V	Valved Rigid
CK17 FX	Flex	CK17V FX	Valved Flex	CK230	Rigid	CK200V	X Valved Flex
CK17P	Pencil	CK17V RG-T	Thread-On	CK230 FX	Flex	CK230V	Valved Rigid
CK17 RG-T	Thread-On	CK18V	Valved Rigid	CK510	Rigid	CK230V	X Valved Flex
K18	Rigid	CK18V FX	Valved Flex		Contractor/	CK510V	Valved Rigid
CK18 FX	Flex	CK20V	Valved Rigid	CKC150	Stainless Steel Head		Contractor/
CK18P	Pencil	CK20V FX	Valved Flex	01/0		CKC150V	Stainless Steel Head/Valved
K20	Rigid	CK24V RG	Valved Rigid	CKPF200		-	
K20 FX	Flex	CK24V FX	Valved Flex	CKT200-1		TL18V	Valved Rigid
K20P	Pencil	CK24WV	Water Valved	CKT200-3		TL18V FX	
K24 RG	Rigid	CK26V RG	Valved Rigid	TL18	Rigid	TL210V F	
K24 FX	Flex	CK26V FX	Valved Flex	TL18 FX	Flex	TL210V R	- U
K24W	Rigid	CK80V	Valved Rigid	TL210 FX	Flex	TL26V FX	
K25	Pencil Flex	CK90V	Valved Flex	TL210 RG	0	TL26V RC	0
K26 FX	Flex	CK100V	Valved Rigid	TL26 FX	Flex	TL300V	Valved Rigid
K26 RG	Rigid	CK210V FX	Valved Flex	TL26 RG	Rigid	TL300V F	X Valved Flex
CK26P	Pencil	CK210V RG	Valved Rigid	TL300	Rigid		
K80	Rigid	CK300V	Valved Rigid	TL300 FX	Flex	_	
CK90	Flex	CK300V FX	Valved Flex				
K100	Rigid	_				MACHINE	=
KPF130	Pencil Flex						
K150 RG	Rigid					PART #	STYLE
K150 FX	Flex	AIRCO	ŀ	AIRCO VA		CKM150	Machine
K180	Rigid		STYLE	PART #	STVI E	CKM200	Machine
CK210 RG	Rigid		Rigid	CKA10V	Valved Rigid	CKM210	Machine
CK210 FX	Flex		Rigid	CKA16V RG	Valved Rigid	CKM230	Machine
CK300	Rigid		Flex	CKA16V FX	Valved Flex	CKM350	Machine
CK300 FX	Flex		Rigid	CKA20V	Valved Rigid	MT100	Machine
			Rigid	CKA35V	Valved Rigid	MT400	Machine
						MT500C-7	Machine

VALVES	6
PART #	TORCHES USED ON

PARI #	TORCHES USED ON
VKS	CK9, CK20, CK100, CK130, CK200, CK230
νк	CK17, CK18, CK26, CK150, CK210, CK300, CK510, TL18, TL26, TL210, TL300
100VK	CK24, CK24W, CK80, CK90, CK180

SPECIALS

24WHVR CK24WV

150HCVR CKC150V

9HVR

24HVR

24HVF

180HVR

FLHV2

17HT

TORCHES USED ON

CK24V RG / CK80V

CK24V FX / CK90V

Valved Flex-Locs

CK9PV

CK180V

CK17 RG-T

MT500C-7

MT500C-18

Machine

Machine

TORCH HANDLES

STANDARD

PART #	TORCHES USED ON
HS	CK9, CK20, CK24*, CK24W*, CK25, CK80*, CK90*, CK100, CK130, CKPF130, CK180*, CK200, CKPF200, CKT200, Flex-Locs*, MR70, MR140
НМ	CK17, CK150, CKC150, CKM150
H23	CKA10, CKA20, TL18, TL26, TL210, CK230, TL300
HL	CK18, CK18HD, CK26, CK26HD, CK210, CKM210, CK300, CK510
HA	CKA16, CKA35

*For valved options see Specials table at right



H BODIES & HANDLES ACCESSORIES & PARTS

GAS SAVER[®] KITS SAVE UP TO 40% of shield gas consumption

Standard Collet & Collet Body —

Turbulent Gas Flow Pattern — Gas Saver Collet — & Collet Body

EFFE

Columnar Gas – Flow Pattern



©2018/2024 CK Worldwide, Inc. ALL RIGHTS RESERVED. FORM 4500 24-359 5.5K 4/2024 TRADEMARK NOTICES: Gas Saver," Safe-Loc," Flex-Loc,"Super-Flex," Trim-Line", Max-Flo", Fail-Safe," Steady-Grip," and LaYZr" are trademarks of <u>CK Worldwide Inc</u>.

Phone: 1.800.426.0877 Fax: 1.800.327.5038 CK Worldwide, Inc. PO Box 1636, Auburn, WA 98071 USA **WWW.CKWORLDWIDE.com**

CONNECT WITH US ON:





ACCESSORIES & PARTS