

C.1

Charge right through your most challenging projects!



2020 CATALOG

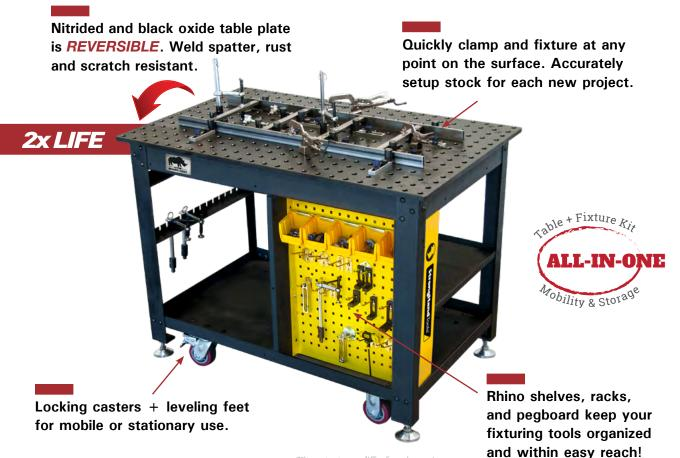
www.Rhino-Cart.com 800.989.5244



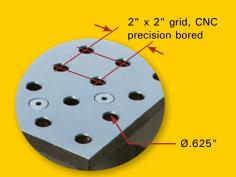


The Rhino Cart[®] Mobile Fixturing Station is a turnkey system for fixturing and clamping in welding and fabrication. Clamp and fixture at any point on the **reversible**, **flat ground**, **nitrided** (heat treated) 48" x 30" tabletop for accuracy in all of your setups.

Be ready to handle any job with the Rhino Cart[®] package, including: the Rhino Cart[®] Welding Table + 66 pc. Fixture Kit.



(Kit content may differ from image.)

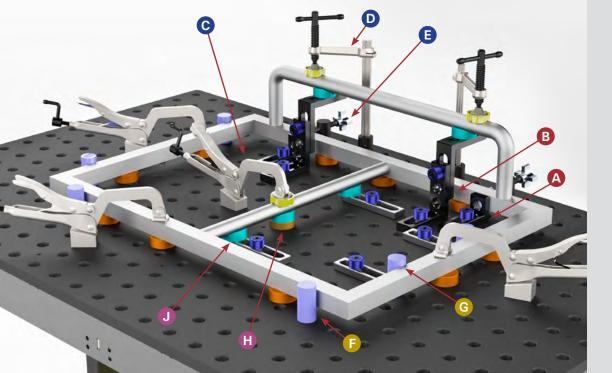


Accurately position parts in CNC precision bored 0.625" dia. holes in 2" x 2" spacing pattern.

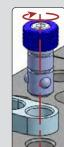
Tabletop Size:	48" x 30"
Tabletop Thickness:	5/8"
Tabletop Flatness:	0.012"/3 feet
Hole Diameter:	0.625"
Grid Pattern:	2" x 2"
Table Height:	36"
Static Loading Capacity:	1,500 lb

Part No.	Description	Gross Weight	
TDQ54830-K1	Rhino Cart + 66 pc. Fixture Kit (TDQ54830 + TDK5100)	515 lb	
TDQ54830-TT	Tabletop Only	271 lb	
TDQ54830-TF	Tabletop w/ Frame	324 lb	

GUIDELINES FOR MODULAR FIXTURING



* Ball Lock Bolts are ESSENTIAL to Modular Fixturing!

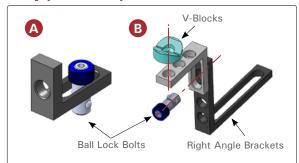


Finger tighten to pre-load, before tightening with hex key.



Three locking steel balls move outward to lock the bolt in position.

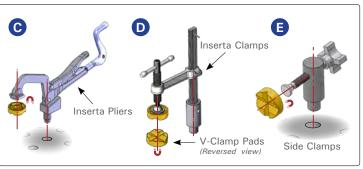
Stop / Locate / Elevate



Stop and locate parts.

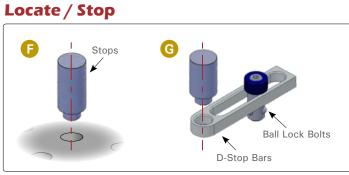
Stack Right Angle Brackets to elevate and hold round parts.

Clamp



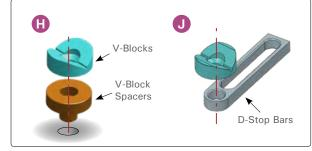
Quick hold-down clamping of flat, square, angled or round parts.

Hold, stop, or locate parts using horizontal clamping force.



Stop, locate, and position parts.

Support Round Stock



Elevate and hold round parts.



RHINO CART[®] PACKAGE - Mobile welding table + 66 pc. fixturing kit.





OPTIONAL EXTRA KITS

Increase your clamping and fixturing capabilities, and be ready to handle new projects with these Rhino Cart[®] Fixturing Kits. See the full selection of BuildPro[®] products at: www.StrongHandTools.com.









PLASMA CUTTING TRAY


The Plasma Cutting Tray supports 100 lb, on a 18" x 28" cutting surface with 14 reversible / replaceable steel slats. Generous 1.8" width between cutting slats provides ample space for hold-down clamping. Slats remain secured in place when tray is folded.

Cut, clamp and fixture on one convenient mobile work station at the ideal, uniform working height.





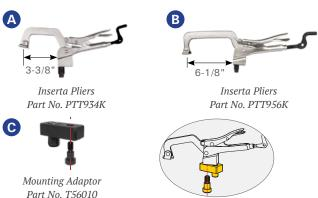
Part No.	Cutting Area	Holding Capacity	Weight
TPL3021	18" x 28"	100 lb	33 lb
TPLK3021	14 Reversible / Replaceable Slats		10 lb



Insert the Inserta Pliers into the 5/8" holes on the Rhino Cart[®] Tabletop.

We recommending using BuildPro[®] Inserta Pliers, to clamp down workpieces on the tray.

* See product details at: www.StrongHandTools.com.



MODULAR BUILDPRO® TUBE & PIPE NOTCHER

Notch tubes and pipes at the accurate angle and length.

The 1st notch in a tube or pipe is easily completed with a drill press. The BuildPro[®] Tube & Pipe Notcher makes alignment, off-set and length control of the 2nd notch easy to complete accurately. Notch 1"-2-1/2" OD pipes or square tubes at any angle, or off-set.

Part No.	Description	Weight
ATN100	1 pc. BuildPro® Tube & Pipe Notcher 2 pcs. Aluminum V-Blocks for tube locating 1 pc. Clamp with Magnetic V-Pad	20 lb
ATNA20	Adaptor for min cutter size: Ø3/4"	0.2 lb



Al. V-Blocks protect workpiece surface.

U.S. PAT. PENDING

Accepts hole saw thread sizes: 1/2"-20, 5/8"-18.

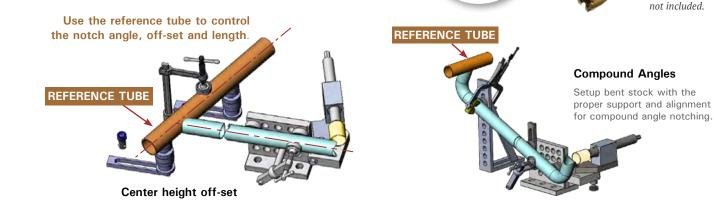
Annular cutter

Fully adjustable clamp

Setup Clamps and V-Blocks as needed for each unique notching application.

NEW

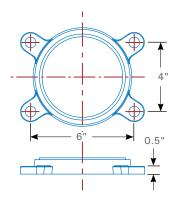
The Adaptor Part No. ATNA20 (sold separately) is compatible with: the annular cutter with 3/4" mounting, minimum cutter size: Ø3/4".



FORGED VISE

This forged steel 4" Bench Vise features a 360° swivel base, large machined anvil surface, powder coated finish. Made of 90,000 PSI tensile strength forged steel. Swivel base is patterned to bolt directly to table.





Handle Jaw Width Jaw Clamping Max Part No. Weight Length Ca Force Dia Torque TXV5-4 4" 5" 0.5" ~ 2" 2.9" 5,000 lb 0.435" 7.125" 118 ft/lb 22 lb



The Rhino Cart[®] Tabletop is COMPATIBLE WITH all BuildPro[®] Clamps, Components, and Modular Fixturing Kits.

[The exceptions are: Sliding Channel Clamps and Sliding Channel Bases]



Increase your fixturing options and capabilities by using the BuildPro[®] Fixturing Elements.



Contact Us:

800.989.5244 www.stronghandtools.com sales@stronghandtools.com Santa Fe Springs, CA 90670 U.S.A.

 $^{\odot}$ 2019-2020 Strong Hand Tools. All Rights Reserved.

* All product, product specifications and data are subject to change without notice to improve reliability, function, design or otherwise. Please check online for updated information and details. Strong Hand Tools is not responsible for typographical or printers' errors.

