# **Application Guide**

**Nail Foil: Nail Foil** is applied by transferring the foil color from the foil backing to the nail on a tacky nail surface. Begin by applying one coat of **Kami Nail Foil Adhesive** to the nail, either by covering a broad area or by drawing a design on the nail wherever you want the foil transfer. Let the adhesive set for approximately one minute or until tacky. Apply the



Foil to the nail, gently pressing in place with Marbleizing Tool, orangewood stick or finger. Carefully lift off backing, then seal design with Sealer/Bonder. Note: Kami Nail Foil will transfer to a tacky nail surface. If the nail surface is tacky from the application of a product, it may not be necessary to use Kami Nail Foil Adhesive.





# Kami Nail Art USA 2021

Your NAIL ART Source



Kami Nail Art, a division of Innovative Beauty Concepts, Inc. USA

Phone: 843.492.6878 / 800.344.3299 Email: InnovativeBeautyConcepts@outlook.com

# Table of Contents

Art Brushes and Tools	3
Storage Containers	3
Art Sealer/Bonder	3
Foil Adhesive	3
Nail Art Foils	4
Swarovski Crystals	5 - 6
Striping Tapes	7 - 8
Metallic Pearls & Leaves	9
Stick-On Decals	110
Application Guides	11 -

Kami Nail Art offers the most extensive line of made in the USA professional nail art with dazzling products including glitter, foil, confetti, striping tape, decals, brushes and so much more....plus Swarovski Crystals!

12



# **Application Guide**

**Crystal Rhinestones, Metallic Pearls & Leaves, and Confetti:** Apply one coat of **Kami Nail Art Sealer/Bonder** to nail. Using a wet orangewood stick or **Marbleizing Tool**, lift stones and place them onto a tacky sealer. When design is complete, apply one or two coats of **Sealer/Bonder** to secure in place. An additional coat of **Sealer/Bonder** may be applied every two to three days to keep design secure.

**Striping Tape:** All **Tapes** have a sticky back but are best applied on top of a tacky coat of **Sealer/Bonder**. Cut **Tape** to size, apply to nail. Cut 1/16" short of the free nail. Many interesting designs may be created by running parallel or crisscrossing **Tapes**. Deal finished design with **Sealer/Bonder**.

**Striping Brush:** When using the **Striping Brush**, let the tip of the brush do the work. Pulling the brush through the polish or paint several times allows it to hold more when you desire thicker stripes. Stripes may be added vertically, horizontally or diagonally. Multiple striping adds many more interesting possibilities.

**Marbleizing:** Polish nail with base color and allow to dry. Apply on or two drops of two or three colors, using the **Marbleizing Tool** to swirl the colors together into a marble-like effect. Seal with **Sealer/Bonder**.


**Drag Art:** Apply one, two, or three lines of polish or paint in different colors onto the nail. Using the full length of a clean, dry **Kami Striping Brush** and starting at the edge of the wet line of polish or paint, drag several lines of one color through the other colors or onto the dry nail.

**tick-on Decals:** As the name implies, **Stick-on Decals** have a sticky back; however, for the best results apply them onto a tacky coat of **Sealer/Bonder**. Seal the finished design with **Sealer/Bonder**. Cut **Decals** into smaller pieces and use to create new designs.



# Stick-On Decals (USA)

KJI05 HALLOWEEN #I KJI05B HALLOWEEN #2 KJI06 CHRISTMAS KJI07 VALENTINE'S DAY KJI08 NEW YEAR'S EVE KJI09 ST. PATRICK'S DAY KJI10 USA KJI 36 FLORAL BOUQUET KJI 59 VIVA LAS VEGAS KJ500 HOLIDAY ASSORTMENT







Awareness Ribbon Decal Kit (USA) I 38 Pre-Adhesive Decals KKT501 Pink Ribbon Kit KKT502 Purple Ribbon Kit

**Open Stock** KJ501 Pink Ribbon KJ502 Purple Ribbon

## To Order Call: 800.344.3299



Acrylic Storage Jars -I 1/8" Diameter

KOR501 Clear Acrylic Jars - Empty KOR521 Clear Acrylic Jars - Empty -12 Pack



# Foil Adhesive & Art Sealer (USA)

KFA626 Foil Adhesive .5 oz.

KSB621 Sealer/Bonder .5 oz.

#### **Open Stock Brushes (USA) & Tools**


Kolinsky & Red Sable Bristles Brass Ferrules

Acetone-Resistant Handles

KBR633 Kolinsky Mini Detail KBR634 Kolinsky Mini-Striper KBR638 Red Sable Angled Detail 5/0 KBR639 Red Sable Glitter Dust KBR640 Fan Brush KAC700 Art Tweezers - 6" Stainless Steel KAC705 Marbleizing (Dotting) Tool – Dual Tip



# Nail Art Foils—Open Stock—1/2" x 10 Ft Roll (USA)



#### To Order Call: 800.344.3299



## **Metallic Pearls & Leaves**

#### KKT390 Pearls & Leaves Kit

5 Packs Gold Pearls - 40 ct /pack; 5 Packs Silver Pearls - 40 ct/pack; 1 Pack Gold Leaves -40 ct/pack; 1 Pack Silver Leaves - 40 ct/pack

#### Open Stock

Gold Pearls - Size KG2, KG3, KG4, KG5, KG8 Silver Pearls - Size KA2, KA3, KA4, KA5, KA8 Gold Leaves - KG10


Silver Leaves - KA10 Silver Leaves - KA10

S pack - 20 Ct E pack - 40 Ct P pack - 160 Ct X pack- 1440 Ct



#### Striping Tapes - Assorted Colors & Glitter (USA)

<b>Colors &amp; Glitter</b>	1/64" x 100"	1/32" x 100"
GLOSSY BLACK		КТ03
GLOSSY RED	KS04	КТ04
METALLIC LIGHT BLUE	KS05	
METALLIC DARK BLUE	KS06	KT06
GLOSSY BLUE	KS07	KT07
GLOSSY WHITE	KS13	KT13
GLOSSY YELLOW	KS18	
NEON PINK	KS19	KT19
METALLIC GREEN	KS24	KT24
METALLIC RED	KS25	KT25
METALLIC LIGHT PINK	KS26	KT26
METALLIC DARK PINK	KS27	KT27
GOLD GLITTER	KS31	KT31
SILVER GLITTER	KS32	KT32
GREEN GLITTER	KS33	
RED GLITTER	KS34	KT34
METALLIC PURPLE		KT35
BLACK/SILVER STRIPE	KS64	





# SWAROVSKI CRYSTALS

# **Open Stock Crystals—Standard Colors**

Sizes 5, 7, 9, 12, & 16 E pack - 40 Ct P pack - 160 Ct Pack X pack - 1440 Ct Pack



HYACINTH SIAM **FUCHSIA** LT SIAM SAPPHIRE ROSE LT ROSE LT SAPPHIRE CRYSTAL JET BLACK AQUAMARINE PERIDOT TOPAZ **BLUE ZIRCON** LT TOPAZ **BLACK DIAMOND EMERALD** CAPRI BLUE **JONQUIL** ASST COLORS AMETHYST LT AMETHYST


# Open Stock Crystals—Aurora (AB) Colors

* Crystal AB in Size 5, 7	, * CRYSTAL AB	SMOKED TOPAZ AB
9, 12, & 16	ROSE AB	EMERALD AB
	TOPAZ AB	AMETHYST AB
All other AB Colors in	JET AB	AQUAMARINE AB
Sizes 5 only	SAPPHIRE AB	SIAM AB
	BLACK DIAMON	ID AB
E pack - 30 Ct	LT SIAM AB	HYACINTH AB
P pack - 120 Ct Pack X pack - 1440 Ct Pack	WHITE OPAL AE	3
	WATERMELON	AB
	ASST COLORS -	AB

Page 8

Page 5

# SWAROVSKI Crystal Color & Size Chart



### To Order Call: 800.344.3299



# Striping Tapes (USA)

KKT150 Metallic Striping Tape Kit

Silver and Gold : 8 rolls/Kit in 100" X assorted widths

## **Open Stock - Metallic Gold & Silver (USA)**

	KM51	GOLD, 1/64" X 100"
	KM52	SILVER, 1/64" X 100"
100	KM12	SILVER, 1/64 "X 648"
**	KM61	GOLD, 1/32" X 100"
*	KM62	SILVER, 1/32" X 100"
	KM22	SILVER, 1/32" X 648"
	KS21	GOLD AURORA, 1/64" X 100"
	KS22	SILVER AURORA, 1/64" X 100"
***	KT21	GOLD AURORA, 1/32" X 100"
	KM71	GOLD, 1/16" X 100"
	KM31	GOLD, 1/16" X 648"
T		
	1/64" WI	
	1/32" W	ІРТН
	1/16" W	

Page 6