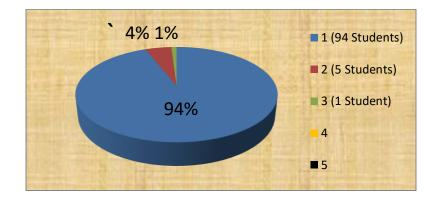


## SHRI SAIBABA GRAMIN VIKAS SANSTHA, GADCHIROLI'S FULE-AMBEDKAR COLLEGE OF SOCIAL WORK, GADCHIROLI ANNUAL QUALITY ASSURANCE REPORT. 2.7.1 STUDENTS SATISFACTION SURVEY ACADEMIC YEAR - 2018-19

There are five responses from 1 to 5 for each question.. Students Satisfaction Survey is taken from **100 (One hundred)** students.

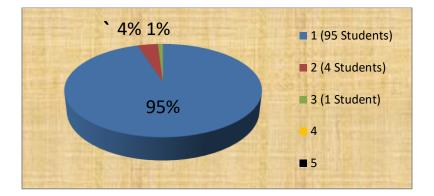
1. How much of the syllabus was covered in the class?

**1 – 85 to 100% 2 – 70 to 84% 3 – 55 to 69% 4 – 30 to 54% 5 –Below 30%** 

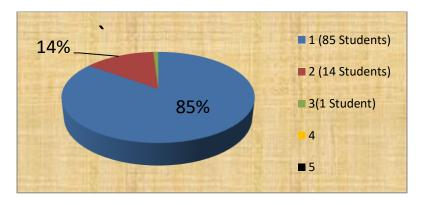


2. How well did the teachers prepare for the classes?

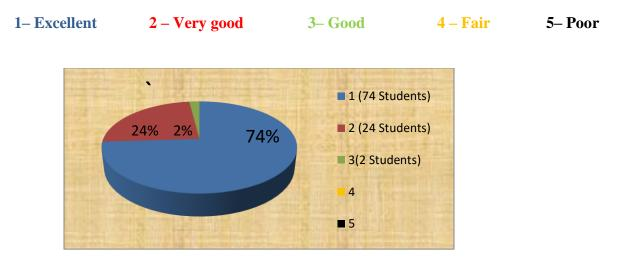
1–Thoroughly 2 – Satisfactorily 3 – Poorly 4 – Indifferently 5 – Won't teach at all



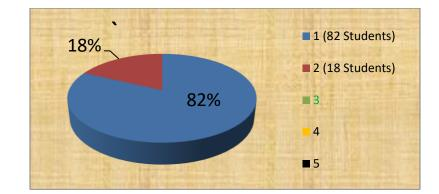
- 3. How well were the teachers able to communicate?
- 1 Always effective 2– Sometimes effective 3 Just satisfactorily
- 4– Generally ineffective 5– Very poor communication



4. The teacher's approach to teaching can best be described as

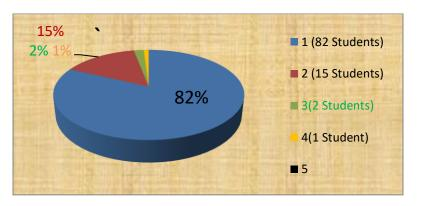


**5.** Fairness of the internal evaluation process by the teachers.

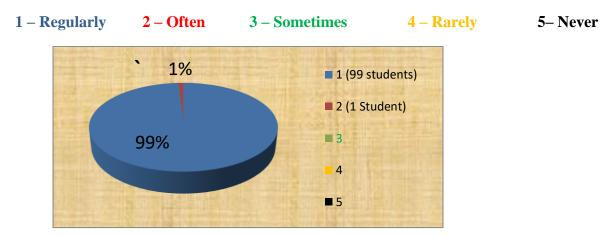


## 1 – Always fair 2 – Usually fair 3 – Sometimes unfair 4 – Usually unfair 5– Unfair

- 6 Was your performance in assignments discussed with you?
- 1 Every time 2 Usually 3 Occasionally/Sometimes 4 Rarely 5– Never

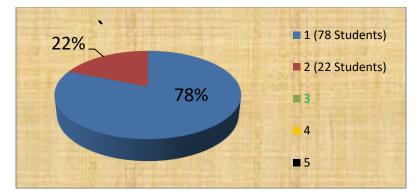


7. The institute takes active interest in promoting internship, student exchange, field visit opportunities for students.

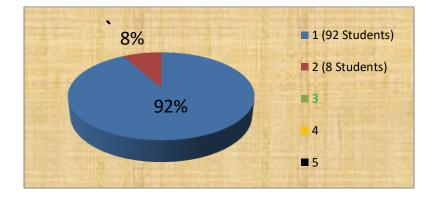


8. The teaching and mentoring process in your institution facilitates you in cognitive, social and emotional growth.

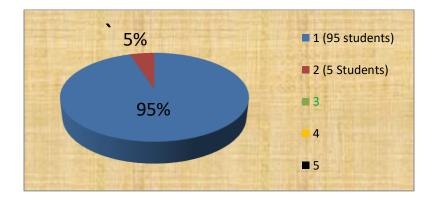
## 1– Significantly 2 – Very well 3 – Moderately 4 – Marginally 5– Not at all



- 9. The institution provides multiple opportunities to learn and grow.
  - 1 Strongly agree 2 Agree 3 Neutral 4 Disagree 5– Strongly disagree



- 10. Teachers inform you about your expected competencies, course outcomes and programme outcomes.
  - 1– Every time 2– Usually 3– Occasionally/Sometimes 4 Rarely 5– Never



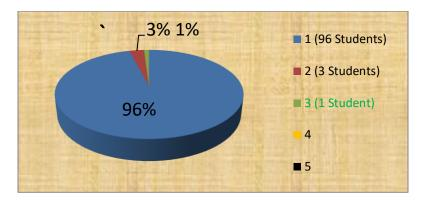
11. Your mentor does a necessary follow-up with an assigned task to you.

1 – Every time 2– Usually 3 – Occasionally/Sometimes 4 – Rarely

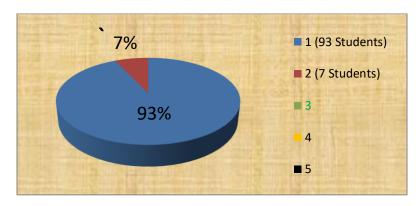
## 5 – I don't have a mentor

1 – Fully

2-Reasonably



12. The teachers illustrate the concepts through examples and applications.



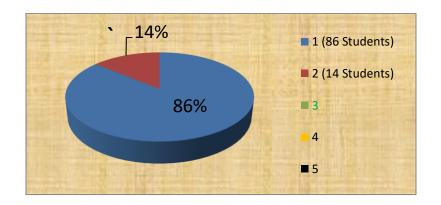
1 – Every time 2– Usually 3 – Occasionally/Sometimes 4– Rarely 5 – Never

13. The teachers identify your strengths and encourage you with providing right level of challenges.

4 – Slightly

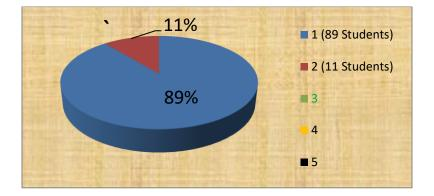
5– Unable to

3 – Partially

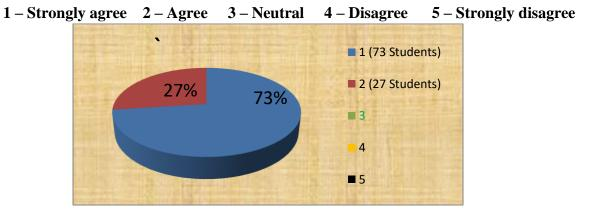


14. Teachers are able to identify your weaknesses and help you to overcome them.

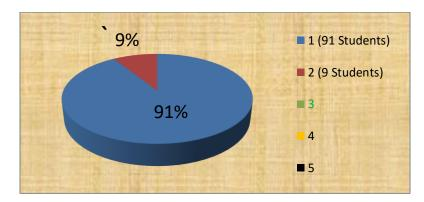
1– Every time 2– Usually 3 – Occasionally/Sometimes 4 – Rarely 5 – Never



15. The institution makes effort to engage students in the monitoring, review and continuous quality improvement of the teaching learning process.



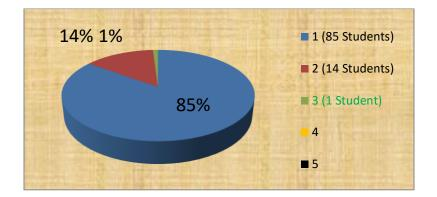
16. The institute/ teachers use student centric methods, such as experiential learning, participative learning and problem solving methodologies for enhancing learning experiences.



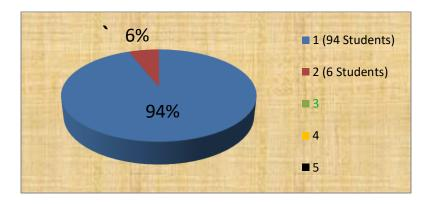
1– To a great extent 2 – Moderate 3 – Some what 4 – Very little 5 – Not at all

17. Teachers encourage you to participate in extracurricular activities.

1 – Strongly agree 2 – Agree 3 – Neutral 4 – Disagree 5 – Strongly disagree

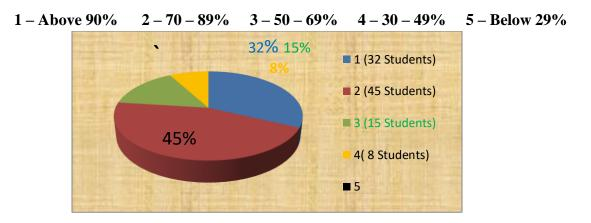


**18.** Efforts are made by the institute/ teachers to inculcate soft skills, life skills and employability skills to make you ready for the world of work.



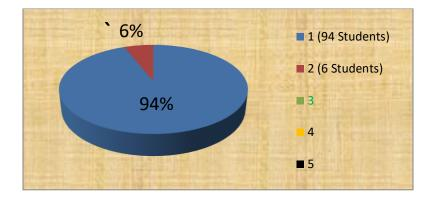
1 – To a great extent 2– Moderate 3 – Some what 4 – Very little 5– Not at all

**19.** What percentage of teachers use ICT tools such as LCD projector, Multimedia, etc. while teaching.



20. The overall quality of teaching-learning process in your institute is very good.

1 – Strongly agree 2 – Agree 3 – Neutral 4 – Disagree 5 – Strongly disagree



Vinod M. Kukade Coordinator, Internal Quality Assurance Cell Fule-Ambedkar College of Social Work, Gadchiroli

Grance

Principal Chairperson Internal Quality Assurance Cell Fule-Ambedkar College of Social Work, Gadchiroli