







# a breath of fresh air

More aesthetic, more elegant, more functional, Mallia™ Senses enables you to fully express your creativity and style.

Symbol of lightness, thin and sleek, the new Mallia™ Senses range is a breath of fresh air.

Each object is a beautiful whole unto itself.

Mallia<sup>™</sup> Senses, let your desire for elegance soar.

5 A breath of lightness

7 A breath of elegance

11 A breath of simplicity

21 A breath of freedom

34 A perfect match

38 **Products** 

17 A breath of new experience



# a breath of lightness

Absolutely pure, without artifice, the Mallia™ Senses range displays its modernity. Viewed from the front or in profile, its minimalism and lightness capture the eye.







Curved profile Unique slimness

#### Sensual design

The Mallia<sup>™</sup> Senses switch is covered with an integrated rocker. A slight caress on the curve controls the lighting.





#### Eye-catching or invisible

The minimalist design of the new Mallia™ Senses range pleases from the first glance. The profile of the switch sketches a light curve, soft to the touch and easy on the eye. The range is distinguished by its flat design and unique slimness.



# a breath of elegance

Unleash your creativity.

Compose an interior that suits you with the Mallia™ Senses palette.

Each element is available in three textures and seven colours.

#### Stand out or blend in, it's up to you

Want to give a touch of sparkle to your interior? Brushed Aluminium or Dark Bronze is a great choice. But what if you prefer a perfect integration? Try Dark Silver or Champagne. Mallia<sup>TM</sup> Senses switches and sockets are the answer. Your home, your choice.

#### Do it your way

Combine different finishes while respecting the harmony of colours. For instance, combine a Brushed Black socket. Do whatever you like.



**Brushed Aluminium** 







Brushed Black

## Seven finishes, stunning possibilities

From timeless colours to iconic metal finishes, the choice is yours.

## The essentials



#### **Matt Black**

Bold and uncompromising, the Matt Black series creates contrast and appeals to the eye. Soft to the touch, its matt finish gives a natural velvet look.



#### Dark Bronzo

The Dark Bronze series shows off its strong character. An ideal choice to embrace the vintage style of a loft or artist's studio.



**Dark Silver** 



Champagne



**Matt White** 

# a breath of elegance

## Real Metal finishes

Modern and timeless, noble and smooth, with a soft brushed finish, the Brushed Metal series is truly the icon of the Mallia™ Senses range.



**Brushed Black**The Brushed Black finish adds a touch of sophistication.



Brushed Aluminium
The Brushed Aluminium finish is incredibly versatile.



# a breath of simplicity

The simplicity you've been waiting for, without compromise. The Mallia™ Senses range is as easy to install as it is to use. You'll have more time to admire the perfection of your work.

#### Easy to install

The Mallia™ Senses range has a robust metal frame and a flush, easy-to-clip wall plate for perfect aesthetics. The advantage: no buckling or misalignment.



Screw terminals opened and ready to wire



Protection in recycled raw material

#### Easy to order

One catalogue number = one complete product, ready to install.

## **Control your lights** with a gentle caress

### A maximum of control in a minimum of space

Up to 4-gang with perfect alignment of rockers





3-gang switch



4-gang switch

# a breath of simplicity

### Easy to adapt

Quickly transform a traditional switch into an indicator or <u>locator switch</u> with the warm white or red LED accessory







Locator switch



Indicator switch

#### **Discreet**

The mechanism is designed to ensure a soft touch and sound.


# Adapt your lighting according to your needs

## Soft touch control Dim and control dimmab

Dim and control dimmable LEDs and CFL, halogen or incandescent lamps with your fingertips. The Mallia $^{\text{TM}}$  Senses universal dimmer enables you to create an intimate interior without having to consider the type of load installed.







Sliding touch dimmer










# a breath of simplicity

### Light turns on and off as you walk by

A motion sensor detects your presence and turns on the light. The light will switch off automatically after a preset time delay.



Sound and light detector



Infra-red movement detector



#### Tamperproof key card switch

A simple and economical solution to efficiently and securely grant access to your guests' rooms experience, using Radio Frequency Identification (RFID) technology. Handy and lightweight for your guests.



# a breath of new experience

Mallia™ Senses, a sense of hospitality. Offer your guests a warm welcome and effortless control of their comfort.

## An easy way to communicate between staff and quest

Room service can announce itself in a friendly manner with the doorbell button.

The customer indicates whether or not they wish to have their room cleaned with the "Do Not Disturb/Make Up Room" switch.



Doorbell push-button



Do Not Distrub / Make Up Room Switch

#### Temperature control

With a simple touch on this touch-sensitive thermostat, your guests can adjust the temperature of their room for perfect comfort.



Room temperature control unit

# Meet all of your clients' expectations for safety and connectivity.



Shaver socket

#### In-room charging station

Sockets with USB Type-A & Type-C charger are popular with guests for charging their smartphone, tablet or any other electronic device without bulky adapters.



1-gang Euro-US standard outlet 16A socket



# a breath of new experience

#### Light the way

Make life easy for your guests with automatically controlled lighting. Add a motion sensor and enable your guests to move safely around their room at night with soft, automatic lighting.



Step light with motion sensor



Step light

The Mallia™ Senses range can be completed by the UX for Upscale Hotels range of touch controls. This guest room management system offers guests a connected experience allowing them to easily control the room temperature, lights, roller shutters and badge-operated lock, and to customise scenarios.





# a breath of freedom

### Your home, simply connected

## Connect your home in no time with Mallia™ Senses with Netatmo

Mallia<sup>™</sup> Senses with Netatmo is the connected range of Mallia<sup>™</sup> Senses. Connecting your home has never been so intuitive with the starter pack. The starter pack includes a connected Zigbee/Wi-Fi Gateway and a connected wireless Home/Away master switch.

Connect the starter pack's Gateway to your home's Wifi network to control your lights, curtains and roller blinds with a single gesture via your mobile or tablet with the Home + Control App.

Easily integrate all the connected products in your installation:

- Connected wired products.
- Connected wireless products are paired by tapping them on the wired products or by using the Home + Control App.



All these products communicate with one another via a Zigbee radio signal emitted by the Gateway.



Mallia™ Senses with Netatmo is part of Legrand's ELIOT program. This program is dedicated to developing sustainable connected solutions that are easy to use and maintain, accessible for everybody and customisable to the users' needs, desires and habits. To enhance the value of any home and make everyday life just that little bit more comfortable and secure.

## Your home obeys your touch

### Upgrade your comfort

With Mallia™ Senses with Netatmo, all your home comforts will obey your touch and voice, whether individually or together.



2-gang connected light switch



1-gang connected curtain / roller blind switch







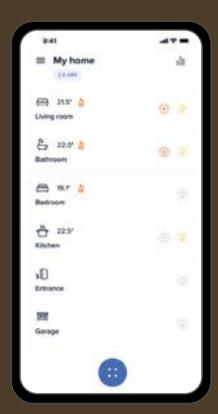
Matt black

#### 3 finishes for each style

Its palette of finishes - Matt White, Matt Black and Dark Silver - adapts to all styles and matches the colours of Mallia $^{TM}$  Senses.

With a touch or a word, simply switch the lights on or off, open or close the roller blinds, activate or deactivate your household appliances.

Once you've tasted this ease, you'll love it.



Home + Control App Control your lighting, roller blinds and appliances remotely from a smartphone or by voice.







# Tell your home what you want


#### Talk to your voice assistant

Control your home with your voice using your favorite assistant, Amazon Alexa, Google Assistant or Apple Siri.

For a gentle wake-up or a muted atmosphere, command your voice assistant to adjust the lighting intensity to 50%.

Ready to go? Simply say three words, "Activate away scene", to turn off all the lights and close all the roller blinds at once.

Your connected installation can also be controlled via a smart display such as Nest Hub or Amazon Echo Show.











### Or use your touch controls

Of course, you can always use your switches to control lights and other devices.



Mallia™ Senses with Netatmo **freedom**\_Page 21

# Your home knows your habits

#### Control it with one touch...

With Mallia<sup>™</sup> Senses with Netatmo, it's quicker and simpler to leave your home and come back. The **"Away"** command switches off all the lights and closes all the roller blinds or the curtains at once. When you return, activate the "Home" command with one touch to switch on your connected lights in the entrance hall and living room.

Put your home to sleep and wake it up with the same simplicity. From your bed, activate the "Sleep" scenario to switch off the lights and close the roller blinds. When you wake up, activate the "Wake up" scenario to open the roller blinds and turn on your coffee machine.

Or simply customize your own scenarios with the wireless "4 scenes" switch. Each personalized scenario lets you control several devices at once at a certain time of the day.



Connected wireless Home/Away master switch



Connected wireless Wake up/ Sleep switch

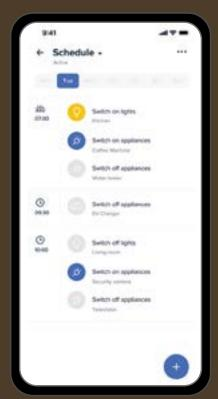


Connected wireless 4 scenes switch

## ... and schedule automatic actions

Schedule repeating actions to run automatically every day or every week, with the Home + Control App.

For example, program the opening of the roller blinds at a fixed time every weekday. Leave weekends in manual mode. Or automate your outdoor lighting to greet you when you return home from work. Once and for all.





Weekly schedule



# Mallia™ Senses Netatmo

# Control your home, wherever you are

#### Manage your home with your smartphone


Legrand's Home + Control App is free and available on the App Store and Google Play, for mobile and tablet.

#### Stay in control when you're away

In your absence, give access to your connected home to your family or friends via the Home + Control app.

The app also allows you to simulate your presence when you're away by controlling your connected devices individually or all at once. You can even customize Legrand scenarios and create your own weekly schedules.

Manage your energy consumption via your fingertips and save energy and money, every day. If ever there's a problem, such as a power failure or surge, you are immediately informed on your smartphone.



# Everything you need for a connected home

#### **WIRED PRODUCTS**

Wired products are installed in the same way as traditional wiring devices and then paired with the wireless switches via ZigBee 2.4 Ghz waveband.

Thanks to the dynamic mesh network, all functions can easily be reconfigured at any time. It is also easy to add extra functions.

## TO START

#### STARTER PACK

To start the connected installation with Mallia™ Senses with Netatmo, the connected Gateway pack is essential. It's used to create the radio network and the Wi-Fi connection of the connected installation and consists of a Zigbee/Wi-Fi gateway and a Home/Away wireless master switch. **= THE CONNECTED ZIGBEE/WI-FI GATEWAY** 



I IGHTS\*

CONNECTED LIGHT SWITCH WITH NEUTRAL From 1-gang to 3-gang
CONNECTED LIGHT SWITCH WITH & WITHOUT NEUTRAL WITH DIMMER OPTION
MICROMODULE SWITCH WITH NEUTRAL



CURTAINS / ROLLER BLINDS\*

CONNECTED CURTAIN / ROLLER BLIND SWITCH WITH NEUTRAL 1-gang or 2-gang
CONNECTED CURTAIN / ROLLER BLIND MICROMODULE



CONNECTED OUTLETS\*

CONNECTED EURO-US STANDARD SOCKET OUTLET

1-gang or 2-gang

\*Zigbee Certified products



#### **WIRELESS PRODUCTS (BATTERY POWERED)**

Wireless light switches and curtains /roller blind switches are used to extend the installation and enable individual, group-based or centralized remote control of lighting and curtains or roller blinds.

They are adaptable to take into account evolutions of the installation over time (can be positioned anywhere).

Wireless scene controls are used to activate pre-programmed, more complex scenes that enhance comfort when you wake up in the morning or go to bed at night, leave house or come home.

MOBILE APPLICATION



CONNECTED WIRELESS HOME / AWAY MASTER SWITCH





LIGHTS\*

CONNECTED WIRELESS LIGHT SWITCH From 1-gang to 3-gang

CONNECTED WIRELESS SWITCH ON/OFF MODULE
CONNECTED WIRELESS MOTION SENSOR IP 44



CURTAINS /
ROLLER BLINDS\*

CONNECTED WIRELESS CURTAIN / ROLLER BLIND SWITCH



SCENES\*

CONNECTED WIRELESS HOME / AWAY MASTER SWITCH
CONNECTED WIRELESS WAKE UP/SLEEP SWITCH
CONNECTED WIRELESS 4 SCENES SWITCH
4 SCENES POCKET REMOTE CONTROL





Discover more applications with the Smart Electrical panel: CX<sup>3</sup>/ EMDX<sup>3</sup> with Netatmo connected modules



# Adapt your installation to meet your changing needs

#### Free to change your mind

You can add or move the wireless lighting control without rewiring or damaging the walls. Extra-flat and flush, it can be put whenever you need it. It's repositionable at any time, to adapt to your child's growth or a new layout of your furniture...



## Easily integrate all your devices in your installation

Wireless switches such as lighting controls, roller blind controls or scene controls can be paired by tapping them on the wired products, or by using the Home + Control App.



#### Open and interoperable

Your Mallia<sup>™</sup> Senses with Netatmo installation is interoperable with the market's IoT protocols. This openness enables you to add third-party products, such as a thermostat or an alarm, to meet your changing needs.

Mallia<sup>™</sup> Senses with Netatmo works with the largest brands and platforms – like Apple HomeKit, Google Home, Amazon Echo, Somfy, Bubendorff and Netatmo.







# Mallia™ Senses a breath of fresh air

# A perfect match for every interior

With Mallia<sup>™</sup> Senses, you have the choice of a complete range of solutions to meet all your needs.

From a standard solution to a connected home, with Mallia Senses with Netatmo, colours, finishes and various functionalities to fit any interior.

A breath of elegance and a breath of freedom for all.



2-gang switch



3-gang indicator or locator switch



## **D**legrand



2-gang switch



Dimmer



1-gang Do Not Disturb / Make Up Room and bell push-button



1 Gang duplex Euro-US standard 16A socket



Connected wireless Wake up/Sleep switch



Slide Touch Dimmer



3 Gang Switch



**Touch Switch** 



Speaker



4 Gang Switch



**Room Temporature Control Unit** 

Connected Curtain / Roller Blind

### **G**legrand

### **Mallia™ Senses**

#### single pole switches









2 810 00BB

2 810 03DS

2 810 05MB

2 810 07MW

Conform to BS EN 60669-1 Compact mechanism for greater wiring space Supplied with 2 screws M 3.5 for BS boxes Supplied as complete product with protective film Dim.: 86 x 86 mm

DIII 00 X 00 IIIII		
Pack	Cat.Nos	Single pole switches
5 5 5 5 5 5	2 810 00BA 2 810 00BB 2 810 00CH 2 810 00DB 2 810 00DS 2 810 00MB 2 810 00MW	1-gang - 1-way switch  Brushed Aluminium Brushed Black Champagne Dark Bronze Dark Silver Matt Black Matt White
5 5 5 5 5 5	2 810 01BA 2 810 01BB 2 810 01CH 2 810 01DB 2 810 01DS 2 810 01MB 2 810 01MW	1-gang - 2-way switch  Brushed Aluminium  Brushed Black  Champagne  Dark Bronze  Dark Silver  Matt Black  Matt White
5 5 5 5 5 5 5	2 810 08BA 2 810 08BB 2 810 08CH 2 810 08DB 2 810 08DS 2 810 08MB 2 810 08MW	1-gang - intermediate switch  Brushed Aluminium  Brushed Black  Champagne  Dark Bronze  Dark Silver  Matt Black  Matt White
5 5 5 5 5 5	2 810 02BA 2 810 02BB 2 810 02CH 2 810 02DB 2 810 02DS 2 810 02MB 2 810 02MW	2-gang - 1-way switch  Brushed Aluminium  Brushed Black  Champagne  Dark Bronze  Dark Silver  Matt Black  Matt White
5 5 5 5 5 5	2 810 03BA 2 810 03BB 2 810 03CH 2 810 03DB 2 810 03DS 2 810 03MB 2 810 03MW	2-gang - 2-way switch  Brushed Aluminium  Brushed Black  Champagne  Dark Bronze  Dark Silver  Matt Black  Matt White
5 5 5 5 5 5	2 810 04BA 2 810 04BB 2 810 04CH 2 810 04DB 2 810 04DS 2 810 04MB 2 810 04MW	3-gang - 1-way switch  Brushed Aluminium  Brushed Black  Champagne  Dark Bronze  Dark Silver  Matt Black  Matt White

Pack	Cat.Nos	Single pole switches
5 5 5 5 5 5	2 810 05BA 2 810 05BB 2 810 05CH 2 810 05DB 2 810 05DS 2 810 05MB 2 810 05MW	3-gang - 2-way switch  ■ Brushed Aluminium ■ Brushed Black ■ Champagne ■ Dark Bronze ■ Dark Silver ■ Matt Black ○ Matt White
5 5 5 5 5 5	2 810 06BA 2 810 06BB 2 810 06CH 2 810 06DB 2 810 06DS 2 810 06MB 2 810 06MW	4-gang - 1-way switch For boxes with 4 lugs, fold the top and bottom lugs  Brushed Aluminium  Brushed Black  Champagne  Dark Bronze  Dark Silver  Matt Black  Matt White
5 5 5 5 5 5	2 810 07BA 2 810 07BB 2 810 07CH 2 810 07DB 2 810 07DS 2 810 07MB 2 810 07MW	4-gang - 2-way switch For boxes with 4 lugs, fold the top and bottom lugs  Brushed Aluminium Brushed Black Champagne Dark Bronze Dark Silver Matt Black Matt White



# single pole switches (continued)









2 810 10BA

2 810 12CH

2 810 69MW

Conform to BS EN 60669-1 Compact mechanism for greater wiring space Supplied with 2 screws M 3.5 for BS boxes Supplied as complete product with protective film Dim.: 86 x 86 mm

Dim.: 86 x 86 mm		
Pack	Cat.Nos	Single pole illuminated switches 16 AX - 250 V $\!$
		Transparent lens To be equipped with warm white or red LED according to the need: indicator or locator (p. 59) The LED is not supplied
5 5 5 5 5 5	2 810 10BA 2 810 10BB 2 810 10CH 2 810 10DB 2 810 10DS 2 810 10MB 2 810 10MW	1-gang - 1-way switch  Brushed Aluminium Brushed Black Champagne Dark Bronze Dark Silver Matt Black Matt White
5 5 5 5 5 5	2 810 11BA 2 810 11BB 2 810 11CH 2 810 11DB 2 810 11DS 2 810 11MB 2 810 11MW	1-gang - 2-way switch  Brushed Aluminium Brushed Black Champagne Dark Bronze Dark Silver Matt Black Matt White
5 5 5 5 5 5 5	2 810 09BA 2 810 09BB 2 810 09CH 2 810 09DB 2 810 09DS 2 810 09MB 2 810 09MW	1-gang - intermediate switch  Brushed Aluminium Brushed Black Champagne Dark Bronze Dark Silver Matt Black Matt White
5 5 5 5 5 5	2 810 12BA 2 810 12BB 2 810 12CH 2 810 12DB 2 810 12DS 2 810 12MS 2 810 12MW	2-gang - 1-way switch  Brushed Aluminium Brushed Black Champagne Dark Bronze Dark Silver Matt Black Matt White
5 5 5 5 5 5	2 810 13BA 2 810 13BB 2 810 13CH 2 810 13DB 2 810 13DS 2 810 13MB 2 810 13MW	2-gang - 2-way switch  Brushed Aluminium Brushed Black Champagne Dark Bronze Dark Silver Matt Black Matt White

Pack	Cat.Nos	Single pole illuminated switches
5 5 5 5 5 5	2 810 14BA 2 810 14BB 2 810 14CH 2 810 14DB 2 810 14DS 2 810 14MB 2 810 14MW	16 AX - 250 V (continued)  3-gang - 1-way switch  ■ Brushed Aluminium  ■ Brushed Black  □ Champagne  ■ Dark Bronze  ■ Dark Silver  ■ Matt Black  □ Matt White
5 5 5 5 5 5	2 810 15BA 2 810 15BB 2 810 15CH 2 810 15DB 2 810 15DS 2 810 15MB 2 810 15MW	3-gang - 2-way switch  Brushed Aluminium  Brushed Black  Champagne  Dark Bronze  Dark Silver  Matt Black  Matt White
		Single pole switches 20 AX - 250 V $\sim$
5 5 5 5 5 5	2 810 50BA 2 810 50BB 2 810 50CH 2 810 50DB 2 810 50DS 2 810 50MB 2 810 50MW	1-gang - 1-way switch  Brushed Aluminium  Brushed Black  Champagne  Dark Bronze  Dark Silver  Matt Black  Matt White
5 5 5 5 5 5	2 810 51BA 2 810 51BB 2 810 51CH 2 810 51DB 2 810 51DS 2 810 51MB 2 810 51MW	1-gang - 2-way switch  Brushed Aluminium  Brushed Black  Champagne  Dark Bronze  Dark Silver  Matt Black  Matt White
5 5 5 5 5 5 5	2 810 69BA 2 810 69BB 2 810 69CH 2 810 69DB 2 810 69DS 2 810 69MB 2 810 69MW	1-gang - intermediate switch  Brushed Aluminium  Brushed Black  Champagne  Dark Bronze  Dark Silver  Matt Black  Matt White



## electronic switches





2 812 00MB

2 812 40DB

Conform to BS EN 60669-1 Supplied with 2 screws M 3.5 for BS boxes Supplied as complete product with protective film Dim.: 86 x 86 mm

Pack	Cat.Nos	Touch switches 16 AX- 250 V√.
1 1 1 1	2 812 00BA 2 812 00BB 2 812 00CH 2 812 00DB	For all types of lamps: - LEDs with integrated electronic ballast: max 500 W - Incandescent and halogen lamps 230 VA: max 3000 W - ELV halogen and CFL lamps with separate ferromagnetic ballast: max 2000 VA - ELV halogen and CFL lamps with ferromagnetic or electronic transformer: max 2000 VA - LEDs with separate electronic ballast: max 1250 VA - CFL lamps with integrated electronic ballast: max 600 W - Fluorescent lamps with inductive ballast: max 600 W Standby consumption: 0.1 W  1-gang - 1-way switch with neutral  Brushed Aluminium  Brushed Black Champagne Dark Bronze
1 1 1	2 812 00DS 2 812 00MB 2 812 00MW	<ul><li>Dark Silver</li><li>Matt Black</li><li>Matt White</li></ul>
		Touch bell pushes 6 AX- 250 V√
1 1 1 1 1 1	2 812 40BA 2 812 40BB 2 812 40CH 2 812 40DB 2 812 40DS 2 812 40MB 2 812 40MW	Operate: - 200 VA magnetic tong bell  1-gang  Brushed Aluminium Brushed Black Champagne Dark Bronze Dark Silver Matt Black Matt White

# **Mallia™ Senses**

## push-buttons and roller blind controls





Compact mechanism for greater wiring space Supplied with 2 screws M 3.5 for BS boxes Supplied as complete product with protective film Dim.: 86 x 86 mm

	B 00 A		
	Pack	Cat.Nos	Push-buttons 10 A - 250 V $\sim$
			Conform to BS EN 60669-1 1-gang - N/O contact (push to make)
: te	5 5 5 5 5 5	2 810 41BA 2 810 41BB 2 810 41CH 2 810 41DB 2 810 41DS 2 810 41MB 2 810 41MW	Brushed Aluminium Brushed Black Champagne Dark Bronze Dark Silver Matt Black Matt White
	5 5 5 5 5 5	2 810 40BA 2 810 40BB 2 810 40CH 2 810 40DB 2 810 40DS 2 810 40MB 2 810 40MW	1-gang - N/O contact with bell symbol  Brushed Aluminium Brushed Black Champagne Dark Bronze Dark Silver Matt Black Matt White
	5 5 5 5 5 5	2 810 42BA 2 810 42BB 2 810 42CH 2 810 42DB 2 810 42DS 2 810 42MB 2 810 42MW	2-gang - N/O contact (push to make)  Brushed Aluminium Brushed Black Champagne Dark Bronze Dark Silver Matt Black Matt White
			Roller blind controls
	5 5 5 5 5 5	2 810 47BA 2 810 47BB 2 810 47CH 2 810 47DB 2 810 47DS 2 810 47MB 2 810 47MW	Conform to BS EN 60669-2-1 For shutters and curtains control via electronic control unit  Brushed Aluminium Brushed Black Champagne Dark Bronze Dark Silver Matt Black Matt White



# automatic switches





2 810 90CH

2 810 92CH

Conform to BS EN 60669-2-1 Supplied with 2 screws M 3.5 for BS boxes Supplied as complete product with protective film Dim.: 86 x 86 mm

Pack	Cat.Nos	Movement detectors
		IR movement detector Horizontal detection angle 120° Luminosity threshold: 3 to 500 lux Detection range: max. 8 m Adjustable time delay: 30 s, 90 s, 180 s
		Without Neutral
1 1 1 1 1 1	2 810 90BA 2 810 90BB 2 810 90CH 2 810 90DB 2 810 90DS 2 810 90MB 2 810 90MW	For all types of lamps: - LEDs and CFL lamps with integrated electronic ballast: 3 W to 100 W - Incandescent and halogen lamps: 5 W to 400 W - ELV halogen, CFL lamps with separate ferromagnetic ballast: 20 VA to 200 VA - ELV halogen, CFL lamps with separate electronic ballast: 5 VA to 200 VA Standby consumption: 0.02 W  Brushed Aluminium Brushed Black Champagne Dark Bronze Dark Silver Matt Black Matt White
1 1 1 1 1 1	2 810 91BA 2 810 91BB 2 810 91CH 2 810 91DB 2 810 91DS 2 810 91MB 2 810 91MW	With Neutral For all types of lamps: - LEDs and CFL lamps with integrated electronic ballast: max 100 W - Incandescent and halogen lamps: max 400 W - ELV halogen, CFL lamps with separate ferromagnetic ballast: max 200 VA - ELV halogen, CFL lamps with separate electronic ballast: max 200 VA Standby consumption: 0.02 W  Brushed Aluminium Brushed Black Champagne Dark Bronze Dark Silver Matt Black Matt White

Pack	Cat.Nos	Sound and light detectors
		Compact mechanism for greater wiring space Timer switch activated by noise This switch is activated with a sound level of 70 dB minimum The light switches on during 30 second and switches off if no noise is detected If the sound continues, the load will stay on until 30 seconds after it stops
		Without Neutral
		For all types of lamps: - LEDs and CFL lamps with integrated electronic ballast: 3 W to 100 W - Incandescent and halogen lamps: 5 W to 400 W
1 1 1 1 1 1	2 810 92BA 2 810 92BB 2 810 92CH 2 810 92DB 2 810 92DS 2 810 92MB 2 810 92MW	- ELV halogen and CFL lamps with separate ferromagnetic ballast: 20 VA to 200 VA - ELV halogen and CFL lamps with separate electronic ballast: 5 VA to 200 VA Standby consumption: 0.02 W  Brushed Aluminium Brushed Black Champagne Dark Bronze Dark Silver Matt Black Matt White
		With Neutral For all types of lamps: - LEDs and CFL lamps with integrated electronic ballast: max 100 W - Incandescent and halogen lamps: max 400 W
1 1 1 1 1 1	2 810 93BA 2 810 93BB 2 810 93CH 2 810 93DB 2 810 93DS 2 810 93MB 2 810 93MW	- ELV halogen and CFL lamps with separate ferromagnetic ballast: max 200 VA - ELV halogen and CFL lamps with separate electronic ballast: max 200 VA Standby consumption: 0.02 W  Brushed Aluminium  Brushed Black Champagne Dark Bronze Dark Silver Matt Black Matt White

# **D**legrand

# **Mallia™ Senses**

## dimmers







2 810 86CH



2 810 80DB

Supplied with 2 screws M 3.5 for BS boxes Supplied as complete product with protective film Dim.: 86 x 86 mm

Pack	Cat.Nos	Dimmers
1 1 1 1 1 1	2 812 86BA 2 812 86BB 2 812 86CH 2 812 86DB 2 812 86DS 2 812 86MB 2 812 86MW	Sliding touch dimmer with neutral Conform to BS EN 60669-2-1 For all types of lamps: - Dimmable LEDs lamps with integrated electronic ballast (10 lamps max.): max 75 W (Leading); max. 200 W (Trailing) - Incandescent and halogen lamps: max 400 W - ELV halogen and CFL lamps with separate ferromagnetic ballast: max 200 VA - ELV halogen and CFL lamps with separate electronic ballast: max 200 VA - Dimmable CFL lamps with integrated electronic ballast: max 75 W Standby consumption: 0.15 W  Brushed Aluminium  Brushed Black Champagne Dark Bronze Dark Silver Matt Black Matt White
1 1 1 1 1 1	2 810 86BA 2 810 86BB 2 810 86CH 2 810 86DB 2 810 86DS 2 810 86MB 2 810 86MW	300 W rotary dimmer without neutral Conform to IEC 60669-2-1 For all types of lamps: - Dimmable LEDs: 5 W to 75 W (Leading); 5 W to 200 W (Trailing) - Incandescent and halogen lamps 230 VA: 5 W to 300 W - Dimmable compact fluorescent lamps: 5 W to 75 W - Halogen lamps with ferromagnetic or electronic transformer: 5 VA to 300 VA - Fluorescent tube with integrated electronic ballast: 5 VA to 300 VA Standby consumption: 0.15 W  Brushed Aluminium Brushed Black Champagne Dark Bronze Dark Silver Matt Black Matt White

Pack	Cat.Nos	Dimmers (continued)
1 1 1 1 1 1	2 810 80BA 2 810 80BB 2 810 80CH 2 810 80DB 2 810 80DS 2 810 80MB 2 810 80MW	500 W rotary dimmer without neutral Conform to BS EN 60669-1 For all types of lamps: - Incandescent and halogen lamps 230 VA: 40 W to 500 W - ELV halogen lamps with ferromagnetic transformer: 40 VA to 200 VA Use compensator Cat.No 0 401 49 Standby consumption: 0 W - Brushed Aluminium - Brushed Black - Champagne - Dark Bronze - Dark Silver - Matt Black - Matt White
1	0 401 39	Active compensator  Allows to ensure compatibility of 2-wire electronic lighting controls without neutral with all available types of loads (LEDs, compact fluorescent lamps ELV halogen lamps with electronic or conventional ballast, 230 V halogen lamps fluorescent tubes, incandescent lamps) Consumption: 0.4 W



## fan controls, cooker control units and panic buttons



2 810 49DS

Supplied with 2 screws M 3.5 for BS boxes Supplied as complete product with protective film

Pack	Cat.Nos	Fan speed controls *
		* Available in July 2022 Conform to BS EN 60669-2-1 Dim.: 86 x 86 mm 5-speed fan controls
1 1 1 1 1 1	2 810 82BA 2 810 82BB 2 810 82CH 2 810 82DB 2 810 82DS 2 810 82MB 2 810 82MW	100 W for fan with overall diameter 48"  Brushed Aluminium Brushed Black Champagne Dark Bronze Dark Silver Matt Black Matt White
1 1 1 1 1 1 5	2 810 49BA 2 810 49BB 2 810 49CH 2 810 49DB 2 810 49DS 2 810 49MB 2 810 49MW	Panic buttons  1 A resistive - 250 VA Dim.: 86 x 86 mm  Brushed Aluminium  Brushed Black  Champagne  Dark Bronze  Dark Silver  Matt Black  Matt White

# **Mallia™ Senses**

## telephone and data sockets





2 811 60MW

2 811 66DS

Compact mechanism for greater wiring space Supplied with 2 screws M 3.5 for BS boxes Supplied as complete product with protective film Dim.: 86 x 86 mm

Pack	Cat.Nos	Telephone sockets
5 5 5 5 5 5 5	2 811 60BA 2 811 60BB 2 811 60CH 2 811 60DB 2 811 60DS 2 811 60MB 2 811 60MW	RJ 11 sockets - 4 contacts 1/4 turn, tool-less connector  Brushed Aluminium Brushed Black Champagne Dark Bronze Dark Silver Matt Black Matt White
5 5 5 5 5 5 5	2 811 63BA 2 811 63BB 2 811 63CH 2 811 63DB 2 811 63DS 2 811 63MB 2 811 63MW	Double RJ 11 sockets - 4 contacts  1/4 turn, tool-less connector  Brushed Aluminium Brushed Black Champagne Dark Bronze Dark Silver Matt Black Matt White
5 5 5 5 5 5 5 5	2 811 69BA 2 811 69BB 2 811 69CH 2 811 69DB 2 811 69DS 2 811 69MB 2 811 69MW	BS secondary telephone sockets  Brushed Aluminium Brushed Black Champagne Dark Bronze Dark Silver Matt Black Matt White
		Telephone and data sockets
5 5 5 5 5 5	2 811 66BA 2 811 66BB 2 811 66CH 2 811 66DB 2 811 66DS 2 811 66MB 2 811 66MW	RJ 11 + RJ 45 sockets Cat. 6 UTP  Brushed Aluminium Brushed Black Champagne Dark Bronze Dark Silver Matt Black Matt White



## data sockets





2 811 59MB

2 811 65BA

Compact mechanism for greater wiring space Supplied with 2 screws M 3.5 for BS boxes Supplied as complete product with protective film Dim.: 86 x 86 mm

Pack	Cat.Nos	Data sockets
		Conform to ISO / IEC 11801 and TIA / EIA 568.2-D
5 5 5 5 5 5 5	2 811 61BA 2 811 61BB 2 811 61CH 2 811 61DB 2 811 61DS 2 811 61MB 2 811 61MW	Brushed Aluminium Brushed Black Champagne Dark Bronze Dark Silver Matt Black Matt White
5 5 5 5 5 5 5	2 811 62BA 2 811 62BB 2 811 62CH 2 811 62DB 2 811 62DS 2 811 62MB 2 811 62MW	RJ 45 Cat. 6 UTP  Brushed Aluminium Brushed Black Champagne Dark Bronze Dark Silver Matt Black Matt White
5 5 5 5 5 5 5	2 811 59BA 2 811 59BB 2 811 59CH 2 811 59DB 2 811 59DS 2 811 59MB 2 811 59MW	Brushed Aluminium Brushed Black Champagne Dark Bronze Dark Silver Matt Black Matt White
5 5 5 5 5 5 5	2 811 64BA 2 811 64BB 2 811 64CH 2 811 64DB 2 811 64DS 2 811 64MB 2 811 64MW	Double RJ 45 Cat. 5e UTP  Brushed Aluminium Brushed Black Champagne Dark Bronze Dark Silver Matt Black Matt White
5 5 5 5 5 5 5 5	2 811 65BA 2 811 65BB 2 811 65CH 2 811 65DB 2 811 65DS 2 811 65MB 2 811 65MW	Double RJ 45 Cat. 6 UTP  Brushed Aluminium Brushed Black Champagne Dark Bronze Dark Silver Matt Black Matt White
5 5 5 5 5 5 5 5 5	2 811 58BA 2 811 58BB 2 811 58CH 2 811 58DB 2 811 58DS 2 811 58MB 2 811 58MW	Double RJ 45 Cat. 6 STP  Brushed Aluminium Brushed Black Champagne Dark Bronze Dark Silver Matt Black Matt White

# **Mallia™ Senses**

## television sockets



2 811 57DB

Conform to EN 60728-4 and IEC 67128-2 and European directive Supplied with 2 screws M 3.5 for BS boxes Supplied as complete product with protective film Dim.: 86 x 86 mm

Cat.Nos	Multiple entries television sockets
	For DVBT, cable cast and satellite installation (with individual demodulator) DVBT HDTV compatible TV: male connector (Ø 9.5 mm) R: female connector (Ø 9.5 mm) SAT: "F" type connector Recommended coaxial cable 17 VATC
	TV-R-SAT sockets - star attenuation
2 811 57BA 2 811 57BB 2 811 57CH 2 811 57DB 2 811 57DS 2 811 57MB 2 811 57MW	< 1.5 dB TV: 5-68/120-862 MHz R: 87.5-108 MHz FM / 174-223 MHz DAB+ SAT: 550-2400 MHz Installation recommended in flush-mounting box depth 40 mm Brushed Aluminium Brushed Black Champagne Dark Bronze Dark Silver Matt Black Matt White
	TV-SAT sockets - star attenuation < 1.5 dB TV: 5-68/120-862 MHz. SAT: 950-2400 MHz Installation recommended in flush-mounting box depth 40 mm
2 811 53BA 2 811 53BB 2 811 53CH 2 811 53DB 2 811 53DS 2 811 53MB	Brushed Aluminium Brushed Black Champagne Dark Bronze Dark Silver Matt Black
	2 811 57BA 2 811 57BB 2 811 57CH 2 811 57DB 2 811 57DS 2 811 57MB 2 811 57MW 2 811 53BA 2 811 53BB 2 811 53CH 2 811 53DB 2 811 53DS



## television sockets (continued)

# **Mallia™ Senses**

## audio and video sockets





2 811 51CH

Conform to EN 60728-4 and IEC 67128-2 and European directive Supplied with 2 screws M 3.5 for BS boxes Supplied as complete product with protective film Dim.: 86 x 86 mm

2 811 52DS





2 810 31CH

Supplied with 2 screws M 3.5 for BS boxes Supplied as complete product with protective film

Supplied : Dim.: 86 x	as complete produ : 86 mm	ict with protective film	Pack	Cat.Nos	Audio and video sockets
Pack	Cat.Nos	Single television sockets			Dim.: 86 x 86 mm
		For DVBT, cable cast and satellite installation (with individual demodulator) DVBT HDTV compatible TV: male connector (Ø 9.5 mm) R: female connector (Ø 9.5 mm) SAT: "F" type connector Recommended coaxial cable 17 VATC	1 1 1	2 810 31BA 2 810 31BB 2 810 31CH	Single loudspeaker sockets 4 mm² terminals Brass connectors ensure excellent sound transmission quality  Brushed Aluminium Brushed Black Champagne
		Female TV sockets - star attenuation < 1 dB TV: 0-2400 MHz Installation recommended in flush-mounting	1 1 1 5	2 810 31DB 2 810 31DS 2 810 31MB 2 810 31MW	<ul><li>Dark Bronze</li><li>Dark Silver</li><li>Matt Black</li><li>Matt White</li></ul>
5 5 5 5 5 10	2 811 51BA 2 811 51BB 2 811 51CH 2 811 51DB 2 811 51DS 2 811 51MB 2 811 51MW	box depth 40 mm  Brushed Aluminium Brushed Black Champagne Dark Bronze Dark Silver Matt Black Matt White	1 1 1 1	2 810 32BA 2 810 32BB 2 810 32CH 2 810 32DB	Double loudspeaker sockets 4 mm² terminals Brass connectors ensure excellent sound transmission quality  Brushed Aluminium Brushed Black Champagne Dark Bronze
		Male TV sockets - star attenuation < 1.5 dB TV: 0-2400 MHz	1 1 5	2 810 32DS 2 810 32MB 2 810 32MW	<ul><li>Dark Silver</li><li>Matt Black</li><li>Matt White</li></ul>
5 5 5 5 5 5	2 811 54BA 2 811 54BB 2 811 54CH 2 811 54DB 2 811 54DS 2 811 54MB 2 811 54MW	Installation recommended in flush-mounting box depth 40 mm  Brushed Aluminium Brushed Black Champagne Dark Bronze Dark Silver Matt Black Matt White			HDMI Type-A sockets + USB Type-A data sockets Used to bring connections closer to the users and to transmit high-definition digital audio video streams between a source (Blu-Ray player, computer) and a compatible receiver (e.g. TV, videoprojector) and with connecting USB devices (interactive white board, scanner-printer, external hard disk)
5 5 5 5 5 5 5	2 811 52BA 2 811 52BB 2 811 52CH 2 811 52DB 2 811 52DS 2 811 52MB 2 811 52MW	TV sockets "F" type with screws - star attenuation < 1 dB SAT: 0-2400 MHz  Brushed Aluminium Brushed Black Champagne Dark Bronze Dark Silver Matt Black Matt White	1 1 1 1 1 1 5	2 810 21BA 2 810 21BB 2 810 21CH 2 810 21DB 2 810 21DS 2 810 21MB 2 810 21MW	Brushed Aluminium Brushed Black Champagne Dark Bronze Dark Silver Matt Black Matt White



## fused connection units





2 811 40MW

2 811 42MB

Supplied with 2 screws M 3.5 for BS boxes Supplied as complete product with protective film Dim.: 86 x 86 mm

## Pack Cat.Nos 13 A fused connection units Conform to BS 1363: Part 4 Unswitched 2 811 40BA 2 811 40BB 2 811 40CH 5 Brushed AluminiumBrushed Black 5 5 Champagne 2 811 40DB 5 Dark Bronze 5 2 811 40DS Dark Silver 2 811 40MB 2 811 40MW 5 Matt Black 10 O Matt White Unswitched with red LED power indicator Brushed AluminiumBrushed Black 5 2 811 49BA 5 2 811 49BB 2 811 49CH 5 Champagne 2 811 49DB 5 Dark Bronze 2 811 49DS 5 Dark Silver 2 811 49MB 5 Matt Black 2 811 49MW 10 O Matt White **Switched** 2 811 41BA 2 811 41BB Brushed Aluminium Brushed Black 5 5 5 2 811 41CH Champagne 5 2 811 41DB Dark Bronze 5 2 811 41DS Dark Silver 2 811 41MB 2 811 41MW 5 Matt Black 10 O Matt White Switched with red LED power indicator 2 811 42BA 2 811 42BB 2 811 42CH 5 Brushed Aluminium 5 Brushed Black Champagne 5 5 2 811 42DB Dark Bronze 5 2 811 42DS Dark Silver 2 811 42MB 5 Matt Black 10 2 811 42MW O Matt White

## Mallia<sup>™</sup> Senses

## **Euro-US standards socket outlets**



2 811 04DB

Supplied with 2 screws M 3.5 for BS boxes All sockets integrate child protection Supplied as complete product with protective film

Pack	Cat.Nos	Euro-US standard socket outlets 16 A - 250 V介.
		Dim.: 86 x 86 mm
5 5 5 5 5 5	2 811 03BA 2 811 03BB 2 811 03CH 2 811 03DB 2 811 03DS 2 811 03MB 2 811 03MW	1-gang 2P+E  Brushed Aluminium Brushed Black Champagne Dark Bronze Dark Silver Matt Black Matt White
5 5 5 5 5 5 5	2 811 04BA 2 811 04BB 2 811 04CH 2 811 04DB 2 811 04DS 2 811 04MB 2 811 04MW	1-gang duplex 2P+E  Brushed Aluminium  Brushed Black  Champagne  Dark Bronze  Dark Silver  Matt Black  Matt White
		Euro-US standard socket outlets - 16 A - 250 V $\sim$ with USB charger
		USB charger conform to IEC 62368-1
		1-gang duplex single pole + USB Type-A + Type-C
1 1 1 1 1 1	2 812 04BA 2 812 04BB 2 812 04CH 2 812 04DB 2 812 04DS 2 812 04MB 2 812 04MW	3.1 A - 5 V= - 15 W Consumption in passive mode < 0.08 W Dim.: 86 x 146 mm  Brushed Aluminium Brushed Black Champagne Dark Bronze Dark Silver Matt Black Matt White

Pack	Cat.Nos	Cable outlets
		Supplied with 2 screws M 3.5 for BS boxes Supplied as complete product with protective film Dim.: 86 x 86 mm Conform to BS 5733
		20 A
10 10 10 10 10 10	2 811 47BA 2 811 47BB 2 811 47CH 2 811 47DB 2 811 47DS 2 811 47MB 2 811 47MW	Brushed Aluminium Brushed Black Champagne Dark Bronze Dark Silver Matt Black Matt White
5 5 5 5 5	2 811 48CH 2 811 48DB 2 811 48DS 2 811 48MB 2 811 48MW	<ul> <li>Champagne</li> <li>Dark Bronze</li> <li>Dark Silver</li> <li>Matt Black</li> <li>Matt White</li> </ul>



# hotel equipment







2 810 39BB

2 811 35DB

2 810 45BB

Supplied with 2 screws M 3.5 for BS boxes Supplied as complete product with protective film

Pack	Cat.Nos	RFID key card switches
		For energizing a circuit for example meeting room, office, hotel room, etc. Works only with ISO type contactless key card or other ISO type 13.56 MHz key card Time-delay of approx. 30 sec. after card removal Lighting of the slot by LED Dim.: 86 x 86 mm
1 1 1 1 1 1	2 810 22BA 2 810 22BB 2 810 22CH 2 810 22DB 2 810 22DS 2 810 22MB 2 810 22MW	Brushed Aluminium Brushed Black Champagne Dark Bronze Dark Silver Matt Black Matt White
1 1 1 1 1 1	2 810 39BA 2 810 39BB 2 810 39CH 2 810 39DB 2 810 39DS 2 810 39MB 2 810 39MW	230 V Brushed Aluminium Brushed Black Champagne Dark Bronze Dark Silver Matt Black Matt White
		Key card
10	0 767 11	For RFID key card switches  MIFARE contactless badge card ISO format (50 x 80 mm) Chip: 13.56 MHz Standard 1 KB memory

Pack	Cat.Nos	Shaver sockets
1 1 1 1 1 1	2 811 35BA 2 811 35BB 2 811 35CH 2 811 35DB 2 811 35DS 2 811 35MB 2 811 35MW	Conform to BS EN 61558-2-5, IP24 For use with European, British, American, Australian 2-pin plugs Screwless live and neutral terminals Double wound isolating transformer Automatic self-resetting overload feature Plug insertion operates micro-switch which energises transformer For flush-mounting boxes, use BS 2-gang box depth 48 mm Power supply: 230 V - 50/60 Hz Dim.: 86 x 150 mm Brushed Aluminium Brushed Black Champagne Dark Bronze Dark Silver Matt Black Matt White
		Hotel bedroom control units
5 5 5 5 5 5	2 810 45BA 2 810 45BB 2 810 45CH 2 810 45DB 2 810 45DS 2 810 45MB 2 810 45MW	Enable the resident to inform hotel staff of the room status Two settings are possible: - Do not disturb - Make up room Dim.: 86 x 86 mm  1-gang - Do not disturb / Make up room and bell push-button Installed in the corridor, displays calls Indicator lamp and bell push Supplied with LED  ■ Brushed Aluminium ■ Brushed Black ■ Champagne ■ Dark Bronze ■ Dark Silver ■ Matt Black ■ Matt White
5 5 5 5 5 5	2 810 46BA 2 810 46BB 2 810 46CH 2 810 46DB 2 810 46DS 2 810 46MB 2 810 46MW	2-gang - Do not disturb / Make up room Installed in the guest room Allows the user to select the desired setting Supplied with LED  Brushed Aluminium Brushed Black Champagne Dark Bronze Dark Silver Matt Black Matt White



## step lights and room temperature control units

## Mallia™ Senses

## hotel equipment

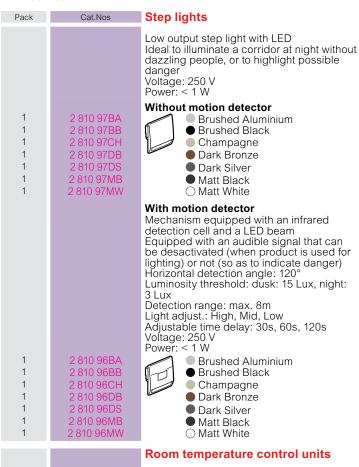




2 810 97MB

2 810 23MB

Supplied with 2 screws M 3.5 for BS boxes Supplied as complete product with protective film Dim.: 86 x 86 mm



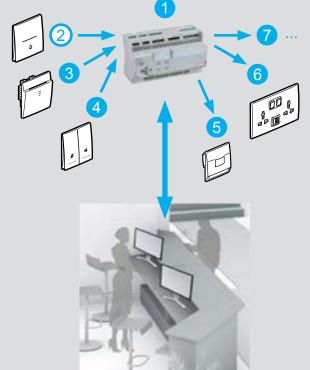
# ■ Dark Silver ■ Matt Black ○ Matt White Room temperature control units Allows you to adjust and monitor the temperature in the rooms precisely and accurately with a tactile touch It can control an Air Conditioning System Power supply: 250V~50/60Hz Ajustable temperature range from 5°C to 35°C Temperature accuracy: +/- 1°C Load type: magnetic valve/motor operated valve with 1A capacity Temperature sensor: internal NTC Power consumption: < 1W

Champagne

Dark Silver

Matt BlackMatt White





The Room controller unit, Cat. No. 0 484 08 or 0 484 12, associated with mechanical Mallia™ Senses functions can manage the lights, sockets, ventilation and curtains independently in each room. It can be integrated with the Building Management System (BMS) and the Property Management System (PMS) in order to enable a global management of the building and the hotel's operations.



UX for Upscale hotels room management

2 810 23CH

281023DS

2 810 23MB





For further information on Room controller, please contact us





## adaptors and blanking plates







2 811 95MW

2 811 90DS 2 811 92BA + 5 725 72

Supplied with 2 screws M 3.5 for BS boxes Supplied as complete product with protective film

Pack	Cat.Nos	Keystone adaptors
5 5 5 5 5 5	2 811 94BA 2 811 94BB 2 811 94CH 2 811 94DB 2 811 94DS 2 811 94MB 2 811 94MW	Dim.: 86 x 86 mm  Single  Brushed Aluminium Brushed Black Champagne Dark Bronze Dark Silver Matt Black Matt White
5 5 5 5 5 5	2 811 95BA 2 811 95BB 2 811 95CH 2 811 95DB 2 811 95DS 2 811 95MB 2 811 95MW	Double  Brushed Aluminium Brushed Black Champagne Dark Bronze Dark Silver Matt Black Matt White
		Blanking plates
5 5 5 5 5 5	2 811 90BA 2 811 90BB 2 811 90CH 2 811 90CB 2 811 90DS 2 811 90MB 2 811 90MW	1-gang Dim.: 86 x 86 mm  Brushed Aluminium Brushed Black Champagne Dark Bronze Dark Silver Matt Black Matt White
5 5 5 5 5 5 5	2 811 91BA 2 811 91BB 2 811 91CH 2 811 91DB 2 811 91DS 2 811 91MB 2 811 91MW	2-gang Dim.: 146 x 86 mm  Brushed Aluminium Brushed Black Champagne Dark Bronze Dark Silver Matt Black Matt White

Pack	Cat.Nos	Arteor adaptors
		Allow the integration of 2-module Arteor mechanisms such as reading lights, USB chargers, South African standard sockets, etc.
5 5 5 5 5 5	2 811 92BA 2 811 92BB 2 811 92CH 2 811 92DB 2 811 92DS 2 811 92MB 2 811 92MW	1-gang - 2 modules Dim.: 86 x 86 mm  Brushed Aluminium Brushed Black Champagne Dark Bronze Dark Silver Matt Black Matt White
5 5 5 5 5 5	2 811 93BA 2 811 93BB 2 811 93CH 2 811 93DB 2 811 93DS 2 811 93MB 2 811 93MW	2-gang - 2 modules Dim.: 146 x 86 mm  Brushed Aluminium Brushed Black Champagne Dark Bronze Dark Silver Matt Black Matt White





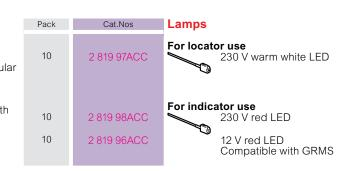
## fixing supports and lamps





2 810 20MB

Pack	Cat.Nos	Fixing supports
		For multi-gang installation To be installed on the boxes to allow a perfect alignment of products and a regula gap between functions Distance between boxes: 86 mm Compatible only with 86 x 86 mm dimensions products (except sockets with integrated USB charger)
5	2 810 18BA	2-gang Dim.: 172 x 86 mm Aluminium
5 5	2 810 18CH 2 810 18DB	Champagne Dark Bronze
5 5 5	2 810 18DS 2 810 18MB 2 810 18MW	Dark Silver  Matt Black
5	2010 1010100	
5 5 5 5 5 5	2 810 19BA 2 810 19CH 2 810 19DB 2 810 19DS 2 810 19MB 2 810 19MW	Dim.: 258 x 86 mm  Aluminium Champagne Dark Bronze Dark Silver Matt Black Matt White
		<b>4-gang</b> Dim.: 344 x 86 mm
5 5 5 5	2 810 20BA 2 810 20CH 2 810 20DB 2 810 20DS 2 810 20MB	Aluminium Champagne Dark Bronze Dark Silver Matt Black
5	2 810 20MW	Matt White





connected gateway pack

Must be ordered for any connected installation

Step 1: Gateway pack for a connected home





Used to create the radio network and the Wi-Fi connection of the

connected installation
Enables remote control of your home (lighting, curtain/roller blind and electrical appliances) using a smartphone via the Home + Control App and/or voice control with a voice assistant

Must be ordered to start any connected installation

To be completed by adding individual connected products 2.4 GHz Wi-Fi connection required

		1
Pack	Cat.Nos	Connected gateway pack **
		Used to create the radio network and the Wi-Fi connection Each product is supplied complete with the protection film and with 2 screws M3,5 for BS boxes Composition: - 1 flush-mounted Zigbee/Wi-Fi gateway Allows the connection of the installation to the Wi-Fi network and enables control through the Home + Control App and voice assistants (Google Assistant, Amazon Alexa, Apple Siri)(1) Can be installed in place of an existing product Suitable for flush-mounting box min. depth 35 mm Dim.: 86x86 mm - 1 Home/Away wireless master switch with preset life scenes Used to create the radio network and to control life scenes Life scenes can be customised in the Home + Control App Supplied with CR2032 3 V long-life battery for power supply and 2 removable stickers for fixing the control unit on any substrate LED function for low battery indication Dim.: 86x86 mm
1	2 815 01DS	Dark Silver
1	2 815 01MB 2 815 01MW	Matt Black Matt White

1: Availability of voice assistants to be checked in your country



Legrand's Home + Control App available from Google Play and App Store





Products to be submitted to local tests to ensure a perfect functioning Please contact your local agency



## connected light switches

# Mallia™ Senses with Netatmo

## connected light switches with dimmer option

# Step 2: Connected products



2 815 06MB





**Step 2: Connected products** 





2 815 09MB

Used to create your connected installation, require prior installation of a gateway pack for connected installation Conform to IEC 60669-2-5

Used to create your connected installation, require prior installation of a gateway pack for connected installation Conform to IEC 60669-2-5

Pack	Cat.Nos	Connected light switches with	Pack	Cat.Nos	Connected light switches with
		neutral, 600 W **  Compact mechanism for greater wiring space Supplied with 2 screws M3,5 for BS boxes Supplied as complete product with the protection film Dim.: 86x86 mm For local or remote control of lighting Can be controlled by one or more connected wireless light switches or mechanical push-buttons without lamps For all types of lamps (compatible with dimmable lamps): - LEDs and CFL lamps with integrated electronic ballast: 300 VA - Incandescent and halogen lamps: 600 W - ELV halogen, CFL lamps with separate ferromagnetic ballast: 300 VA - ELV halogen, CFL lamps with separate electronic ballast: 300 VA Can be installed in place of an existing switch in a flush-mounting box depth 25 mm Locator and indicator function can be activated from the Home + Control App Zigbee Certified Product			dimmer option **  Compact mechanism for greater wiring space Supplied with 2 screws M3,5 for BS boxes Supplied as complete product with the protection film Dim.: 86x86 mm For local or remote control of lighting Can be controlled by one or more connected wireless light switches or mechanical push-buttons without lamps Memory level function Can be installed in place of an existing switch in a flush-mounting box depth 25 mm Dimmer mode and locator/indicator function can be activated from the Home + Control App Zigbee Certified Products  With neutral, 150 W, 1-gang For all types of dimmable lamps: - LEDs: 150 VA - CFL lamps with integrated electronic ballast: 150 VA - Incandescent and halogen lamps: 150 W - ELV halogen, CFL lamps with separate
1 1 1	2 815 02DS 2 815 02MB 2 815 02MW	1-gang	1 1 1	2 815 08DS 2 815 08MB 2 815 08MW	ferromagnetic ballast: 150 VA - ELV halogen, CFL lamps with separate electronic ballast: 150 VA
1 1 1	2 815 04DS 2 815 04MB 2 815 04MW	Dark Silver Matt Black Matt White			Without neutral, 200 W, 1-gang For all types of dimmable lamps: - LEDs: 5 VA to 200 VA - CFL lamps with integrated electronic
1 1 1	2 815 06DS 2 815 06MB 2 815 06MW	■ Dark Silver ■ Matt Black ○ Matt White			ballast: 5 VA to 200 VA - Incandescent and halogen lamps: 5W to 200 W - ELV halogen, CFL lamps with separate
1	5 742 43	Micromodule switch with neutral, 300 W **  Used to connect lights with a ceiling box installation Can be controlled by one or more wireless light switches or mechanical push-buttons Paired by tapping the wireless control on the micromodule Zigbee Certified Product	1 1 1	2 815 09DS 2 815 09MB 2 815 09MW	electronic ballast: 5 VA to 200 VA Supplied with a bleeder  Dark Silver  Matt Black  Matt White



## connected curtain/roller blind switches

# Mallia™ Senses with Netatmo

## connected wireless light switches

# Step 2: Connected products



2 815 10MB





Step 2: Connected products







2 815 12MW

Used to complete your connected installation, require prior installation of a gateway pack for connected installation Conform to IEC 60669-2-5

Used to create your connected installation, require prior installation of a gateway pack for connected installation Conform to IEC 60669-2-5

Pack	Cat.Nos	Connected curtain/roller blind switches **
		For local and remote control of a 230 V curtain/roller blind (raise/lower/stop functions and level management) Compatible with roller blinds with mechanical or electronic stop, not compatible with radio-controlled roller blinds Can be paired with one or more connected curtain/roller blind wireless switches Locator function can be activated from the Home + Control App Can be installed in place of an existing roller blind switch in a flush-mounting box 25 mm depth Compact mechanism for greater wiring space Supplied with 2 screws M3,5 for BS boxes Supplied as complete product with the protection film Dim.: 86 x 86 mm Ziobee Certified Products
1 1 1	2 815 11DS 2 815 11MB 2 815 11MW	Curtain/roller blind switch with neutral - 1-gang, 500 VA  Dark Silver Matt Black Matt White
1 1 1	2 815 10DS 2 815 10MB 2 815 10MW	Curtain/roller blind switch with neutral - 2-gang, 2x500 VA
1	0 676 97	Connected curtain/roller blind micromodule 500 VA, IP 44 **  For local and remote control of a 230 V ∼ roller blind (raise/lower/stop functions and level management)  Compatible with roller blinds with mechanical or electronic stop, not compatible with radio-controlled roller blinds Can be paired with one or more roller blind with long any without the controller blind with radio-controller blind with roller blinds with recontroller blinds w

wireless switches

To be installed in the ceiling box or roller blind box to connect a new or existing roller blind Zigbee Certified Product

Pack	Cat.Nos	Connected wireless light switches **
		Used to add an extra lighting control Easy pairing by tapping the connected wired product or by using the Home + Control App Supplied with CR2032 3 V long-life battery for power supply Supplied with 2 removable stickers for fixing the control unit on any substrate LED function for low battery indication Supplied as complete product with the protection film Dim.: 86x86 mm Zigbee Certified Product
1 1 1	2 815 12DS 2 815 12MB 2 815 12MW	1-gang Controls up to 20 wired products: switches with or without dimmer option, micromodules, socket outlets  Dark Silver  Matt Black  Matt White
1 1 1	2 815 13DS 2 815 13MB 2 815 13MW	2-gang Controls up to 2x20 wired products: switches with or without dimmer option, micromodules, socket outlets  Dark Silver  Matt Black  Matt White
1 1 1	2 815 14DS 2 815 14MB 2 815 14MW	3-gang Controls up to 3x20 wired products: switches with or without dimmer option, micromodules, socket outlets  Dark Silver Matt Black Matt White

<sup>\*\*</sup> Available in April 2022



## connected wireless lighting controls

# Mallia™ Senses with Netatmo

## connected wireless curtain/roller blind switches

# Step 2: Connected products



Step 2: Connected products







2.815 18MW

Used to create your connected installation, require prior installation of a gateway pack for connected installation Conform to IEC 60669-2-5

Used to create your connected installation, require prior installation of a gateway pack for connected installation Conform to IEC 60669-2-5

Pack	Cat.Nos	Connected wireless motion sensor IP44 **		
1	0 648 75	Allows to control up to 20 wired switches, micromodules and socket outlets Easy pairing by tapping the connected wired products or by using the Home + Control App Supplied with 2 x AA batteries For indoor and outdoor use Recommended distance between 2 sensors: 6 m Recommended installation height: 2.5 m Time delay adjustable from 15 s to 15 min Range: 8 m Detection angle: 140° Sensor range adjustable from 2 m to 8 m With ON/OFF test buttons Light level threshold adjustable from 1 to 1000 lux Zigbee Certified Product		
		Wireless switch on/off module **		
1	0 676 94	Allows to transform a mechanical 2-way switch or push-button into a wireless on/off switch Small size for easy integration into the wall box To be paired with one connected switch, micromodule, socket outlet Supplied with CR2032 3V long-life battery for power supply Zigbee Certified Product		

Pack	Cat.Nos	Connected wireless curtain/ roller blind switches **
		Used for remote control or centralization of up to 20 connected wired curtain/roller blind switches Pair by tapping the selected roller blind switch(es) or by using the Home + Control App Supplied with CR2032 3 V long-life battery for power supply LED function for low battery indication Supplied with 2 removable stickers for fixing the control unit on any substrate Supplied as complete product with the protection film Dim.: 86x86 mm Zigbee Certified Product
		1-gang
1 1 1	2 815 18DS 2 815 18MB 2 815 18MW	● Dark Silver ● Matt Black ○ Matt White



## connected wireless scene switches

# Step 2: Connected products











Used to create your connected installation, require prior installation of a gateway pack for connected installation Conform to IEC 60669-2-5

Pack	Cat.Nos	Connected wireless Home/Away master switches	Pack	Cat.Nos	Connected wireless 4 scenes switches **
		Used to add an extra Home/Away wireless master switch Work in the same way as the Home/Away wireless master switch included in the gateway pack Home/Away life scenes can be customised in the Home + Control App Supplied with CR2032 3 V long-life battery for power supply LED function for low battery indication			Used to add 4 customised scenes to a connected installation Scenes can be customised in the Home + Control App Possibility to assign personalized names and to associate icons to the scenes in the Home + Control App Supplied with CR2032 3 V long-life batters for power supply Zigbee Certified Product
		Supplied with 2 removable stickers for fixing the control unit on any substrate Supplied as complete product with the protection film Dim.: 86x86 mm Zigbee Certified Product			2-gang LED function for low battery indication Supplied with 2 removable stickers for fixing the control unit on any substrate Supplied as complet product with the protection film
1 1 1	2 815 16DS 2 815 16MB 2 815 16MW	■ Dark Silver ■ Matt Black □ Matt White	1 1 1	2 815 15DS 2 815 15MB 2 815 15MW	Dim.: 86x86 mm  Dark Silver  Matt Black  Matt White
		Connected wireless Wake up/Sleep switches ** Used to add 2 extra scenes to a connected installation Preset Wake up/Sleep life scenes which	1	0 676 95	Pocket remote control  Can be attached to a keyring  Magnesium
		can be customised in the Home + Control App Supplied with CR2032 3 V long-life battery for power supply	1	0 648 71	Accessory **  Pack of 3 x 4 extra removable stickers for fixing a wireless control
		LED function for low battery indication Supplied with 2 removable stickers for fixing the control unit on any substrate Supplied as complete product with the protection film Dim.: 86x86 mm Zigbee Certified Product			ixing a wileless control
1 1 1	2 815 17DS 2 815 17MB 2 815 17MW	1-gang  Dark Silver  Matt Black  Matt White			

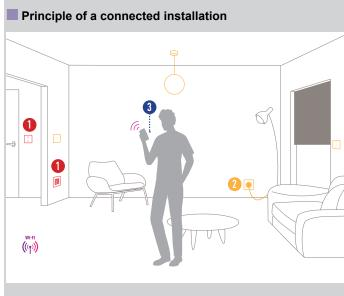
<sup>\*\*</sup> Available in April 2022

Step 1 : Starter pack

## Mallia™ Senses with Netatmo

## installation principle

## connected light switches for system integrator



Home/Away wireless master switch

Wire your selected

Associate your connected wireless products.



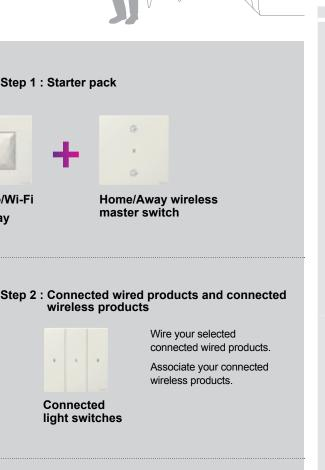


2 815 03MW

2 815 07DS

Conform to IEC 60669-2-5

These connected light switches can be associated only to a Zigbee 3.0 third party gateway to create their own connected home



Cat.Nos Connected light switches without neutral, 600 W, for system integrators Compact mechanism for greater wiring Supplied with 2 screws M3,5 for BS boxes Supplied as complete product with the protection film Dim.: 86x86 mm
Can't be associated or activated from the Legrand Home + Control App
For local or remote control of lighting Can be controlled by mechanical push-buttons without lamps For all types of lamps (compatible with dimmable lamps): - LEDs and CFL lamps with integrated electronic ballast: 15 VA to 300 VA - Incandescent and halogen lamps: 15 W to 600 W - ELV halogen, CFL lamps with separate ferromagnetic ballast: 15 VA to 300 VA - ELV halogen, CFL lamps with separate electronic ballast: 15 VA to 300 VA Supplied with a bleeder Can be installed in place of an existing switch in a flush-mounting box depth 25 mm Zigbee Certified Product 2 815 03DS Dark Silver 2 815 03MB Matt Black 2 815 03MW O Matt White 2 815 05DS 2 815 05MB Dark Silver Matt Black Matt White 2 815 07DS 2 815 07MB Dark Silver

Matt Black

O Matt White

2 815 07MW

Zigbee/Wi-Fi

gateway

Step 3: Control your connected home

wireless products

Connected

light switches






Pilot your home with your smartphone via Legrand's Home + Control App

The App is available from Google Play and App Store



Tell your home what you want with your voice assistant.

\*\* Available in April 2022



# Distributed by | **bticino**

BTicino (Thailand) Ltd. Bangkok | Office Bangkok | Showroom, 12 F Ploenchit Center 2 Sukhumvit Road, Klongtoey, Bangkok 10110 Tel. +66 (0) 2096 4965 Fax· +66 (0) 2 656 9197