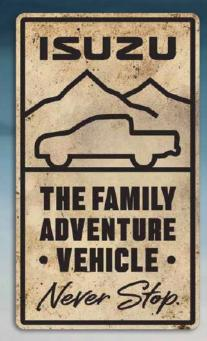
OWN THE HI-GROUND

All hand is



THE ALL-NEW

BS6

STAGE 2

*Accessories shown may not be part of standard equipment.

SUZU

HiLander



ALL ROUNDER.

Begin every day with the absolute best, the one that can give you a headstart in any task you undertake- be it work or play, business or leisure, all you need is the all-new Hi-Lander. It has everything covered - style, comfort, safety and a superior pickup experience. Its versatile personality complements your ambitions and dreams perfectly, to let you do more of everything.

This is one pickup that you will never compromise with. Because the all-new Hi-Lander is also the all-rounder.

The all-rounder.



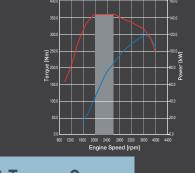
The all-new Hi-Lander has the power you need to get ahead. Whether it's work or leisure, the all-new Hi-Lander promises to make both better. This ultra-capable pickup knows its way around tough workdays and adventure-filled weekends too.





1.9L Diesel Engine with 120 kW (163 hp) Power & 360 Nm Torque

ALL PLAY.



Flat Torque Curve



Diamond-like Carbon-coated Pistons and Injectors



ISUZU Gravity Response Intelligent Platform (iGRIP)

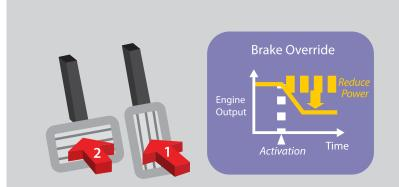
STEEL FIST IN A

dSUZU

Hi-Lander

VELVET GLOVE.



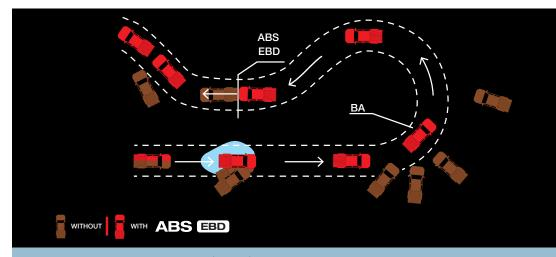


Brake Override System (BOS)



Your search for the perfect travel companion is over. Because the all-new Hi-Lander goes the extra mile to keep you safe and sound at all times. Now you will never have to compromise on your safety or that of your loved ones, ever again.





Anti skid Brake System (ABS) with Electronic Brakeforce Distribution (EBD) Electronic Stability Control (ESC) | Traction Control System (TCS) Hill Descent Control (HDC)

GOOD LOOKS

USUZI

Hilander



*Accessories shown may not be part of standard equipment.

CHECK. COMFORT, CHECK.







A bold profile, a stylish look, and its rugged form give the all-new Hi-Lander an unmistakable personality. Made for the perfect first impression and going the last mile alike, the all new Hi-Lander is hard to miss, no matter the crowd.





RIDES SMOOTH

ANYWHERE.

Hilander


ISUZU

-

The road can be tough, but that doesn't mean the journey has to be. The all-new Hi-Lander is the perfect combination of comfort and convenience. Making every trip, either for work or with the family, the perfect day out.



Front Wrap-around Bucket Seats



3 Point Seatbelts for All Occupants



Improved Rear Seat Angle for Comfort











Idle Stop System (ISS)



MAKE YOUR STATEMENT



SPECIFICATIONS & FEATURES

SPECIFICATIONS	HI-LANDER 2WD MT
ENGINE	
Туре	4 Cylinder, Common Rail, VGS Turbo Intercooled Diesel
Engine Displacement	1898 сс
Max Power	120 kW (163 hp) @ 377 rad/s (3600 rpm)
Max Torque	360 Nm @ 209-262 rad/s (2000-2500 rpm)
TRANSMISSION	
Drive Type	2WD System
No. of Speeds, Shift Type	6 Speed, Manual
SUSPENSION	
Front	Independent Double Wishbone, Coil Spring
Rear	Soft Ride, Leaf Spring
WHEEL	
Tyre Size	245/70 R16
Туге Туре	Radial,Tubeless
Rim Type	Steel rims with Stylish Wheel Caps
BRAKES AND STEERING	
Front Brake Type	Ventilated Disc with Twin-Pot Calipers
Rear Brake Type	Drum
Steering Type	Hydraulic Power Assist with Tilt Adjustment
DIMENSIONS	
Overall Vehicle (LxWxH)	5295 mm x 1860 mm x 1785 mm
Wheelbase	3095 mm
Deck Inner (LxWxH)	1485 mm x 1530 mm x 465 mm
Track Front/Rear	1570 mm
Seating Capacity (Incl. Driver)	5
Fuel Tank Capacity	55 litres
WEIGHT	
Gross Vehicle Weight	2400 kg
Kerb Weight	1835 kg
Deck Carrying Capacity	225 kg
FEATURES	


FEATORES
STYLING
Dark Grey Metallic Finish Grille
Dark Grey Metallic Finish ORVMs
Body Colored Door handles
Chrome Tailgate handles
Centre Mounted Roof Antenna
B-pillar Black-out Film
Rear Bumper
Glossy Black AC Air Vents Finish
Black AC Air Vents adjustment knob Finish
PERFORMANCE
Isuzu Gravity Response Intelligent Platform

Isuzu Gravity Response Intelligent Platform
Powerful Engine with Flat Torque Curve
High Ride Suspension


COMFORT AND CONVENIENCE
Improved Rear Seat Recline Angle for enhanced comfort
ISS (Idle Sop System)
Automatic Climate Control Air Condition with Integrated controls
Twin Cockpit Ergonomic Cabin Design
Central locking remote key
Front Wrap around Bucket Seat
Adjustable Head Rests
6-Way Manually Adjustable Driver Seat
High Quality Fabric Seat Upholstery
Full Carper Floor Covering
3D Electro-luminescent Instrument Cluster with Multi-Information Display (MID)
Speakers with wiring : 4 Speakers (Front Dash/Door)
Flexible Rear Sear - Foladable with 60:40 Tip-Up
Multiple Cup Holders and Storage Compartments
2 Power Outlets (Centre Console & Upper Utility Box)
3 USB Ports (Centre Console & 2nd Row Floor Console)
Auto down power windows (Driver)
Gear Shift Indicator
DPD & SCR Level Indicators
Vanity Mirror on Passenger sun visor
Coat Hooks
Overhead Dome Lamp
Stylish Wheel Covers
SAFETY AND SECURITY
Anti skid Brake System (ABS) with Electronic Brakeforce Distribution (EBD)
Electronic Stability Control (ESC)
Traction Control System (TCS)
Hill Descent Control (HDC)
Emergency Brake Assist (EBA)
Brake Override System (BOS)
Dual Front Airbags
Collapsible Steering coloumn Rear De-Fogger
Pre-Tensioners with load limiters for front seat belts
3 Point Seatbelts (All seats)
Occupant Detection Sensor (All seats)
ISOFIX Anchorages for child seat
Rear Door Child Lock
Engine Immobiliser
Pedestrian friendly front fascia
Rear Parking Sensor
High Tensile Steel Bodywith Tailor Welded Blanks
Side Anti-Intrusion Bars
Chassis and Cabin with Crumple Zones
Driver & Passenger seat belt warning
Steel underbody protection plates
Warning Lamps and Buzzers
*Select models are available on GeM

THEALL ROUNDER. LOADED WITH ACCESSORIES.











ISUZU MOTORS INDIA PRIVATE LIMITED

9th Floor, Prestige Centre Court - Office Block, Nexus Vijaya Mall, No. 183, N. S. K Salai, Vadapalani, Chennai - 600 026, Tamil Nadu, India. Toll Free No.: 1800 4199 188

Disclaimer—Isuzu Motors India Pvt. Ltd. ("Isuzu") reserves the right to alter or discontinue any specification or any detail of the vehicle (including interiors or approved genuine accessories) without any prior information/notice to existing or prospective customers. Isuzu also has the right to permanently or temporarily discontinue manufacturing of any vehicle or model without any prior information/notice to existing or prospective customers. The specifications and details provided are authentic as on the date* of the printing/publication of this information. Kindly check with Isuzu Dealers for the latest/updated information on the specifications and/or any other details including details of vehicle price and approved genuine accessories. There could be slight variations in the colour of the actual vehicle body/interiors/genuine approved accessories and the colour seen in the printed photos. Kindly contact your nearest Isuzu Dealer to know and feel the exact colour of the vehicle body/interiors/genuine accessories. Certain parts of the vehicle seen in the printed photo are Accessories. These Accessories are not part of the vehicle being sold to the customer. Accessories have to be purchased separately. Isuzu advices to use only approved genuine accessories and not to use any non-genuine fitments. Please contact our dealers for details of approved genuine accessories/fitments. All our vehicles manufactured after 1st April 2020 are compliant with Bharat Stage 6 Stage 2 emission norms. *Date of printing/publication: 20th April, 2024.



