# Federated Philatelist

Journal of the Northwest Federation of Stamp Clubs

No. 232 September 2020



# **Topical Stamps in Washington State Symbols**

Vera Felts, of the Strait Stamp Society, gave an informative and entertaining presentation on "Topical Stamps in Washington State Symbols" at the SEAPEX 2020 virtual show. In the presentation, Vera had the sound clip of the state amphibian, the Pacific Chorus Frog. She also had embedded in the PowerPoint Woody Guthrie playing the state folk song, "Roll on Columbia, Roll on".

The presentation was recorded and can be viewed at http://seapexshow.org/

#### \* \* \* Contents Inside \* \* \*

Topical Stamps in Washington State Symbols p. 1
World's First Virtual Stamp Exhibition p. 2
Northwest Federation of Stamp Clubs Meeting at SEAPEX - Lisa Foster
Evergreen Stamp Club - Zooming Through the Pandemic - Lisa Foster
Jack Congrove - Memorial Service p. 5
NW Federation member groups p. 6
How to Determine the Perforation of a Stamp Using a Scanner, a PC and Photoshop - Darin Cherniwchan

.

# The Federated Philatelist Editor

Sept 2020 - Darin Cherniwchan Dec 2020 - George Struble

# Northwest Federation of Stamp Clubs

www.nwfedstamps.org

#### **Executive Secretary**

LARRY CRAIN (to 2022) P.O. Box 4395 Medford, Oregon 97501 Phone: 541-779-9462 larry.crain@gmail.com

#### Chairman of Board

ERIC KNAPP (to 2021) Anchorage, Alaska

#### Treasurer

ALEX HADDEN (to 2023) 19-7651 Francis Road Richmond, B.C. V6Y 1A3 alex-hadden@shaw.ca

#### **Board of Directors**

DARIN CHERNIWCHAN (to 2021)
Chilliwack, British Columbia
JIM HIRSTEIN (to 2021)
Florence, Montana
TERRY LEISHMAN (to 2022)
Surrey, British Columbia
GEORGE STRUBLE (to 2022)
Salem, Oregon

#### Webmaster

David Harris Moses Lake, Washington sqpiano@gmail.com

#### **Judging Chairman**

DICKSON PRESTON Seattle, Washington

#### Historian

**BILL AILES** 

Spokane, Washington

#### **Facebook**

# The World's First Virtual Stamp Exhibition

https://stampex.vfairs.com



### Northwest Federation of Stamp Clubs Meeting @ SEAPEX – Lisa Foster

There were 20 in attendance at the September 12, 2020 NWFSC Meeting held on zoom during SEAPEX 2020's virtual show. The Federation is seeking a permanent editor for the Federated Philatelist and a webmaster for the website. If interested, or have a suggestion please let a board member know.

There was also a call out for nominations for the 2021 elections; a treasurer and two directors. Alex Hadden in the incumbent treasurer, and the incumbent directors are Jim Hirstein and Darin P. Cherniwchan.

Larry Crain shared that he feels like he is attending a bourse weekly as he is findings things he didn't know he had in his closet of stamp boxes. Larry noted that philatelists will probably fair well during these times as we are used to solitude.

Bill Ailes shared he is enjoying attending events online including the Virtual Stamp Show, philatelic meetings, facebook and also organizing his own collection.

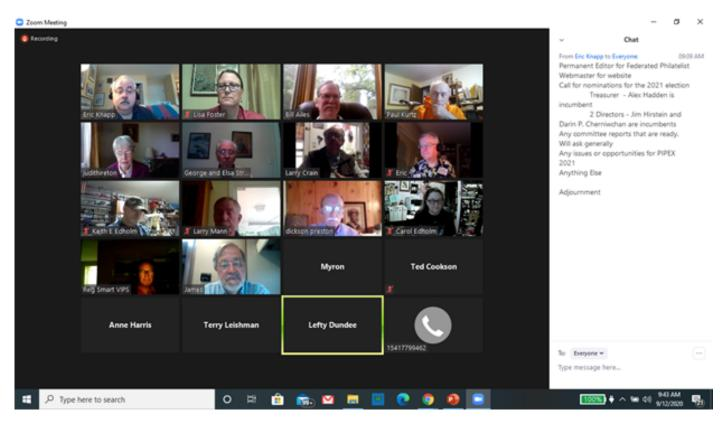
Attendees shared some of the many organizations that are holding virtual stamp club meetings. Disckson Preston shared the Puget Sound Collectors Club meet on Thursdays at 2:00 p.m. and have a show and tell, which is open to all. The Strait Stamp Society and Evergreeen Stamp Club are also holding meetings by zoom. George Strubble shared the Salem Stamp Club has been holding meetings by zoom and is planning to hold a joint meeting with the Sacramento Stamp Club.

The Peace Arch Stamp Club has been holding parking lot stamp sales. Infromation and photos from their events can be found on their website https://www.peacearchstampclub.com/. It would be great if all the NWFSCs would send the dates/times of their mettings, with information on who to contact for an invitation, to be published in the NW Philatelist. Bill Ailes gave a brief presentation about the NWFC Facebook page which was started five years ago. On it he shares new stamps, historic stamps, NW philatelic history, videos, and posts honoring individuals. Bill encouraged members to post to the site.

Bill Ailes is also the NWFSC Historian. In 2018 he picked up matrials held by David Harris and Jack Congrove. He has a total of eight boxes of programs, newsletters and items. Bill encouraged member clubs to send him items to be archived. A discussion followed regarding options for permanent archiving, the dream of a NWFSC museum and so much more.

Eric Knapp announced the American Topical Association is planning a series of programs in October for Stamp Collecting Month, with the theme, "Fall into Topicals." Attendees do not need to be members of the ATA and it is free to attend. Information and registration will be on the new ATA website. https://americantopical.org/

The next NWFSC General Meeting is planned to be held at PIPEX 2021



# **Evergreen Stamp Club: Zooming through the Pandemic – Lisa Foster**

The Evergreen Stamp Club had not had a meeting since February 2020 due to COVID19. In June, the ESC held its first virtual meeting via Zoom. There were eight attendees who checked in and shared what they have been doing during this time of social distancing. Ann Byerly, the ATA Chapter Coordinator was a guest at the meeting and shared information regarding her role at the ATA, some of the benefits are available to chapters, and what some clubs are doing during the pandemic. We also had some fun guessing the idioms demonstrated through philatelic material in Tom Fortunato's exhibit, "Life is Just a Bowl of Cherries; Idioms Illustrated and Explained. His exhibit is available online at http://www.frontiernet.net/~stamptmf/exhibits/idioms/index.html. The answer key is also available. As attendees entered the meeting, they were assigned a number which was used for the door prize drawing. The winners then received their stamps in the mail.

The July Zoom Meeting had seven attendees. Lisa Foster shared upcoming virtual philatelic events occurring nationwide, which will now be listed in "upcoming events" section of the club's newsletter. Attendees shared the collecting interests they have in addition to philately. There were discussions of the pros and cons of ordering online, condition of mail received, and delays/disruptions in mail service secondary to COVID19. Each attendee was asked to bring an item to Show & Tell. Items included recent acquisitions, stamp hinges, albums, philatelic puzzles completed and society magazines. We also reminisced about technology, computers, and contemplated the future of stamp shows.

At the August Zoom meeting attendees played, "U.S. Philatelic Trivia" which Larry Rausch created for the RPA in July 2018. It is available at http://www.rpastamps.org/rpa-presentations.html. In addition, each participant was asked to bring and show three to five stamps that represented themselves and share why they chose those stamps.

The Evergreen Stamp Club meets the third Wednesday of every month at 7:00 p.m. We miss seeing our philatelic friends from the NWFSC and would love to have you join us. For an invitation to join the Zoom meeting, email Lisa Foster at fosteld@gmail.com.

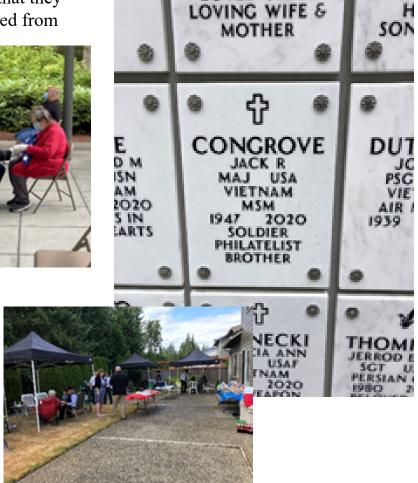
4

# **Jack Congrove - Memorial Service**

On August 8, 2020, a memorial service with military honors was held at Tahoma National Cemetery in honor of Jack Congrove. The service was conducted by the Army Military Honors Team and lasted 30 minutes. Only 25 people were allowed to be in attendance due to restrictions in place due to the pandemic. The majority of attendees were family, and friends from the military and Peace Corps. Following the service there was an outdoor memorial hosted by Jack's friends and neighbors in University Place WA. Jack's sister Rhonda, and his nephew Mark, were "overwhelmed with everyone's desire" to be at Jack's service, and were sorry that everyone who wanted to attend were unable to do so. They knew all of us were there in our hearts and stated that they appreciated all the support they received from the philatelic community.







# Member Clubs NW Federation

### Alaska

Alaska Collectors' Club 66 members

contact: alaskaphilatelic.org

Anchorage Philatelic Society 73 members

contact: anchoragephilatelic.org

Gastineau Philatelic Society 9 members contact: PO Box 20641, Juneau, AK 99802

#### Alberta

Edmonton Stamp Club 215 members

contact: edmontonstampclub.com

# **British Columbia**

British Columbia Philatelic Society 40 members

contact: bcphilatelic.org

Fraser Valley Philatelic Club 90 members contact: michaelanderson@shaw.ca

Lynn Valley Stamp Club no report

Okanagan Mainline Phil. Assoc. 46 members

contact: www.OkanaganStampClubs.
Pacific Northwest Reg. - BNAPS 162 members

contact: niacohi@shaw.ca

contact: pjacobi@shaw.ca

Peace Arch Stamp Club 59 members contact: www.peacearchstampclub.com

Vancouver Island Philatelic Soc. 68 members

contact:

# Idaho

Eagle Stamp and Post Card Club 20 members

contact: paul4@cableone.net

# Montana

Garden City Stamp Club 25 members contact: gardencitystampclub.com

# Oregon

Central Oregon Postal Collective 23 members

contact:

Greater Eugene Stamp Society 52 members

contact: greatereugenestampclub.weebly.com

Northwest Philatelic Library --- open Tuesdays 10-2 & 6:30-8:30 pm

Oregon Stamp Society 189 members

contact: www.oregonstamosocity

Pacific NW Postal History Society 111 members

contact: pnwphs.org

Salem Stamp Society 82 members

contact: www.salemstampsociety.com Southern Oregon Philatelic Soc. 27 members

contact: www.stamps.org/SOPS

Umpqua Valley Stamp Club 12 members

contact:

### Saskatchewan

Regina Philatelic Club, Inc. 30 members contact: https://reginastampclub.ca

# Washington

Collectors Club of Seattle no report

old: PO Box 2295, Kirkland WA 98083-2295

Evergreen Stamp Club 14 members

https://classicstamps.org/Evergreen-Stamp-Club

Greater Eastside Stamp Society 23 members

contact: www.facebook/GESS

Inland Empire Philatelic Society 64 members

contact: IEPS-stamps.com

Olympic Philatelic Society 12 members

contact:

Puget Sound Collectors Club no report

contact:

Sno-King Stamp Club 47 members

contact: sno-kingstamp club.freehostia.com

Strait Stamp Society 35 members

contact: straitstamp.org

Tacoma Stamp Club 21 members

contact:

Tri-Cities Stamp Club 32 members

contact: <a href="www.tri-citiesstamp">www.tri-citiesstamp</a> club.org
USS Puget Sound Chapter 24

9 members

contact:

Washington State Philatelic Soc. 10 members

contact: 3028 Western Ave #202, Seattle

# Yukon

no active clubs - The Yukon is a part of the Federation and while there have been clubs in Whitehorse and Dawson City, there is not one at the present time.

Listed here is the information given on the 2019 annual report. Please send any corrections and additions. Officer contact information is on file with the Treasurer and Executive Secretary. Also see the website.

The PIPEX medal given to exhibitors for award-winning exhibits (gold, vermeil, silver, silver-bronze and bronze) is nine-sided to represent the nine areas of the Federation.

# How to Determine the Perforation of a Stamp Using a Scanner, a PC and Photoshop™

By Dr. Darin P. Cherniwchan

Correctly determining the perforation of a postage stamp is a critical element in philately. However, determining a stamp's perforation has its challenges. Not everyone measures the perforation in exactly the same way, even amongst the most experienced collectors. Moreover, subtle but significant differences exist between the common perforation gauges currently available.

This article will help illustrate how to accurately determine the perforation of a stamp without the need of a handheld gauge.

For the purposes of this article, I have used an Epson™ Perfection V600 Photo Flatbed Scanner and Adobe™ Photoshop CC Version 19.1.5. Other types of photo software can be used but require a Ruler Tool feature to enable this method of digital perforation measurement.

#### **Calculations**

The perforation (P) of a stamp is the number of perforations or teeth (T) in 2 cm.

$$P = \frac{T}{2 \ cm}$$

1 inch = 2.54000508 cm

Based on the resolution of the scan in dpi (dots per inch):

$$300 \ dpi = \frac{300 \ dots}{1 \ inch} = \frac{300 \ dots}{2.54000508 \ cm} = 118.11 \ dots \ per \ cm = 236.22 \ dots \ per \ 2 \ cm$$

$$600 \ dpi = \frac{600 \ dots}{1 \ inch} = \frac{600 \ dots}{2.54000508 \ cm} = 236.22 \ dots \ per \ cm = 472.44 \ dots \ per \ 2 \ cm$$

$$1200 \ dpi = \frac{1200 \ dots}{1 \ inch} = \frac{1200 \ dots}{2.54000508 \ cm} = 472.44 \ dots \ per \ cm = 944.88 \ dots \ per \ 2 \ cm$$

$$2400 \ dpi = \frac{2400 \ dots}{1 \ inch} = \frac{2400 \ dots}{2.54000508 \ cm} = 944.88 \ dots \ per \ cm = 1889.76 \ dots \ per \ 2 \ cm$$

$$4800 \ dpi = \frac{4800 \ dots}{1 \ inch} = \frac{4800 \ dots}{2.54000508 \ cm} = 1889.76 \ dots \ per \ cm = 3779.52 \ dots \ per \ 2 \ cm$$

Based on the above calculations, the following formula (Table 1) can be used to calculate the perforation of a stamp both precisely and accurately, virtually eliminating inter-user variation.

Calculated Perforation at 300 dpi = 
$$\frac{\# T \ counted}{\# \ dots \ measured} \times 236.22 \ dots$$

Calculated Perforation at 600 dpi =  $\frac{\# T \ counted}{\# \ dots \ measured} \times 472.44 \ dots$ 

Calculated Perforation at 1200 dpi =  $\frac{\# T \ counted}{\# \ dots \ measured} \times 944.88 \ dots$ 

Calculated Perforation at 2400 dpi =  $\frac{\# T \ counted}{\# \ dots \ measured} \times 1889.76 \ dots$ 

Calculated Perforation at 4800 dpi =  $\frac{\# T \ counted}{\# \ dots \ measured} \times 3779.52 \ dots$ 

Table 1 – Formula Used to Calculate Digital Perforations

#### Here is an example of how to determine a stamp's perforation digitally:

You scan a stamp at 1200 dpi.

You open the image in Adobe™ Photoshop CC (Fig. 1).

You use the Ruler function to measure the number of pixels between two chosen teeth using the same part of each tooth (in this case Zone 3 as illustrated in Fig. 2) to measure from.

The number of measured dots is 643.23

The number of teeth counted is 8. Please note that the first tooth is measured as "Tooth Zero".

The Digital Perforation Measurement is:

Perforation at 1200 dpi = 
$$\frac{\# T counted}{\# dots \ measured} \times 944.88 \ dots$$
  
=  $\frac{8}{643.23} \times 944.88 \ dots$   
= 11.75

The stamp's top perforation is 11.75 (measured from Zone 3) and is accurate to the second decimal place. The Zone chosen will depend on the quality of the perforations. With a little practice, you will instinctively choose the Zone that best gets the job done for each side of the stamp.



Fig. 1 Screen Image of Adobe™ Photoshop CC

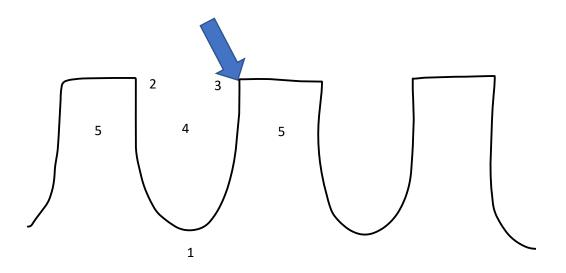


Fig. 2 - Perforation Zones (Zone 4 is at the centre of the perf hole)

With a little practice, you will be determining perforations quickly, confidently and with accuracy and precision.

Hopefully, this technique will catch on and become the gold standard in perforation measurement.

Feel free to email me at *chickenchan@icloud.com* with your ideas, comments and suggestions.

Happy Stamping!

Darin Cherniwchan

www.smallqueens.ca