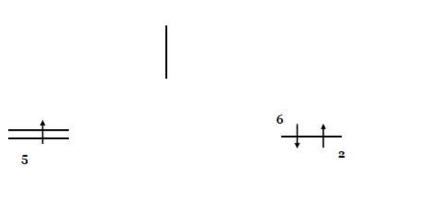
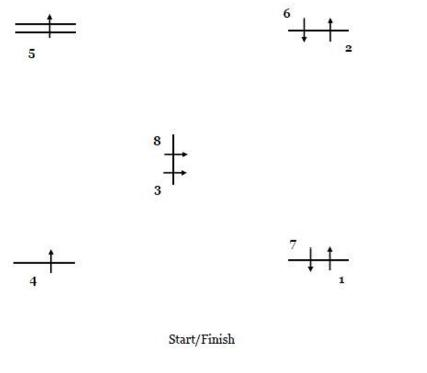
Hunter Over Fences/Open Jumping patterns for **2022 Rocky Mtn. Regional <u>AND</u> WEST WORLD** (both shows)

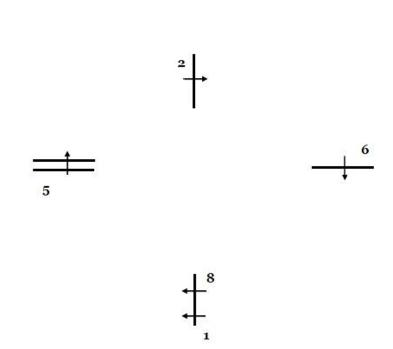
Hunter Over Fences 10-13, 14-18

Open Jumping 10-13, 14-18

9 & U - Use this pattern below for both HOF and Jumping at both the Regional and West World



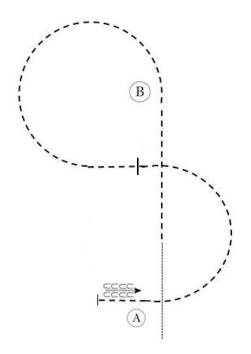




$$\frac{7}{4}$$

Start/Finish

Hunt Seat Equitation 9 & U, W/T HSE 18 & U, W/T HSE 19 & O, Adult Non-Pro (W/T Division)

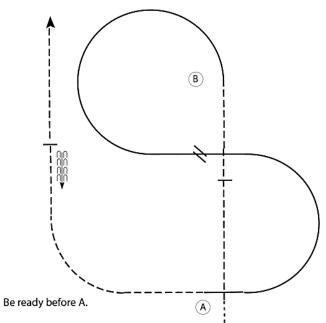


Be ready before A.


- 1. Walk to A and 1/3 of the way to B.
- 2. Sitting trot to B.
- 3. At B, posting trot in a circle on the right diagonal.
- 4. When even with B, change diagonals and trot in a half circle past A.
- 5. Stop and back until even with A.

2022 Rocky Mtn. Regional

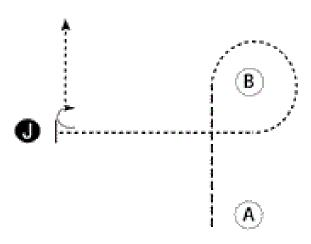
Hunt Seat Equitation 10-13, 14-18, 19 & O, Adult Non-Pro (W/T/C Division)



- 1. Walk to A. Left diagonal trot halfway to B.
- 2. Halt for 3 seconds. Right diagonal trot to B.
- 3. Left lead canter in circle to center of pattern.
- 4. Change leads.
- 5. Right lead canter in a half circle to A.
- 6. Trot left diagonal around corner and halfway down line.
- Halt and back approximately one horse length. Sitting trot to exit.



Leadline Showmanship (W/T), Showmanship 9 & U

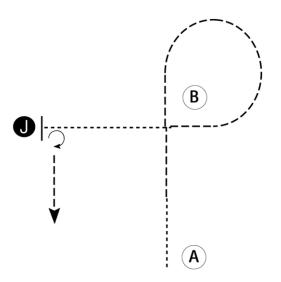


- 1. Trot from A to B.
- 2. Walk around B and to judge.
- 3. Stop and set up for inspection.
- 4. When dismissed, perform a 90 degree turn and walk away.

Follow the instructions of the ring steward.

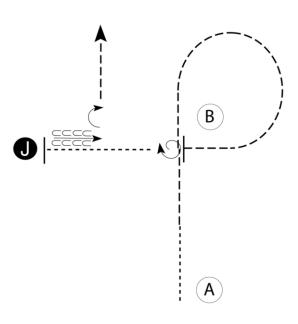
2022 Rocky Mtn. Regional

Showmanship 10-13



- 1. From A, walk halfway to B.
- 2. Trot to and around B as shown.
- ${\bf 3}.$ When just past B, begin to walk, and walk to judge and set up for inspection.
- 4. When dismissed, perform a 270 degree turn to the right and trot away.

Showmanship 14-18, 19 & O Adult Non-Pro (W/J and W/J/L Division)

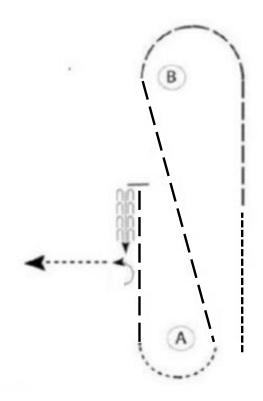


- 1. From A, walk halfway to B.
- 2. Trot to and around B as shown.
- 3. Stop when just past B. Perform a 360 degree turn.
- 4. Walk to judge and set up for inspection.
- 5. When dismissed, back one pony length.
- 6. Perform a 90 degree turn and trot away.

Follow the instructions of the ring steward.

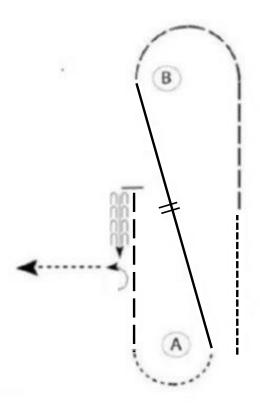
2022 Rocky Mtn. Regional

Bareback Horsemanship 9 & U (W/T)



- 1. From A, walk halfway to B.
- 2. Jog around B, and to A.
- 3. Walk around A.
- 4. Jog until halfway between A and B.
- 5. Stop and back one pony length.
- 6. Perform a 90 degree turn to the left and walk away.

Bareback Horsemanship 10-13, 14-18



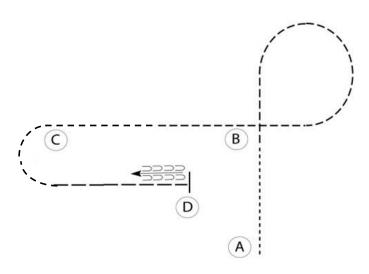
- 1. From A, walk halfway to B.
- 2. Jog to and around B as shown.
- 3. Lope on the left lead until halfway between A and B.
- 4. Change leads and lope to A.
- 5. Walk around A.
- 6. Jog until halfway between A and B.
- 7. Stop and back one pony length.
- 8. Perform a 90 degree turn to the left and walk away.

Follow the instructions of the ring steward.

2022 Rocky Mtn. Regional

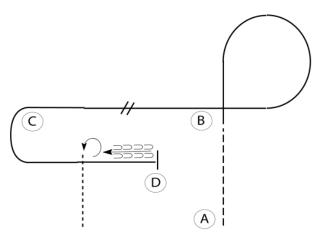
Leadline Horsemanship (W/J) *is rail work only, no pattern.*

Western Horsemanship 9 & U, W/T WH 18 & U, W/T WH 19 & O, Adult Non-Pro (W/J Division)



- 1. Walk from A to B.
- 2. At B, jog a circle to the right as shown.
- 3. Continue jogging past B and around C.
- 4. From C, extend the jog to D.
- 5. At D, stop and back 4 steps.

Western Horsemanship 10-13

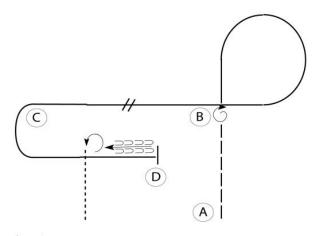


- 1. Jog from A to B.
- 2. At B, lope a circle on the right lead.
- 3. Halfway between B and C, perform a lead change.
- 4. Lope on the left lead around C to D.
- 5. At D, stop and back 4 steps.
- 6. Perform a 270 degree turn to the left and walk off.

Follow the instructions of the ring steward.

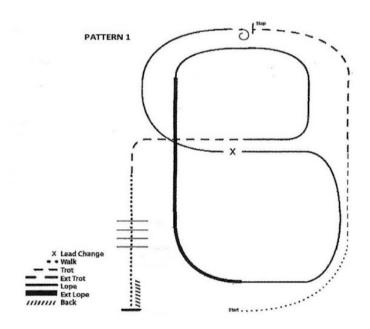
2022 Rocky Mtn. Regional

Western Horsemanship 14-18, 19 & O, Adult Non-Pro (W/J/L Division)



- 1. Extend the jog from A to B.
- 2. Stop at B, and perform a 360 turn to the right.
- 3. Lope a circle to the right on the right lead.
- 4. Halfway between B and C, perform a lead change.
- 5. Lope on the left lead around C to D.
- 6. At D, stop and back 4 steps.
- 7. Perform a 270 degree turn to the left and walk off.

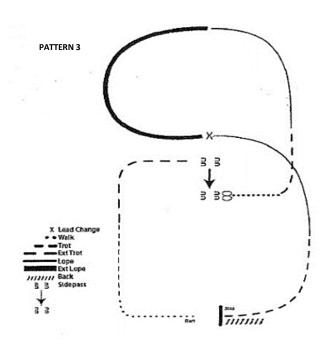
Ranch Riding 18 & U



- 1. Walk
- 2. Trot
- 3. Extended trot. At the top of the arena, stop
- 4. 360 degree turn to the left
- 5. Lope left lead half circle to the center of arena
- 6. Change leads (simple or flying)
- 7. Right lead half circle
- 8. Extended lope right lead up the long side of the arena
- 9. Collect back to a lope around the top of the arena and back to center
- 10. Break down to an extended trot
- 11. Walk over logs
- 12. Stop and back

2022 Rocky Mtn. Regional

Ranch Riding 19 & O

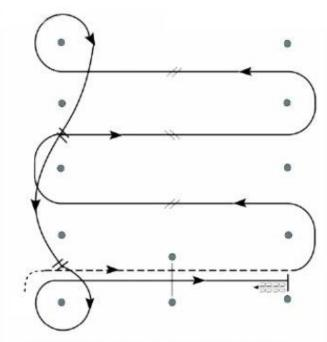


- 1. Walk to the left around corner of arena
- 2. Trot
- 3. Extended trot along the side of arena and around corner to center
- 4. Stop, sidepass right
- 5. 360 degree turn each direction, either way first (R-L or L-R)
- 6. Walk
- 7. Trot
- 8. Lope left lead
- 9. Extended lope
- 10. Change leads (simple or flying)
- 11. Collect to a lope
- 12. Extended trot
- 13. Stop and back

2022 Rocky Mtn. Regional

Western Riding 13 & U

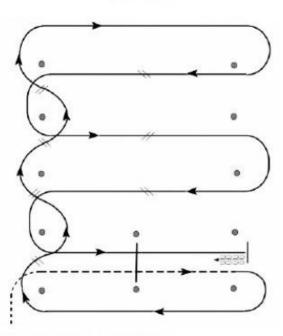
PATTERN 5



- 1. Walk at least 15' to first marker, transition to jog, jog over log.
- 2. Transition to left lead lope.
- 3. First crossing change.
- 4. Second crossing change.
- 5. Third crossing change.
- 6. Circle and first line change.
- 7. Second line change and circle.
- 8. Lope log.
- 9. Stop and back.

Western Riding 14-18

PATTERN 6



- 1. Walk, transition to jog, jog over log.
- 2. Transition to lope, on right lead around end.
- 3. First line change.
- 4. Second line change.
- 5. Third line change.
- 6. Fourth line change.
- 7. First crossing change.
- 8. Second crossing change.
- 9. Third crossing change.
- 10. Lope over log.
- 11. Lope, stop and back.