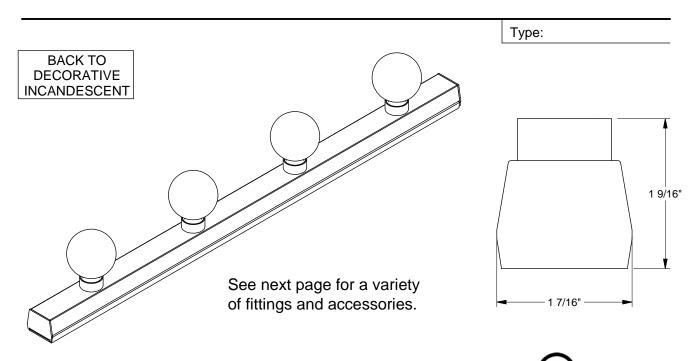


RM SERIES DECORATIVE STRIP LIGHTING CANDELABRA BASE LAMPS



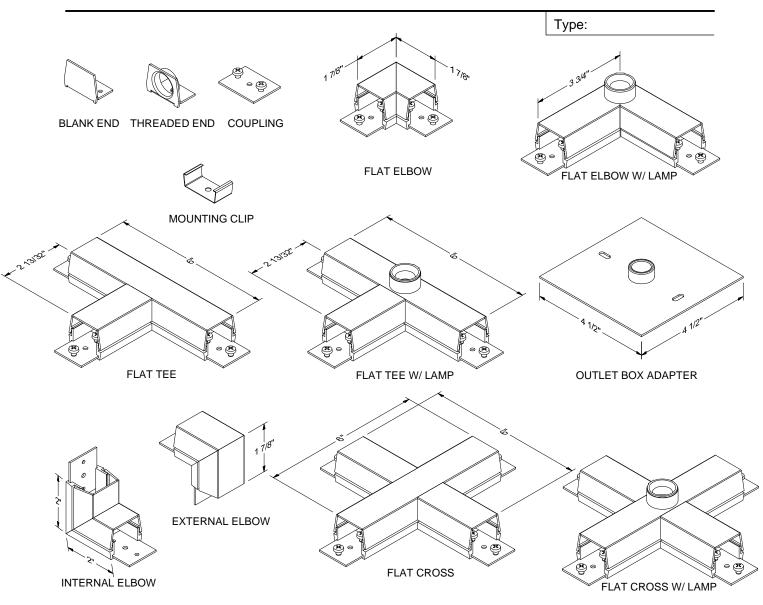
DESCRIPTION	SATIN ALUM.	POLISHED ALUM.	POLISHED GOLD
2' fixture, 4 lampholders, 6" o.c.	118020	118021	118022
3' fixture, 6 lampholders, 6" o.c.	118030	118031	118032
4' fixture, 8 lampholders, 6" o.c.	118040	118041	118042
5' fixture, 10 lampholders, 6" o.c.	118050	118051	118052
10' fixture, 20 lampholders, 6" o.c.	118100	118101	118102

SPECIFICATIONS

- Extruded aluminum with satin, polished aluminum or polished gold finish standard, custom finishes available upon special request.
- · Supplied with phenolic candelabra base lamp holders, lamps by others.
- Fixtures are shipped with blank end caps, for continuous row mounting, simply remove end caps where luminaires meet, and use the internal coupler (provided) to make a seamless link.
- · Easy installation and wiring through snap off wiring compartment.
- · Incandescent lamps are easily dimmed with standard dimming controls.
- · Lamps mounted on 6 in. centers is standard.
- · 40 watt max lamps for ceiling mount, 60 watt max for wall mounting or lamp base down mounting.
- · Ideal for use with screw base energy efficient alternate to incandescent lamps.
- · All units are UL & CUL LISTED damp locations. Optionally available for wet locations.
- · Consult factory for special lengths, miters, lamp spacing, curving & layouts,
- On custom length continuous row luminaires lamp centers are adjusted to fit evenly over the length of the fixture.
- · Lamp guards are available. See lamp guard sheets for information.



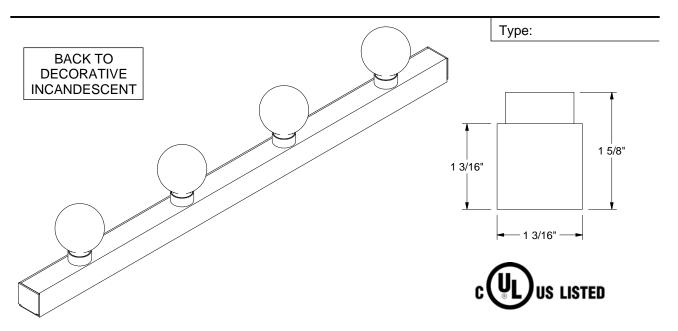
RM SERIES DECORATIVE STRIP LIGHTS CANDELABRA BASE LAMPHOLDERS



DESCRIPTION	SATIN ALUMINUM	POLISHED ALUMINUM	POLISHED GOLD
COUPLING	118430	118430	118430
BLANK END	118470	118471	118472
END FITTING, 1/2" THREADED END	118480	118481	118482
MOUNTING CLIP	118491	118491	118492
BOX ADAPTER	118700	118701	118702
FLAT ELBOW	118890	118891	118892
FLAT ELBOW W/ LAMP HOLDER	118900	118901	118902
INTERNAL ELBOW	118910	118911	118912
EXTERNAL ELBOW	118920	118921	118922
TEE	118930	118931	118932
TEE W/ LAMPHOLDER	118940	118941	118942
CROSS	118950	118951	118952
CROSS W/ LAMPHOLDER	118960	118961	118962
LAMPGUARD	118001	118001	118002



SL-SQ SERIES DECORATIVE STRIP LIGHTS CANDELABRA BASE LAMP HOLDERS



DESCRIPTION	SATIN	POLISHED	POLISHED
	<u>ALUMINUM</u>	<u>ALUMINUM</u>	GOLD
2' FIXTURE, 4 LAMP HOLDERS, 6" O.C.	130020	130021	130022
3' FIXTURE, 6 LAMP HOLDERS, 6" O.C.	130030	130031	130032
4' FIXTURE, 8 LAMP HOLDERS, 6" O.C.	130040	130041	130042
5' FIXTURE, 10 LAMP HOLDERS, 6" O.C.	130050	130051	130052
10' FIXTURE. 20 LAMP HOLDERS. 6" O.C.	130100	130101	130102

SPECIFICATIONS

- · Extruded aluminum with anodized, polished aluminum or polished gold finish standard, custom finishes available upon special request.
- · Supplied with phenolic candelabra base lamp holders, lamps by others.
- · Fixtures are shipped with blank end caps, for continuous row mounting, simply remove end caps where luminaires meet, and use the internal coupler (provided) to make a seamless link.
- · Easy installation and wiring through snap off wiring compartment.
- · Incandescent lamps are easily dimmed with standard dimming controls.
- · Lamps mounted on 6 in. centers is standard.
- · 40 watt max lamps for ceiling mount, 60 watt max for wall mounting or lamp base down mounting.
- · Ideal for use with screw base energy efficient alternate to incandescent lamps.
- · All units are UL & CUL LISTED damp locations. Optionally available for wet locations.
- · Consult factory for special lengths, miters, lamp spacing, curving & layouts,
- · On custom length continuous row luminaires lamp centers are adjusted to fit evenly over the length of the fixture.
- · Lamp guards are available. See lamp guard sheets for information.



SL-SQ SERIES DECORATIVE STRIP LIGHTS CANDELABRA BASE LAMP HOLDERS

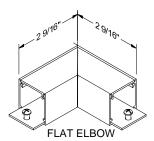
Type:

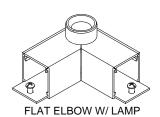


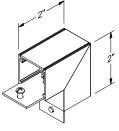


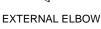


BLANK END THREADED END COUPLING

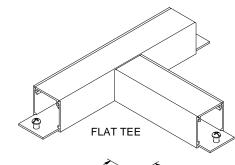


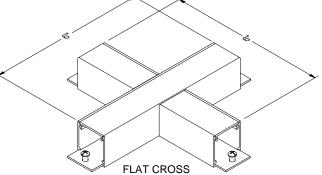


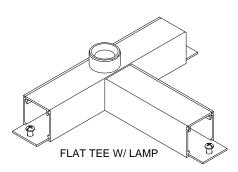


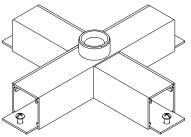


INTERNAL ELBOW









FLAT CROSS W/ LAMP

DESCRIPTION	SATIN ALUMINUM	POLISHED ALUMINUM	POLISHED GOLD
COUPLING	130430	130430	130430
BLANK END	130470	130471	130472
END FITTING, 1/2" THREADED END	130480	130481	130482
FLAT ELBOW	130890	130891	130892
FLAT ELBOW W/ LAMP HOLDER	130900	130901	130902
INTERNAL ELBOW	130910	130911	130912
EXTERNAL ELBOW	130920	130921	130922
TEE	130930	130931	130932
TEE W/ LAMPHOLDER	130940	130941	130942
CROSS	130950	130951	130952
CROSS W/ LAMPHOLDER	130960	130961	130962
LAMPGUARD	118001	118001	118002