

TEXAS EDUCATION AGENCY'S

Accountability Ratings and Texas Academic Performance Report (T.A.P.R.)

Based on the 2018-2019 School Year

Independence Title





GENERAL SCHOOL INQUIRIES AND INFORMATION

For general information about the requirements of public schools in Texas, you may contact the Office of General Inquiry.

> You may contact staff members of this office by phone or e-mail:

- Call the Office directly at 512-463-9734 during normal business hours.
 - Send your inquiry by e-mail to: generalinguiry@tea.state.tx.us

Spanish speakers are available (se habla español).

TEA: Texas Education Agency www.tea.state.tx.us

Have a question about general requirements of school districts under the Texas Education Code? Please see the frequently asked guestions below:

- General Questions www.tea.state.tx.us/gir/faq/general.html This section answers questions on general school or education issues.
- School Board Questions www.tea.state.tx.us/gir/faq/schoolboard.html This section answers questions as they pertain to a local school board, board meetings, board minutes among other issues.
- School District Questions www.tea.state.tx.us/gir/fag/schooldist.html This section answers questions regarding School District issues dress code, immunizations, absentee policy drug searches and more.
- Student Questions www.tea.state.tx.us/gir/fag/studentguestions.html This section answers questions pertaining to issues regarding public school students.
- Teacher Questions www.tea.state.tx.us/gir/faq/teacher.html This section answers questions pertaining to issues of interest to teachers in the public school system
- Public Information Request www.tea.state.tx.us/gir/PublicInfoMain.html

T.A.P.R.

Texas Academic Performance Reports

The Texas Academic Performance Reports (TAPR) pull together a wide range of information on the performance of students in each school and district in Texas every year. Performance is shown disaggregated by student groups, including ethnicity and low income status. The reports also provide extensive information on school and district staff, programs, and student demographics.

ACCOUNTABILITY RATINGS Ratings are based on the 2018-19 School Year. The TEA updates the ratings in August of each year.

The Texas Education Agency Multi-Year District Ratings show the accountability ratings for districts and all schools within the district (based on the new STAAR State of Texas Assessments of Academic Readiness tests as well as other indicators.

Who is Rated?

Districts

Beginning the first year they report fall enrollment, school districts and charter schools are rated based on the aggregate results of students in their campuses. Districts without any students enrolled in the grades for which STAAR assessments are administered (3-12) are assigned the rating label of Not Rated. State-administered school districts, including Texas School for the Blind and Visually Impaired, Texas School for the Deaf, Texas Juvenile Justice Department, and Windham School District are not assigned a state accountability rating.

Campuses

Beginning the first year they report fall enrollment, campuses and open-enrollment charter schools, including alternative education campuses (AECs), are rated based on the performance of their students. For the purposes of assigning accountability ratings, campuses that do not serve any grade level for which the STAAR assessments are administered are paired with campuses in their district that serve students who take STAAR. Please see "Chapter 7—Other Accountability System Processes" for information on pairing.

2018-19 Rating Labels

Districts and campuses receive an overall rating, as well as a rating for each domain. The 2019 rating labels for districts and campuses are as follows.

- A Exemplary performance
- B Recognized performance
- C Acceptable performance
- D In need of improvement
- F Unacceptable performance
- A, B, C, or D: Assigned for overall performance and for performance in each domain to districts and campuses (including those evaluated under alternative education accountability [AEA]) that meet the performance target for the letter
- F: Assigned for overall performance and for performance in each domain to districts and campuses (including AEAs) that do not meet the performance target
- Not Rated: Assigned to districts and campuses that under certain, specific circumstances—do not receive a rating

The A-F ratings are based on three factors, or "domains," according to the TEA. "Student achievement" and "school progress" combine for 70 percent of the rating, while "closing the gaps" makes up 30 percent.



Austin ISD

www.austinisd.org District Overall Bating R

District Overall hatting	
Total Students	81,346
Total Staff (Teachers/Admin)	11,379
Students per Teacher	14.3
Attendance Rate	95.2%
Dropout Rate (Grades 9-12)	0.8%
% Tested - SAT/ACT	70.7%
Average SAT Score	1098
Average ACT Score	22.5
STAAR Test Participation (All Grades)	99.0%
STAAR All Subjects (All Grades)	78.0%
4-Year Graduation Rate without Exclusions	90.2%

STAAR Test Participation (All Gra	ades) 99.0%
STAAR All Subjects (All Grades)	78.0%
4-Year Graduation Rate without Ex	clusions 90.2%
Trous Graduation Hate William E	.0.00.01.0 00.270
Accountability Ratings	
Campus	Rating
Akins High School	В
Postsecondary Readiness	Distinction Earned
Comparative Closing the Gaps	Distinction Earned
Allison Elementary	С
Alternative Learning Center	Not Rated
Anderson High School	A
ELA/Reading	Distinction Earned
Mathematics	Distinction Earned
Science	Distinction Earned
Social Studies	Distinction Earned
Postsecondary Readiness	Distinction Earned
Andrews Elementary	F
Austin High School	A
ELA/Reading	Distinction Earned
Postsecondary Readiness	Distinction Earned
Austin ISD Child Development Center	В
Austin St Hospital	Not Rated
Bailey Middle School	В
Baldwin Elementary	В
Baranoff Elementary	A
Barrington Elementary	F
Barton Hills Elementary	В
Becker Elementary	В
Bedichek Middle	D
Blackshear Elementary	C
ELA/Reading	Distinction Earned
Blanton Elementary	C
ELA/Reading	Distinction Earned
Postsecondary Readiness	Distinction Earned
Blazier Elementary	Α
ELA/Reading	Distinction Earned
Mathematics	Distinction Earned
Science	Distinction Earned
Comparative Academic Growth	Distinction Earned
Postsecondary Readiness	Distinction Earned
Comparative Closing the Gaps	Distinction Earned
Boone Elementary	В
Bowie High School	A
Comparative Academic Growth	Distinction Earned
Postsecondary Readiness	Distinction Earned
Brentwood Elementary	A
ELA/Reading	Distinction Earned
Methomatica	Distinction Earned

Mathematics

Comparative Academic Growth

Postsecondary Readiness

Distinction Earned

Distinction Earned

Distinction Earned

Distinction Earned

Brooke Elementary	
Mathematics	
Science	
Brown Elementary	
Bryker Woods Elementary	
Burnet Middle School	
Campbell Elementary	
ELA/Reading	
Postsecondary Readiness	
Casey Elementary	
Science	
Casis Elementary	
ELA/Reading	
Comparative Closing the Gaps	
Clayton Elementary	
Cook Elementary	
Postsecondary Readiness	
Covington Middle	
Cowan Elementary	
Science	
Crockett High School	
Postsecondary Readiness	
Comparative Closing the Gaps	
Cunningham Elementary	
Daep- Elementary	
Davis Elementary	
Dawson Elementary	
Dobie Middle	
Dobie Pk Center	
Doss Elementary	
ELA/Reading	
Postsecondary Readiness	
Comparative Closing the Gaps	
Eastside Memorial At The Johnston	1
Comparative Academic Growth	
Fulmore Middle School	
ELA/Reading	
Ü	
Science	
Postsecondary Readiness	
Galindo Elementary	
Garcia Ymla	
Garza Independence HS	
Gorzycki Middle	
Science	
OCICIICC	
Govalle Elementary	
Govalle Elementary Grad Prep Acad Lanier	
Govalle Elementary Grad Prep Acad Lanier Grad Prep Academy Travis	
Govalle Elementary Grad Prep Acad Lanier	
Govalle Elementary Grad Prep Acad Lanier Grad Prep Academy Travis Graham Elementary	
Govalle Elementary Grad Prep Acad Lanier Grad Prep Academy Travis Graham Elementary ELA/Reading	
Govalle Elementary Grad Prep Acad Lanier Grad Prep Academy Travis Graham Elementary ELA/Reading Mathematics	
Govalle Elementary Grad Prep Acad Lanier Grad Prep Academy Travis Graham Elementary ELA/Reading Mathematics Science	
Govalle Elementary Grad Prep Acad Lanier Grad Prep Academy Travis Graham Elementary ELA/Reading Mathematics Science Comparative Academic Growth	
Govalle Elementary Grad Prep Acad Lanier Grad Prep Academy Travis Graham Elementary ELA/Reading Mathematics Science Comparative Academic Growth Postsecondary Readiness	
Govalle Elementary Grad Prep Acad Lanier Grad Prep Academy Travis Graham Elementary ELA/Reading Mathematics Science Comparative Academic Growth Postsecondary Readiness Comparative Closing the Gaps	
Govalle Elementary Grad Prep Acad Lanier Grad Prep Academy Travis Graham Elementary ELA/Reading Mathematics Science Comparative Academic Growth Postsecondary Readiness Comparative Closing the Gaps	
Govalle Elementary Grad Prep Acad Lanier Grad Prep Academy Travis Graham Elementary ELA/Reading Mathematics Science Comparative Academic Growth Postsecondary Readiness Comparative Closing the Gaps Guerrero Thompson	
Govalle Elementary Grad Prep Acad Lanier Grad Prep Academy Travis Graham Elementary ELA/Reading Mathematics Science Comparative Academic Growth Postsecondary Readiness Comparative Closing the Gaps Guerrero Thompson Science	
Govalle Elementary Grad Prep Acad Lanier Grad Prep Academy Travis Graham Elementary ELA/Reading Mathematics Science Comparative Academic Growth Postsecondary Readiness Comparative Closing the Gaps Guerrero Thompson Science Comparative Academic Growth	
Govalle Elementary Grad Prep Acad Lanier Grad Prep Academy Travis Graham Elementary ELA/Reading Mathematics Science Comparative Academic Growth Postsecondary Readiness Comparative Closing the Gaps Guerrero Thompson Science Comparative Academic Growth Gullett Elementary	
Govalle Elementary Grad Prep Acad Lanier Grad Prep Academy Travis Graham Elementary ELA/Reading Mathematics Science Comparative Academic Growth Postsecondary Readiness Comparative Closing the Gaps Guerrero Thompson Science Comparative Academic Growth Gullett Elementary Harris Elementary	
Govalle Elementary Grad Prep Acad Lanier Grad Prep Academy Travis Graham Elementary ELA/Reading Mathematics Science Comparative Academic Growth Postsecondary Readiness Comparative Closing the Gaps Guerrero Thompson Science Comparative Academic Growth Gullett Elementary Harris Elementary Hart Elementary	
Govalle Elementary Grad Prep Acad Lanier Grad Prep Academy Travis Graham Elementary ELA/Reading Mathematics Science Comparative Academic Growth Postsecondary Readiness Comparative Closing the Gaps Guerrero Thompson Science Comparative Academic Growth Gullett Elementary Harris Elementary Hart Elementary Highland Park Elementary	
Govalle Elementary Grad Prep Acad Lanier Grad Prep Academy Travis Graham Elementary ELA/Reading Mathematics Science Comparative Academic Growth Postsecondary Readiness Comparative Closing the Gaps Guerrero Thompson Science Comparative Academic Growth Gullett Elementary Harris Elementary Hart Elementary	
Govalle Elementary Grad Prep Acad Lanier Grad Prep Academy Travis Graham Elementary ELA/Reading Mathematics Science Comparative Academic Growth Postsecondary Readiness Comparative Closing the Gaps Guerrero Thompson Science Comparative Academic Growth Gullett Elementary Harris Elementary Hart Elementary Highland Park Elementary Hill Elementary	
Govalle Elementary Grad Prep Acad Lanier Grad Prep Academy Travis Graham Elementary ELA/Reading Mathematics Science Comparative Academic Growth Postsecondary Readiness Comparative Closing the Gaps Guerrero Thompson Science Comparative Academic Growth Gullett Elementary Harris Elementary Hart Elementary Highland Park Elementary Hill Elementary Houston Elementary	
Govalle Elementary Grad Prep Acad Lanier Grad Prep Academy Travis Graham Elementary ELA/Reading Mathematics Science Comparative Academic Growth Postsecondary Readiness Comparative Closing the Gaps Guerrero Thompson Science Comparative Academic Growth Gullett Elementary Harris Elementary Hart Elementary Highland Park Elementary Hill Elementary Houston Elementary International High School	
Govalle Elementary Grad Prep Acad Lanier Grad Prep Academy Travis Graham Elementary ELA/Reading Mathematics Science Comparative Academic Growth Postsecondary Readiness Comparative Closing the Gaps Guerrero Thompson Science Comparative Academic Growth Gullett Elementary Harris Elementary Harris Elementary Hill Elementary Hill Elementary Houston Elementary International High School Jordan Elementary	
Govalle Elementary Grad Prep Acad Lanier Grad Prep Academy Travis Graham Elementary ELA/Reading Mathematics Science Comparative Academic Growth Postsecondary Readiness Comparative Closing the Gaps Guerrero Thompson Science Comparative Academic Growth Gullett Elementary Harris Elementary Hart Elementary Hill Elementary Houston Elementary Houston Elementary International High School Jordan Elementary Comparative Academic Growth	
Govalle Elementary Grad Prep Acad Lanier Grad Prep Academy Travis Graham Elementary ELA/Reading Mathematics Science Comparative Academic Growth Postsecondary Readiness Comparative Closing the Gaps Guerrero Thompson Science Comparative Academic Growth Gullett Elementary Harris Elementary Harris Elementary Hill Elementary Hill Elementary Houston Elementary Houston Elementary International High School Jordan Elementary Comparative Academic Growth Joslin Elementary	
Govalle Elementary Grad Prep Acad Lanier Grad Prep Academy Travis Graham Elementary ELA/Reading Mathematics Science Comparative Academic Growth Postsecondary Readiness Comparative Closing the Gaps Guerrero Thompson Science Comparative Academic Growth Gullett Elementary Harris Elementary Harris Elementary Highland Park Elementary Hill Elementary Houston Elementary Houston Elementary Jordan Elementary Comparative Academic Growth Joslin Elementary Kealing Middle School	
Govalle Elementary Grad Prep Acad Lanier Grad Prep Academy Travis Graham Elementary ELA/Reading Mathematics Science Comparative Academic Growth Postsecondary Readiness Comparative Closing the Gaps Guerrero Thompson Science Comparative Academic Growth Gullett Elementary Harris Elementary Harris Elementary Hill Elementary Hill Elementary Houston Elementary Houston Elementary International High School Jordan Elementary Comparative Academic Growth Joslin Elementary	
Govalle Elementary Grad Prep Acad Lanier Grad Prep Academy Travis Graham Elementary ELA/Reading Mathematics Science Comparative Academic Growth Postsecondary Readiness Comparative Closing the Gaps Guerrero Thompson Science Comparative Academic Growth Gullett Elementary Harris Elementary Harris Elementary Highland Park Elementary Hill Elementary Houston Elementary Houston Elementary Jordan Elementary Comparative Academic Growth Joslin Elementary Kealing Middle School	
Govalle Elementary Grad Prep Acad Lanier Grad Prep Academy Travis Graham Elementary ELA/Reading Mathematics Science Comparative Academic Growth Postsecondary Readiness Comparative Closing the Gaps Guerrero Thompson Science Comparative Academic Growth Gullett Elementary Harris Elementary Hart Elementary Hill Elementary Houston Elementary International High School Jordan Elementary Comparative Academic Growth Joslin Elementary Kealing Middle School ELA/Reading	
Govalle Elementary Grad Prep Acad Lanier Grad Prep Academy Travis Graham Elementary ELA/Reading Mathematics Science Comparative Academic Growth Postsecondary Readiness Comparative Closing the Gaps Guerrero Thompson Science Comparative Academic Growth Gullett Elementary Harris Elementary Harris Elementary Highland Park Elementary Hill Elementary Houston Elementary International High School Jordan Elementary Comparative Academic Growth Joslin Elementary Kealing Middle School ELA/Reading Mathematics Science	
Govalle Elementary Grad Prep Acad Lanier Grad Prep Academy Travis Graham Elementary ELA/Reading Mathematics Science Comparative Academic Growth Postsecondary Readiness Comparative Closing the Gaps Guerrero Thompson Science Comparative Academic Growth Gullett Elementary Harris Elementary Harris Elementary Hill Elementary Hill Elementary Houston Elementary International High School Jordan Elementary Comparative Academic Growth Joslin Elementary Kealing Middle School ELA/Reading Mathematics Science Social Studies	
Govalle Elementary Grad Prep Acad Lanier Grad Prep Academy Travis Graham Elementary ELA/Reading Mathematics Science Comparative Academic Growth Postsecondary Readiness Comparative Closing the Gaps Guerrero Thompson Science Comparative Academic Growth Gullett Elementary Harris Elementary Harris Elementary Highland Park Elementary Hill Elementary Houston Elementary International High School Jordan Elementary Comparative Academic Growth Joslin Elementary Kealing Middle School ELA/Reading Mathematics Science Social Studies Postsecondary Readiness	
Govalle Elementary Grad Prep Acad Lanier Grad Prep Academy Travis Graham Elementary ELA/Reading Mathematics Science Comparative Academic Growth Postsecondary Readiness Comparative Closing the Gaps Guerrero Thompson Science Comparative Academic Growth Gullett Elementary Harris Elementary Harris Elementary Hill Elementary Hill Elementary Houston Elementary Houston Elementary Comparative Academic Growth Jordan Elementary Kealing Middle School ELA/Reading Mathematics Science Social Studies Postsecondary Readiness Kiker Elementary	
Govalle Elementary Grad Prep Acad Lanier Grad Prep Academy Travis Graham Elementary ELA/Reading Mathematics Science Comparative Academic Growth Postsecondary Readiness Comparative Closing the Gaps Guerrero Thompson Science Comparative Academic Growth Gullett Elementary Harris Elementary Harris Elementary Hart Elementary Hill Elementary Hill Elementary Houston Elementary International High School Jordan Elementary Comparative Academic Growth Joslin Elementary Kealing Middle School ELA/Reading Mathematics Science Social Studies Postsecondary Readiness Kiker Elementary Comparative Closing the Gaps	
Govalle Elementary Grad Prep Acad Lanier Grad Prep Academy Travis Graham Elementary ELA/Reading Mathematics Science Comparative Academic Growth Postsecondary Readiness Comparative Closing the Gaps Guerrero Thompson Science Comparative Academic Growth Gullett Elementary Harris Elementary Harris Elementary Highland Park Elementary Hill Elementary Houston Elementary Houston Elementary International High School Jordan Elementary Kealing Middle School ELA/Reading Mathematics Science Social Studies Postsecondary Readiness Kiker Elementary Comparative Closing the Gaps Kocurek Elementary	
Govalle Elementary Grad Prep Acad Lanier Grad Prep Academy Travis Graham Elementary ELA/Reading Mathematics Science Comparative Academic Growth Postsecondary Readiness Comparative Closing the Gaps Guerrero Thompson Science Comparative Academic Growth Gullett Elementary Harris Elementary Harris Elementary Hill Elementary Hill Elementary Houston Elementary International High School Jordan Elementary Comparative Academic Growth Joslin Elementary Kealing Middle School ELA/Reading Mathematics Science Social Studies Postsecondary Readiness Kiker Elementary Comparative Closing the Gaps Kocurek Elementary Postsecondary Readiness	
Govalle Elementary Grad Prep Acad Lanier Grad Prep Academy Travis Graham Elementary ELA/Reading Mathematics Science Comparative Academic Growth Postsecondary Readiness Comparative Closing the Gaps Guerrero Thompson Science Comparative Academic Growth Gullett Elementary Harris Elementary Harris Elementary Hill Elementary Hill Elementary Houston Elementary International High School Jordan Elementary Comparative Academic Growth Joslin Elementary Kealing Middle School ELA/Reading Mathematics Science Social Studies Postsecondary Readiness Kiker Elementary Comparative Closing the Gaps Kocurek Elementary Postsecondary Readiness	
Govalle Elementary Grad Prep Acad Lanier Grad Prep Academy Travis Graham Elementary ELA/Reading Mathematics Science Comparative Academic Growth Postsecondary Readiness Comparative Closing the Gaps Guerrero Thompson Science Comparative Academic Growth Gullett Elementary Harris Elementary Harris Elementary Highland Park Elementary Hill Elementary Houston Elementary Houston Elementary International High School Jordan Elementary Kealing Middle School ELA/Reading Mathematics Science Social Studies Postsecondary Readiness Kiker Elementary Comparative Closing the Gaps Kocurek Elementary	
Govalle Elementary Grad Prep Acad Lanier Grad Prep Academy Travis Graham Elementary ELA/Reading Mathematics Science Comparative Academic Growth Postsecondary Readiness Comparative Closing the Gaps Guerrero Thompson Science Comparative Academic Growth Gullett Elementary Harris Elementary Harris Elementary Hill Elementary Hill Elementary Houston Elementary International High School Jordan Elementary Kealing Middle School ELA/Reading Mathematics Science Social Studies Postsecondary Readiness Kiker Elementary Comparative Closing the Gaps Kocurek Elementary Postsecondary Readiness Comparative Closing the Gaps Lamar Middle School	
Govalle Elementary Grad Prep Acad Lanier Grad Prep Academy Travis Graham Elementary ELA/Reading Mathematics Science Comparative Academic Growth Postsecondary Readiness Comparative Closing the Gaps Guerrero Thompson Science Comparative Academic Growth Gullett Elementary Harris Elementary Harris Elementary Highland Park Elementary Hill Elementary Houston Elementary International High School Jordan Elementary Comparative Academic Growth Joslin Elementary Kealing Middle School ELA/Reading Mathematics Science Social Studies Postsecondary Readiness Kiker Elementary Comparative Closing the Gaps Kocurek Elementary Postsecondary Readiness Comparative Closing the Gaps Lamar Middle School Science	
Govalle Elementary Grad Prep Acad Lanier Grad Prep Academy Travis Graham Elementary ELA/Reading Mathematics Science Comparative Academic Growth Postsecondary Readiness Comparative Closing the Gaps Guerrero Thompson Science Comparative Academic Growth Gullett Elementary Harris Elementary Harris Elementary Hart Elementary Highland Park Elementary Highland Park Elementary Houston Elementary International High School Jordan Elementary Kealing Middle School ELA/Reading Mathematics Science Social Studies Postsecondary Readiness Kiker Elementary Comparative Closing the Gaps Kocurek Elementary Postsecondary Readiness Comparative Closing the Gaps Lamar Middle School Science Langford Elementary	
Govalle Elementary Grad Prep Acad Lanier Grad Prep Academy Travis Graham Elementary ELA/Reading Mathematics Science Comparative Academic Growth Postsecondary Readiness Comparative Closing the Gaps Guerrero Thompson Science Comparative Academic Growth Gullett Elementary Harris Elementary Harris Elementary Highland Park Elementary Hill Elementary Hill Elementary Houston Elementary International High School Jordan Elementary Kealing Middle School ELA/Reading Mathematics Science Social Studies Postsecondary Readiness Kiker Elementary Comparative Closing the Gaps Kocurek Elementary Postsecondary Readiness Comparative Closing the Gaps Lamar Middle School Science Langford Elementary Lanier High School	
Govalle Elementary Grad Prep Acad Lanier Grad Prep Academy Travis Graham Elementary ELA/Reading Mathematics Science Comparative Academic Growth Postsecondary Readiness Comparative Closing the Gaps Guerrero Thompson Science Comparative Academic Growth Gullett Elementary Harris Elementary Harris Elementary Highland Park Elementary Hill Elementary Hill Elementary Houston Elementary International High School Jordan Elementary Kealing Middle School ELA/Reading Mathematics Science Social Studies Postsecondary Readiness Kiker Elementary Comparative Closing the Gaps Kocurek Elementary Postsecondary Readiness Comparative Closing the Gaps Kocurek Elementary Postsecondary Readiness Comparative Closing the Gaps Lamar Middle School Science Langford Elementary Lanier High School ELA/Reading	
Govalle Elementary Grad Prep Acad Lanier Grad Prep Academy Travis Graham Elementary ELA/Reading Mathematics Science Comparative Academic Growth Postsecondary Readiness Comparative Closing the Gaps Guerrero Thompson Science Comparative Academic Growth Gullett Elementary Harris Elementary Harris Elementary Highland Park Elementary Hill Elementary Houston Elementary International High School Jordan Elementary Kealing Middle School ELA/Reading Mathematics Science Social Studies Postsecondary Readiness Kiker Elementary Postsecondary Readiness Comparative Closing the Gaps Kocurek Elementary Postsecondary Readiness Comparative Closing the Gaps Lamar Middle School Science Langford Elementary Lanier High School ELA/Reading Mathematics	
Govalle Elementary Grad Prep Acad Lanier Grad Prep Academy Travis Graham Elementary ELA/Reading Mathematics Science Comparative Academic Growth Postsecondary Readiness Comparative Closing the Gaps Guerrero Thompson Science Comparative Academic Growth Gullett Elementary Harris Elementary Harris Elementary Hill Elementary Hill Elementary Houston Elementary International High School Jordan Elementary Kealing Middle School ELA/Reading Mathematics Science Social Studies Postsecondary Readiness Kiker Elementary Comparative Closing the Gaps Kocurek Elementary Postsecondary Readiness Comparative Closing the Gaps Lamar Middle School Science Langford Elementary Lanier High School ELA/Reading Mathematics Science Scomparative Closing the Gaps Lamar Middle School Science Langford Elementary Lanier High School ELA/Reading Mathematics Social Studies	
Govalle Elementary Grad Prep Acad Lanier Grad Prep Academy Travis Graham Elementary ELA/Reading Mathematics Science Comparative Academic Growth Postsecondary Readiness Comparative Closing the Gaps Guerrero Thompson Science Comparative Academic Growth Gullett Elementary Harris Elementary Harris Elementary Hill Elementary Hill Elementary Houston Elementary International High School Jordan Elementary Kealing Middle School ELA/Reading Mathematics Science Social Studies Postsecondary Readiness Kiker Elementary Comparative Closing the Gaps Kocurek Elementary Postsecondary Readiness Comparative Closing the Gaps Lamar Middle School Science Langford Elementary Lanier High School ELA/Reading Mathematics Science Scomparative Closing the Gaps Lamar Middle School Science Langford Elementary Lanier High School ELA/Reading Mathematics Social Studies	
Govalle Elementary Grad Prep Acad Lanier Grad Prep Academy Travis Graham Elementary ELA/Reading Mathematics Science Comparative Academic Growth Postsecondary Readiness Comparative Closing the Gaps Guerrero Thompson Science Comparative Academic Growth Gullett Elementary Harris Elementary Harris Elementary Hill Elementary Hill Elementary Houston Elementary International High School Jordan Elementary Kealing Middle School ELA/Reading Mathematics Science Social Studies Postsecondary Readiness Kiker Elementary Comparative Closing the Gaps Kocurek Elementary Postsecondary Readiness Comparative Closing the Gaps Lamar Middle School Science Langford Elementary Lanier High School ELA/Reading Mathematics Science Scomparative Closing the Gaps Lamar Middle School Science Langford Elementary Lanier High School ELA/Reading Mathematics Social Studies	
Govalle Elementary Grad Prep Acad Lanier Grad Prep Academy Travis Graham Elementary ELA/Reading Mathematics Science Comparative Academic Growth Postsecondary Readiness Comparative Closing the Gaps Guerrero Thompson Science Comparative Academic Growth Gullett Elementary Harris Elementary Harris Elementary Highland Park Elementary Hill Elementary Houston Elementary International High School Jordan Elementary Kealing Middle School ELA/Reading Mathematics Science Social Studies Postsecondary Readiness Kiker Elementary Postsecondary Readiness Comparative Closing the Gaps Kocurek Elementary Postsecondary Readiness Comparative Closing the Gaps Lamar Middle School Science Langford Elementary Lanier High School ELA/Reading Mathematics	

Distinction	B Earned	
Distinction		
	C B	
	F	
D: :: ::	C	
Distinction Distinction		
Distilliction	С	
Distinction		
Distinction	A Farned	
Distinction		
	A	
Distinction	B Earned	
	D	
Distinction	B Farned	
Distilliction	В	
Distinction		
Distinction	Earned C	
No	t Rated	
	C	
	B F	
	Α	
Distinction	A	
Distinction		
Distinction	Earned	
Distinction	B	
Distiliction	В	
Distinction		
Distinction Distinction	Earned Farned	
2101111011011	С	
	C A	
	A	
Distinction	_	
	C B	
	В	
Distinction	A	
Distinction Distinction		
Distinction	Earned	
Distinction Distinction	Earned Earned	
Distinction		
Distinction	B	
Distinction Distinction		
	В	
	C B	
	В	
	A C	
	В	
	C	
Distinction	Earned C	
	В	
Distinction		
Distinction Distinction	Earned Earned	
Distinction	Earned	
Distinction	Earned A	
Distinction		
Diotinotin	C	
Distinction Distinction	Earned Earned	
	В	
Distinction	Earned C	
	В	
Distinction	Earned	
Distinction Distinction	Earned Earned	
Distinction	Earned	
Distinction	∟arned	

Lasa High School	Α
ELA/Reading	Distinction Earned
Mathematics	Distinction Earned
Science	Distinction Earned
Social Studies Comparative Academic Growth	Distinction Earned Distinction Earned
Postsecondary Readiness	Distinction Earned
Comparative Closing the Gaps	Distinction Earned
LBJ High School	В
Postsecondary Readiness	Distinction Earned
Leadership Academy	Not Rated
Lee Elementary	В
ELA/Reading	Distinction Earned
Linder Elementary	C
Mainspring Schools	В
Maplewood Elementary	В
Martin Middle Mathews Elementary	F B
Postsecondary Readiness	Distinction Earned
McBee Elementary	B
McCallum High School	Ā
Mathematics	Distinction Earned
Comparative Academic Growth	Distinction Earned
Comparative Closing the Gaps	Distinction Earned
Menchaca Elementary	С
Mendez Middle School	F
Metz Elementary	В
Comparative Academic Growth	Distinction Earned
Mills Elementary	A Distinction Formed
Science	Distinction Earned Distinction Earned
Comparative Closing the Gaps Murchison Middle	B
Norman Elementary	В
Mathematics	Distinction Earned
Science	Distinction Earned
Postsecondary Readiness	Distinction Earned
Comparative Closing the Gaps	Distinction Earned
O Henry Middle	В
Oak Hill Elementary	C
Oak Springs Elementary	В
Comparative Academic Growth	Distinction Earned
Odom Elementary Ortega Elementary	C
	C
Overton Elementary	В
Overton Elementary Comparative Closing the Gaps	B Distinction Earned
Overton Elementary Comparative Closing the Gaps Padron Elementary	B Distinction Earned B C D
Overton Elementary Comparative Closing the Gaps Padron Elementary Palm Elementary Paredes Middle School Patton Elementary	B Distinction Earned B C D B
Overton Elementary Comparative Closing the Gaps Padron Elementary Palm Elementary Paredes Middle School Patton Elementary Pease Elementary	B Distinction Earned B C D B B B
Overton Elementary Comparative Closing the Gaps Padron Elementary Palm Elementary Paredes Middle School Patton Elementary Pease Elementary Pecan Springs Elementary	B Distinction Earned B C D B B B D
Overton Elementary Comparative Closing the Gaps Padron Elementary Palm Elementary Paredes Middle School Patton Elementary Pease Elementary Pecan Springs Elementary Science	Distinction Earned B C D B B B D Distinction Earned
Overton Elementary Comparative Closing the Gaps Padron Elementary Palm Elementary Paredes Middle School Patton Elementary Pease Elementary Pecan Springs Elementary Science Perez Elementary	B Distinction Earned B C D B B D Distinction Earned B D
Overton Elementary Comparative Closing the Gaps Padron Elementary Palm Elementary Paredes Middle School Patton Elementary Pease Elementary Pecan Springs Elementary Science Perez Elementary Phoenix Academy	B Distinction Earned B C D B B D Distinction Earned B Not Rated
Overton Elementary Comparative Closing the Gaps Padron Elementary Palm Elementary Paredes Middle School Patton Elementary Pease Elementary Pecan Springs Elementary Science Perez Elementary Phoenix Academy Pickle Elementary	B Distinction Earned B C D B B D Distinction Earned B Not Rated C
Overton Elementary Comparative Closing the Gaps Padron Elementary Palm Elementary Paredes Middle School Patton Elementary Pease Elementary Pecan Springs Elementary Science Perez Elementary Phoenix Academy Pickle Elementary Pillow Elementary	B Distinction Earned B C D B B D Distinction Earned B Not Rated
Overton Elementary Comparative Closing the Gaps Padron Elementary Palm Elementary Paredes Middle School Patton Elementary Pease Elementary Pecan Springs Elementary Science Perez Elementary Phoenix Academy Pickle Elementary Pillow Elementary Pleasant Hill Elementary	B Distinction Earned B C D B B D Distinction Earned B Not Rated C C C
Overton Elementary Comparative Closing the Gaps Padron Elementary Palm Elementary Paredes Middle School Patton Elementary Pease Elementary Pecan Springs Elementary Science Perez Elementary Phoenix Academy Pickle Elementary Pillow Elementary	Distinction Earned B C D B B B D Distinction Earned B Not Rated C C C C
Overton Elementary Comparative Closing the Gaps Padron Elementary Palm Elementary Paredes Middle School Patton Elementary Pease Elementary Pecan Springs Elementary Science Perez Elementary Phoenix Academy Pickle Elementary Pillow Elementary Pleasant Hill Elementary Reagan High School ELA/Reading Social Studies	Distinction Earned B C D B B D Distinction Earned B Not Rated C C C C B Distinction Earned Distinction Earned
Overton Elementary Comparative Closing the Gaps Padron Elementary Palm Elementary Paredes Middle School Patton Elementary Pease Elementary Pecan Springs Elementary Science Perez Elementary Phoenix Academy Pickle Elementary Pillow Elementary Pleasant Hill Elementary Reagan High School ELA/Reading Social Studies Postsecondary Readiness	B Distinction Earned B C D B B B D Distinction Earned C C C B Distinction Earned Distinction Earned Distinction Earned Distinction Earned Distinction Earned Distinction Earned
Overton Elementary Comparative Closing the Gaps Padron Elementary Palm Elementary Paredes Middle School Patton Elementary Pease Elementary Pecan Springs Elementary Science Perez Elementary Phoenix Academy Pickle Elementary Pillow Elementary Pleasant Hill Elementary Reagan High School ELA/Reading Social Studies Postsecondary Readiness Comparative Closing the Gaps	B Distinction Earned B C D B B B D Distinction Earned B Not Rated C C C B Distinction Earned Distinction Earned Distinction Earned Distinction Earned Distinction Earned Distinction Earned
Overton Elementary Comparative Closing the Gaps Padron Elementary Palm Elementary Paredes Middle School Patton Elementary Pease Elementary Pease Elementary Pecan Springs Elementary Science Perez Elementary Phoenix Academy Pickle Elementary Pillow Elementary Pillow Elementary Pleasant Hill Elementary Reagan High School ELA/Reading Social Studies Postsecondary Readiness Comparative Closing the Gaps Reilly Elementary	B Distinction Earned B C D B B B D Distinction Earned B Not Rated C C C B Distinction Earned Distinction Earned Distinction Earned Distinction Earned Distinction Earned Distinction Earned A
Overton Elementary Comparative Closing the Gaps Padron Elementary Palm Elementary Paredes Middle School Patton Elementary Pease Elementary Pease Elementary Pecan Springs Elementary Science Perez Elementary Phoenix Academy Pickle Elementary Pillow Elementary Pillow Elementary Pleasant Hill Elementary Reagan High School ELA/Reading Social Studies Postsecondary Readiness Comparative Closing the Gaps Reilly Elementary ELA/Reading	Distinction Earned B C D B B B D Distinction Earned B Not Rated C C C B Distinction Earned A Distinction Earned
Overton Elementary Comparative Closing the Gaps Padron Elementary Palm Elementary Paredes Middle School Patton Elementary Pease Elementary Pease Elementary Pecan Springs Elementary Science Perez Elementary Phoenix Academy Pickle Elementary Pillow Elementary Pillow Elementary Pleasant Hill Elementary Reagan High School ELA/Reading Social Studies Postsecondary Readiness Comparative Closing the Gaps Reilly Elementary ELA/Reading Comparative Academic Growth	Distinction Earned B C D B B B D Distinction Earned B Not Rated C C C B Distinction Earned
Overton Elementary Comparative Closing the Gaps Padron Elementary Palm Elementary Paredes Middle School Patton Elementary Pease Elementary Pecan Springs Elementary Pecan Springs Elementary Pickle Elementary Phoenix Academy Pickle Elementary Pillow Elementary Pillow Elementary Pleasant Hill Elementary Reagan High School ELA/Reading Social Studies Postsecondary Readiness Comparative Closing the Gaps Reilly Elementary ELA/Reading Comparative Academic Growth Postsecondary Readiness	Distinction Earned B C D B B B D Distinction Earned B Not Rated C C C C B Distinction Earned
Overton Elementary Comparative Closing the Gaps Padron Elementary Palm Elementary Paredes Middle School Patton Elementary Pease Elementary Pecan Springs Elementary Pecan Springs Elementary Pecan Springs Elementary Phoenix Academy Pickle Elementary Plickle Elementary Pillow Elementary Pleasant Hill Elementary Reagan High School ELA/Reading Social Studies Postsecondary Readiness Comparative Closing the Gaps Reilly Elementary ELA/Reading Comparative Academic Growth Postsecondary Readiness Comparative Closing the Gaps	Distinction Earned B C D B B B D Distinction Earned B Not Rated C C C B Distinction Earned
Overton Elementary Comparative Closing the Gaps Padron Elementary Palm Elementary Paredes Middle School Patton Elementary Pease Elementary Pecan Springs Elementary Pecan Springs Elementary Science Perez Elementary Phoenix Academy Pickle Elementary Pillow Elementary Pillow Elementary Peagan Hill Elementary Reagan High School ELA/Reading Social Studies Postsecondary Readiness Comparative Closing the Gaps Reilly Elementary ELA/Reading Comparative Academic Growth Postsecondary Readiness Comparative Closing the Gaps Richards Sch For Young Women Lead	Distinction Earned B C D B B B D Distinction Earned B Not Rated C C C B Distinction Earned
Overton Elementary Comparative Closing the Gaps Padron Elementary Palm Elementary Paredes Middle School Patton Elementary Pease Elementary Pecan Springs Elementary Pecan Springs Elementary Pecan Springs Elementary Phoenix Academy Pickle Elementary Plickle Elementary Pillow Elementary Pleasant Hill Elementary Reagan High School ELA/Reading Social Studies Postsecondary Readiness Comparative Closing the Gaps Reilly Elementary ELA/Reading Comparative Academic Growth Postsecondary Readiness Comparative Closing the Gaps	Distinction Earned B C D B B B D Distinction Earned B Not Rated C C C C B Distinction Earned
Overton Elementary Comparative Closing the Gaps Padron Elementary Palm Elementary Paredes Middle School Patton Elementary Pease Elementary Pease Elementary Pecan Springs Elementary Science Perez Elementary Phoenix Academy Pickle Elementary Pillow Elementary Pillow Elementary Pleasant Hill Elementary Reagan High School ELA/Reading Social Studies Postsecondary Readiness Comparative Closing the Gaps Reilly Elementary ELA/Reading Comparative Academic Growth Postsecondary Readiness Comparative Closing the Gaps Richards Sch For Young Women Lead ELA/Reading Mathematics Science	Distinction Earned B C D B B B D Distinction Earned B Not Rated C C C B Distinction Earned
Overton Elementary Comparative Closing the Gaps Padron Elementary Palm Elementary Paredes Middle School Patton Elementary Pease Elementary Pease Elementary Pecan Springs Elementary Science Perez Elementary Phoenix Academy Pickle Elementary Pillow Elementary Pillow Elementary Pillow Elementary Pleasant Hill Elementary Reagan High School ELA/Reading Social Studies Postsecondary Readiness Comparative Closing the Gaps Reilly Elementary ELA/Reading Comparative Academic Growth Postsecondary Readiness Comparative Closing the Gaps Richards Sch For Young Women Lead ELA/Reading Mathematics Science Social Studies	Distinction Earned B C D B B B D Distinction Earned B Not Rated C C C B Distinction Earned
Overton Elementary Comparative Closing the Gaps Padron Elementary Palm Elementary Paredes Middle School Patton Elementary Pease Elementary Pease Elementary Pecan Springs Elementary Science Perez Elementary Phoenix Academy Pickle Elementary Pillow Elementary Pillow Elementary Pleasant Hill Elementary Reagan High School ELA/Reading Social Studies Postsecondary Readiness Comparative Closing the Gaps Reilly Elementary ELA/Reading Comparative Academic Growth Postsecondary Readiness Comparative Closing the Gaps Richards Sch For Young Women Leac ELA/Reading Mathematics Science Social Studies Postsecondary Readiness	Distinction Earned B C D B B B D Distinction Earned B Not Rated C C C C B Distinction Earned
Overton Elementary Comparative Closing the Gaps Padron Elementary Palm Elementary Paredes Middle School Patton Elementary Pease Elementary Pease Elementary Pecan Springs Elementary Pecan Springs Elementary Pickle Elementary Phoenix Academy Pickle Elementary Pillow Elementary Pillow Elementary Pleasant Hill Elementary Reagan High School ELA/Reading Social Studies Postsecondary Readiness Comparative Closing the Gaps Reilly Elementary ELA/Reading Comparative Academic Growth Postsecondary Readiness Comparative Closing the Gaps Richards Sch For Young Women Lead ELA/Reading Mathematics Science Social Studies Postsecondary Readiness Comparative Closing the Gaps	Distinction Earned B C D B B B D Distinction Earned B Not Rated C C C C B Distinction Earned
Overton Elementary Comparative Closing the Gaps Padron Elementary Palm Elementary Paredes Middle School Patton Elementary Pease Elementary Pease Elementary Pecan Springs Elementary Pecan Springs Elementary Pickle Elementary Pickle Elementary Pilow Elementary Pilow Elementary Pillow Elementary Pillow Elementary Peagan High School ELA/Reading Social Studies Postsecondary Readiness Comparative Closing the Gaps Reilly Elementary ELA/Reading Comparative Academic Growth Postsecondary Readiness Comparative Closing the Gaps Richards Sch For Young Women Lead ELA/Reading Mathematics Science Social Studies Postsecondary Readiness Comparative Closing the Gaps Richards Sch For Young Women Lead ELA/Reading Mathematics Science Social Studies Postsecondary Readiness Comparative Closing the Gaps Ridgetop Elementary	Distinction Earned B C D B B B D Distinction Earned B Not Rated C C C C B Distinction Earned
Overton Elementary Comparative Closing the Gaps Padron Elementary Palm Elementary Paredes Middle School Patton Elementary Pease Elementary Pease Elementary Pecan Springs Elementary Pecan Springs Elementary Pickle Elementary Pickle Elementary Pilow Elementary Pilow Elementary Pilow Elementary Pilow Elementary Pilow Elementary Peagan High School ELA/Reading Social Studies Postsecondary Readiness Comparative Closing the Gaps Reilly Elementary ELA/Reading Comparative Closing the Gaps Richards Sch For Young Women Lead ELA/Reading Mathematics Science Social Studies Postsecondary Readiness Comparative Closing the Gaps Richards Sch For Young Women Lead ELA/Reading Mathematics Science Social Studies Postsecondary Readiness Comparative Closing the Gaps Ridgetop Elementary Rodriguez Elementary	Distinction Earned B C D B B B D Distinction Earned B Not Rated C C C B Distinction Earned
Overton Elementary Comparative Closing the Gaps Padron Elementary Palm Elementary Paredes Middle School Patton Elementary Pease Elementary Pease Elementary Pecan Springs Elementary Pecan Springs Elementary Phoenix Academy Pickle Elementary Pillow Elementary Pillow Elementary Pleasant Hill Elementary Reagan High School ELA/Reading Social Studies Postsecondary Readiness Comparative Closing the Gaps Reilly Elementary ELA/Reading Comparative Academic Growth Postsecondary Readiness Comparative Closing the Gaps Richards Sch For Young Women Lead ELA/Reading Mathematics Science Social Studies Postsecondary Readiness Comparative Closing the Gaps Richards Sch For Young Women Lead ELA/Reading Mathematics Science Social Studies Postsecondary Readiness Comparative Closing the Gaps Ridgetop Elementary Rodriguez Elementary Rosedale	Distinction Earned B C D B B B B D Distinction Earned B Not Rated C C C B Distinction Earned
Overton Elementary Comparative Closing the Gaps Padron Elementary Palm Elementary Paredes Middle School Patton Elementary Pease Elementary Pease Elementary Pecan Springs Elementary Pecan Springs Elementary Pickle Elementary Phoenix Academy Pickle Elementary Pillow Elementary Pillow Elementary Pleasant Hill Elementary Reagan High School ELA/Reading Social Studies Postsecondary Readiness Comparative Closing the Gaps Reilly Elementary ELA/Reading Comparative Academic Growth Postsecondary Readiness Comparative Closing the Gaps Richards Sch For Young Women Lead ELA/Reading Mathematics Science Social Studies Postsecondary Readiness Comparative Closing the Gaps Richards Sch For Young Women Lead ELA/Reading Mathematics Science Social Studies Postsecondary Readiness Comparative Closing the Gaps Ridgetop Elementary Rodriguez Elementary Rosedale Sadler Means Ywla	Distinction Earned B C D B B B D Distinction Earned B Not Rated C C C B Distinction Earned Distinction Earn
Overton Elementary Comparative Closing the Gaps Padron Elementary Palm Elementary Paredes Middle School Patton Elementary Pease Elementary Pease Elementary Pecan Springs Elementary Pecan Springs Elementary Phoenix Academy Pickle Elementary Phoenix Academy Pillow Elementary Pillow Elementary Pleasant Hill Elementary Reagan High School ELA/Reading Social Studies Postsecondary Readiness Comparative Closing the Gaps Reilly Elementary ELA/Reading Comparative Academic Growth Postsecondary Readiness Comparative Closing the Gaps Richards Sch For Young Women Lead ELA/Reading Mathematics Science Social Studies Postsecondary Readiness Comparative Closing the Gaps Richards Sch For Young Women Lead ELA/Reading Mathematics Science Social Studies Postsecondary Readiness Comparative Closing the Gaps Ridgetop Elementary Rodriguez Elementary Rosedale Sadler Means Ywla Sanchez Elementary	Distinction Earned B C D B B B B D Distinction Earned B Not Rated C C C B Distinction Earned
Overton Elementary Comparative Closing the Gaps Padron Elementary Palm Elementary Paredes Middle School Patton Elementary Pease Elementary Pease Elementary Pecan Springs Elementary Pecan Springs Elementary Pickle Elementary Phoenix Academy Pickle Elementary Pillow Elementary Pillow Elementary Pleasant Hill Elementary Reagan High School ELA/Reading Social Studies Postsecondary Readiness Comparative Closing the Gaps Reilly Elementary ELA/Reading Comparative Academic Growth Postsecondary Readiness Comparative Closing the Gaps Richards Sch For Young Women Lead ELA/Reading Mathematics Science Social Studies Postsecondary Readiness Comparative Closing the Gaps Richards Sch For Young Women Lead ELA/Reading Mathematics Science Social Studies Postsecondary Readiness Comparative Closing the Gaps Ridgetop Elementary Rodriguez Elementary Rosedale Sadler Means Ywla	Distinction Earned B C D B B B D Distinction Earned B Not Rated C C C B Distinction Earned Distinction Earn
Overton Elementary Comparative Closing the Gaps Padron Elementary Palm Elementary Paredes Middle School Patton Elementary Pease Elementary Pease Elementary Pecan Springs Elementary Pecan Springs Elementary Pickle Elementary Pickle Elementary Pilow Elementary Pilow Elementary Pilow Elementary Pleasant Hill Elementary Reagan High School ELA/Reading Social Studies Postsecondary Readiness Comparative Closing the Gaps Reilly Elementary ELA/Reading Comparative Academic Growth Postsecondary Readiness Comparative Closing the Gaps Richards Sch For Young Women Lead ELA/Reading Mathematics Science Social Studies Postsecondary Readiness Comparative Closing the Gaps Richards Sch For Young Women Lead ELA/Reading Mathematics Science Social Studies Postsecondary Readiness Comparative Closing the Gaps Ridgetop Elementary Rodriguez Elementary Rosedale Sadler Means Ywla Sanchez Elementary Sims Elementary Mathematics Comparative Academic Growth	Distinction Earned B C D B B B D Distinction Earned B Not Rated C C C C B Distinction Earned Distinction Ea
Overton Elementary Comparative Closing the Gaps Padron Elementary Palm Elementary Paredes Middle School Patton Elementary Pease Elementary Pease Elementary Pecan Springs Elementary Pecan Springs Elementary Pickle Elementary Pickle Elementary Pillow Elementary Pillow Elementary Pleasant Hill Elementary Reagan High School ELA/Reading Social Studies Postsecondary Readiness Comparative Closing the Gaps Reilly Elementary ELA/Reading Comparative Academic Growth Postsecondary Readiness Comparative Closing the Gaps Richards Sch For Young Women Lead ELA/Reading Mathematics Science Social Studies Postsecondary Readiness Comparative Closing the Gaps Richards Sch For Young Women Lead ELA/Reading Mathematics Science Social Studies Postsecondary Readiness Comparative Closing the Gaps Ridgetop Elementary Rodriguez Elementary Rodriguez Elementary Rosedale Sadler Means Ywla Sanchez Elementary Sims Elementary Sims Elementary Mathematics	Distinction Earned B C D B B B D Distinction Earned B Not Rated C C C C B Distinction Earned
Overton Elementary Comparative Closing the Gaps Padron Elementary Palm Elementary Paredes Middle School Patton Elementary Pease Elementary Pease Elementary Pecan Springs Elementary Pecan Springs Elementary Phoenix Academy Pickle Elementary Pillow Elementary Pillow Elementary Pillow Elementary Pleasant Hill Elementary Reagan High School ELA/Reading Social Studies Postsecondary Readiness Comparative Closing the Gaps Reilly Elementary ELA/Reading Comparative Academic Growth Postsecondary Readiness Comparative Closing the Gaps Richards Sch For Young Women Lead ELA/Reading Mathematics Science Social Studies Postsecondary Readiness Comparative Closing the Gaps Ridgetop Elementary Rodriguez Elementary Rodriguez Elementary Rosedale Sadler Means Ywla Sanchez Elementary Sims Elementary Mathematics Comparative Academic Growth Small Middle School St Elmo Elementary	Distinction Earned B C D B B B B D Distinction Earned B Not Rated C C C B Distinction Earned
Overton Elementary Comparative Closing the Gaps Padron Elementary Palm Elementary Paredes Middle School Patton Elementary Pease Elementary Pease Elementary Pecan Springs Elementary Pecan Springs Elementary Phoenix Academy Pickle Elementary Pilow Elementary Pilow Elementary Pilow Elementary Pleasant Hill Elementary Reagan High School ELA/Reading Social Studies Postsecondary Readiness Comparative Closing the Gaps Reilly Elementary ELA/Reading Comparative Academic Growth Postsecondary Readiness Comparative Closing the Gaps Richards Sch For Young Women Lead ELA/Reading Mathematics Science Social Studies Postsecondary Readiness Comparative Closing the Gaps Richards Sch For Young Women Lead ELA/Reading Mathematics Science Social Studies Postsecondary Readiness Comparative Closing the Gaps Ridgetop Elementary Rodriguez Elementary Rodriguez Elementary Sims Elementary Mathematics Comparative Academic Growth Small Middle School	Distinction Earned B C D B B B B D Distinction Earned B Not Rated C C C B Distinction Earned



Sunset Valley Elementary	В
Comparative Academic Growth	Distinction Earned
Travis County Day School	Not Rated
Travis County J J A E P	Not Rated
Travis County Juvenile Detention C	Not Rated
Travis High School	В
Comparative Academic Growth	Distinction Earned
Postsecondary Readiness	Distinction Earned
Comparative Closing the Gaps	Distinction Earned
Travis Hts Elementary	В
ELA/Reading	Distinction Earned
Science	Distinction Earned
Comparative Academic Growth	Distinction Earned
Uphaus Early Childhood Center	A
Walnut Creek Elementary	D
Webb Middle School	F
Webb Pri Center	C
Comparative Academic Growth	Distinction Earned
Widen Elementary	В
Comparative Closing the Gaps	Distinction Earned
Williams Elementary	C
Winn Elementary	С
Wooldridge Elementary	В
Comparative Academic Growth	Distinction Earned
Wooten Elementary	В
Zavala Elementary	В
Comparative Academic Growth	Distinction Earned
Postsecondary Readiness	Distinction Earned
Comparative Closing the Gaps	Distinction Earned
Zilker Elementary	A
ELA/Reading	Distinction Earned
Comparative Academic Growth	Distinction Earned

Bastrop ISD www.bastrop.isd.tenet.edu

10,863
1,169
15.7
95.0%
0.5%
51.7%
1010
19.3
99.0%
66.0%
94.8%

Accountability Ratings	
Campus	Rating
Bastrop High School	В
Science	Distinction Earned
Social Studies	Distinction Earned
Bastrop Int	C
Bastrop Middle	C
Bluebonnet Elementary	D
Cedar Creek Elementary	C
Mathematics	Distinction Earned
Cedar Creek High School	В
Mathematics	Distinction Earned
Science	Distinction Earned
Postsecondary Readiness	Distinction Earned
Cedar Creek Int	D
Science	Distinction Earned

Cedar Creek Middle Colorado River Collegiate Academy Mathematics Social Studies Comparative Academic Growth Postsecondary Readiness Comparative Closing the Gaps Emile Elementary
Genesis High School Lost Pines Elementary Mina Elementary ELA/Reading Postsecondary Readiness Red Rock Elementary

Α Distinction Earned Distinction Earned Distinction Earned Distinction Earned Distinction Earned D C В Distinction Earned Distinction Earned

Blanco ISD

www.blancoisd.com

District Overall Rating A		
Total Students Total Staff (<i>Teachers/Admin</i>) Students per Teacher Attendance Rate	1,028 147 13.1 96.1%	
Dropout Rate (Grades 9-12) % Tested - SAT/ACT Average SAT Score Average ACT Score	0.0% 65.8% 1053 19.8	
STAAR Test Participation (All Grades) STAAR All Subjects (All Grades) 4-Year Graduation Rate without Exclusions	100% 83.0% 100%	
Accountability Batings		

Rating Blanco Elementary Blanco High School В Blanco Middle Comparative Academic Growth Distinction Earned Comparative Closing the Gaps Distinction Earned



Accountability Ratings	
Campus	Rating
Baty Elementary	С
Creedmoor Elementary	D
Dailey Middle	F
Del Valle Elementary	D
Del Valle High School	В
Science	Distinction Earned
Postsecondary Readiness	Distinction Earned
Del Valle Middle	C
Del Valle Opportunity Center	С
Hillcrest Elementary	С
Hornsby-Dunlap Elementary	С
John P Ojeda Middle	D
Joseph Gilbert Elementary	D
Newton Collins Elementary	С
Popham Elementary	F
Smith Elementary	В
Science	Distinction Earned

Burnet CISD

www.burnetcisd.net

District Overall Rating C	
Total Students Total Staff (Teachers/Admin) Students per Teacher Attendance Rate Dropout Rate (Grades 9-12) % Tested - SAT/ACT Average SAT Score Average ACT Score STAAR Test Participation (All Grades) STAAR All Subjects (All Grades)	3,193 463 15.1 95.2% 0.6% 62.7% 1023 19.6 99.0% 71.0%
4-Year Graduation Rate without Exclusions	94.6%

Accountability Ratings	
Campus	Rating
Betram Elementary	В
Science	Earned
Comparative Academic Growth	Earned
Burnet High School	В
Social Studies	Earned
Postsecondary Readiness	Earned
Burnet Middle	D
Quest High School	A
RJ Richey Elementary	C
Shady Grove Elementary	C

Del Valle ISD

www.delvalle.tx.schoolwebpages.com

District Overall Rating C	
Total Staff (Teachers/Admin)	11,169 1,645
Students per Teacher Attendance Rate Dropout Rate (Grades 9-12)	13.8 94.6% 0.6%
% Tested - SAT/ACT	85.3% 868
Average SAT Score Average ACT Score	18.2
STAAR Test Participation (All Grades) STAAR All Subjects (All Grades) 4-Year Graduation Rate without Exclusions	99.0% 63.0% 89.5%

Dripping Springs ISD www.dsisdtx.us

WWW.d3l3dtx.d3	
District Overall Rating A	
Total Students Total Staff (Teachers/Admin) Students per Teacher Attendance Rate Dropout Rate (Grades 9-12) % Tested - SAT/ACT Average SAT Score Average ACT Score STAAR Test Participation (All Grades) STAAR All Subjects (All Grades) 4-Year Graduation Rate without Exclusions	6,430 832 15.6 96.0% 0.4% 76.6% 1179 24.6 99.0% 91.0% 98.0%

4-Year Graduation Rate without Exclusions	3 98.0%
Accountability Ratings	
Campus	Rating
Dripping Springs Elementary	В
Dripping Springs High School	Α
Dripping Springs Middle	В
Rooster Springs Elementary	В
Sycamore Springs Elementary	В
Sycamore Springs Middle	Α
Walnut Springs Elementary	В





Eanes ISD

www.eanes.k12.tx.us

	0.055
Total Students Total Staff (Teachers/Admin) Students per Teacher Attendance Rate Dropout Rate (Grades 9-12)	8,055 1,116 13.5 96.2% 0.1%
% Tested - SAT/ACT Average SAT Score	94.2%
STAAR All Subjects (All Grades)	27.2 1000% 96.0%
4-Year Graduation Rate without Exclusions	98.0%

Accountability Rating	S
Campus	Rating
Adult Transition Services	Not Rated
Barton Creek Elementary	A
Comparative Closing the Gaps	Distinction Earned
Bridge Point Elementary	A
Comparative Closing the Gaps	Distinction Earned
Cedar Creek Elementary	A
Comparative Closing the Gaps	Distinction Earned
Eanes Elementary	A
Comparative Closing the Gaps	Distinction Earned
Forest Trail Elementary	A A
ELA/Reading	Distinction Earned
Mathematics	Distinction Earned
Comparative Academic Growth	Distinction Earned
Postsecondary Readiness	Distinction Earned
Comparative Closing the Gaps	Distinction Earned
Hill Country Middle	Distinction Earned
ELA/Reading Social Studies	Distinction Earned
	Distinction Earned
Comparative Academic Growth Postsecondary Readiness	Distinction Earned
Comparative Closing the Gaps	Distinction Earned
Valley View Elementary	B
West Ridge Middle	Ā
ELA/Reading	Distinction Earned
Social Studies	Distinction Earned
Westlake High School	A
ELA/Reading	Distinction Earned
Mathematics	Distinction Earned
Science	Distinction Earned
Social Studies	Distinction Earned
Postsecondary Readiness	Distinction Earned

Elgin ISD

Comparative Closing the Gaps

www.elginisd.net

District Overall Rating B	
Total Students	4,307
Total Staff (Teachers/Admin)	616
Students per Teacher	15.2
Attendance Rate	95.0%
Dropout Rate (Grades 9-12)	0.7%
% Tested - SAT/ACT	90.6%
Average SAT Score	928
Average ACT Score	20.4
STAAR Test Participation (All Grades)	99.0%
STAAR All Subjects (All Grades)	61.0%
4-Year Graduation Rate without Exclusions	90.8%

Distinction Earned

Accountability Ratings

Bastrop County Juvenile Boot Camp

Booker T Washington Elementary Elgin Elementary Elgin High School Science Social Studies

Postsecondary Readiness Elgin Middle **Neidig Elementary** Phoenix High School

Rating Not Rated D C

С

В Distinction Earned Distinction Earned Distinction Earned

Hays CISD

www.hayscisd.net

District Overall Rating B

Total Students 19,788 Total Staff (Teachers/Admin) 2,502 Students per Teacher Attendance Rate 16.1 95.4% Dropout Rate (Grades 9-12) % Tested - SAT/ACT 2.6% 86.4% Average SAT Score
Average ACT Score
STAAR Test Participation (All Grades) 974 21.0 99.0% 74.0% STAAR All Subjects (All Grades) 4-Year Graduation Rate without Exclusions 86.2%



Accountability Ratings

Alter Impact Center Armando Chapa Middle Comparative Academic Growth Comparative Closing the Gaps Buda Elementary Camino Real Elementary
Comparative Academic Growth Carpenter Hill Elementary Mathematics D J Red Simon Middle Dr T C Mccormick Jr Middle

Dr T C Mccommon of the Gaps Comparative Closing the Gaps Eric Dahlstrom Middle Comparative Closing the Gaps Hemphill Elementary Jack C Hays High School Mathematics Comparative Academic Growth Kyle Elementary
Laura B Negley Elementary

ELA/Reading Mathematics Comparative Academic Growth Postsecondary Readiness
Comparative Closing the Gaps
Laura B Wallace Middle
Comparative Academic Growth
Lehman High School

Live Oak Academy R C Barton Middlé Mathematics Science Comparative Academic Growth Comparative Closing the Gaps Ralph Pfluger Elementary

ELA/Reading Comparative Academic Growth Comparative Academic Grown
Postsecondary Readiness
Comparative Closing the Gaps
Science Hall Elementary
Comparative Academic Growth
Susie Fuentes Elementary

Tobias Elementary
Tom Green Elementary
Comparative Academic Growth Uhland Elementary Comparative Academic Growth Not Rated

Distinction Earned Distinction Earned

Distinction Earned Distinction Earned Distinction Earned D

Distinction Earned

Distinction Earned C

В Distinction Earned Distinction Earned

Distinction Earned Distinction Earned Distinction Earned Distinction Earned Distinction Earned

Distinction Earned

В

Distinction Earned Distinction Earned Distinction Earned
B Distinction Earned

Distinction Earned Distinction Earned Distinction Earned Distinction Earned

Distinction Earned B

Distinction Earned B

Distinction Earned Distinction Earned

Johnson City ISD

jc.txed.net

District Overall Rating B 657 Total Students Total Staff (Teachers/Admin) 112 Students per Teacher 11.0 Attendance Rate 96.3% Dropout Rate (Grades 9-12) 0.4% % Tested - SAT/ACT 62.1% Average SAT Score 1105 Average ACT Score STAAR Test Participation (All Grades) 24.9 99.0% STAAR All Subjects (All Grades) 79.0% 4-Year Graduation Rate without Exclusions 92.2%

Accountability Ratings

Campus

Lyndon B Johnson Elementary Lyndon B Johnson High School ELA/Reading Lyndon B Johnson Middle Mathematics

Science Comparative Academic Growth Comparative Closing the Gaps Rating

Ř Distinction Earned

Distinction Earned Distinction Earned Distinction Earned Distinction Earned

Lago Vista ISD

www.lagovistaisd.net

District Overall Rating A

Total Students	1,472
Total Staff (Teachers/Admin)	156
Students per Teacher	15.7
Attendance Rate	95.9%
Dropout Rate (Grades 9-12)	0.2%
% Tested - SAT/ACT	83.5%
Average SAT Score	1116
Average ACT Score	22.0
STAAR Test Participation (All Grades)	99.0%
STAAR All Subjects (All Grades)	88.0%
4-Year Graduation Rate without Exclusions	95.4%

Accountability Ratings

Campus Lago Vista Elementary ELA/Reading Postsecondary Readiness Comparative Closing the Gaps

Lago Vista High School ELA/Reading Science

Comparative Closing the Gaps Lago Vista Int Lago Vista Middle

Rating

Distinction Earned Distinction Earned Distinction Earned

Distinction Earned Distinction Earned Distinction Earned В В

Updated August 2019 - Based on the 2018-19 School Year





Lake Travis ISD www.laketravis.txed.net

District Overall Rating A

Total Students	10,382
Total Staff (Teachers/Admin)	1,074
Students per Teacher	17.7
Attendance Rate	95.8%
Dropout Rate (Grades 9-12)	0.9%
% Tested - SAT/ACT	89.0%
Average SAT Score	1190
Average ACT Score	25.1
STAAR Test Participation (All Grades)	99.0%
STAAR All Subjects (All Grades)	92.0%
4-Year Graduation Rate without Exclusions	93.1%

Accountability Ratings

Campus	Rating
Bee Cave Elementary	B
Hudson Bend Middle	А
Science	Distinction Earned
Lake Pointe Elementary	A
Science	Distinction Earned
Postsecondary Readiness	Distinction Earned
Comparative Closing the Gaps	Distinction Earned
Lake Travis Elementary	В
Lake Travis High School	A
ELA/Reading	Distinction Earned
Science	Distinction Earned
Lake Travis Middle	В
Lakeway Elementary	A
ELA/Reading	Distinction Earned
Science	Distinction Earned
Comparative Academic Growth	Distinction Earned
Postsecondary Readiness	Distinction Earned
Comparative Closing the Gaps	Distinction Earned
Serene Hills Elementary	A

Lampasas ISD www.lisdtx.org

Comparative Closing the Gaps

West Cypress Hills Elementary

District Overall Rating B

3 2	
Total Students	3,334
Total Staff (Teachers/Admin)	522
Students per Teacher	14.2
Attendance Rate	95.5%
Dropout Rate (Grades 9-12)	0.1%
% Tested - SAT/ACT	58.0%
Average SAT Score	1055
Average ACT Score	21.8
STAAR Test Participation (All Grades)	100%
STAAR All Subjects (All Grades)	77.0%
4-Year Graduation Bate without Exclusions	99.2%

Campus

Hanna Springs Elementary

Comparative Academic Growth Postsecondary Readiness Comparative Closing the Gaps Kline Whitis Elementary Lampasas High School

ELA/Reading Science Social Studies

Lampasas Middle Taylor Creek Elementary

Leander ISD

www.leanderisd.org

District Overall Rating B	
Total Students	38,936
Total Staff (Teachers/Admin)	4,850
Students per Teacher	14.8
Attendance Rate	96.2%
Dropout Rate (Grades 9-12)	0.1%
% Tested - SAT/ACT	82.7%
Average SAT Score	1169
Average ACT Score	23.5
STAAR Test Participation (All Grades)	99.0%
STAAR All Subjects (All Grades)	87.0%
4-Year Graduation Rate without Exclusions	96.0%



Accountability Ratings

Four Points Middle

Glenn High School

Grandview Hills Elementary

ELA/Reading Science

Distinction Earned

Ada Mae Faubion Elementary Artie L Henry Middle Social Studies Comparative Closing the Gaps **Bagdad Elementary** Block House Creek Elementary C C Mason Elementary Canyon Ridge Middle Science Postsecondary Readiness Cedar Park High School Postsecondary Readiness Cedar Park Middle Charlotte Cox Elementary Christine Camacho Elementary Cypress Elementary Comparative Academic Growth Deer Creek Elementary Science Comparative Closing the Gaps Florence W Stiles Middle Comparative Closing the Gaps

Rating

C

Distinction Earned

Distinction Earned

Distinction Earned

Distinction Earned

Distinction Earned

Distinction Earned

Distinction Earned Distinction Earned С В С Α Distinction Earned Distinction Earned Distinction Earned Α D Α Distinction Earned Distinction Earned

Distinction Earned Distinction Earned

Distinction Earned Distinction Earned

C

ELA/Reading Distinction Earned Mathematics Distinction Earned Comparative Academic Growth Distinction Earned Comparative Closing the Gaps Distinction Earned Jim Plain Elementary С Knox Wiley Middle В Laura Welch Bush Elementary Mathematics Distinction Earned Science Distinction Earned Comparative Academic Growth Distinction Earned Postsecondary Readiness Distinction Earned Leander High School Leander Middle Distinction Earned Mathematics Social Studies Distinction Earned Comparative Academic Growth Distinction Earned Comparative Closing the Gaps Distinction Earned Lois F Giddens Elementary С Monta Jane Akin Elementary Α New Hope High School Α Officer Leonard A Reed Elementary B Comparative Academic Growth Distinction Earned Parkside Elementary С Patricia Knowles Elementary Pauline Naumann Elementary R Pleasant Hill Elementary C River Place Elementary River Ridge Elementary Mathematics Distinction Earned Postsecondary Readiness Distinction Earned Comparative Closing the Gaps Distinction Earned Ronald Reagan Elementary В Rouse High School Α Comparative Closing the Gaps Distinction Earned Running Brushy Middle R Rutledge Elementary Comparative Academic Growth Distinction Earned Comparative Closing the Gaps Distinction Earned Steiner Ranch Elementary Α Vandegrift High School ELA/Reading Distinction Earned Mathematics Distinction Earned Distinction Earned Science Social Studies Distinction Earned Postsecondary Readiness Distinction Earned Vista Ridge High School Mathematics Distinction Earned Distinction Earned Science Social Studies Distinction Earned Postsecondary Readiness Distinction Earned Comparative Closing the Gaps Distinction Earned Westside Elementary R Whitestone Elementary Comparative Academic Growth Distinction Earned William J Winkley Elementary Not Rated Williamson Co Academy Williamson County Detention Center Not Rated





Updated August 2019 - Based on the 2018-19 School Year

Lockhart ISD www.lockhartisd.org

District Overali Rating C	
Total Students	5,901
Total Staff (Teachers/Admin)	684
Students per Teacher	16.6
Attendance Rate	94.5%
Dropout Rate (Grades 9-12)	1.7%
% Tested - SAT/ACT	83.7%
Average SAT Score	912
Average ACT Score	18.6
STAAR Test Participation (All Grades)	99.0%
STAAR All Subjects (All Grades)	65.0%
4-Year Graduation Rate without Exclusions	87.8%

Accountability Ratings	3
Campus	Rating
Alma Brewer Strawn Elementary	F
Bluebonnet Elementary	D
Clear Fork Elementary	C
George W Carver Early Education Ce	С
Lockhart High School	С
Lockhart Junior High	C
Lockhart Pride High School	A
Navarro Elementary	C
Plum Creek Elementary	C
Science	Distinction Earned

Manor ISD

www.manorisd.net

Total Staff (<i>Teachers/Admin</i>) 1,304 Students per Teacher 15.1	District Overall Rating B	
% Tested - SAT/ACT Average SAT Score Average ACT Score STAAR Test Participation (All Grades) STAAR All Subjects (All Grades) 65.0%	Total Students Total Staff (Teachers/Admin) Students per Teacher Attendance Rate Dropout Rate (Grades 9-12) % Tested - SAT/ACT Average SAT Score Average ACT Score STAAR Test Participation (All Grades) STAAR All Subjects (All Grades)	9,061 1,304 15.1 94.8% 3.1% 63.2% 930 17.2 99.0% 65.0% 87.9%

Accountability	Ratings	
Campus		Ra

Accountability Ratings		
Campus	Rating	
Blake Manor Elementary	В	
ELA/Reading	Distinction Earned	
Science	Distinction Earned	
Comparative Academic Growth	Distinction Earned	
Postsecondary Readiness	Distinction Earned	
Comparative Closing the Gaps	Distinction Earned	
Bluebonnet Trail Elementary	A	
Mathematics	Distinction Earned	
Science	Distinction Earned	
Comparative Academic Growth	Distinction Earned	
Postsecondary Readiness	Distinction Earned	
Comparative Closing the Gaps	Distinction Earned	
Decker Elementary	В	
Comparative Academic Growth	Distinction Earned	
Decker Middle	D	

Lagos Elementary
Mathematics
Science
Comparative Academic Growth
Postsecondary Readiness
Comparative Closing the Gaps
Manor Elementary
Manor Excel Academy
Manor High School
Manor Middle
Manor New Technology Middle
ELA/Reading
Social Studies
Manor New Technology High
Mathematics
Science
Postsecondary Readiness
Comparative Closing the Gaps
New Pre-K Center
Oak Meadows Elementary
Pioneer Crossing Elementary
Presidential Meadows Elementar
Shadowglen Elementary

	D
Distinction	Earned
Distinction	
Distinction	Earned
Distinction	
Distinction	Earned
	С
	С
	С
	F
	Α
Distinction	Earned
Distinction	Earned
	Α
Distinction	
Distinction	
Distinction	
Distinction	
	C
	С
	B
	C
	С
SD.	

Marble Falls ISD

www.mfisd.txed.net

District Overall Rating B	
Total Students	4,225
Total Staff (Teachers/Admin)	644
Students per Teacher	13.6
Attendance Rate	95.7%
Dropout Rate (Grades 9-12)	0.3%
% Tested - SAT/ACT	46.8%
Average SAT Score	1090
Average ACT Score	22.6
STAAR Test Participation (All Grades)	100%
STAAR All Subjects (All Grades)	71.0%
4-Year Graduation Rate without Exclusions	91.5%

Accountability	Ratings
O =	

Campus	Rating
Colt Elementary	В
Science	Distinction Earned
Comparative Academic Growth	Distinction Earned
Comparative Closing the Gaps	Distinction Earned
Falls Career High School	В
Highland Lakes Elementary	C
Marble Falls Elementary	В
Mathematics	Distinction Earned
Science	Distinction Earned

Comparative Academic Growth	Distinction Earned
Marble Falls High School	В
Mathematics	Distinction Earned
Science	Distinction Earned
Social Studies	Distinction Earned
Postsecondary Readiness	Distinction Earned
Marble Falls Middle	D
Spicewood Elementary	A
ELA/Reading	Distinction Earned
Mathematics	Distinction Earned

Marion ISD

Comparative Academic Growth

Postsecondary Readiness Comparative Closing the Gaps

www.marionisd.net

District Overall Rating B	
Total Students	1,467
Total Staff (Teachers/Admin)	198
Students per Teacher	13.8
Attendance Rate	95.7%
Dropout Rate (Grades 9-12)	0.0%
% Tested - SAT/ACT	65.6%
Average SAT Score	1019
Average ACT Score	19.9
STAAR Test Participation (All Grades)	100%
STAAR All Subjects (All Grades)	84.0%
4-Year Graduation Rate without Exclusions	100%

Accountability Ratings

Marion Alternative Center
Marion High School
Mathematics
Science
Comparative Academic Growt
Postsecondary Readiness

Rating Not Rated Distinction Earned Distinction Earned

Distinction Earned Distinction Earned

Distinction Earned

Distinction Earned Distinction Earned

Marion Middle Science Social Studies Postsecondary Readiness Norma Krueger Elementary Norma Krueger El/Bert Karrer Camp Pflugerville IS www.pflugervilleisd.net	
District Overall Rating B	
Total Students Total Staff (Teachers/Admin)	25,269 3.181

Alleridance hate	90.970
Dropout Rate (Grades 9-12)	0.0%
% Tested - SAT/ACT	96.5%
Average SAT Score	1070
Average ACT Score	18.8
STAAR Test Participation (All Grades)	99.0%
STAAR All Subjects (All Grades)	79.0%
4-Year Graduation Rate without Exclusions	96.3%
Accountability Ratings	
	Rating
Brookhollow Elementary	Č
Caldwell Elementary	В
Cele Middle	B B
Science Distinction	n Earned

71000 difftability flatinge
Campus
Brookhollow Elementary
Caldwell Elementary
Cele Middle
Science
Copperfield Elementary
Dearing Elementary
Delco Pri
Dessau Elementary
Dessau Middle
Social Studies
Hendrickson High School
Social Studies
Comparative Academic Growth
Highland Park Elementary
John B Connally High School
ELA/Reading
Mathematics
Science
Social Studies
Kelly Lane Middle
Mott Elementary
Murchison Elementary
Science
Comparative Academic Growth
Northwest Elementary
Park Crest Middle
Social Studies
Comparative Academic Growth
Poeteocondary Roadinese
Postsecondary Readiness Comparative Closing the Gaps
Parmer Lane Elementary
ELA/Reading
Science
Comparative Academic Growth
Comparative Closing the Gaps
Pflugerville Elementary
ELA/Reading
Comparative Academic Growth
Pflugerville High School
ELA/Reading ELA/Reading
Mathematics
Science
Social Studies
D

Distinction Earned Distinction Earned
Distinction Earned
Distinction Earned Distinction Earned


Distinction Earned Distinction Earned Distinction Earned

Distinction Earned Distinction Earned
Distinction Earned
Distinction Earned

Distinction Earned

Distinction Earned

Distinction Earned





100	
Pflugerville ISD Continued	
Pflugerville Middle	
Riojas Elementary	
River Oaks Elementary	
Comparative Academic Growth	Distinction Ea
Rowe Lane Elementary	
Comparative Academic Growth	Distinction Ea
Postsecondary Readiness	Distinction Ea
Ruth Barron Elementary	
Springhill Elementary	
Timmerman Elementary	
Travis Co J J A E P	Not F
Weiss High School	1,011
ELA/Reading	Distinction Ea
Science	Distinction Ea
Social Studies	Distinction Ea
Westview Middle	Distillotion
Wieland Elementary	
Science	Distinction Ea
Postsecondary Readiness	Distinction Ea
Windermere Elementary	Distilletion La
ELA/Reading	Distinction Ea
Mathematics	Distinction Ea
Comparative Academic Growth	Distinction Ea
Comparative Closing the Gaps	Distinction Ea
Windermere Pri	

Round Rock ISD www.roundrockisd.orgotal Students

District Overall Rating B	
Total Students	48,919
Total Staff (Teachers/Admin)	6,431
Students per Teacher	14.3
Attendance Rate	96.3%
Dropout Rate (Grades 9-12)	0.45%
% Tested - SAT/ACT	97.3%
Average SAT Score	1104
Average ACT Score	25.2
STAAR Test Participation (All Grades)	100%
STAAR All Subjects (All Grades)	87.0%
4-Year Graduation Rate without Exclusions	94.1%

STAAR All Subjects (All Grades)	87.0%
4-Year Graduation Rate without E	xclusions 94.1%
Accountability Ratings	8
Campus	Rating
Anderson Mill Elementary	riating
	V
Blackland Prairie Elementary	^
Bluebonnet Elementary	Č
Brushy Creek Elementary	S A
ELA/Reading	Distinction Earned
Comparative Closing the Gaps	Distinction Earned
C D Fulkes Middle	Ď
Cactus Ranch Elementary	Α
ELA/Reading	Distinction Earned
Mathematics	Distinction Earned
Science	Distinction Earned
Comparative Academic Growth	Distinction Earned
Postsecondary Readiness	Distinction Earned
Comparative Closing the Gaps	Distinction Earned
Caldwell Heights Elementary	C
Canyon Creek Elementary	Ă
ELA/Reading	Distinction Earned
Mathematics	Distinction Earned
Science	Distinction Earned
Comparative Academic Growth	Distinction Earned
Postsecondary Readiness	Distinction Earned

Distinction Earned

Comparative Closing the Gaps

Canyon Vista Middle ELA/Reading Mathematics Science Social Studies Comparative Academic Growth Postsecondary Readiness Comparative Closing the Gaps Cedar Ridge High School ELA/Reading Science Postsecondary Readiness Cedar Valley Middle Social Studies Chandler Oaks Elementary ELA/Reading Mathematics Postsecondary Readiness Chisholm Trail Middle Science Social Studies Claude Berkman Elementary Deepwood Elementary Deepwood Elementary Deeprark Middle ELA/Reading Science Social Studies Comparative Academic Growth Postsecondary Readiness Comparative Please Trail Elementary ELA/Reading Science Social Studies Comparative Academic Growth Postsecondary Readiness El DAEP Elsa England Elementary ELA/Reading Mathematics Comparative Academic Growth Postsecondary Readiness El DAEP Elsa England Elementary ELA/Reading Mathematics Comparative Closing the Gaps Forn Bluff Elementary ELA/Reading Science Comparative Closing the Gaps Forest Creek Elementary Comparative Closing the Gaps Forest North Elementary Gattis Elementary Gattis Elementary Gattis Elementary Gattis Elementary Comparative Closing the Gaps Forest North Elementary Gattis Elementary Comparative Closing the Gaps Forest North Elementary ELA/Reading Science Postsecondary Readiness Comparative Closing the Gaps Forest North Elementary Comparative Closing the Gaps Forest North Elementary ELA/Reading Science Forest North Elementary Comparative Closing the Gaps Forest North Elementary Comparative Closin	
ELA/Reading Mathematics Science Social Studies Comparative Academic Growth Postsecondary Readiness Comparative Closing the Gaps Cedar Ridge High School ELA/Reading Science Postsecondary Readiness Cedar Valley Middle Social Studies Chandler Oaks Elementary ELA/Reading Mathematics Postsecondary Readiness Chisholm Trail Middle Science Social Studies Claude Berkman Elementary Deepwood Elementary ELA/Reading Science Social Studies Comparative Academic Growth Postsecondary Readiness Comparative Closing the Gaps Double File Trail Elementary ELA/Reading Postsecondary Readiness El DAEP Elsa England Elementary ELA/Reading Mathematics Comparative Academic Growth Postsecondary Readiness Comparative Closing the Gaps Fern Bluff Elementary ELA/Reading Science Comparative Academic Growth Comparative Closing the Gaps Forest Creek Elementary Comparative Closing the Gaps Forest Oreek Elementary Gattis Elementary Great Oaks Elementary ELA/Reading Science Postsecondary Readiness Comparative Closing the Gaps Hopewell Middle Great Readines Growth Postsecondary Readines Growth Postsecondary Readines Growth Postsecondary Forest Ordentary Forest Ordentary Forest Ordentary Forest Ordentary Forest Ordentary Forest Ordentary Forest O	Canvon Vista Middle
Science Social Studies Comparative Academic Growth Postsecondary Readiness Comparative Closing the Gaps Cedar Ridge High School ELA/Reading Science Postsecondary Readiness Cedar Valley Middle Social Studies Chandler Oaks Elementary ELA/Reading Mathematics Postsecondary Readiness Chisholm Trail Middle Science Social Studies Claude Berkman Elementary Deerpark Middle ELA/Reading Science Social Studies Comparative Academic Growth Postsecondary Readiness Comparative Closing the Gaps Double File Trail Elementary ELA/Reading Postsecondary Readiness El DAEP Elsa England Elementary ELA/Reading Mathematics Comparative Academic Growth Postsecondary Readiness Comparative Closing the Gaps Fern Bluff Elementary ELA/Reading Mathematics Comparative Closing the Gaps Fern Bluff Elementary ELA/Reading Science Comparative Academic Growth Comparative Closing the Gaps Forest Creek Elementary Comparative Closing the Gaps Forest Creek Elementary Gattis Elementary ELA/Reading Science Postsecondary Readiness Comparative Closing the Gaps Hopewell Middle Battis Elementary Gattis Elementary Elementary Elementary Gattis Elementary Elementary Gattis Elementary Elementary Elementary Elementary Elementary Gattis Elementary Elementary Elementary Elementary Elementary	
Social Studies Comparative Academic Growth Postsecondary Readiness Comparative Closing the Gaps Cedar Ridge High School ELA/Reading Science Postsecondary Readiness Cedar Valley Middle Social Studies Chandler Oaks Elementary ELA/Reading Mathematics Postsecondary Readiness Chisholm Trail Middle Science Social Studies Claude Berkman Elementary Deerpark Middle ELA/Reading Science Social Studies Comparative Academic Growth Postsecondary Readiness Comparative Closing the Gaps Double File Trail Elementary ELA/Reading Postsecondary Readiness El DAEP Elsa England Elementary ELA/Reading Mathematics Comparative Academic Growth Postsecondary Readiness Comparative Closing the Gaps Fern Bluff Elementary ELA/Reading Science Comparative Academic Growth Comparative Closing the Gaps Fern Bluff Elementary ELA/Reading Science Comparative Academic Growth Comparative Closing the Gaps Forest Creek Elementary Comparative Closing the Gaps Forest Creek Elementary Gattis Elementary Gattis Elementary Great Oaks Elementary Great Oaks Elementary Gattis Elementary Great Oaks Elementary Great Oaks Elementary Gattis Elementary Great Oaks Elementary Gattis Elementary Great Oaks Elementary ELA/Reading Science Postsecondary Readiness Comparative Closing the Gaps Hopewell Middle Dames Garland Walsh Middle ELA/Reading Mathematics Comparative Closing the Gaps Hopewell Middle ELA/Reading Mathematics Elementary Jollyville Elementary Jollyville Elementary	
Comparative Academic Growth Postsecondary Readiness Comparative Closing the Gaps Cedar Ridge High School ELA/Reading Science Postsecondary Readiness Cedar Valley Middle Social Studies Chandler Oaks Elementary ELA/Reading Mathematics Postsecondary Readiness Chisholm Trail Middle Science Social Studies Claude Berkman Elementary Deepwood Elementary ELA/Reading Science Social Studies Comparative Academic Growth Postsecondary Readiness Comparative Closing the Gaps Double File Trail Elementary ELA/Reading Postsecondary Readiness El DAEP Elsa England Elementary ELA/Reading Mathematics Comparative Academic Growth Postsecondary Readiness Comparative Closing the Gaps Fern Bluff Elementary ELA/Reading Science Comparative Academic Growth Comparative Closing the Gaps Forest Creek Elementary Comparative Closing the Gaps Forest Creek Elementary Gattis Elementary Gattis Elementary Great Oaks Elementary ELA/Reading Science Postsecondary Readiness Comparative Closing the Gaps Hopewell Middle Ladreading Mathematics Science Social Studies Comparative Elosing the Gaps Joe Lee Johnson Elementary Jollyville Elementary Jollyville Elementary	
Postsecondary Readiness Comparative Closing the Gaps Cedar Ridge High School ELA/Reading Science Postsecondary Readiness Cedar Valley Middle Social Studies Chandler Oaks Elementary ELA/Reading Mathematics Postsecondary Readiness Chisholm Trail Middle Science Social Studies Claude Berkman Elementary Deepwood Elementary Deerpark Middle ELA/Reading Science Social Studies Comparative Academic Growth Postsecondary Readiness Comparative Closing the Gaps Double File Trail Elementary ELA/Reading Postsecondary Readiness El DAEP Elsa England Elementary ELA/Reading Mathematics Comparative Academic Growth Postsecondary Readiness Comparative Closing the Gaps Fern Bluff Elementary ELA/Reading Mathematics Comparative Closing the Gaps Fern Bluff Elementary ELA/Reading Science Comparative Closing the Gaps Forest Creek Elementary Comparative Closing the Gaps Forest Oreek Elementary Gattis Elementary Gattis Elementary Great Oaks Elementary ELA/Reading Mathematics Comparative Closing the Gaps Hopewell Middle Great Readiness Gomparative Closing the Gaps Hopewell Middle Great Readiness Gomparative Closing the Gaps Hopewell Middle Great Readiness Gomparative Closing the Gaps Hopewell Middle Great Readiness Hopewell Middle Great Readiness Hopewell Middle Great Readiness Hopewell Middle Great Readiness Hopewell Middle Hopewell	
Comparative Closing the Gaps Cedar Ridge High School ELA/Reading Science Postsecondary Readiness Cedar Valley Middle Social Studies Chandler Oaks Elementary ELA/Reading Mathematics Postsecondary Readiness Chisholm Trail Middle Science Social Studies Claude Berkman Elementary Deepwood Elementary Deepwood Elementary Deerpark Middle ELA/Reading Science Social Studies Comparative Academic Growth Postsecondary Readiness Comparative Closing the Gaps Double File Trail Elementary ELA/Reading Postsecondary Readiness El DAEP Elsa England Elementary ELA/Reading Mathematics Comparative Academic Growth Postsecondary Readiness Comparative Closing the Gaps Fern Bluff Elementary ELA/Reading Science Comparative Academic Growth Comparative Closing the Gaps Forest Creek Elementary ELA/Reading Science Comparative Closing the Gaps Forest Oreek Elementary Gattis Elementary Great Oaks Eleme	Poetsecondary Readiness
Cedar Ridge High School ELA/Reading Science Postsecondary Readiness Cedar Valley Middle Social Studies Chandler Oaks Elementary ELA/Reading Mathematics Postsecondary Readiness Chisholm Trail Middle Science Social Studies Claude Berkman Elementary Deepwood Elementary Deepwood Elementary Deeprark Middle ELA/Reading Science Social Studies Comparative Academic Growth Postsecondary Readiness Comparative Closing the Gaps Double File Trail Elementary ELA/Reading Postsecondary Readiness El DAEP Elsa England Elementary ELA/Reading Mathematics Comparative Academic Growth Postsecondary Readiness Comparative Closing the Gaps Fern Bluff Elementary ELA/Reading Science Comparative Academic Growth Comparative Closing the Gaps Forest Creek Elementary Comparative Closing the Gaps Forest Creek Elementary Gattis Elementary Great Oaks Elementary	Comparative Closing the Gaps
ELA/Reading Science Postsecondary Readiness Cedar Valley Middle Social Studies Chandler Oaks Elementary ELA/Reading Mathematics Postsecondary Readiness Chisholm Trail Middle Science Social Studies Claude Berkman Elementary Deepwood Elementary Deepwood Elementary Deepark Middle ELA/Reading Science Social Studies Comparative Academic Growth Postsecondary Readiness Comparative Closing the Gaps Double File Trail Elementary ELA/Reading Postsecondary Readiness El DAEP Elsa England Elementary ELA/Reading Mathematics Comparative Academic Growth Postsecondary Readiness Comparative Closing the Gaps Fern Bluff Elementary ELA/Reading Mathematics Comparative Closing the Gaps Forest Creek Elementary Comparative Closing the Gaps Forest Oreak Elementary Gattis Elementary Gattis Elementary Great Oaks Elementary Great Oaks Elementary ELA/Reading Science Postsecondary Readiness Comparative Closing the Gaps Forest North Elementary Great Oaks Elementary Great Oaks Elementary ELA/Reading Science Postsecondary Readiness Comparative Closing the Gaps Hopewell Middle James Garland Walsh Middle ELA/Reading Mathematics Science Social Studies Comparative Closing the Gaps Hopewell Middle James Garland Walsh Middle ELA/Reading Mathematics Science Social Studies Comparative Closing the Gaps Hopewell Middle James Garland Walsh Middle ELA/Reading Mathematics Science Social Studies Comparative Closing the Gaps Hopewell Middle James Garland Walsh Middle ELA/Reading Mathematics Science Social Studies Comparative Closing the Gaps Hopewell Middle James Garland Walsh Middle ELA/Reading Mathematics Science Social Studies Comparative Closing the Gaps Hopewell Middle James Garland Walsh Middle ELA/Reading Mathematics Science	Cedar Ridge High School
Postsecondary Readiness Cedar Valley Middle Social Studies Chandler Oaks Elementary ELA/Reading Mathematics Postsecondary Readiness Chisholm Trail Middle Science Social Studies Claude Berkman Elementary Deepwood Elementary Deepwood Elementary Deerpark Middle ELA/Reading Science Social Studies Comparative Academic Growth Postsecondary Readiness Comparative Closing the Gaps Double File Trail Elementary ELA/Reading Postsecondary Readiness El DAEP Elsa England Elementary ELA/Reading Mathematics Comparative Academic Growth Postsecondary Readiness Comparative Closing the Gaps Fern Bluff Elementary ELA/Reading Science Comparative Academic Growth Comparative Closing the Gaps Forest Creek Elementary Comparative Closing the Gaps Forest Creek Elementary Gattis Elementary Gattis Elementary Great Oaks Elementary ELA/Reading Science Postsecondary Readiness Comparative Closing the Gaps Hopewell Middle James Garland Walsh Middle ELA/Reading Mathematics Science Social Studies Comparative Closing the Gaps Joe Lee Johnson Elementary Jollyville Elementary	
Cedar Valley Middle Social Studies Chandler Oaks Elementary ELA/Reading Mathematics Postsecondary Readiness Chisholm Trail Middle Science Social Studies Claude Berkman Elementary Deepwood Elementary Deeprark Middle ELA/Reading Science Social Studies Comparative Academic Growth Postsecondary Readiness Comparative Closing the Gaps Double File Trail Elementary ELA/Reading Postsecondary Readiness El DAEP Elsa England Elementary ELA/Reading Mathematics Comparative Academic Growth Postsecondary Readiness Comparative Closing the Gaps Fern Bluff Elementary ELA/Reading Science Comparative Closing the Gaps Forest Creek Elementary Comparative Closing the Gaps Forest Creek Elementary Gattis Elementary Gattis Elementary Great Oaks Elementary Great Oaks Elementary ELA/Reading Science Postsecondary Readiness Comparative Closing the Gaps Forest North Elementary Gattis Elementary Great Oaks Elementary Great Oaks Elementary ELA/Reading Science Postsecondary Readiness Comparative Closing the Gaps Hopewell Middle James Garland Walsh Middle ELA/Reading Mathematics Science Social Studies Comparative Closing the Gaps Hopewell Middle James Garland Walsh Middle ELA/Reading Mathematics Science Social Studies Comparative Closing the Gaps Joe Lee Johnson Elementary Jollyville Elementary	
Social Studies Chandler Oaks Elementary ELA/Reading Mathematics Postsecondary Readiness Chisholm Trail Middle Science Social Studies Claude Berkman Elementary Deepwood Elementary Deepwood Elementary Deerpark Middle ELA/Reading Science Social Studies Comparative Academic Growth Postsecondary Readiness Comparative Closing the Gaps Double File Trail Elementary ELA/Reading Postsecondary Readiness El DAEP Elsa England Elementary ELA/Reading Mathematics Comparative Academic Growth Postsecondary Readiness Comparative Closing the Gaps Fern Bluff Elementary ELA/Reading Science Comparative Academic Growth Comparative Closing the Gaps Forest Creek Elementary Comparative Closing the Gaps Forest Creek Elementary Gattis Elementary Gattis Elementary Great Oaks Elementary Great Oaks Elementary ELA/Reading Science Postsecondary Readiness Comparative Closing the Gaps Hopewell Middle James Garland Walsh Middle ELA/Reading Mathematics Science Social Studies Comparative Closing the Gaps Hopewell Middle James Garland Walsh Middle ELA/Reading Mathematics Science Social Studies Comparative Closing the Gaps Joe Lee Johnson Elementary Jollyville Elementary	
Chandler Oaks Elementary ELA/Reading Mathematics Postsecondary Readiness Chisholm Trail Middle Science Social Studies Claude Berkman Elementary Deepwood Elementary Deepwood Elementary Deerpark Middle ELA/Reading Science Social Studies Comparative Academic Growth Postsecondary Readiness Comparative Closing the Gaps Double File Trail Elementary ELA/Reading Postsecondary Readiness El DAEP Elsa England Elementary ELA/Reading Mathematics Comparative Academic Growth Postsecondary Readiness Comparative Closing the Gaps Fern Bluff Elementary ELA/Reading Science Comparative Closing the Gaps Forest Creek Elementary Comparative Closing the Gaps Forest Oreek Elementary Gattis Elementary Gattis Elementary Great Oaks Elementary Great Oaks Elementary ELA/Reading Science Postsecondary Readiness Comparative Closing the Gaps Hopewell Middle James Garland Walsh Middle ELA/Reading Mathematics Science Social Studies Comparative Closing the Gaps Hopewell Middle James Garland Walsh Middle ELA/Reading Mathematics Science Social Studies Comparative Closing the Gaps Hopewell Middle Science Social Studies Comparative Closing the Gaps Hopewell Middle Dames Garland Walsh Middle ELA/Reading Mathematics Science Social Studies Comparative Closing the Gaps Joe Lee Johnson Elementary Jollyville Elementary	
ELA/Reading Mathematics Postsecondary Readiness Chisholm Trail Middle Science Social Studies Claude Berkman Elementary Deepwood Elementary Deepwood Elementary Deerpark Middle ELA/Reading Science Social Studies Comparative Academic Growth Postsecondary Readiness Comparative Closing the Gaps Double File Trail Elementary ELA/Reading Postsecondary Readiness El DAEP Elsa England Elementary ELA/Reading Mathematics Comparative Academic Growth Postsecondary Readiness Comparative Closing the Gaps Fern Bluff Elementary ELA/Reading Mathematics Comparative Closing the Gaps Forest Creek Elementary Comparative Closing the Gaps Forest Oreak Elementary Gattis Elementary Gattis Elementary Great Oaks Elementary ELA/Reading Science Postsecondary Readiness Comparative Closing the Gaps Forest Oaks Elementary Great Oaks Elementary ELA/Reading Science Postsecondary Readiness Comparative Closing the Gaps Hopewell Middle James Garland Walsh Middle James Garland Walsh Middle James Garland Valsh Middle	
Mathematics Postsecondary Readiness Chisholm Trail Middle Science Social Studies Claude Berkman Elementary Deepwood Elementary Deepwood Elementary Deerpark Middle ELA/Reading Science Social Studies Comparative Academic Growth Postsecondary Readiness Comparative Closing the Gaps Double File Trail Elementary ELA/Reading Postsecondary Readiness El DAEP Elsa England Elementary ELA/Reading Mathematics Comparative Academic Growth Postsecondary Readiness Comparative Closing the Gaps Fern Bluff Elementary ELA/Reading Science Comparative Academic Growth Comparative Closing the Gaps Forest Creek Elementary Comparative Closing the Gaps Forest Creek Elementary Gattis Elementary Gattis Elementary Great Oaks Elementary ELA/Reading Science Postsecondary Readiness Comparative Closing the Gaps Hopewell Middle James Garland Walsh Middle ELA/Reading Mathematics Science Social Studies Comparative Academic Growth Postsecondary Readiness Comparative Closing the Gaps Hopewell Middle Science Social Studies Comparative Closing the Gaps Joe Lee Johnson Elementary Jollyville Elementary	
Postsecondary Readiness Chisholm Trail Middle Science Social Studies Claude Berkman Elementary Deepwood Elementary Deerpark Middle ELA/Reading Science Social Studies Comparative Academic Growth Postsecondary Readiness Comparative Closing the Gaps Double File Trail Elementary ELA/Reading Postsecondary Readiness El DAEP Elsa England Elementary ELA/Reading Mathematics Comparative Academic Growth Postsecondary Readiness Comparative Academic Growth Postsecondary Readiness Comparative Academic Growth Postsecondary Readiness Comparative Closing the Gaps Fern Bluff Elementary ELA/Reading Science Comparative Closing the Gaps Forest Creek Elementary Comparative Closing the Gaps Forest North Elementary Gattis Elementary Great Oaks Elementary ELA/Reading Science Postsecondary Readiness Comparative Closing the Gaps Hopewell Middle James Garland Walsh Middle ELA/Reading Mathematics Science Social Studies Comparative Closing the Gaps Joe Lee Johnson Elementary Jollyville Elementary	
Chisholm Trail Middle Science Social Studies Claude Berkman Elementary Deepwood Elementary Deeppark Middle ELA/Reading Science Social Studies Comparative Academic Growth Postsecondary Readiness Comparative Closing the Gaps Double File Trail Elementary ELA/Reading Postsecondary Readiness El DAEP Elsa England Elementary ELA/Reading Mathematics Comparative Academic Growth Postsecondary Readiness Comparative Academic Growth Postsecondary Readiness Comparative Academic Growth Comparative Closing the Gaps Fern Bluff Elementary ELA/Reading Science Comparative Closing the Gaps Forest Creek Elementary Comparative Closing the Gaps Forest North Elementary Gattis Elementary Great Oaks Elementary Great Oaks Elementary ELA/Reading Science Postsecondary Readiness Comparative Closing the Gaps Hopewell Middle James Garland Walsh Middle ELA/Reading Mathematics Science Social Studies Comparative Academic Growth Postsecondary Readiness Comparative Closing the Gaps Joe Lee Johnson Elementary Jollyville Elementary	
Social Studies Claude Berkman Elementary Deepwood Elementary Deerpark Middle ELA/Reading Science Social Studies Comparative Academic Growth Postsecondary Readiness Comparative Closing the Gaps Double File Trail Elementary ELA/Reading Postsecondary Readiness El DAEP Elsa England Elementary ELA/Reading Mathematics Comparative Academic Growth Postsecondary Readiness Comparative Academic Growth Postsecondary Readiness Comparative Closing the Gaps Fern Bluff Elementary ELA/Reading Science Comparative Academic Growth Comparative Closing the Gaps Forest Creek Elementary Comparative Closing the Gaps Forest Orth Elementary Gattis Elementary Great Oaks Elementary Great Oaks Elementary ELA/Reading Science Postsecondary Readiness Comparative Closing the Gaps Hopewell Middle James Garland Walsh Middle ELA/Reading Mathematics Science Social Studies Comparative Closing the Gaps Hopstsecondary Readiness Comparative Closing the Gaps Hopstsecondary Readiness Comparative Closing the Gaps Hopstsecondary Readiness Comparative Closing the Gaps Joe Lee Johnson Elementary Jollyville Elementary	Chisholm Trail Middle
Claude Berkman Elementary Deepwood Elementary Deeppark Middle ELA/Reading Science Social Studies Comparative Academic Growth Postsecondary Readiness Comparative Closing the Gaps Double File Trail Elementary ELA/Reading Postsecondary Readiness El DAEP Elsa England Elementary ELA/Reading Mathematics Comparative Academic Growth Postsecondary Readiness Comparative Closing the Gaps Fern Bluff Elementary ELA/Reading Science Comparative Closing the Gaps Forest Creek Elementary Comparative Closing the Gaps Forest Creek Elementary Gattis Elementary Gattis Elementary Great Oaks Elementary ELA/Reading Science Postsecondary Readiness Comparative Closing the Gaps Forest Oaks Elementary Great Oaks Elementary ELA/Reading Science Postsecondary Readiness Comparative Closing the Gaps Hopewell Middle James Garland Walsh Middle ELA/Reading Mathematics Science Social Studies Comparative Closing the Gaps Joe Lee Johnson Elementary Jollyville Elementary	
Deepwood Elementary Deerpark Middle ELA/Reading Science Social Studies Comparative Academic Growth Postsecondary Readiness Comparative Closing the Gaps Double File Trail Elementary ELA/Reading Postsecondary Readiness El DAEP Elsa England Elementary ELA/Reading Mathematics Comparative Academic Growth Postsecondary Readiness Comparative Closing the Gaps Fern Bluff Elementary ELA/Reading Science Comparative Academic Growth Comparative Closing the Gaps Forest Creek Elementary Comparative Closing the Gaps Forest North Elementary Gattis Elementary Gattis Elementary ELA/Reading Science Postsecondary Readiness Comparative Closing the Gaps Hopewell Middle James Garland Walsh Middle ELA/Reading Mathematics Science Social Studies Comparative Academic Growth Postsecondary Readiness Comparative Academic Growth Postsecondary Readiness Comparative Closing the Gaps Joe Lee Johnson Elementary Jollyville Elementary	
Deerpark Middle ELA/Reading Science Social Studies Comparative Academic Growth Postsecondary Readiness Comparative Closing the Gaps Double File Trail Elementary ELA/Reading Postsecondary Readiness El DAEP Elsa England Elementary ELA/Reading Mathematics Comparative Academic Growth Postsecondary Readiness Comparative Academic Growth Postsecondary Readiness Comparative Academic Growth Costsecondary Readiness Comparative Closing the Gaps Fern Bluff Elementary ELA/Reading Science Comparative Closing the Gaps Forest Creek Elementary Comparative Closing the Gaps Forest North Elementary Gattis Elementary Great Oaks Elementary ELA/Reading Science Postsecondary Readiness Comparative Closing the Gaps Hopewell Middle James Garland Walsh Middle ELA/Reading Mathematics Science Social Studies Comparative Academic Growth Postsecondary Readiness Comparative Closing the Gaps Joe Lee Johnson Elementary Jollyville Elementary	
ELA/Reading Science Social Studies Comparative Academic Growth Postsecondary Readiness Comparative Closing the Gaps Double File Trail Elementary ELA/Reading Postsecondary Readiness El DAEP Elsa England Elementary ELA/Reading Mathematics Comparative Academic Growth Postsecondary Readiness Comparative Academic Growth Postsecondary Readiness Comparative Closing the Gaps Fern Bluff Elementary ELA/Reading Science Comparative Closing the Gaps Forest Creek Elementary Comparative Closing the Gaps Forest Creek Elementary Gattis Elementary Gattis Elementary Great Oaks Elementary ELA/Reading Science Postsecondary Readiness Comparative Closing the Gaps Hopewell Middle James Garland Walsh Middle ELA/Reading Mathematics Science Social Studies Comparative Academic Growth Postsecondary Readiness Comparative Closing the Gaps Joe Lee Johnson Elementary Jollyville Elementary	
Science Social Studies Comparative Academic Growth Postsecondary Readiness Comparative Closing the Gaps Double File Trail Elementary ELA/Reading Postsecondary Readiness El DAEP Elsa England Elementary ELA/Reading Mathematics Comparative Academic Growth Postsecondary Readiness Comparative Closing the Gaps Fern Bluff Elementary ELA/Reading Science Comparative Academic Growth Comparative Closing the Gaps Forest Creek Elementary Comparative Closing the Gaps Forest Orth Elementary Gattis Elementary Gattis Elementary Great Oaks Elementary ELA/Reading Science Postsecondary Readiness Comparative Closing the Gaps Hopewell Middle James Garland Walsh Middle ELA/Reading Mathematics Science Social Studies Comparative Academic Growth Postsecondary Readiness Comparative Closing the Gaps Hopewell Middle Science Social Studies Comparative Academic Growth Postsecondary Readiness Comparative Closing the Gaps Joe Lee Johnson Elementary Jollyville Elementary	
Comparative Academic Growth Postsecondary Readiness Comparative Closing the Gaps Double File Trail Elementary ELA/Reading Postsecondary Readiness El DAEP Elsa England Elementary ELA/Reading Mathematics Comparative Academic Growth Postsecondary Readiness Comparative Closing the Gaps Fern Bluff Elementary ELA/Reading Science Comparative Closing the Gaps Forest Creek Elementary Comparative Closing the Gaps Forest North Elementary Gattis Elementary Gattis Elementary Great Oaks Elementary ELA/Reading Science Postsecondary Readiness Comparative Closing the Gaps Forest Oaks Elementary Great Oaks Elementary ELA/Reading Science Postsecondary Readiness Comparative Closing the Gaps Hopewell Middle James Garland Walsh Middle ELA/Reading Mathematics Science Social Studies Comparative Closing the Gaps Joe Lee Johnson Elementary Jollyville Elementary	
Postsecondary Readiness Comparative Closing the Gaps Double File Trail Elementary ELA/Reading Postsecondary Readiness El DAEP Elsa England Elementary ELA/Reading Mathematics Comparative Academic Growth Postsecondary Readiness Comparative Closing the Gaps Fern Bluff Elementary ELA/Reading Science Comparative Academic Growth Comparative Closing the Gaps Forest Creek Elementary Comparative Closing the Gaps Forest North Elementary Gattis Elementary Great Oaks Elementary ELA/Reading Science Postsecondary Readiness Comparative Closing the Gaps Hopewell Middle James Garland Walsh Middle ELA/Reading Mathematics Science Social Studies Comparative Academic Growth Postsecondary Readiness Comparative Closing the Gaps Joe Lee Johnson Elementary Jollyville Elementary	
Double File Trail Elementary ELA/Reading Postsecondary Readiness El DAEP Elsa England Elementary ELA/Reading Mathematics Comparative Academic Growth Postsecondary Readiness Comparative Closing the Gaps Fern Bluff Elementary ELA/Reading Science Comparative Academic Growth Comparative Academic Growth Comparative Closing the Gaps Forest Creek Elementary Comparative Closing the Gaps Forest North Elementary Gattis Elementary Great Oaks Elementary ELA/Reading Science Postsecondary Readiness Comparative Closing the Gaps Hopewell Middle LA/Reading Mathematics Science Social Studies Comparative Academic Growth Postsecondary Readiness Comparative Closing the Gaps Joe Lee Johnson Elementary Jollyville Elementary	
Double File Trail Elementary ELA/Reading Postsecondary Readiness El DAEP Elsa England Elementary ELA/Reading Mathematics Comparative Academic Growth Postsecondary Readiness Comparative Closing the Gaps Fern Bluff Elementary ELA/Reading Science Comparative Academic Growth Comparative Academic Growth Comparative Closing the Gaps Forest Creek Elementary Comparative Closing the Gaps Forest North Elementary Gattis Elementary Great Oaks Elementary ELA/Reading Science Postsecondary Readiness Comparative Closing the Gaps Hopewell Middle LA/Reading Mathematics Science Social Studies Comparative Academic Growth Postsecondary Readiness Comparative Closing the Gaps Joe Lee Johnson Elementary Jollyville Elementary	Postsecondary Readiness
ELA/Reading Postsecondary Readiness El DAEP Elsa England Elementary ELA/Reading Mathematics Comparative Academic Growth Postsecondary Readiness Comparative Closing the Gaps Fern Bluff Elementary ELA/Reading Science Comparative Academic Growth Comparative Closing the Gaps Forest Creek Elementary Comparative Closing the Gaps Forest Creek Elementary Gattis Elementary Great Oaks Elementary ELA/Reading Science Postsecondary Readiness Comparative Closing the Gaps Hopewell Middle James Garland Walsh Middle ELA/Reading Mathematics Science Social Studies Comparative Academic Growth Postsecondary Readiness Comparative Closing the Gaps Joe Lee Johnson Elementary Jollyville Elementary	Double File Trail Flementary
Postsecondary Readiness EI DAEP Elsa England Elementary ELA/Reading Mathematics Comparative Academic Growth Postsecondary Readiness Comparative Closing the Gaps Fern Bluff Elementary ELA/Reading Science Comparative Academic Growth Comparative Closing the Gaps Forest Creek Elementary Comparative Closing the Gaps Forest North Elementary Gattis Elementary Great Oaks Elementary ELA/Reading Science Postsecondary Readiness Comparative Closing the Gaps Hopewell Middle James Garland Walsh Middle ELA/Reading Mathematics Science Social Studies Comparative Academic Growth Postsecondary Readiness Comparative Closing the Gaps Joe Lee Johnson Elementary Jollyville Elementary	ELA/Reading
Elsa England Elementary ELA/Reading Mathematics Comparative Academic Growth Postsecondary Readiness Comparative Closing the Gaps Fern Bluff Elementary ELA/Reading Science Comparative Academic Growth Comparative Closing the Gaps Forest Creek Elementary Comparative Closing the Gaps Forest North Elementary Gattis Elementary Gattis Elementary Great Oaks Elementary ELA/Reading Science Postsecondary Readiness Comparative Closing the Gaps Hopewell Middle James Garland Walsh Middle ELA/Reading Mathematics Science Social Studies Comparative Academic Growth Postsecondary Readiness Comparative Closing the Gaps Joe Lee Johnson Elementary Jollyville Elementary	
ELA/Reading Mathematics Comparative Academic Growth Postsecondary Readiness Comparative Closing the Gaps Fern Bluff Elementary ELA/Reading Science Comparative Academic Growth Comparative Closing the Gaps Forest Creek Elementary Comparative Closing the Gaps Forest North Elementary Gattis Elementary Great Oaks Elementary ELA/Reading Science Postsecondary Readiness Comparative Closing the Gaps Hopewell Middle James Garland Walsh Middle ELA/Reading Mathematics Science Social Studies Comparative Academic Growth Postsecondary Readiness Comparative Closing the Gaps Joe Lee Johnson Elementary Jollyville Elementary	
Mathematics Comparative Academic Growth Postsecondary Readiness Comparative Closing the Gaps Fern Bluff Elementary ELA/Reading Science Comparative Academic Growth Comparative Closing the Gaps Forest Creek Elementary Comparative Closing the Gaps Forest North Elementary Gattis Elementary Great Oaks Elementary ELA/Reading Science Postsecondary Readiness Comparative Closing the Gaps Hopewell Middle LA/Reading Mathematics Science Social Studies Comparative Academic Growth Postsecondary Readiness Comparative Closing the Gaps Hopsell Middle Comparative Academic Growth Postsecondary Readiness Comparative Closing the Gaps Joe Lee Johnson Elementary Jollyville Elementary	
Comparative Academic Growth Postsecondary Readiness Comparative Closing the Gaps Fern Bluff Elementary ELA/Reading Science Comparative Academic Growth Comparative Closing the Gaps Forest Creek Elementary Comparative Closing the Gaps Forest North Elementary Gattis Elementary Great Oaks Elementary Great Oaks Elementary ELA/Reading Science Postsecondary Readiness Comparative Closing the Gaps Hopewell Middle James Garland Walsh Middle ELA/Reading Mathematics Science Social Studies Comparative Academic Growth Postsecondary Readiness Comparative Closing the Gaps Joe Lee Johnson Elementary Jollyville Elementary	
Postsecondary Readiness Comparative Closing the Gaps Fern Bluff Elementary ELA/Reading Science Comparative Academic Growth Comparative Closing the Gaps Forest Creek Elementary Comparative Closing the Gaps Forest North Elementary Gattis Elementary Great Oaks Elementary ELA/Reading Science Postsecondary Readiness Comparative Closing the Gaps Hopewell Middle James Garland Walsh Middle ELA/Reading Mathematics Science Social Studies Comparative Academic Growth Postsecondary Readiness Comparative Closing the Gaps Joe Lee Johnson Elementary Jollyville Elementary	
Comparative Closing the Gaps Fern Bluff Elementary ELA/Reading Science Comparative Academic Growth Comparative Closing the Gaps Forest Creek Elementary Comparative Closing the Gaps Forest North Elementary Gattis Elementary Great Oaks Elementary Great Oaks Elementary ELA/Reading Science Postsecondary Readiness Comparative Closing the Gaps Hopewell Middle James Garland Walsh Middle ELA/Reading Mathematics Science Social Studies Comparative Academic Growth Postsecondary Readiness Comparative Closing the Gaps Joe Lee Johnson Elementary Jollyville Elementary	Postsecondary Readiness
Fern Bluff Elementary ELA/Reading Science Comparative Academic Growth Comparative Closing the Gaps Forest Creek Elementary Comparative Closing the Gaps Forest North Elementary Gattis Elementary Great Oaks Elementary ELA/Reading Science Postsecondary Readiness Comparative Closing the Gaps Hopewell Middle James Garland Walsh Middle ELA/Reading Mathematics Science Social Studies Comparative Academic Growth Postsecondary Readiness Comparative Closing the Gaps Joe Lee Johnson Elementary Jollyville Elementary	
Science Comparative Academic Growth Comparative Closing the Gaps Forest Creek Elementary Comparative Closing the Gaps Forest North Elementary Gattis Elementary Great Oaks Elementary ELA/Reading Science Postsecondary Readiness Comparative Closing the Gaps Hopewell Middle James Garland Walsh Middle ELA/Reading Mathematics Science Social Studies Comparative Academic Growth Postsecondary Readiness Comparative Closing the Gaps Joe Lee Johnson Elementary Jollyville Elementary	
Comparative Academic Growth Comparative Closing the Gaps Forest Creek Elementary Comparative Closing the Gaps Forest North Elementary Gattis Elementary Great Oaks Elementary ELA/Reading Science Postsecondary Readiness Comparative Closing the Gaps Hopewell Middle James Garland Walsh Middle ELA/Reading Mathematics Science Social Studies Comparative Academic Growth Postsecondary Readiness Comparative Closing the Gaps Joe Lee Johnson Elementary Jollyville Elementary	
Comparative Closing the Gaps Forest Creek Elementary Comparative Closing the Gaps Forest North Elementary Gattis Elementary Great Oaks Elementary ELA/Reading Science Postsecondary Readiness Comparative Closing the Gaps Hopewell Middle James Garland Walsh Middle ELA/Reading Mathematics Science Social Studies Comparative Academic Growth Postsecondary Readiness Comparative Closing the Gaps Joe Lee Johnson Elementary Jollyville Elementary	
Forest Creek Elementary Comparative Closing the Gaps Forest North Elementary Gattis Elementary Great Oaks Elementary ELA/Reading Science Postsecondary Readiness Comparative Closing the Gaps Hopewell Middle James Garland Walsh Middle ELA/Reading Mathematics Science Social Studies Comparative Academic Growth Postsecondary Readiness Comparative Closing the Gaps Joe Lee Johnson Elementary Jollyville Elementary	
Comparative Closing the Gaps Forest North Elementary Gattis Elementary Great Oaks Elementary ELA/Reading Science Postsecondary Readiness Comparative Closing the Gaps Hopewell Middle James Garland Walsh Middle ELA/Reading Mathematics Science Social Studies Comparative Academic Growth Postsecondary Readiness Comparative Closing the Gaps Joe Lee Johnson Elementary Jollyville Elementary	
Gattis Elementary Great Oaks Elementary ELA/Reading Science Postsecondary Readiness Comparative Closing the Gaps Hopewell Middle James Garland Walsh Middle ELA/Reading Mathematics Science Social Studies Comparative Academic Growth Postsecondary Readiness Comparative Closing the Gaps Joe Lee Johnson Elementary Jollyville Elementary	
Great Oaks Elementary ELA/Reading Science Postsecondary Readiness Comparative Closing the Gaps Hopewell Middle James Garland Walsh Middle ELA/Reading Mathematics Science Social Studies Comparative Academic Growth Postsecondary Readiness Comparative Closing the Gaps Joe Lee Johnson Elementary Jollyville Elementary	
ELA/Reading Science Postsecondary Readiness Comparative Closing the Gaps Hopewell Middle James Garland Walsh Middle ELA/Reading Mathematics Science Social Studies Comparative Academic Growth Postsecondary Readiness Comparative Closing the Gaps Joe Lee Johnson Elementary Jollyville Elementary	
Science Postsecondary Readiness Comparative Closing the Gaps Hopewell Middle James Garland Walsh Middle ELA/Reading Mathematics Science Social Studies Comparative Academic Growth Postsecondary Readiness Comparative Closing the Gaps Joe Lee Johnson Elementary Jollyville Elementary	
Postsecondary Readiness Comparative Closing the Gaps Hopewell Middle James Garland Walsh Middle ELA/Reading Mathematics Science Social Studies Comparative Academic Growth Postsecondary Readiness Comparative Closing the Gaps Joe Lee Johnson Elementary Jollyville Elementary	
Hopewell Middle James Garland Walsh Middle ELA/Reading Mathematics Science Social Studies Comparative Academic Growth Postsecondary Readiness Comparative Closing the Gaps Joe Lee Johnson Elementary Jollyville Elementary	Postsecondary Readiness
Hopewell Middle James Garland Walsh Middle ELA/Reading Mathematics Science Social Studies Comparative Academic Growth Postsecondary Readiness Comparative Closing the Gaps Joe Lee Johnson Elementary Jollyville Elementary	Comparative Closing the Gaps
ELA/Reading Mathematics Science Social Studies Comparative Academic Growth Postsecondary Readiness Comparative Closing the Gaps Joe Lee Johnson Elementary Jollyville Elementary	Hopewell Middle
Mathematics Science Social Studies Comparative Academic Growth Postsecondary Readiness Comparative Closing the Gaps Joe Lee Johnson Elementary Jollyville Elementary	
Science Social Studies Comparative Academic Growth Postsecondary Readiness Comparative Closing the Gaps Joe Lee Johnson Elementary Jollyville Elementary	
Social Studies Comparative Academic Growth Postsecondary Readiness Comparative Closing the Gaps Joe Lee Johnson Elementary Jollyville Elementary	
Comparative Academic Growth Postsecondary Readiness Comparative Closing the Gaps Joe Lee Johnson Elementary Jollyville Elementary	
Postsecondary Readiness Comparative Closing the Gaps Joe Lee Johnson Elementary Jollyville Elementary	
Joe Lee Johnson Elementary Jollyville Elementary	Postsecondary Readiness
Jollyville Elementary	
	Joe Lee Johnson Elementary

C B B

rned

ated

rned

ırned rned

B C D

В

C B

rned

rned В

irned ırned

ırned

irned

Distinction Earned Distinction Earned

В

Distinction Earned Distinction Earned Distinction Earned

Distinction Earned

Distinction Earned Distinction Earned

Distinction Earned

Distinction Earned

Distinction Earned

Distinction Earned

Distinction Earned Distinction Earned

Distinction Earned

Distinction Earned

Distinction Earned

Distinction Earned Distinction Earned Distinction Earned

Distinction Earned Distinction Earned Distinction Earned Distinction Earned

Distinction Earned Distinction Earned Distinction Earned Distinction Earned Distinction Earned Distinction Earned Distinction Earned

С

В

Not Rated



Laurel Mountain Elementary		Α
ELA/Reading	Distinction	Earned
Mathematics	Distinction	
Science	Distinction	
Comparative Academic Growth	Distinction Distinction	
Postsecondary Readiness Comparative Closing the Gaps	Distinction	
Linda Herrington Elementary	Distilliction	А
Science	Distinction	Earned
Comparative Academic Growth	Distinction	Earned
Postsecondary Readiness	Distinction	
Comparative Closing the Gaps	Distinction	
Live Oak Elementary McNeil High School		C A
ELA/Reading	Distinction	
Mathematics	Distinction	
Science	Distinction	
Postsecondary Readiness	Distinction	
Neysa Callison Elementary		F
Noel Grisham Middle	Distinction	B
ELA/Reading Social Studies	Distinction	
Postsecondary Readiness	Distinction	
Old Town Elementary	Diotiriotion	А
Patsy Sommer Elementary		Α
ELA/Reading	Distinction	
Mathematics	Distinction	
Comparative Academic Growth	Distinction Distinction	
Postsecondary Readiness Comparative Closing the Gaps	Distinction	
Pearson Ranch Middle	Distilliction	А
ELA/Reading	Distinction	Earned
Mathematics	Distinction	Earned
Science	Distinction	
Social Studies	Distinction	
Comparative Academic Growth Postsecondary Readiness	Distinction Distinction	
PFC Robert P Hernandez Middle	DISTILICTION	D
Pond Springs Elementary		
Fund opinings Liententary		В
Purple Sage Elementary		A
Purple Sage Elementary ELA/Reading	Distinction	A Earned
Purple Sage Elementary ELA/Reading Mathematics	Distinction	A Earned Earned
Purple Sage Elementary ELA/Reading Mathematics Science		A Earned Earned Earned
Purple Sage Elementary ELA/Reading Mathematics Science Ridgeview Middle	Distinction	A Earned Earned
Purple Sage Elementary ELA/Reading Mathematics Science	Distinction	A Earned Earned Earned A A
Purple Sage Elementary ELA/Reading Mathematics Science Ridgeview Middle Round Rock High School Postsecondary Readiness Comparative Closing the Gaps	Distinction Distinction Distinction Distinction	Earned Earned Earned A A Earned
Purple Sage Elementary ELA/Reading Mathematics Science Ridgeview Middle Round Rock High School Postsecondary Readiness Comparative Closing the Gaps Round Rock Opportunity Center DAEF	Distinction Distinction Distinction Distinction	Earned Earned Earned A A Earned Earned
Purple Sage Elementary ELA/Reading Mathematics Science Ridgeview Middle Round Rock High School Postsecondary Readiness Comparative Closing the Gaps Round Rock Opportunity Center DAER RRISD Early College High School	Distinction Distinction Distinction Distinction Distinction No	Earned Earned A A Earned A Earned Earned A Earned Earned A Earned A A A
Purple Sage Elementary ELA/Reading Mathematics Science Ridgeview Middle Round Rock High School Postsecondary Readiness Comparative Closing the Gaps Round Rock Opportunity Center DAEF	Distinction Distinction Distinction Distinction	Earned Earned A A Earned Earned Earned bt Rated A Earned
Purple Sage Elementary ELA/Reading Mathematics Science Ridgeview Middle Round Rock High School Postsecondary Readiness Comparative Closing the Gaps Round Rock Opportunity Center DAER RRISD Early College High School Science	Distinction Distinction Distinction Distinction No	Earned Earned A A Earned Earned Earned bt Rated A Earned
Purple Sage Elementary ELA/Reading Mathematics Science Ridgeview Middle Round Rock High School Postsecondary Readiness Comparative Closing the Gaps Round Rock Opportunity Center DAER RRISD Early College High School Science Social Studies Spicewood Elementary ELA/Reading	Distinction Distinction Distinction Distinction Distinction Distinction Distinction Distinction Distinction	Earned Earned Earned A A Earned Earned A Earned Earned A Earned A Earned Earned A Earned Earned A Earned
Purple Sage Elementary ELA/Reading Mathematics Science Ridgeview Middle Round Rock High School Postsecondary Readiness Comparative Closing the Gaps Round Rock Opportunity Center DAER RRISD Early College High School Science Social Studies Spicewood Elementary ELA/Reading Mathematics	Distinction	A Earned Earned A A Earned Earned A Earned A Earned A Earned A Earned Earned Earned Earned Earned Earned Earned
Purple Sage Elementary ELA/Reading Mathematics Science Ridgeview Middle Round Rock High School Postsecondary Readiness Comparative Closing the Gaps Round Rock Opportunity Center DAER RRISD Early College High School Science Social Studies Spicewood Elementary ELA/Reading Mathematics Comparative Academic Growth	Distinction	A Earned Earned A A Earned Earned A Earned A Earned A Earned
Purple Sage Elementary ELA/Reading Mathematics Science Ridgeview Middle Round Rock High School Postsecondary Readiness Comparative Closing the Gaps Round Rock Opportunity Center DAEF RRISD Early College High School Science Social Studies Spicewood Elementary ELA/Reading Mathematics Comparative Academic Growth Postsecondary Readiness	Distinction	A Earned Earned A A Earned Earned A Earned A Earned A Earned
Purple Sage Elementary ELA/Reading Mathematics Science Ridgeview Middle Round Rock High School Postsecondary Readiness Comparative Closing the Gaps Round Rock Opportunity Center DAER RRISD Early College High School Science Social Studies Spicewood Elementary ELA/Reading Mathematics Comparative Academic Growth Postsecondary Readiness Comparative Closing the Gaps	Distinction	A Earned Earned A A Earned Earned A Earned A Earned A Earned
Purple Sage Elementary ELA/Reading Mathematics Science Ridgeview Middle Round Rock High School Postsecondary Readiness Comparative Closing the Gaps Round Rock Opportunity Center DAEF RRISD Early College High School Science Social Studies Spicewood Elementary ELA/Reading Mathematics Comparative Academic Growth Postsecondary Readiness	Distinction	A Earned Earned A A Earned Earned A Earned A Earned A Earned
Purple Sage Elementary ELA/Reading Mathematics Science Ridgeview Middle Round Rock High School Postsecondary Readiness Comparative Closing the Gaps Round Rock Opportunity Center DAER RRISD Early College High School Science Social Studies Spicewood Elementary ELA/Reading Mathematics Comparative Academic Growth Postsecondary Readiness Comparative Closing the Gaps Stony Point High School	Distinction	A Earned Earned A A Earned Earned A Earned A Earned A Earned
Purple Sage Elementary ELA/Reading Mathematics Science Ridgeview Middle Round Rock High School Postsecondary Readiness Comparative Closing the Gaps Round Rock Opportunity Center DAER RRISD Early College High School Science Social Studies Spicewood Elementary ELA/Reading Mathematics Comparative Academic Growth Postsecondary Readiness Comparative Closing the Gaps Stony Point High School Postsecondary Readiness Success High School Teravista Elementary	Distinction	A Earned Earned A A Earned Earned bt Rated A Earned CA A Earned
Purple Sage Elementary ELA/Reading Mathematics Science Ridgeview Middle Round Rock High School Postsecondary Readiness Comparative Closing the Gaps Round Rock Opportunity Center DAER RRISD Early College High School Science Social Studies Spicewood Elementary ELA/Reading Mathematics Comparative Academic Growth Postsecondary Readiness Comparative Closing the Gaps Stony Point High School Postsecondary Readiness Success High School Teravista Elementary Science	Distinction	A Earned Earned A A Earned Earned bt Rated A Earned
Purple Sage Elementary ELA/Reading Mathematics Science Ridgeview Middle Round Rock High School Postsecondary Readiness Comparative Closing the Gaps Round Rock Opportunity Center DAER RRISD Early College High School Science Social Studies Spicewood Elementary ELA/Reading Mathematics Comparative Academic Growth Postsecondary Readiness Comparative Closing the Gaps Stony Point High School Postsecondary Readiness Success High School Teravista Elementary Science Postsecondary Readiness	Distinction	A Earned Earned A A Earned Earned bt Rated A Earned
Purple Sage Elementary ELA/Reading Mathematics Science Ridgeview Middle Round Rock High School Postsecondary Readiness Comparative Closing the Gaps Round Rock Opportunity Center DAER RRISD Early College High School Science Social Studies Spicewood Elementary ELA/Reading Mathematics Comparative Academic Growth Postsecondary Readiness Comparative Closing the Gaps Stony Point High School Postsecondary Readiness Success High School Teravista Elementary Science Postsecondary Readiness Union Hill Elementary	Distinction	A Earned Earned A A Earned Earned A A Earned B Earned B B Earned B B
Purple Sage Elementary ELA/Reading Mathematics Science Ridgeview Middle Round Rock High School Postsecondary Readiness Comparative Closing the Gaps Round Rock Opportunity Center DAER RRISD Early College High School Science Social Studies Spicewood Elementary ELA/Reading Mathematics Comparative Academic Growth Postsecondary Readiness Comparative Closing the Gaps Stony Point High School Postsecondary Readiness Success High School Teravista Elementary Science Postsecondary Readiness Union Hill Elementary Comparative Academic Growth	Distinction	A Earned Earned A A Earned Earned A A Earned B Earned B Earned
Purple Sage Elementary ELA/Reading Mathematics Science Ridgeview Middle Round Rock High School Postsecondary Readiness Comparative Closing the Gaps Round Rock Opportunity Center DAER RRISD Early College High School Science Social Studies Spicewood Elementary ELA/Reading Mathematics Comparative Academic Growth Postsecondary Readiness Comparative Closing the Gaps Stony Point High School Postsecondary Readiness Success High School Teravista Elementary Science Postsecondary Readiness Union Hill Elementary	Distinction	A Earned Earned A A Earned Earned A A Earned B Earned B Earned
Purple Sage Elementary ELA/Reading Mathematics Science Ridgeview Middle Round Rock High School Postsecondary Readiness Comparative Closing the Gaps Round Rock Opportunity Center DAER RRISD Early College High School Science Social Studies Spicewood Elementary ELA/Reading Mathematics Comparative Academic Growth Postsecondary Readiness Comparative Closing the Gaps Stony Point High School Postsecondary Readiness Success High School Teravista Elementary Science Postsecondary Readiness Union Hill Elementary Comparative Academic Growth Comparative Academic Growth Comparative Closing the Gaps Vic Robertson Elementary Wells Branch Elementary	Distinction	A Earned Earned A A Earned Earned A Earned C A Earned Earned Earned Earned Earned C C C C C C C C C
Purple Sage Elementary ELA/Reading Mathematics Science Ridgeview Middle Round Rock High School Postsecondary Readiness Comparative Closing the Gaps Round Rock Opportunity Center DAEF RRISD Early College High School Science Social Studies Spicewood Elementary ELA/Reading Mathematics Comparative Academic Growth Postsecondary Readiness Comparative Closing the Gaps Stony Point High School Postsecondary Readiness Success High School Teravista Elementary Science Postsecondary Readiness Union Hill Elementary Comparative Academic Growth Comparative Closing the Gaps Vic Robertson Elementary Wells Branch Elementary Westwood High School	Distinction	A Earned Earned A A Earned Earned A A Earned C A Earned Earned Earned Earned Earned C A Earned
Purple Sage Elementary ELA/Reading Mathematics Science Ridgeview Middle Round Rock High School Postsecondary Readiness Comparative Closing the Gaps Round Rock Opportunity Center DAEF RRISD Early College High School Science Social Studies Spicewood Elementary ELA/Reading Mathematics Comparative Academic Growth Postsecondary Readiness Comparative Closing the Gaps Stony Point High School Postsecondary Readiness Success High School Teravista Elementary Science Postsecondary Readiness Union Hill Elementary Comparative Academic Growth Comparative Academic Growth Comparative Academic Growth Comparative Academic Growth Comparative Closing the Gaps Vic Robertson Elementary Wells Branch Elementary Westwood High School ELA/Reading	Distinction	A Earned Earned A A Earned Earned A A Earned Earned A Earned C A Earned
Purple Sage Elementary ELA/Reading Mathematics Science Ridgeview Middle Round Rock High School Postsecondary Readiness Comparative Closing the Gaps Round Rock Opportunity Center DAEF RRISD Early College High School Science Social Studies Spicewood Elementary ELA/Reading Mathematics Comparative Academic Growth Postsecondary Readiness Comparative Closing the Gaps Stony Point High School Postsecondary Readiness Success High School Teravista Elementary Science Postsecondary Readiness Union Hill Elementary Comparative Academic Growth Comparative Academic Growth Comparative Academic Growth Comparative Academic Growth Comparative Closing the Gaps Vic Robertson Elementary Westwood High School ELA/Reading Mathematics	Distinction	A Earned Earned A A Earned Earned A A Earned Earned A Earned
Purple Sage Elementary ELA/Reading Mathematics Science Ridgeview Middle Round Rock High School Postsecondary Readiness Comparative Closing the Gaps Round Rock Opportunity Center DAEF RRISD Early College High School Science Social Studies Spicewood Elementary ELA/Reading Mathematics Comparative Academic Growth Postsecondary Readiness Comparative Closing the Gaps Stony Point High School Postsecondary Readiness Success High School Teravista Elementary Science Postsecondary Readiness Union Hill Elementary Comparative Academic Growth Comparative Academic Growth Comparative Academic Growth Comparative Academic Growth Comparative Closing the Gaps Vic Robertson Elementary Wells Branch Elementary Westwood High School ELA/Reading	Distinction	A Earned Earned A A Earned Earned A A Earned
Purple Sage Elementary ELA/Reading Mathematics Science Ridgeview Middle Round Rock High School Postsecondary Readiness Comparative Closing the Gaps Round Rock Opportunity Center DAER RRISD Early College High School Science Social Studies Spicewood Elementary ELA/Reading Mathematics Comparative Academic Growth Postsecondary Readiness Comparative Closing the Gaps Stony Point High School Postsecondary Readiness Success High School Teravista Elementary Science Postsecondary Readiness Union Hill Elementary Comparative Academic Growth Comparative Academic Growth Comparative Closing the Gaps Vic Robertson Elementary Westwood High School ELA/Reading Mathematics Science	Distinction	A Earned Earned A A Earned Earned A A Earned
Purple Sage Elementary ELA/Reading Mathematics Science Ridgeview Middle Round Rock High School Postsecondary Readiness Comparative Closing the Gaps Round Rock Opportunity Center DAER RRISD Early College High School Science Social Studies Spicewood Elementary ELA/Reading Mathematics Comparative Academic Growth Postsecondary Readiness Comparative Closing the Gaps Stony Point High School Postsecondary Readiness Success High School Teravista Elementary Science Postsecondary Readiness Union Hill Elementary Comparative Closing the Gaps Vic Robertson Elementary Wels Branch Elementary Westwood High School ELA/Reading Mathematics Science Social Studies Postsecondary Readiness Williamson County Core-JJAEP	Distinction	A Earned Earned A A Earned Earned A A Earned
Purple Sage Elementary ELA/Reading Mathematics Science Ridgeview Middle Round Rock High School Postsecondary Readiness Comparative Closing the Gaps Round Rock Opportunity Center DAER RRISD Early College High School Science Social Studies Spicewood Elementary ELA/Reading Mathematics Comparative Academic Growth Postsecondary Readiness Comparative Closing the Gaps Stony Point High School Postsecondary Readiness Success High School Teravista Elementary Science Postsecondary Readiness Union Hill Elementary Comparative Closing the Gaps Vic Robertson Elementary Wells Branch Elementary Wells Branch Elementary Westwood High School ELA/Reading Mathematics Science Social Studies Postsecondary Readiness Williamson County Core-JJAEP Williamson County Juvenile Detention	Distinction	A Earned
Purple Sage Elementary ELA/Reading Mathematics Science Ridgeview Middle Round Rock High School Postsecondary Readiness Comparative Closing the Gaps Round Rock Opportunity Center DAER RRISD Early College High School Science Social Studies Spicewood Elementary ELA/Reading Mathematics Comparative Academic Growth Postsecondary Readiness Comparative Closing the Gaps Stony Point High School Postsecondary Readiness Success High School Teravista Elementary Science Postsecondary Readiness Union Hill Elementary Comparative Closing the Gaps Vic Robertson Elementary Wels Branch Elementary Westwood High School ELA/Reading Mathematics Science Social Studies Postsecondary Readiness Williamson County Core-JJAEP	Distinction	A Earned



San Marcos

www.smcisd.net

District Overall Rating C		
Total Students	8,16	37
Total Staff (Teachers/Admin)	1,2	16
Students per Teacher	14	.6
Attendance Rate	94.3	%
Dropout Rate (Grades 9-12)	1.5	%
% Tested - SAT/ACT	59.3	%
Average SAT Score	100	9
Average ACT Score	19	.4
STAAR Test Participation (All Grades)	99.0	%
STAAR All Subjects (All Grades)	70.0	%
4-Year Graduation Rate without Exclusions	84.7	%
Accountability Ratings		
	Ratin	g
Bonham Pre-K School		В
Bowie Elementary		С
Crockett Elementary		В
ELA/Reading Distinctio	n Earn	ed
Mathematics Distinctio	n Earn	ed
Postsecondary Readiness Distinctio	n Earn	ed
Dezavala Elementary		С
Goodnight Middle		D
D		

Hernandez Elementary	С
ELA/Reading	Distinction Earned
Mendez Elementary	C
Miller Middle	D
Postsecondary Readiness	Distinction Earned
San Marcos High School	С
Travis Elementary	F

Seguin ISD www.seguin.k12.tx.us

District Overall Rating C	
Total Students	7,446
Total Staff (Teachers/Admin)	986
Students per Teacher	16.0
Attendance Rate	93.3%
Dropout Rate (Grades 9-12)	0.7%
% Tested - SAT/ACT	43.1%
Average SAT Score	994
Average ACT Score	19.4
STAAR Test Participation (All Grades)	99.0%
STAAR All Subjects (All Grades)	67.0%
4-Year Graduation Rate without Exclusions	94.3%

Accountability Rating	S
Campus	Rating
Ball Early Childhood Center	В
Briesemeister Middle	F
Jefferson Ave Elementary	С
Jim Barnes Middle	F
Juvenile Detention Center	Not Rated
Koennecke Elementary	В
Mathematics	Distinction Earned
Lizzie M Burges Alternative School	Not Rated
McQueeney Elementary	В
D	
Postsecondary Readiness	Distinction Earned
Mercer & Blumberg Lrn Ctr	Distinction Earned C
,	
Mercer & Blumberg Lrn Ctr	C
Mercer & Blumberg Lrn Ctr Oralia R Rodriguez Elementary	C D
Mercer & Blumberg Lrn Ctr Oralia R Rodriguez Elementary Patlan Elementary	C D D
Mercer & Blumberg Lrn Ctr Oralia R Rodriguez Elementary Patlan Elementary Seguin High School	C D D C

Smithville ISD www.smithvilleisd.org

District Overall Rating B	
Total Students	1,781
Total Staff (Teachers/Admin)	258
Students per Teacher	12.6
Attendance Rate	95.9%
Dropout Rate (Grades 9-12)	0.2%
% Tested - SAT/ACT	62.1%
Average SAT Score	1001
Average ACT Score	19.2
STAAR Test Participation (All Grades)	100%
STAAR All Subjects (All Grades)	73.0%
4-Year Graduation Rate without Exclusion	ns 92.4%

Accountability Ratings	
Campus	Rating
Brown Pri	Ď
Smithville Elementary	D
Smithville High School	В
Smithville Junior High	С
ELA/Reading	Distinction Earned

Wimberley ISD www.wimberley.txed.net

District Overall Rating A

Total Students	2,437
Total Staff (Teachers/Admin)	327.9
Students per Teacher	14.6
Attendance Rate	96.1%
Dropout Rate (Grades 9-12)	0.4%
% Tested - SAT/ACT	82.9%
Average SAT Score	1119
Average ACT Score	222.7
STAAR Test Participation (All Grades)	99.0%
STAAR All Subjects (All Grades)	85.0%
4 Year Craduation Data without Evaluations	OP 10/

4- Teal Graduation hate without Exclusions 90.176		
Accountability R	atings	
Campus	Rating	
Danforth Junior High	В	
Science	Distinction Earned	
Jacob's Well Elementary	B	
Scudder Pri	В	
Wimberley High School	В	
Science	Distinction Earned	
Social Studies	Distinction Earned	
Postsecondary Readiness	Distinction Earned	



Overview of the 2019 State Accountability System

Who Is Rated?

Beginning the first year they report fall enrollment, school districts and charter schools are rated based on the aggregate results of students in their campuses. Districts without any students enrolled in the grades for which STAAR assessments are administered (3-12) are assigned the rating label of Not Rated. State-administered school districts, including Texas School for the Blind and Visually Impaired, Texas School for the Deaf, Texas Juvenile Justice Department, and Windham School District are not assigned a state accountability rating.

Campuses

Beginning the first year they report fall enrollment, campuses and openenrollment charter schools, including alternative education campuses (AECs), are rated based on the performance of their students. For the purposes of assigning accountability ratings, campuses that do not serve any grade level for which the STAAR assessments are administered are paired with campuses in their district that serve students who take STAAR. Please see "Chapter 7 - Other Accountability System Processes" for information on pairing.

2018-19 Rating Labels

Districts and campuses receive an overall rating, as well as a rating for each domain. The 2019 rating labels for districts and campuses are as follows.

- A Exemplary performance
- B Recognized performance
- C Acceptable performance
- D In need of improvement
- F Unacceptable performance
- A. B. C. or D: Assigned for overall performance and for performance in each domain to districts and campuses (including those evaluated under alternative education accountability [AEA]) that meet the performance target for the letter grade
- F: Assigned for overall performance and for performance in each domain to districts and campuses (including AEAs) that do not meet the performance target to earn at least a D
- Not Rated: Assigned to districts and campuses that—under certain, specific circumstances—do not receive a rating

The A-F ratings are based on three factors, or "domains," according to the TEA. "Student achievement" and "school progress" combine for 70 percent of the rating, while "closing the gaps" makes up 30 percent.

Student achievement

For elementary and middle schools, 100 percent of the student achievement section is determined from STAAR testing, the annual State of Texas Assessments of Academic Readiness tests. For high schools and overall district ratings, the student achievement section is determined from three areas: STAAR testing (40 percent); College, Career, and Military Readiness (40 percent); and Graduation Rate (20 percent).



School progress

This section is divided into two evaluations - academic growth and relative performance. Academic growth measures how students improve from year to year, while relative performance measures a school's or district's academic performance relative to other districts with similar economically disadvantaged percentages.

Closing the gaps (30%)

This section factors in academic achievement and graduation rates but also factors in "differentials among racial/ethnic groups, socioeconomic backgrounds and other factors," evaluating the performance of economically disadvantaged students, students receiving special education services, English learners and other student groups, according to the TEA method-

Single-Campus Districts
A school district or charter school comprised of only one campus that shares the same 2019 performance data with its only campus must meet the performance targets required for the campus in order to demonstrate acceptable performance. For these single-campus school districts and charter schools, the 2019 performance targets applied to the campus are also applied to the district, ensuring that both the district and campus receive identical ratings. School districts or charter schools that meet the definition above are considered single-campus districts or charter schools in any criteria outlined in this manual.

In a few specific circumstances, a district or campus does not receive a rating. When this occurs, a district or campus is given one of the following labels. Not Rated indicates that a district or campus does not receive a rating for one or more of the following reasons:

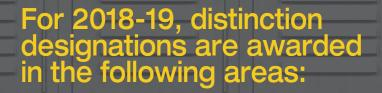
- The district or campus has no data in the accountability subset.
- The district or campus has insufficient data to assign a rating.
- The district operates only residential facilities.
- The campus is a Juvenile Justice Alternative Education Program (JJAEP).
- The campus is a Disciplinary Alternative Education Program (DAEP).
- The campus is a residential facility.
- The commissioner otherwise determines that the district or campus will not be rated.

Not Rated: Data Integrity Issues indicates data accuracy or integrity have compromised performance results, making it impossible to assign a rating. The assignment of a Not Rated: Data Integrity Issues label may be permanent or temporary pending investigation.

Not Rated: Annexation indicates that the campus is in its first school year after annexation by another district and, therefore, is not rated, as allowed by the annexation agreement with the agency.

Distinction Designations

Recognition of outstanding achievements in specific areas



Districts and campuses that receive an accountability rating of A, B, C, or D are eligible to earn distinction designations. Distinction designations are awarded for achievement in several areas and are based on performance relative to a group of campuses of similar type, size, grade span, and student demographics.

For 2019, distinction designations are awarded in the following areas:

Academic Achievement in Reading/English Language Arts (campus only)
An Academic Achievement Distinction Designation (AADD) is awarded to campuses for outstanding achievement in ELA/reading based on outcomes of several performance indicators.

Campuses assigned an A, B, C, or D rating

Academic Achievement in

Mathematics (campus only)
An Academic Achievement Distinction Designation (AADD) is awarded to campuses for outstanding achievement in mathematics based on outcomes of several performance indicators.

Who is eligible: Campuses assigned an A, B, C, or D rating

Academic Achievement in cience (campus o


An Academic Achievement Distinction Designation (AADD) is awarded to campuses for outstanding achievement in science based on outcomes of several performance indicators.

Campuses assigned an A, B, C, or D rating

Academic Achievement in Social Studies (campus only)

An Academic Achievement Distinction Designation (AADD) is awarded to campuses for outstanding achievement in social studies based on outcomes of several performance indicators.

Campuses assigned an A, B, C, or D rating



Comparative Academic Growth (campus only)

A distinction designation for outstanding academic growth is awarded to campuses whose School Progress, Part A domain scaled score is ranked in the top 25 percent of campuses in its campus comparison group.

Campuses evaluated on School Progress, Part A and assigned an A. B. C. or D rating

Top 25 Percent:

Comparative Closing the Gaps (campus only)

A distinction designation for outstanding performance in closing student achievement gaps is awarded to campuses whose Closing the Gaps domain scaled score is ranked in the top 25 percent of campuses in its campus comparison group.

Campuses evaluated on Closing the Gaps domain and assigned an A. B. C. or D rating

Postsecondary:

Readiness (campus and district)

Both districts and campuses that receive an A, B, C, or D rating are eligible for a distinction designation for outstanding academic performance in attainment of postsecondary readiness. To earn a distinction for postsecondary readiness, an elementary or middle school must be in the top quartile for at least one of the indicators for which they have data, high schools and K-12 campuses must have at least 33 percent of their indicators in the top quartile of their campus comparison groups, and districts must have at least 55 percent of all their campuses' postsecondary indicators in the top quartile.

Multi-campus districts and campuses assigned an A, B, C, or D rating.

For single-campus districts and charter schools that share the same 2019 performance data as its only campus, the campus is eligible to earn a postseconday readiness distinction designation, but the district or charter school is not eligible to earn the district postsecondary readiness distinction

Postsecondary Readiness Indicators for Campuses:

- Percentage of STAAR Results at Meets Grade Level or Above Standard (All Subjects)
- Percentage of Grade 3-8 Results at Meets Grade Level or Above in both Reading and Mathematics
- Four-Year Longitudinal Graduation Rate
- Four-Year Longitudinal Graduation Plan Rate
- TSI Criteria Graduates
- College, Career, and Military Ready Graduates
- SAT/ACT Participation
- AP/IB Examination Participation: Any Subject
- CTE Coherent Sequence Graduates

