### 2019-2020 SCHOOL BROCHURE

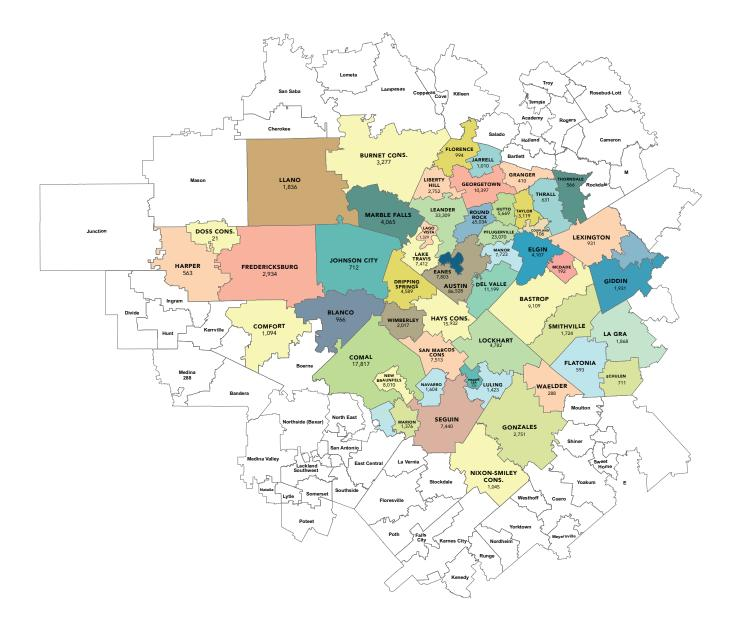
### PUBLIC SCHOOLS, PRIVATE SCHOOLS AND HIGHER EDUCATION





of title insurance business. Austin Title makes no express or implied warranty with respect to the information contained herein and accepts no liability for the consequences of any actions taken on the basis of said information.

### Region 13 School District Boundaries



**Fexas Education Agency** 

# **Overview of the 2019 State Accountability System**

**Student Achievement** 

### All Students STAAR

- Combined over all subject areas evaluated (reading, mathematics, writing, science, and social studies)
- Credit awarded for Approaches Grade Level or above, Meets Grade Level or above, and Masters Grade Level or
  - STAAR\* (with and without accommodations) in grades 3-8 (including Spanish versions where applicable)
    - STAAR Alternate 2 at Level II Satisfactory and Level III Accomplished standards. EOC assessments (with and without accommodations); and Đ Ð

# **College, Career, and Military Readiness**

- Percentage of annual graduates that accomplish any one of the following:
- Meet TSI criteria in ELA/reading and mathematics on assessments or college prep courses
  - Meet AP/IB criteria
- Earn dual-course credits
- Enlist in the U.S. Armed Forces
- Earn an approved industry-based certification
- Earn an associate's degree while in high school
- Graduate with completed IEP and workforce readiness
- Earn a Level I or Level II certificate
- Complete an OnRamps dual-enrollment course
- Graduate under an advanced degree plan and be identified as a current special education student
- Complete CTE coherent sequence coursework and earn credit aligned with approved industry-based certifications (one-half point credit)

# **Graduation Rate**

Four-year, five-year, or six-year graduation rate (or annual dropout rate if no graduation rate)

# **Domain Score**

on the STAAR component. For districts and high schools, the three components are weighted For elementary and middle schools, the Student Achievement domain score is based solely 40%-40%-20%, respectively.

School Progress All Students

Part A: Academic

Credit awarded

Growth

who improve performance

for students

**All Students and Disaggregated Closing the Gaps** 

Student performance disaggregated by Student Groups the following:

- All students
- Race/ethnicity
- Economically disadvantaged status
  - **Current special education** 
    - Former special education

measured by STAAR

year over year as

progress measures

and performance

levels on STAAR

- **Current and monitored English** 
  - Continuously enrolled learners
- Non-continuously enrolled

# Components

Academic Achievement

Part B: Relative

mathematics.

reading and

Performance

Credit awarded

based on

- Federal Graduation or Growth Status
- School Quality or Student Success **English Language Proficiency** •

performance relative to similar districts or

## **Domain Score**

campuses.

performance of student groups against Credit is awarded based on weighted annual targets.

> The School Progress domain score is the

**Domain Score** 

The Closing the Gaps domain score weighted according to district or is based on the four components campus type.

> or Part B: Relative Academic Growth

Performance.

better of Part A:

30% of overall rating

Better of either **Student Achievement** or **School Progress** domain = **70%** of overall rating

designations are awarded to campuses and districts in Postsecondary Readiness. Districts and campuses must be rated *A*, *B*, *C*, or *D* overall to be eligible for distinctions. Distinction designations are awarded to campuses in ELA/reading, mathematics, science, social studies, Academic Growth, and Closing the Gaps. Distinction

\*5TAAR results from EL students in their first year in U.S. schools are excluded from accountability calculations. STAAR results from EL students in their second year in U.S. schools are included via the EL performance measure. STAAR Alternate 2 results are included without regard to number of years in U.S. schools. For more information, see the 2019 Accountability Manual.

### Highlights of the 2019 Accountability System Ratings

In 2018, the state academic accountability system underwent an overhaul under House Bill (HB) 22 (85th Texas Legislature, Regular Session, 2017). HB 22 established three domains of indicators to evaluate the academic performance of districts, open-enrollment charter schools, and campuses: Student Achievement, School Progress, and Closing the Gaps. HB 22 requires the commissioner to assign districts and campuses a rating of *A*, *B*, *C*, *D*, or *F* for overall performance, as well as for performance in each domain.

### Overview of the 2019 Accountability System

The overall design of the accountability system evaluates performance according to three domains:

**Student Achievement** evaluates performance across all subjects for all students, on both general and alternate assessments, College, Career, and Military Readiness (CCMR) indicators, and graduation rates.

**School Progress** measures district and campus outcomes in two areas: the number of students that grew at least one year academically (or are on track) as measured by STAAR results and the achievement of all students relative to districts or campuses with similar economically disadvantaged percentages.

**Closing the Gaps** uses disaggregated data to demonstrate differentials among racial/ethnic groups, socioeconomic backgrounds and other factors. The indicators included in this domain, as well as the domain's construction, align the state accountability system with the federal Every Student Succeeds Act (ESSA).

### The State of Texas

More than five million students were enrolled in Texas public schools in the 2018–19 school year, and they took nearly nine million STAAR assessments in reading, mathematics, writing, science, and social studies. Of all assessments taken, 78 percent met the Approaches Grade Level standard or above, 50 percent met the Meets Grade Level standard or above, and 24 percent met the Masters Grade Level standard. Of the 335,500 2018 annual graduates evaluated in accountability, 65 percent met the criteria for one or more College, Career, and Military Readiness indicators. Statewide, the 2018 4-year graduation rate for all students was 90.0 percent.

### Districts (including Open-Enrollment Charter Schools)

Of the 1,201 districts in Texas, 301 (25.1%) earned an *A* overall rating, 677 (56.4%) earned a *B* overall rating, 154 (12.8%) earned a *C* overall rating, 43 (3.6%) earned a *D* overall rating, and 14 (1.2%) earned an *F* overall rating.

District Accountability Rating	Count	Percentage
Α	301	25.1%
В	677	56.4%
С	154	12.8%
D	43	3.6%
F	14	1.2%
Not Rated	12	1.0%
Totals	1,201	100%

Texas Education Agency | Governance & Accountability | Performance Reporting

### Highlights of the 2019 Accountability System Ratings

Campuses (including Open-Enrollment Charter Schools)

Of the 8,838 campuses in Texas, 1,750 (19.8%) earned an *A* overall rating, 3,276 (37.1%) campuses earned a *B* overall rating, 2,171 (24.6%) earned a *C* overall rating, 703 (8.0%) earned a *D* overall rating and 402 (4.5%) earned an *F* overall rating. The remaining 536 (6.1%) campuses were labeled *Not Rated*.

Campus Accountability Rating	Count	Percentage
Α	1,750	19.8%
В	3,276	37.1%
С	2,171	24.6%
D	703	8.0%
F	402	4.5%
Not Rated	536	6.1%
Totals	8,838	100%

### **Open-Enrollment Charters**

Of the 179 open-enrollment charter schools in Texas, 44 (24.6%) earned an *A* overall rating, 55 (30.7%) earned a *B* overall rating, 40 (22.3%) earned a *C* overall rating, 22 (12.3%) earned a *D* overall rating, and eight (4.5%) earned an *F* overall rating. 10 (5.6%) open-enrollment charter schools were labeled *Not Rated*.

Of the 747 open-enrollment charter campuses in Texas, 166 (22.2%) earned an *A* overall rating, 225 (30.1%) earned a *B* overall rating, 157 (21.0%) earned a *C* overall rating, 76 (10.2%) earned a *D* overall rating, and 39 (5.2%) earned an *F* overall rating. The remaining 84 (11.2%) charter schools were labeled *Not Rated*.

### Alternative Education Campuses (AECs)

Of the 379 AECs evaluated under the alternative education accountability (AEA) provisions, 72 (19.0%) earned an *A* overall rating, 71 (18.7%) earned a *B* overall rating, 49 (12.9%) earned a *C* overall rating, 56 (14.8%) earned a *D* overall rating, and 15 (4.0%) earned an *F* overall rating. The remaining 116 (30.6%) alternative education campuses (AECs) were labeled *Not Rated*, seven of which are AECs of choice, 18 are dropout recovery schools, and 91 are residential treatment facilities (RTFs).

Of the 379 AECs, 155(40.9%) are charter schools. Of these, 41 (26.5%) earned an *A* overall rating, 17 (11.0%) earned a *B* overall rating, 19 (12.3%) earned a *C* overall rating, 26 (16.8%) earned a *D* overall rating and four (2.6%) earned an *F* overall rating. The remaining 48 (31.0%) charter AECs were labeled *Not Rated* as they are RTFs.

### Districts and Campuses Labeled Not Rated

Of the 1,201 districts and open-enrollment charter schools evaluated, twelve (1.0%) were labeled *Not Rated*. Of those, 10 (66.6%) were RTFs, and two were not rated for other reasons.

Of the 8,838 campuses evaluated, 536 (6.1%) campuses were labeled *Not Rated*. Of those campuses, 418 (77.9%) were juvenile justice alternative education programs, disciplinary alternative education programs, or RTFs; 108 (20.1%) could not be rated because they did not have enough assessment results to meet minimum-size requirements; and ten (1.8%) were not rated for other reasons.

Texas Education Agency | Governance & Accountability | Performance Reporting

### **Highlights of the 2019 Accountability System Ratings**

### **Distinction Designations**

Only campuses and districts that receive an A, B, C, or D overall rating are eligible for distinction designations. AECs are not eligible for distinction designations.

Of the 8,838 campuses in Texas, 7,900 (89.4%) were evaluated for at least one distinction designation. Of those campuses, 2,504 (31.7%) earned a distinction for postsecondary readiness, 2,144 (27.1%) earned a distinction for comparative closing the gaps, 2,090 (26.4%) earned a distinction for comparative academic growth, 2,147 (27.1%) for achievement in English language arts/reading, 2,054 (26.0%) for achievement in science, 1,948 (24.6%) for achievement in mathematics, and 987 (12.4%) earned a distinction for achievement in social studies.

Altogether, 4,618 (52.3%) campuses earned one or more distinctions, while 424 (4.8%) campuses earned every distinction for which they were eligible. Of the 1,201 districts evaluated, 71 (5.9%) districts earned the distinction for postsecondary readiness.

### **OVERVIEW OF THE 2019 STATE ACCOUNTABILITY SYSTEM**

### STUDENT ACHIEVEMENT



- All Students STAAR
- Combined over all subject areas evaluated (reading, mathematics, writing, science, and social studies)
- Credit awarded for Approaches Grade Level or above, Meets Grade Level or above, and Masters Grade Level on
- STAAR\* (with and without accommodations) in grades 3–8 (including Spanish versions where applicable); EOC assessments (with and without accommodations); and
- ••STAAR Alternate 2 at Level II Satisfactory and Level III Accomplished standards.

### **College, Career, and Military Readiness**

- following: Meet TSI criteria in ELA/ reading and mathematics on assessments or college prep courses
- Meet AP/IB criteria
- degree plan and be identified • Earn dual-course credits

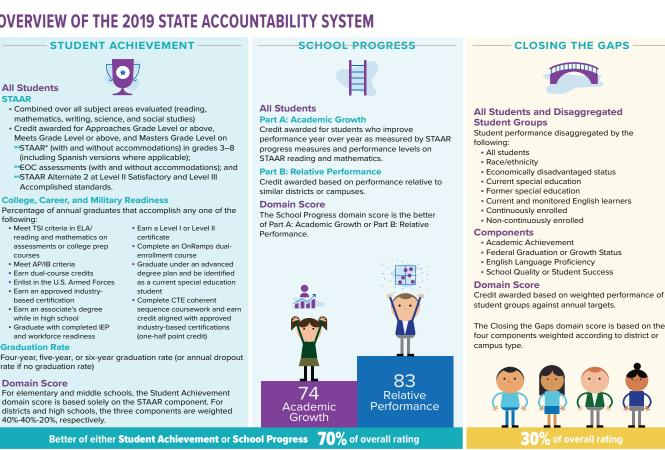
certificate

- . Enlist in the U.S. Armed Forces · Earn an approved industrystudent based certification
- · Earn an associate's degree while in high school
- Graduate with completed IEP and workforce readiness **Graduation Rate**

Four-year, five-year, or six-year graduation rate (or annual dropout rate if no graduation rate)

### **Domain Score**

For elementary and middle schools, the Student Achievement domain score is based solely on the STAAR component. For districts and high schools, the three components are weighted 40%-40%-20%, respectively




Distinction designations are awarded to campuses in ELA/reading, mathematics, science, social studies, Academic Growth, and Closing the Gaps. Distinction designations are awarded to campuses and districts in Postsecondary Readiness. Campuses must be rated Met Standard overall to be eligible for distinction designations. Districts rated F overall and alternative education accountability campuses are not eligible for distinction designations.

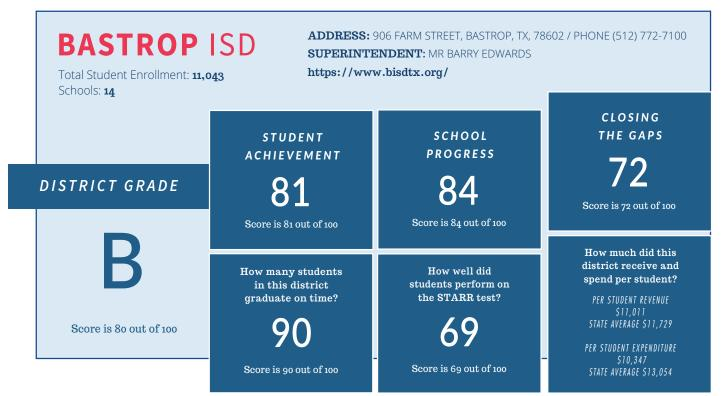
\*STAAR results from EL students in their first year in U.S. schools are excluded from accountability calculations. STAAR results from EL students in their second year in U.S. schools are included via the EL performance measure. STAAR Attennate 2 results are included without regard to number of years in U.S. schools. For more information, see the 2019 Accountability Manual.

<b>AUSTIN ISC</b> Total Student Enrollment: <b>79,78</b> Schools: <b>130</b>	SUPERINTE	1111 W 6TH ST. AUSTIN, TX, 78703 / ENDENT: DR PAUL J CRUZ austinisd.org	PHONE (512) 414-1700
	STUDENT ACHIEVEMENT	SCHOOL PROGRESS	CLOSING THE GAPS
DISTRICT GRADE	88	89	Score is 88 out of 100
	Score is 88 out of 100	Score is 89 out of 100	How much did this
B	How many students in this district graduate on time?	How well did students perform on the STARR test?	district receive and spend per student? PER STUDENT REVENUE \$12,216
Score is 89 out of 100	85	84	STATE AVERÅGE \$11,729 PER STUDENT EXPENDITURE
	Score is 85 out of 100	Score is 84 out of 100	\$13,757 STATE AVERAGE \$13,054

2019 A-F Accountability Listing														
AUSTIN ISD (227901)														
AUSTINISD (22/301) School Progress														
	School	Grades			Ove	rall	Student A	chievement	Academic			Performance	Closing	the Gaps
District / Campus Name	Туре	Served	Ed	Eco Dis	Rating	Score	Rating	Score	Rating	Score	Rating	Score	Rating	Score
AUSTIN ISD			No	53.5%	в	89	в	88	С	76	A	91	В	88
ALLISON	Elementary	EE - 05	No	92.4%	С	78	С	71	С	74	С	79	С	74
ANDREWS	Elementary	EE - 05	No	88.7%	F	56	F	56	D	60	F	57	F	45
AUSTIN ISD CHILD DEVELOPMENT CENTER	Elementary	PK - PK	No	99.3%	В	89	N/R		N/R		N/R		N/R	
BALDWIN	Elementary	EE - 05	No	13.3%	В	87	A	91	с	79	D	69	с	79
BARANOFF	Elementary	KG - 05	No	13.3%	A	93	A	92	В	82	С	75	A	94
BARRINGTON	Elementary	PK - 05	No	95.6%	F	55	F	54	F	56	F	56	F	51
BARTON HILLS	Elementary	KG - 06	No	8.3%	В	86	A	92	D	60	D	69	С	71
BECKER	Elementary	PK - 05	No	26.1%	В	89	A	90	В	85	С	75	В	85
BLACKSHEAR	Elementary	PK - 05	No	65.1%	С	77	С	75	С	74	С	79	С	72
BLANTON	Elementary	PK - 05	No	61.5%	С	79	С	79	D	67	В	83	С	71
BLAZIER	Elementary	KG - 05	No	70.8%	A	93	В	89	A	91	A	90	A	98
BOONE	Elementary	EE - 05	No	43.7%	В	88	В	88	В	83	В	83	В	88
BRENTWOOD	Elementary	PK - 05	No	19.6%	A	90	A	92	В	88	В	81	В	85
BROOKE	Elementary	EE - 05	No	93.7%	В	81	<u> </u>	76	C C	70	В	85	C C	72
BROWN	Elementary	EE - 05	No	97.1%	C	72	D	64 93	C F	72	C C	72	C C	71
BRYKER WOODS	Elementary	KG - 06	No	11.1%	В	86	A			59		79		71
CAMPBELL	Elementary	EE - 05	No	87.2%	C C	76 70	<u>с</u>	71	C D	74 67	C C	78	C D	72
CASEY CASIS	Elementary	EE - 05 EE - 05	No No	67.2% 4.6%	A	96	C	71 94	A	91	c c	72	A	64 100
CLAYTON	Elementary Elementary	EE - 05 EE - 05	No	2.3%	A	96	A	94	B	86	В	80	A	94
COOK	Elementary	EE - 05	No	91.2%	B	94 81	C	76	D	62	B	85	C	73
COWAN	Elementary	EE - 05	No	31.3%	В	87	A	90	C	77	B	80	C C	79
CUNNINGHAM	Elementary	EE - 05	No	65.9%	c	70	c	72	D	62	c	72	D	66
DAEP	Elementary	03 - 05	No	100.0%	N/R	- 10	N/R	12	N/R	02	N/R	12	N/R	00
DAVIS	Elementary	EE - 05	No	24.1%	C	79	В	82	C	72	D	62	C	71
DAWSON	Elementary	EE - 05	No	74.6%	В	80	c	75	c	77	В	81	C	76
DELL CHILDREN'S MEDICAL CENTER	Elementary	04 - 04	No	0.0%	N/R		N/R		N/R		N/R		N/R	
DOBIE PK CENTER	Elementary	EE - PK	No	97.7%	A	91	N/R		N/R		N/R		N/R	
DOSS	Elementary	PK - 05	No	17.6%	А	95	А	93	A	90	В	85	A	100
GALINDO	Elementary	EE - 05	No	88.6%	С	75	С	72	F	55	В	80	D	64
GOVALLE	Elementary	EE - 05	No	90.8%	С	73	F	59	С	72	D	65	С	74
GRAHAM	Elementary	KG - 05	No	81.5%	A	91	А	92	A	90	A	93	В	85
GUERRERO THOMPSON	Elementary	EE - 05	No	97.1%	В	88	С	79	В	88	В	89	В	84
GULLETT	Elementary	EE - 05	No	8.1%	В	89	A	93	С	77	с	75	В	81
HARRIS	Elementary	EE - 05	No	96.4%	С	71	F	57	С	72	D	60	С	70
HART	Elementary	KG - 05	No	95.3%	В	85	С	77	С	77	В	86	В	84
HIGHLAND PARK	Elementary	KG - 05	No	6.9%	В	89	A	92	c	79	С	70	В	82
HILL	Elementary	EE - 05	No	9.7%	A	95	A	93	В	88	С	79	A	98
HOUSTON	Elementary	EE - 05	No	94.1%	С	74	F	58	С	75	D	63	С	73
JORDAN	Elementary	EE - 05	No	94.8%	С	77	С	71	с	79	с	79	с	73
JOSLIN	Elementary	EE - 05	No	62.9%	C	71	C	72	c	70	с	70	D	69
KIKER	Elementary	EE - 05	No	3.8%	A	97	A	95	В	88	В	83	A	100
KOCUREK	Elementary	EE - 05	No	66.3%	c	79	<u> </u>	74	C	79	c	77	В	80
LANGFORD	Elementary	EE - 05	No	93.9%	C	74	D	60	c	75	D	67	C	72
LEE LINDER	Elementary Elementary	KG - 06 01 - 05	No No	17.8% 89.0%	B C	89 79	A C	92 72	B C	83	B	81 80	B C	81 75
LINDER MAINSPRING SCHOOLS	Elementary	01 - 05 PK - PK	No No	89.0%	B	79 89	N/R	12	N/R	/4	N/R	80	N/R	/5
MAINSPRING SCHOOLS MAPLEWOOD	Elementary	PK - PK PK - 06	No	33.9%	B	89	B	85	D	65	C N/H	75	C N/R	70
MAPLEWOOD	Elementary	PK - 06	No	33.9%	B	81	A	91	D	62	В	84	C C	70
MATHEWS	Elementary	EE - 05	No	30.2% 95.1%	B	86	A	77	C	72	В	84	В	80
	Liementary		No	45.5%	C	84 72	C	73	C C	72	D	63	D	69
MENCHACA	Flomentan													
MENCHACA METZ	Elementary	EE - 05												
MENCHACA METZ MILLS	Elementary Elementary Elementary	EE - 05 EE - 05 EE - 05	No No	45.5% 96.5% 6.9%	B	81 95	D	64 93	B	83 90	C C	72	C A	76

	<i>.</i>		2	2019 A-I	F Acco	untab	ility Listin	q						
					USTIN			5						
	-									Schoo				
	School	Grades			Ove	1		chievement	Academic			Performance		the Gaps
District / Campus Name	Туре	Served	Ed	Eco Dis		1	Rating	Score	Rating	Score	Rating	Score	Rating	Score
OAK HILL	Elementary	EE - 05	No	43.1%	C	79	C F	79	C	75	C F	75	C	78
OAK SPRINGS	Elementary	EE - 05	No	98.8%	В	84		56	В	89		59	C	73
ODOM ODTECA	Elementary	EE - 05	No	88.3%	C C	71 78	D C	67	D F	69	C	74	D	63
ORTEGA	Elementary	EE - 05	No	90.3%	В			76	F C	57	B	85	C	62
OVERTON PADRON	Elementary	EE - 05	No	97.0%	B	80 81	C C	72	D	72 67	B	80 85	C C	79 72
PALM	Elementary Elementary	EE - 05 EE - 05	No No	96.4% 91.2%	C	73	c	70	D	60	C	77	D	65
PATTON	1	EE - 05	No	23.8%	В	84	В	83	C	77	D	63	В	86
PEASE	Elementary	KG - 06	No	18.1%	B	82	B	88	D	62	D	65	D	68
PECAN SPRINGS	Elementary Elementary	EE - 05	No	94.8%	D	69	D	67	F	56	C	75	F	55
PEREZ	Elementary	EE - 05	No	89.2%	В	81	C	70	В	82	c	77	c	78
PICKLE	Elementary	PK - 05	No	96.5%	c	76	c	70	D	67	c	79	c	70
PILLOW	Elementary	EE - 05	No	77.5%	c	79	c	72	В	80	c	79	c	75
PLEASANT HILL	Elementary	PK - 05	No	90.6%	c	76	D	69	C	77	c	75	c	74
REILLY	Elementary	EE - 05	No	62.8%	A	92	B	88	В	89	В	88	A	100
RIDGETOP	Elementary	PK - 05	No	25.5%	В	81	B	83	C	70	D	66	c	75
RODRIGUEZ	Elementary	PK - 05	No	98.0%	C	74	D	69	D	69	C	77	D	67
SANCHEZ	Elementary	PK - 05	No	98.0%	c	74	D	67	D	69	c	74	D	63
SIMS	Elementary	EE - 05	No	97.3%	В	80	D	69	В	83	c	74	c	73
ST ELMO	Elementary	PK - 05	No	86.3%	C	79	C	73	C	74	В	81	C C	75
SUMMITT	Elementary	EE - 05	No	32.1%	В	88	В	83	В	89	C	72	В	87
SUMMITT SUNSET VALLEY	Elementary	EE - 05	No	46.5%	B	88	C	74	В	89	D	67	C	75
TRAVIS HTS	Elementary	EE - 05 EE - 05	No	46.5% 65.9%	B	81	c	74	B	83	B	81	C C	75
UPHAUS EARLY CHILDHOOD CENTER	Elementary	EE - KG	No	91.9%	A	93	N/R		N/R	00	N/R	01	N/R	10
WALNUT CREEK	Elementary	EE - 05	No	95.4%	D	66	F	59	D	65	D	66	D	66
WEBB PRI CENTER	Elementary	KG - 05	No	99.0%	c	75	F	59	c	79	D	66	D	67
WIDEN	Elementary	EE - 05	No	95.7%	В	81	c	71	c	74	c	79	В	84
WILLIAMS	Elementary	EE - 05	No	73.8%	c	72	c	70	D	67	c	72	c	72
WINN	Elementary	EE - 05	No	84.1%	c	74	c	70	C	74	c	75	c	72
WOOLDRIDGE	Elementary	EE - 05	No	94.5%	В	82	D	60	В	85	D	69	c	74
WOOTEN	Elementary	EE - 05	No	95.8%	В	83	C	77	C	72	B	86	c	77
ZAVALA	Elementary	EE - 05	No	96.6%	В	87	c	78	В	83	B	88	В	84
ZILKER	Elementary	EE - 05	No	17.9%	A	92	A	91	A	91	C	76	A	94
BAILEY	Middle School	06 - 08	No	32.9%	В	82	В	85	D	66	c	75	c	74
BEDICHEK	Middle School	06 - 08	No	84.2%	D	64	D	69	F	58	c	79	F	30
BURNET	Middle School	06 - 08	No	92.2%	F	54	F	56	F	57	D	60	F	39
COVINGTON	Middle School	06 - 08	No	60.1%	D	68	c	74	F	59	c	75	F	53
DOBIE	Middle School	06 - 08	No	94.4%	F	59	F	59	F	54	c	70	F	42
FULMORE	Middle School	06 - 08	No	62.2%	В	82	В	81	D	60	В	86	C	72
GARCIA YMLA	Middle School	06 - 08	No	94.6%	C	74	D	65	D	63	C	77	D	67
GORZYCKI	Middle School	06 - 08	No	5.5%	A	91	A	94	В	81	В	80	В	85
KEALING	Middle School	06 - 08	No	33.7%	В	89	A	93	В	81	A	92	В	80
LAMAR	Middle School	06 - 08	No	22.0%	В	87	A	91	C	77	В	80	C	76
MARTIN	Middle School	06 - 08	No	93.7%	F	58	F	57	F	54	D	63	F	45
MENDEZ	1				F		F	50	F		F	1	F	45
MURCHISON	Middle School Middle School	06 - 08 06 - 08	No No	90.6% 22.8%	B	50 83	B	87	P D	51 60	D	53 66	C F	75
	1				B	83	B	87	D	60	C	70	C C	75
O HENRY PAREDES	Middle School Middle School	06 - 08 06 - 08	No No	28.9% 79.0%	D	60	D	64	F	- 69 56	C C	70	F	36
SADLER MEANS YWLA	Middle School	06-08	No	91.9%	F	59	F	59	F	58	D	69	F	42
SADLER MEANS YWLA SMALL	Middle School	06-08	No	27.2%	B	85	B	89	F C	74	C	77	C F	42
WEBB	Middle School	06 - 08	No	95.7%	F	52	F	54	F	56	F	59	F	36
AKINS	High School	06-08	No	95.7% 62.2%	B	87	B	86	F C	73	B	88	B	85
ANDERSON	High School High School	09 - 12	No	62.2% 24.5%	A	92	A	95	B	73 85	В	88	B	85
AUSTIN	High School	09 - 12	No	24.5%	A	92	A	95	B	85	B	88	B	86
BOWIE	High School	09-12	No	25.3%	A	90	A	93	A	92	B	86	B	84
CROCKETT	1	1	No	67.0%	B	86	B	86	B	92 81	B	84	В	80
	High School	09 - 12		91.1%	В	86	B	86	В	81	В	1	C	77
EASTSIDE MEMORIAL AT THE JOHNSTON	High School	09 - 12 11 - 12	No	91.1% 32.4%	A	94	A	92	N/R	69	N/R	83	N/R	- //
GARZA INDEPENDENCE GRADUATION PREP ACADEMY LANIER	High School High School	09 - 12	Yes Yes					1				1	N/R N/R	1
GRADUATION PREP ACADEMY LANIER GRADUATION PREP ACADEMY TRAVIS	High School High School	09 - 12	Yes Yes	70.5% 86.6%	B	85	B	84 80	N/R N/R		N/R N/R		N/R N/R	<u> </u>
INTERNATIONAL						80	B			91	N/R			79
INTERNATIONAL LANIER	High School High School	09 - 10 09 - 12	Yes	95.6%	B	87 83	B	82	A C	91 79	B	85	C C	79
	1 0		No	85.3%	B			83				1	1	1
	High School	09 - 12	No	9.9%	A	97	A	100	B	89	A	98	A	90
	High School	09 - 12	No	79.8%	B	82	C	77	C	73	B	85	C	74
	High School	09 - 12	Yes	57.1%	N/R	0.2	N/R		N/R	00	N/R	67	N/R	- c:
	High School	09 - 12	No	20.6%	A	93	A	93	B	89	B	85	A	94
	High School	08 - 12	Yes	39.1%	N/R	0.0	N/R		N/R	75	N/R		N/R	70
REAGAN	High School	09 - 12	No	88.4%	В	82	B	83	C	75	B	83	C	79
TRAVIS COUNTY DAY SCHOOL	High School	08 - 11	Yes	75.0%	N/R		N/R		N/R		N/R		N/R	
TRAVIS COUNTY J J A E P	High School	08 - 12	No	80.0%	N/R		N/R		N/R		N/R		N/R	
TRAVIS	High School	09 - 12	No	79.4%	В	82	B	81	B	82	B	84	С	77
ALTERNATIVE LEARNING CENTER	Elem/Secondary	06 - 12	No	73.5%	N/R		N/R		N/R		N/R		N/R	<u> </u>
AUSTIN ST HOSPITAL	Elem/Secondary	PK - 12	Yes	26.9%	N/R		N/R	1	N/R		N/R	1	N/R	<u> </u>





2019 A-F Accountability Listing
BASTROPISD

					BAS	I ROP IS	5D							
										Schoo	Progress			
	School	Grades			Ove	rall	Student A	Achievement	Academic	Growth	Relative P	Performance	Closing f	the Gaps
District / Campus Name	Туре	Served	Ed	Eco Dis	Rating	Score	Rating	Score	Rating	Score	Rating	Score	Rating	Score
BASTROP ISD			No	70.5%	В	80	в	81	F	59	В	84	С	72
BLUEBONNET	Elementary	PK - 04	No	77.4%	D	67	D	65	F	58	D	69	D	63
CEDAR CREEK	Elementary	EE - 04	No	86.2%	С	71	D	67	F	57	С	73	D	67
EMILE	Elementary	PK - 04	No	63.9%	D	62	D	67	F	57	D	63	F	50
LOST PINES	Elementary	PK - 04	No	86.8%	F	59	F	59	F	58	D	63	F	54
MINA	Elementary	EE - 04	No	56.8%	В	81	В	83	D	67	В	84	С	75
RED ROCK	Elementary	PK - 04	No	84.7%	F	54	F	56	F	56	F	58	F	46
BASTROP INTERMEDIATE	Middle School	05 - 06	No	68.0%	С	75	С	74	F	59	С	79	D	65
BASTROP	Middle School	07 - 08	No	62.0%	С	77	С	70	С	79	D	69	С	72
CEDAR CREEK INTERMEDIATE	Middle School	05 - 06	No	77.7%	D	64	С	70	F	54	С	77	F	33
CEDAR CREEK	Middle School	07 - 08	No	77.1%	С	72	D	64	С	74	D	69	D	68
BASTROP	High School	09 - 12	No	55.5%	В	80	В	83	D	62	В	81	С	72
CEDAR CREEK	High School	09 - 12	No	67.3%	В	81	В	83	С	72	В	85	С	71
COLORADO RIVER COLLEGIATE ACADEMY	High School	09 - 12	No	60.2%	Α	98	Α	97	A	93	A	96	A	100
GENESIS	High School	09 - 12	Yes	87.5%	С	71	С	75	N/R		N/R		D	62



<b>DEL VALLE</b> Total Student Enrollment: 10,8 Schools: 15	http://www	5301 ROSS RD., DEL VALLE, TX, 786 <b>CNDENT:</b> DR KELLY K CROOK •.dvisd.net/	17 / PHONE (512) 386-3010
DISTRICT GRADE	STUDENT ACHIEVEMENT 71 Score is 71 out of 100	SCHOOL PROGRESS <b>80</b> Score is 80 out of 100	CLOSING THE GAPS 73 Score is 73 out of 100
C Score is 78 out of 100	How many students in this district graduate on time? 75	How well did students perform on the STARR test? 60	How much did this district receive and spend per student? PER STUDENT REVENUE \$13,336 STATE AVERAGE \$11,729 PER STUDENT EXPENDITURE
	Score is 75 out of 100	Score is 60 out of 100	STATE AVERAGE \$13,054

							ility Listin	5							
					DELV	ALLE	SD			0-1			1		
	School Grades Overall Student Achievement Academic Growth Relative Performance														
District / Osman Name			<b>E</b> 4	E.c. Die				1				1		the Gaps	
District / Campus Name	Туре	Served	Ed	Eco Dis		Score	Rating	Score	Rating	Score	Rating	Score	Rating	Score	
DEL VALLE ISD			No	84.4%	С	78	С	71	D	60	В	80	C	73	
BATY	Elementary	EE - 05	No	97.3%	С	72	F	59	С	72	D	66	С	71	
CREEDMOOR	Elementary	EE - 05	No	91.0%	D	64	F	59	D	62	D	65	D	62	
DEL VALLE	Elementary	EE - 05	No	86.3%	D	64	D	60	D	65	D	66	D	60	
HILLCREST	Elementary	EE - 05	No	94.3%	С	72	D	60	С	74	D	69	D	68	
HORNSBY-DUNLAP	Elementary	PK - 05	No	86.5%	С	71	F	56	С	72	F	58	D	68	
JOSEPH GILBERT	Elementary	EE - 05	No	91.5%	D	61	D	60	D	62	D	67	F	48	
NEWTON COLLINS	Elementary	EE - 05	No	94.6%	С	73	F	58	С	74	D	63	С	71	
POPHAM	Elementary	PK - 05	No	84.9%	F	56	F	56	F	57	F	58	F	51	
SMITH	Elementary	PK - 05	No	87.1%	В	80	С	73	С	79	В	81	С	78	
DAILEY	Middle School	06 - 08	No	87.1%	F	59	D	60	F	58	D	69	F	36	
DEL VALLE	Middle School	06 - 08	No	81.1%	С	74	D	67	D	63	С	75	С	70	
JOHN P OJEDA	Middle School	06 - 08	No	87.7%	D	62	D	60	D	60	D	69	F	47	
DEL VALLE	High School	09 - 12	No	74.4%	В	81	В	81	С	72	В	84	С	75	
DEL VALLE OPPORTUNITY CTR	High School	09 - 12	Yes	89.5%	С	75	С	74	С	71	N/R		D	65	
	High School	09 - 10	No	50.0%	N/R		N/R		N/R		N/R		N/R		



### DRIPPING SPRINGS ISD Total Student Enrollment: 6,844 Schools: 7

ADDRESS : P O BOX 479, DRIPPING SPRINGS, TX, 78620 SUPERINTENDENT: DR BRUCE GEARING PHONE (512) 858-3000/ https://www.dsisdtx.us/

			CLOSING
	STUDENT ACHIEVEMENT	SCHOOL PROGRESS	THE GAPS
DISTRICT GRADE	93	80 Score is 80 out of 100	Score is 87 out of 100
	Score is 93 out of 100	Score is 80 out of 100	
Α	How many students in this district graduate on time?	How well did students perform on the STARR test?	How much did this district receive & spend per student?
Score is 91 out of 100	95	91	PER STUDENT REVENUE \$11,947 STATE AVERAGE \$11,729 PER STUDENT EXPENDITURE \$12,039
	Score is 95 out of 100	Score is 91 out of 100	STATE AVERAGE \$13,054

	2019 A-F Accountability Listing													
DRIPPING SPRINGS ISD														
	School Progress													
School Grades Overall Student Achievement Academic Growth Relative Performance Closing the Gaps														
District / Campus Name Type Served Ed Eco Dis Rating Score Rating Score									Rating	Score	Rating	Score	Rating	Score
DRIPPING SPRINGS ISD			No	10.1%	Α	91	Α	93	В	80	С	78	В	87
DRIPPING SPRINGS	Elementary	EE - 05	No	21.3%	В	85	В	88	С	75	D	69	С	78
ROOSTER SPRINGS	Elementary	EE - 05	No	3.3%	В	88	А	90	С	74	F	57	В	83
SYCAMORE SPRINGS	Elementary	EE - 05	No	2.8%	В	86	А	90	С	70	F	58	С	77
WALNUT SPRINGS	Elementary	EE - 05	No	20.5%	В	83	В	82	В	85	F	59	С	78
DRIPPING SPRINGS	Middle School	06 - 08	No	17.2%	В	87	А	91	С	77	С	70	С	79
SYCAMORE SPRINGS	Middle School	06 - 08	No	3.7%	Α	90	А	92	С	77	F	59	В	84
DRIPPING SPRINGS	High School	09 - 12	No	7.0%	Α	91	А	94	С	73	С	77	В	85



EANES ISD Total Student Enrollment: 8,10 Schools: 10	SUPERINTEN	11 CAMP CRAFT RD, AUSTIN, TX, 783 IDENT: DR THOMAS LEONARD eanesisd.net	
	STUDENT ACHIEVEMENT	SCHOOL PROGRESS	closing the gaps <b>96</b>
DISTRICT GRADE	<b>96</b> Score is 96 out of 100	Score is 91 out of 100	Score is 96 out of 100
Δ	How many students in this district graduate on time?	How well did students perform on the STARR test?	How much did this district receive and spend per student?
Score is 96 out of 100	<b>95</b> Score is 95 out of 100	<b>94</b> Score is 94 out of 100	PER STUDENT REVENUE \$12,288 STATE AVERAGE \$11,729 PER STUDENT EXPENDITURE \$14,877 STATE AVERAGE \$13,054

			:	2019 A-I	F Acco	untab	ility Listin	g						
					EAN	IES ISD								
										Schoo	Progress			
	School	Grades			Ove	rall	Student A	chievement	Academic	Growth	Relative P	Performance	Closing	the Gaps
District / Campus Name	Туре	Served	Ed	Eco Dis	Rating	Score	Rating	Score	Rating	Score	Rating	Score	Rating	Score
EANES ISD			No	3.2%	Α	96	Α	96	A	91	В	88	Α	96
BARTON CREEK	Elementary	KG - 05	No	1.6%	A	96	А	94	A	91	В	81	A	100
BRIDGE POINT	Elementary	KG - 05	No	1.7%	A	95	А	93	В	86	С	75	A	100
CEDAR CREEK	Elementary	KG - 05	No	4.6%	A	96	А	94	A	91	В	80	A	100
EANES	Elementary	EE - 05	No	1.4%	A	94	А	92	В	89	D	69	A	100
FOREST TRAIL	Elementary	KG - 05	No	2.5%	A	97	А	96	A	94	В	86	A	100
VALLEY VIEW	Elementary	KG - 05	No	8.3%	В	87	Α	91	С	75	D	62	С	78
HILL COUNTRY	Middle School	06 - 08	No	3.3%	A	96	А	95	В	89	В	83	A	97
WEST RIDGE	Middle School	06 - 08	No	3.6%	A	92	А	94	В	86	В	80	В	88
ADULT TRANSITION SERVICES	High School	12 - 12	No	0.0%	N/R		N/R		N/R		N/R		N/R	
WESTLAKE	High School	09 - 12	No	3.2%	A	96	A	97	В	86	В	84	A	94



ELGIN ISD Total Student Enrollment: 4,4: Schools: 7	SUPERI	ADDRESS: P.O. BOX 351, ELGIN, TX, 78621 / PHONE (512) 281-3454 SUPERINTENDENT: JODI DURON https://www.elginisd.net									
DISTRICT GRADE	student achievement <b>79</b>	school progress <b>87</b>	CLOSING THE GAPS 71 Score is 71 out of 100								
B Score is 82 out of 100	Score is 79 out of 100 How many students in this district graduate on time? O 5	Score is 87 out of 100 How well did students perform on the STARR test?	How much did this district receive and spend per student? PER STUDENT REVENUE \$13,011 STATE AVERAGE \$11,729								
	Score is 95 out of 100	Score is 59 out of 100	PER STUDENT EXPENDITURE \$12,821 STATE AVERAGE \$13,054								

			. :	2019 A-F	F Acco	untab	ility Listin	g						
					ELC	GIN ISD								
										Schoo	Progress			
	School	Grades			Ove	rall	Student A	chievement	Academic	Growth	Relative F	Performance	Closing t	the Gaps
District / Campus Name	Туре	Served	Ed	Eco Dis	Rating	Score	Rating	Score	Rating	Score	Rating	Score	Rating	Score
ELGIN ISD			No	77.3%	В	82	С	79	F	59	В	87	С	71
BOOKER T WASHINGTON	Elementary	KG - 05	No	83.8%	D	68	F	55	D	69	F	56	D	67
ELGIN	Elementary	EE - 05	No	84.7%	С	73	F	59	С	74	D	62	С	72
NEIDIG	Elementary	KG - 05	No	75.6%	F	56	F	58	F	58	F	58	F	51
ELGIN	Middle School	06 - 08	No	78.5%	D	60	D	62	F	59	D	69	F	39
BASTROP COUNTY JUVENILE BOOT CAMP	High School	10 - 10	No	100.0%	N/R		N/R		N/R		N/R		N/R	
ELGIN	High School	09 - 12	No	69.4%	В	81	В	82	D	63	В	85	С	71
PHOENIX	High School	09 - 12	Yes	78.0%	С	73	В	81	N/R		N/R		F	30



<b>GEORGET</b> Total Student Enrollment: 11, Schools: 19	OWNISD	ADDRESS: 507 E UNIVERSITY AVE., SUPERINTENDENT: DR FRED BRI (512) 943-5000 / https://www.geo	ENT
Schools. 20	STUDENT ACHIEVEMENT	SCHOOL PROGRESS	closing the gaps <b>75</b>
DISTRICT GRADE	86 Score is 86 out of 100	<b>83</b> Score is 83 out of 100	Score is 75 out of 100
B	How many students in this district graduate on time?	How well did students perform on the STARR test?	How much did this district receive and spend per student? PER STUDENT REVENUE 512.708
Score is 83 out of 100	<b>95</b> Score is 95 out of 100	74 Score is 74 out of 100	STATE AVERAGE \$11,729 PER STUDENT EXPENDITURE \$18,509 STATE AVERAGE \$13,054

			2	2019 A-F	Acco	untab	ility Listin	q						
					GEORGI			5						
										Schoo	I Progress			
	School	Grades			Ove	rall	Student A	chievement	Academic	Growth	Relative F	Performance	Closing t	the Gaps
District / Campus Name	Туре	Served	Ed	Eco Dis	Rating	Score	Rating	Score	Rating	Score	Rating	Score	Rating	Score
GEORGETOWN ISD			No	42.5%	В	83	В	86	F	58	В	83	с	75
ANNIE PURL	Elementary	EE - 05	No	76.4%	С	73	F	55	С	74	F	55	D	69
CARVER	Elementary	EE - 05	No	40.9%	D	60	D	65	D	60	F	54	F	48
DELL PICKETT	Elementary	EE - 05	No	46.7%	С	77	С	75	С	79	D	69	С	72
FROST EL	Elementary	EE - 05	No	64.6%	F	54	D	62	D	62	F	58	F	35
JAMES E MITCHELL	Elementary	PK - 05	No	60.2%	С	76	D	60	С	79	F	57	D	68
JO ANN FORD	Elementary	KG - 05	No	9.9%	В	83	В	86	С	70	F	57	С	76
PAT COOPER	Elementary	PK - 05	No	61.4%	F	56	D	62	F	59	F	58	F	43
RAYE MCCOY	Elementary	KG - 05	No	16.5%	В	80	В	80	С	72	F	57	С	79
VILLAGE	Elementary	EE - 05	No	42.0%	С	77	С	78	С	74	С	72	С	75
CHARLES A FORBES	Middle School	06 - 08	No	39.0%	D	60	С	72	F	58	F	56	F	33
DOUGLAS BENOLD	Middle School	06 - 08	No	28.1%	С	78	В	83	D	60	D	63	D	66
GEORGE WAGNER	Middle School	06 - 08	No	49.5%	F	52	D	62	F	56	F	55	F	30
JAMES TIPPIT	Middle School	06 - 08	No	62.6%	F	50	F	59	F	54	F	56	F	30
CHIP RICHARTE	High School	09 - 12	Yes	66.3%	В	80	Α	90	D	66	N/R		F	30
EAST VIEW	High School	09 - 12	No	46.8%	В	82	В	85	F	58	В	82	С	76
GEORGETOWN ALTER PROG	High School	08 - 12	No	56.3%	N/R		N/R		N/R		N/R		N/R	
GEORGETOWN	High School	09 - 12	No	25.1%	В	83	В	86	F	51	С	78	С	77
WILLIAMSON CO J J A E P	High School	08 - 12	No	75.0%	N/R		N/R		N/R		N/R		N/R	
WILLIAMSON CO JUVENILE DETENTION	Elem/Secondary	06 - 10	No	33.3%	N/R		N/R		N/R		N/R		N/R	



HAYS CISD Total Student Enrollment: 19,855	SUPERINTENI	03 INTERSTATE 35, KYLE, TX, 78640 DENT: ERIC WRIGHT ayscisd.net/	/ PHONE (512) 268-2141
Schools: 24 DISTRICT GRADE	STUDENT ACHIEVEMENT <b>82</b> Score is 82 out of 100	SCHOOL PROGRESS <b>84</b> Score is 84 out of 100	CLOSING THE GAPS <b>83</b> Score is 83 out of 100
B Score is 84 out of 100	How many students in this district graduate on time? 70 Score is 70 out of 100	How well did students perform on the STARR test? <b>81</b> Score is 81 out of 100	How much did this district receive and spend per student? PER STUDENT REVENUE STO,991 STATE AVERAGE \$11,729 PER STUDENT EXPENDITURE \$17,264 STATE AVERAGE \$13,054

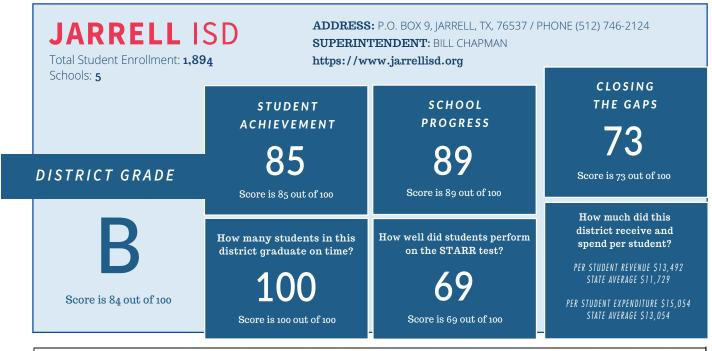
	2019 A-F Accountability Listing						ility Listin	a						
			- 1	2013 A-1		'S CISD	-	9						
					IAI	3 0130	, 			Schoo	Progress			
	School	Grades			Ove	rall	Student A	chievement	Academic	c Growth	Relative P	erformance	Closing	the Gaps
District / Campus Name	Туре	Served	Ed	Eco Dis	Rating	Score	Rating	Score	Rating	Score	Rating	Score	Rating	Score
HAYS CISD			No	51.4%	в	84	В	82	В	84	В	84	В	83
BLANCO VISTA	Elementary	PK - 05	No	61.9%	В	82	С	77	В	80	В	80	В	86
BUDA	Elementary	EE - 05	No	47.4%	С	79	С	75	В	80	D	69	С	77
CAMINO REAL	Elementary	EE - 05	No	83.1%	В	84	С	73	В	86	В	81	С	79
CARPENTER HILL	Elementary	EE - 05	No	18.5%	В	89	А	92	В	83	С	79	В	81
ELM GROVE	Elementary	KG - 05	No	11.2%	Α	94	A	91	В	86	D	67	A	100
HEMPHILL	Elementary	EE - 05	No	82.5%	С	74	D	67	С	74	С	72	С	74
KYLE	Elementary	EE - 05	No	52.8%	С	77	С	74	В	80	С	70	С	71
LAURA B NEGLEY	Elementary	EE - 05	No	30.3%	Α	93	A	90	A	90	В	80	A	100
RALPH PFLUGER	Elementary	EE - 05	No	50.8%	В	89	A	90	В	85	В	87	В	85
SCIENCE HALL	Elementary	PK - 05	No	72.7%	В	83	С	71	В	86	С	74	С	75
SUSIE FUENTES	Elementary	EE - 05	No	62.0%	В	81	С	75	В	80	С	77	В	82
TOBIAS	Elementary	EE - 05	No	52.1%	С	75	С	75	С	72	С	72	С	76
TOM GREEN	Elementary	EE - 05	No	58.7%	В	83	С	72	В	86	D	69	С	75
UHLAND	Elementary	EE - 05	No	86.7%	В	82	D	60	В	86	D	66	С	74
ARMANDO CHAPA	Middle School	06 - 08	No	65.1%	С	79	С	75	В	80	В	80	С	75
D J RED SIMON	Middle School	06 - 08	No	76.8%	D	64	D	62	D	63	D	66	D	60
DR T C MCCORMICK JR	Middle School	06 - 08	No	66.0%	D	68	С	71	D	69	С	72	D	60
ERIC DAHLSTROM	Middle School	06 - 08	No	14.1%	A	92	A	90	В	81	D	63	A	96
LAURA B WALLACE	Middle School	06 - 08	No	57.3%	С	73	С	75	С	72	С	77	D	63
R C BARTON	Middle School	06 - 08	No	32.0%	Α	91	A	91	В	83	В	83	A	90
JACK C HAYS	High School	09 - 12	No	36.4%	В	87	В	86	В	89	В	84	В	82
LEHMAN	High School	09 - 12	No	59.9%	В	81	С	79	В	80	В	82	С	77
LIVE OAK ACADEMY	High School	09 - 12	Yes	47.5%	В	83	В	87	В	81	N/R		D	68
ALTER IMPACT CTR	Elem/Secondary	04 - 12	No	68.1%	N/R		N/R		N/R		N/R		N/R	



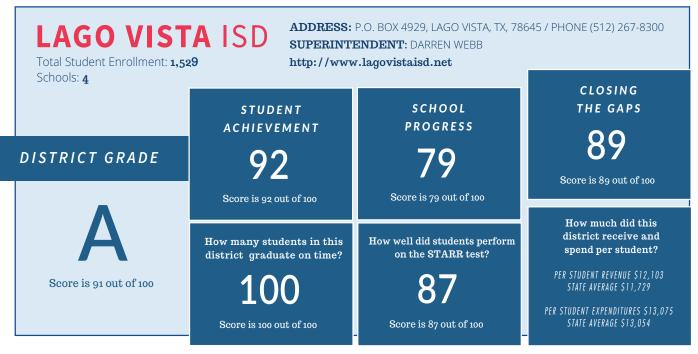
HUTTO ISE Total Student Enrollment: 7,57	SUPERINTEN	00 COLLEGE ST, HUTTO, TX, 78634 NDENT: DR CELINA ESTRADA THO .hipponation.org	· · · ·
Schools: 10 DISTRICT GRADE	student achievement <b>89</b>	school progress <b>84</b>	CLOSING THE GAPS <b>80</b> Score is 80 out of 100
B	Score is 89 out of 100 How many students in this district graduate on time?	Score is 84 out of 100 How well did students perform on the STARR test? <b>82</b>	How much did this district receive and spend per student? PER STUDENT REVENUE \$11,810 STATE AVERAGE \$11,729
Score is 86 out of 100	<b>7 3</b> Score is 95 out of 100	Score is 82 out of 100	PER STUDENT EXPENDITURE \$13,971 STATE AVERAGE \$13,054

			:	2019 A-F	- Acco	untab	ility Listin	g						
					HUT	TO ISD								
										Schoo	Progress			
	School	Grades			Ove	rall	Student A	chievement	Academic	Growth	Relative P	erformance	Closing	the Gaps
District / Campus Name	Туре	Served	Ed	Eco Dis	Rating	Score	Rating	Score	Rating	Score	Rating	Score	Rating	Score
HUTTO ISD			No	39.3%	В	86	В	89	С	73	В	84	В	80
COTTONWOOD CREEK	Elementary	EE - 05	No	45.7%	В	81	С	77	С	79	С	72	В	84
HOWARD NORMAN	Elementary	EE - 05	No	32.7%	С	77	С	77	С	74	D	62	С	77
нитто	Elementary	PK - 05	No	35.7%	С	79	С	74	В	80	F	58	С	75
NADINE JOHNSON	Elementary	EE - 05	No	34.0%	С	70	С	73	D	67	F	57	D	63
RAY	Elementary	PK - 05	No	43.2%	С	75	С	75	D	69	D	66	С	75
VETERANS HILL	Elementary	PK - 05	No	47.5%	С	79	С	77	С	79	С	72	В	80
FARLEY	Middle School	43624	No	37.0%	С	79	В	80	С	72	D	69	С	77
нитто	Middle School	43624	No	43.5%	С	76	С	79	D	60	С	72	С	70
нитто	High School	43720	No	36.7%	В	86	В	89	D	69	В	82	С	79
WILLIAMSON COUNTY ACADEMY	High School	43748	No	100.0%	N/R		N/R		N/R		N/R		N/R	





			2	2019 A-I	- Acco	untab	ility Listin	g						
					JARF	RELL IS	D							
										Schoo	ol Progress			
	School	Grades			Ove	rall	Student A	chievement	Academic	Growth	Relative P	erformance	Closing t	he Gaps
District / Campus Name	Туре	Served	Ed	Eco Dis	Rating	Score	Rating	Score	Rating	Score	Rating	Score	Rating	Score
JARRELL ISD			No	57.6%	в	84	в	85	F	59	В	89	с	73
JARRELL	Elementary	EE - 02	No	62.8%	D	67	N/R		N/R		N/R		N/R	
JARRELL INTERMEDIATE	Elementary	03 - 05	No	55.4%	D	67	D	65	D	67	F	58	D	67
JARRELL	Middle School	06 - 08	No	60.0%	F	58	D	67	F	57	D	60	F	36
JARRELL	High School	09 - 12	No	51.7%	В	83	В	86	С	76	В	85	С	76
LOTT DETENTION CENTER	High School	10 - 10	No	100.0%	N/R		N/R		N/R		N/R		N/R	



			:	2019 A-I	- Acco	untab	ility Listin	g						
					LAGO	VISTA I	SD							
										Schoo	Progress			
	School	Grades			Ove	rall	Student A	chievement	Academic	Growth	Relative P	erformance	Closing	the Gaps
District / Campus Name	Туре	Served	Ed	Eco Dis	Rating	Score	Rating	Score	Rating	Score	Rating	Score	Rating	Score
LAGO VISTA ISD			No	25.6%	Α	91	Α	92	С	73	С	79	В	89
LAGO VISTA EL	Elementary	EE - 03	No	30.2%	A	94	Α	91	N/R		В	82	A	100
LAGO VISTA INT	Elementary	04 - 05	No	27.3%	В	85	В	89	D	67	С	75	С	77
LAGO VISTA MIDDLE	Middle School	06 - 08	No	24.2%	В	81	В	83	C	70	F	59	C	77
LAGO VISTA H S	High School	09 - 12	No	22.4%	A	93	А	93	С	79	С	77	A	92

<b>LAKE TRAN</b> Total Student Enrollment: 10,0 Schools: 9		NTENDENT: MR BARRY EDWARDS	
	STUDENT ACHIEVEMENT	SCHOOL PROGRESS	CLOSING THE GAPS
DISTRICT GRADE	<b>93</b> Score is 93 out of 100	87 Score is 87 out of 100	<b>73</b> Score is 95 out of 100
Δ	How many students in this district graduate on time?	How well did students perform on the STARR test?	How much did this district receive and spend per student?
Score is 94 out of 100	90 Score is 90 out of 100	<b>92</b> Score is 92 out of 100	PER STUDENT REVENUE \$12,19 STATE AVERAGE \$11,729 PER STUDENT EXPENDITURE \$16, STATE AVERAGE \$13,054

2019 A-F Accountability Listing														
	LAKE TRAVIS ISD													
School Progress														
School Grades Overall Student Achievement Academic Growth Relative Performance										Closing	the Gaps			
District / Campus Name	Туре	Served	Ed	Eco Dis	Rating	Score	Rating	Score	Rating	Score	Rating	Score	Rating	Score
LAKE TRAVIS ISD			No	12.3%	Α	94	Α	93	В	82	в	87	Α	95
BEE CAVE	Elementary	KG - 05	No	4.9%	В	89	A	92	В	80	D	69	В	81
LAKE POINTE	Elementary	EE - 05	No	7.6%	Α	96	A	94	В	83	В	83	A	100
LAKE TRAVIS	Elementary	PK - 05	No	47.2%	В	83	С	79	В	82	С	77	В	85
LAKEWAY	Elementary	KG - 05	No	8.1%	A	95	A	93	A	90	В	80	A	100
SERENE HILLS	Elementary	KG - 05	No	6.2%	A	94	A	92	В	89	D	69	A	100
WEST CYPRESS HILLS	Elementary	KG - 05	No	8.4%	В	87	A	91	С	72	D	67	С	76
HUDSON BEND	Middle School	06 - 08	No	18.0%	A	90	A	93	В	81	В	83	В	82
LAKE TRAVIS	Middle School	06 - 08	No	6.5%	В	87	A	92	D	69	D	66	С	76
LAKE TRAVIS	High School	09 - 12	No	10.1%	A	90	A	94	В	80	В	82	В	81



LEANDER Total Student Enrollment: 39 Schools: 44	SUPERINTEN	D. BOX 218. LEANDER, TX, 78646 / P DENT:DR DAN TROXELL canderisd.org	HONE (512) 570-0000
DISTRICT GRADE	student achievement <b>94</b>	school progress <b>89</b>	CLOSING THE GAPS <b>89</b> Score is 89 out of 100
B Score is 89 out of 100	Score is 94 out of 100 How many students in this district graduate on time? 925	Score is 89 out of 100 How well did students perform on the STARR test? <b>91</b>	How much did this district receive and spend per student? PER STUDENT REVENUE S11,866 STATE AVERAGE \$11,729 PER STUDENT EXPENDITURE \$11,627
	Score is 95 out of 100	Score is 91 out of 100	STATE AVERAGE \$13,054

			1	2019 A-I	F Acco	untab	ility Listin	g						
LEANDER ISD														
										Schoo	Progress			
	School	Grades			Ove	rall	Student Achievement Academic Growth				Relative F	Performance	Closing	the Gaps
District / Campus Name	Туре	Served	Ed	Eco Dis	Rating	Score	Rating	Score	Rating	Score	Rating	Score	Rating	Score
LEANDER ISD			No	20.3%	В	89	Α	94	В	87	Α	90	В	89
ADA MAE FAUBION	Elementary	PK - 05	No	34.4%	В	83	С	78	В	85	D	67	С	77
BAGDAD	Elementary	EE - 05	No	64.3%	С	79	С	74	В	80	С	77	С	78
BLOCK HOUSE CREEK	Elementary	EE - 05	No	24.6%	В	87	В	88	С	79	С	70	В	85
C C MASON	Elementary	EE - 05	No	27.6%	С	76	С	77	С	70	F	58	С	72
CHARLOTTE COX	Elementary	EE - 05	No	14.4%	A	93	A	92	В	89	С	77	A	96
CHRISTINE CAMACHO	Elementary	EE - 05	No	40.5%	D	68	С	70	С	70	F	56	D	64
CYPRESS	Elementary	EE - 05	No	14.7%	A	93	A	91	В	89	С	74	A	96
DEER CREEK	Elementary	EE - 05	No	5.5%	A	95	A	93	A	90	С	78	A	100
GRANDVIEW HILLS	Elementary	EE - 05	No	35.2%	A	91	А	90	В	89	В	81	A	94
JIM PLAIN	Elementary	EE - 05	No	23.8%	С	75	С	77	D	69	F	57	D	69
LAURA WELCH BUSH	Elementary	KG - 05	No	2.4%	A	94	A	95	A	92	В	84	A	92
LOIS F GIDDENS	Elementary	EE - 05	No	42.9%	С	70	С	71	С	70	F	58	D	68
MONTA JANE AKIN	Elementary	EE - 05	No	7.0%	A	92	А	92	В	80	D	67	A	92
OFFICER LEONARD A REED	Elementary	EE - 05	No	49.4%	В	86	С	77	В	88	С	74	В	80
PARKSIDE	Elementary	EE - 05	No	3.5%	A	93	A	92	В	82	D	69	A	94
PATRICIA KNOWLES	Elementary	EE - 05	No	59.2%	С	77	С	72	С	79	D	69	С	72
PAULINE NAUMANN	Elementary	EE - 05	No	22.6%	В	87	В	86	C	79	D	67	A	90
PLEASANT HILL	Elementary	EE - 05	No	27.8%	c	73	c	74	D	62	F	56	C	70
BIVER PLACE	Elementary	KG - 05	No	21.9%	В	86	A	90	В	82	C	72	C	77
RIVER RIDGE	Elementary	EE - 05	No	2.5%	A	96	A	94	В	89	B	81	A	100
RONALD REAGAN	Elementary	EE - 05	No	10.6%	В	88	А	91	В	82	D	66	В	82
RUTLEDGE	Elementary	EE - 05	No	10.3%	A	95	A	93	A	91	В	80	A	100
STEINER BANCH	Elementary	EE - 05	No	12.2%	A	91	A	92	A	90	C	79	A	90
WESTSIDE	Elementary	EE - 05	No	8.1%	В	89	A	91	В	85	D	62	В	84
WHITESTONE	Elementary	EE - 05	No	28.4%	A	91	B	80	A	91	D	65	A	92
WILLIAM J WINKLEY	Elementary	EE - 05	No	9.9%	A	90	A	90	В	82	F	59	A	90
ARTIE L HENRY	Middle School	06 - 08	No	22.8%	A	94	A	92	В	84	B	83	A	100
CANYON RIDGE	Middle School	06 - 08	No	4.7%	A	95	A	94	В	86	B	80	A	97
CEDAR PARK	Middle School	06 - 08	No	12.0%	A	94	A	93	В	86	C	79	A	95
FLORENCE W STILES	Middle School	06 - 08	No	9.4%	A	95	A	93	B	88	c	77	A	98
FOUR POINTS	Middle School	06 - 08	No	19.6%	A	90	A	92	В	83	B	81	В	84
KNOX WILEY	Middle School	06 - 08	No	27.9%	В	86	B	86	c	77	C	72	В	85
LEANDER	Middle School	06-08	No	39.0%	В	86	B	85	В	84	B	80	В	88
RUNNING BRUSHY	Middle School	06 - 08	No	34.8%	В	84	B	86	C	77	C	79	c	79
WILLIAMSON COUNTY DETENTION CENTER	Middle School	07 - 07	No	100.0%	N/R	04	N/R	00	N/R		N/R	15	N/R	10
CEDAR PARK	High School	09 - 12	No	11.5%	A	93	A	95	D	66	B	83	B	89
GLENN	High School	09-12	No	33.1%	c	77	c	77	F	57	C	70	C	78
LEANDER	High School	09-12	No	23.7%	A	91		93	D	69	B	83	В	86
NEW HOPE	High School	11 - 12	Yes	30.1%	A	94	A	94	N/R	00	N/R		N/R	
ROUSE	High School	09 - 12	No	15.8%	A	94	A	94	D	65	B	81	A	90
VANDEGRIFT	High School	09-12	No	6.9%	A	93	A	94	C	76	B	84	B	88
VISTA RIDGE		09-12	No	17.3%	A	94	A	97	C C	76	B	85	A	92
WILLIAMSON CO ACADEMY	High School	09 - 12	No	46.2%	N/R	90	A	90	N/B	/5	N/R	65	N/B	92
LEANDER EXTENDED OPPORTUNITY	High School Elem/Secondary	07 - 12	No No	46.2%	N/R		N/R N/R		N/R N/R		N/R N/R	-	N/R N/R	

<b>LIBERTY H</b> Total Student Enrollment: 4,37	- 501 110	<b>SS :</b> 301 FORREST ST, LIBERTY HILL <b>NTENDENT:</b> STEVEN SNELL 512) 260-5580 / <b>https://www.lib</b>	
Schools: 7 DISTRICT GRADE	student achievement <b>92</b> Score is 92 out of 100	SCHOOL PROGRESS <b>85</b> Score is 85 out of 100	CLOSING THE GAPS <b>89</b> Score is 89 out of 100
A Score is 91 out of 100	How many students in this district graduate on time? 90 Score is 90 out of 100	How well did students perform on the STARR test? <b>90</b> Score is 90 out of 100	How much did this district receive and spend per student? PER STUDENT REVENUE \$12,046 STATE AVERAGE \$11,729 PER STUDENT EXPENDITURE \$11,858 STATE AVERAGE \$13,054

2019 A-F Accountability Listing														
	LIBERTY HILL ISD													
School Progress														
School Grades Overall Student Achievement Academic Growth Relative Performance											Closing	the Gaps		
District / Campus Name	Туре	Served	Ed	Eco Dis	Rating	Score	Rating	Score	Rating	Score	Rating	Score	Rating	Score
LIBERTY HILL ISD			No	22.3%	Α	91	Α	92	В	85	В	85	В	89
BILL BURDEN	Elementary	EE - 04	No	30.1%	С	78	С	79	С	74	D	65	С	74
LIBERTY HILL	Elementary	EE - 04	No	28.3%	С	75	В	80	F	58	D	65	D	63
RANCHO SIENNA	Elementary	EE - 04	No	19.6%	В	89	А	90	С	75	С	70	В	86
LIBERTY HILL INT	Middle School	05 - 06	No	24.2%	В	88	А	90	С	79	С	75	В	83
LIBERTY HILL J H	Middle School	07 - 08	No	22.6%	A	93	A	91	A	91	В	81	A	98
WILLIAMSON CO ACADEMY         Middle School         06 - 08         No         50.0%         N/R         N/R         N/R         N/R														
LIBERTY HILL	High School	09 - 12	No	16.6%	A	90	A	92	D	63	С	79	В	84



MANOR IS Total Student Enrollment: 9,44 Schools: 16	OUT LIMIT III	335 HWY 290E, MANOR, TX, 78653 / <b>DENT:</b> DR ROYCE AVERY <b>manorisd.net</b>	PHONE (512) 278-4000
	STUDENT ACHIEVEMENT	SCHOOL PROGRESS	THE GAPS
DISTRICT GRADE	78	89	Score is 75 out of 100
R	Score is 78 out of 100 How many students in this district graduate on time?	Score is 89 out of 100 How well did students perform on the STARR test?	How much did this district receive and spend per student?
Score is 85 out of 100	<b>70</b> Score is 70 out of 100	70 Score is 70 out of 100	PER STUDENT REVENUE \$13,300 STATE AVERAGE \$11,729 PER STUDENT EXPENDITURE \$18,546 STATE AVERAGE \$13,054
	2019 A-F Accou	ntability Listing	

П

2019 A-F Accountability Listing														
MANOR ISD														
	School	Grades			Ove	rall	Student A	chievement	Academic Growth Relative Performance			Closing the Gaps		
District / Campus Name	Туре	Served	Ed	Eco Dis	Rating	Score	Rating	Score	Rating	Score	Rating	Score	Rating	Score
MANOR ISD			No	72.4%	В	85	С	78	С	73	В	89	С	75
BLAKE MANOR	Elementary	EE - 05	No	79.9%	В	87	С	77	В	88	В	84	В	85
BLUEBONNET TRAIL	Elementary	PK - 05	No	66.5%	A	92	С	77	A	93	В	82	В	89
DECKER	Elementary	KG - 05	No	90.7%	В	84	С	70	В	88	С	77	С	75
LAGOS	Elementary	PK - 05	No	71.2%	В	88	В	80	В	86	В	86	A	94
MANOR	Elementary	PK - 05	No	86.1%	С	73	D	64	С	74	С	70	С	71
NEW PRE-K CENTER	Elementary	PK - PK	No	30.8%	С	78	N/R		N/R		N/R		N/R	
OAK MEADOWS	Elementary	EE - 05	No	91.7%	С	78	D	69	С	77	С	75	С	79
PIONEER CROSSING	Elementary	EE - 05	No	61.1%	В	80	С	77	С	75	В	81	С	77
PRESIDENTIAL MEADOWS	Elementary	EE - 05	No	77.8%	С	79	D	65	В	80	D	69	С	75
SHADOWGLEN	Elementary	EE - 05	No	61.2%	С	77	С	75	С	70	С	77	С	76
DECKER	Middle School	06 - 08	No	77.3%	D	68	D	64	D	63	D	69	D	66
MANOR	Middle School	06 - 08	No	77.2%	F	50	F	57	F	59	F	58	F	30
MANOR NEW TECHNOLOGY	Middle School	06 - 08	No	63.9%	С	75	С	75	F	58	С	79	D	65
MANOR EXCEL ACADEMY	High School	09 - 12	Yes	61.3%	С	75	С	74	N/R		N/R		N/R	
MANOR	High School	09 - 12	No	68.6%	С	78	С	78	С	75	В	81	С	71
MANOR NEW TECHNOLOGY HIGH	High School	09 - 12	No	57.1%	A	91	A	93	B	81	A	92	В	86



### **PFLUERVILLE** ISD

ADDRESS: 1401 W PECAN ST, PFLUGERVILLE, TX, 78660 SUPERINTENDENT: DR DOUGLAS KILLIAN PHONE (512) 594-0000 / http://www.pflugervilleisd.net

Total Student Enrollment: **25,361** Schools: **32** 

DISTRICT GRADE	STUDENT ACHIEVEMENT <b>89</b> Score is 89 out of 100	SCHOOL PROGRESS <b>89</b> Score is 89 out of 100	CLOSING THE GAPS <b>89</b> Score is 89 out of 100
B Score is 89 out of 100	How many students in this district graduate on time? <b>95</b>	How well did students perform on the STARR test? <b>82</b>	How much did this district receive and spend per student? PER STUDENT REVENUE \$12,171 STATE AVERAGE \$11,729 PER STUDENT EXPENDITURE \$12,556
	Score is 95 out of 100	Score is 82 out of 100	STATE AVERAGE \$13,054

			:	2019 A-I	F Acco	untab	ility Listin	g						
PFLUGERVILLE ISD														
										Schoo	Progress			
	School	Grades		Overall Student Achievement					Academic Growth Relative Performance				Closing	the Gaps
District / Campus Name	Туре	Served	Ed	Eco Dis	Rating	Score	Rating	Score	Rating	Score	Rating	Score	Rating	Score
PFLUGERVILLE ISD			No	51.0%	в	89	в	89	С	76	Α	90	В	89
BROOKHOLLOW	Elementary	EE - 05	No	44.4%	С	72	С	74	D	69	D	65	D	67
CALDWELL	Elementary	EE - 05	No	61.0%	В	81	С	78	С	75	В	82	С	78
COPPERFIELD	Elementary	EE - 05	No	75.1%	С	79	С	75	С	70	В	81	С	75
DEARING	Elementary	EE - 05	No	48.3%	С	75	С	76	D	69	С	72	С	71
DELCO PRIMARY	Elementary	EE - 02	No	82.1%	С	70	N/R	1	N/R		N/R		N/R	
DESSAU	Elementary	03 - 05	No	84.9%	С	70	D	60	С	70	D	65	С	71
HIGHLAND PARK	Elementary	EE - 05	No	31.9%	A	90	А	91	В	83	В	84	В	89
MOTT	Elementary	EE - 05	No	31.5%	В	86	В	85	В	82	С	73	В	87
MURCHISON	Elementary	EE - 05	No	12.1%	A	94	A	93	A	92	В	82	A	96
NORTHWEST	Elementary	EE - 05	No	79.4%	F	59	D	60	F	58	D	62	F	52
PARMER LANE	Elementary	EE - 05	No	69.6%	A	90	В	83	A	91	В	87	В	88
PFLUGERVILLE	Elementary	EE - 05	No	54.9%	В	88	В	85	В	88	В	85	В	87
RIOJAS	Elementary	EE - 05	No	19.7%	В	86	A	90	С	70	С	70	С	77
RIVER OAKS	Elementary	EE - 05	No	87.1%	В	88	С	74	A	91	В	82	В	80
ROWE LANE	Elementary	EE - 05	No	14.1%	A	93	A	92	В	89	В	80	A	96
RUTH BARRON	Elementary	EE - 05	No	82.5%	В	81	С	77	С	74	В	85	С	72
SPRINGHILL	Elementary	EE - 05	No	73.8%	С	74	С	72	С	72	С	75	С	71
TIMMERMAN	Elementary	EE - 05	No	60.0%	D	60	D	62	F	56	F	57	F	55
WIELAND	Elementary	EE - 05	No	67.2%	В	81	С	77	С	74	В	82	С	77
WINDERMERE	Elementary	03 - 05	No	55.4%	В	86	В	80	В	85	В	82	В	88
WINDERMERE PRIMARY	Elementary	EE - 02	No	61.6%	В	86	N/R		N/R		N/R		N/R	
CELE	Middle School	06 - 08	No	40.3%	В	82	В	86	D	66	В	82	С	74
DESSAU	Middle School	06 - 08	No	80.5%	D	63	D	65	F	58	С	72	F	42
KELLY LANE	Middle School	06 - 08	No	20.4%	В	89	А	91	С	77	С	77	В	84
PARK CREST	Middle School	06 - 08	No	46.2%	В	85	в	85	С	79	В	85	В	86
PFLUGERVILLE	Middle School	06 - 08	No	57.9%	С	71	С	75	F	59	С	75	D	62
WESTVIEW	Middle School	06 - 08	No	78.6%	С	72	С	70	D	60	С	77	D	60
HENDRICKSON	High School	09 - 12	No	29.0%	A	91	А	93	В	88	В	85	В	86
JOHN B CONNALLY	High School	09 - 12	No	69.3%	В	81	В	84	D	63	В	83	С	74
PFLUGERVILLE H S	High School	09 - 12	No	46.7%	В	87	В	89	С	70	В	85	В	83
TRAVIS CO J J A E P	High School	09 - 11	No	0.0%	N/R		N/R		N/R		N/R		N/R	
WEISS	High School	09 - 11	No	49.0%	В	80	В	82	D	65	В	82	С	75



### **ROUND ROCK**

Total Student Enrollment: **50,204** Schools: **56**  ADDRESS: 1311 ROUND ROCK AVE, ROUND ROCK, TX, 78681 SUPERINTENDENT: DR STEVE FLORES PHONE (512) 464-5000 / www.roundrockisd.org

DISTRICT GRADE	student achievement <b>89</b>	school progress <b>89</b>	CLOSING THE GAPS <b>89</b> Score is 89 out of 100
	Score is 89 out of 100	Score is 89 out of 100	How much did this
B	How many students in this district graduate on time?	How well did students perform on the STARR test?	district receive and spend per student? PER STUDENT REVENUE \$10,984
Score is 89 out of 100	90 Score is 90 out of 100	<b>91</b> Score is 91 out of 100	STATE AVERAGE \$11,729 PER STUDENT EXPENDITURE \$12,357 — STATE AVERAGE \$13,054

2019 A-F Accountability Listing														
ROUND ROCK ISD														
										Schoo				
	School	Grades			Ove	-		chievement	Academic			Performance		the Gaps
District / Campus Name	Туре	Served	Ed	Eco Dis	Rating	Score	Rating	Score	Rating	Score	Rating	Score	Rating	Score
ROUND ROCK ISD			No	27.9%	В	89	В	89	В	87	A	91	В	89
ANDERSON MILL	Elementary	PK - 05	No	62.0%	С	73	С	73	D	69	С	74	С	72
BLACKLAND PRAIRIE	Elementary	EE - 05	No	11.2%	A	93	A	92	A	90	С	75	A	94
BLUEBONNET	Elementary	PK - 05	No	80.9%	С	74	D	60	С	74	D	63	С	73
BRUSHY CREEK	Elementary	EE - 05	No	21.7%	Α	94	A	91	В	83	С	76	A	100
CACTUS RANCH	Elementary	EE - 05	No	3.1%	A	98	A	97	A	96	A	90	A	100
CALDWELL HEIGHTS	Elementary	EE - 05	No	56.9%	С	76	С	75	С	74	С	75	С	78
CANYON CREEK	Elementary	KG - 05	No	4.6%	A	98	A	97	A	94	A	91	A	100
CHANDLER OAKS	Elementary	KG - 05	No	13.6%	A	92	A	93	В	89	В	82	В	89
CLAUDE BERKMAN	Elementary	PK - 05	No	81.4%	В	81	С	73	С	79	В	81	В	81
DEEPWOOD	Elementary	EE - 05	No	29.6%	В	80	В	83	D	60	С	70	С	72
DOUBLE FILE TRAIL	Elementary	EE - 05	No	43.9%	В	86	В	88	В	82	В	83	В	80
EL DAEP	Elementary	01 - 05	No	88.9%	N/R		N/R		N/R		N/R		N/R	
ELSA ENGLAND	Elementary	PK - 05	No	4.7%	А	97	А	96	A	94	В	86	A	100
FERN BLUFF	Elementary	KG - 05	No	9.2%	A	95	A	93	A	92	С	79	A	100
FOREST CREEK	Elementary	KG - 05	No	10.2%	A	94	A	91	С	79	С	70	A	100
FOREST NORTH	Elementary	EE - 05	No	50.3%	С	71	С	70	С	72	F	59	D	68
GATTIS	Elementary	EE - 05	No	43.2%	С	77	С	75	С	77	D	66	С	77
GREAT OAKS	Elementary	EE - 05	No	11.5%	A	95	A	93	В	85	В	81	A	100
JOE LEE JOHNSON	Elementary	PK - 05	No	48.2%	С	75	С	74	С	75	D	69	С	74
JOLLYVILLE	Elementary	EE - 05	No	39.4%	В	84	В	83	В	83	С	77	В	86
KATHY CARAWAY	Elementary	EE - 05	No	8.3%	A	92	A	94	В	85	B	83	В	88
LAUREL MOUNTAIN	Elementary	KG - 05	No	4.1%	A	97	A	96	A	94	B	89	A	100
LINDA HERRINGTON	Elementary	EE - 05	No	19.6%	A	94	A	92	B	86	B	80	A	100
LIVE OAK	Elementary	EE - 05	No	41.9%	c	76	C	75	C	75	D	65	c	78
NEYSA CALLISON	Elementary	EE - 05	No	65.3%	F	59	D	69	F	59	D	67	F	34
OLD TOWN	Elementary	PK - 05	No	30.2%	A	91	В	89	c	79	c	77	A	96
PATSY SOMMER	Elementary	EE - 05	No	2.7%	A	97	A	96	A	93	B	88	A	100
POND SPRINGS	Elementary	EE - 05	No	25.7%	В	82	В	85	D	69	D	69	c	74
PURPLE SAGE	Elementary	EE - 05	No	34.3%	A	95	A	90	A	93	B	82	A	98
SPICEWOOD	Elementary	KG - 05	No	7.1%	A	97	A	95	A	92	B	86	A	100
TERAVISTA	Elementary	EE - 05	No	18.9%	A	90	A	91	c	77	C	75	В	87
UNION HILL	Elementary	EE - 05	No	69.5%	В	83	c	77	В	82	B	82	В	86
VIC ROBERTSON	Elementary	PK - 05	No	71.6%	C	76	c	71	C	77	C	73	C	74
WELLS BRANCH	Elementary	EE - 05	No	61.0%	c	70	c	70	D	69	D	66	D	69
XENIA VOIGT	Elementary	EE - 05	No	73.8%	D	62	D	62	D	62	D	62	D	61
C D FULKES	Middle School	06 - 08	No	68.4%	D	69	C	72	F	59	C	77	F	50
CANYON VISTA	Middle School	06 - 08	No	11.9%	A	97	A	96	A	92	A	91	A	100
CEDAR VALLEY	Middle School	06-08	No	10.3%	A	97	A	96	B	92 85	B	83	A	90
CHISHOLM TRAIL	Middle School	06 - 08	No	38.4%	B	82	B	94 86	C	72	B	83	C	74
DEERPARK	Middle School	06-08	No	41.9%	B	82	В	85	C C	72	B	81	C C	74
HOPEWELL	Middle School	06 - 08	No	35.1%	В	83	A	90	C C	75	B	81	C C	79
JAMES GARLAND WALSH	Middle School	06-08	No	11.7%	A	97	A	90	A	91	B	84	A	100
NOEL GRISHAM									C				C	
PEARSON BANCH	Middle School Middle School	06 - 08	No No	30.7% 19.3%	B	86 92	A A	90 93	B	77 88	B	81	B	78 89
PEARSON RANCH PFC ROBERT P HERNANDEZ							C						F	
RIDGEVIEW	Middle School	06 - 08	No	58.9%	D	64 91	A	74	D B	60	C B	74	B	42
	Middle School	06 - 08	No	21.1%	A			92		83		82		87
	High School	09 - 12	No	29.2%	B	89	A	93	C	75	В	85	C	78
MCNEIL	High School	09 - 12	No	24.4%	A	90	A	94	D	66	В	86	В	80
ROUND ROCK	High School	09 - 12	No	13.3%	A	94	A .	96	C	76	B	84	В	89
RRISD EARLY COLLEGE	High School	09 - 11	No	35.1%	A	94	A	94	С	75	A	92	A	94
STONY POINT	High School	09 - 12	No	38.0%	В	85	В	88	F	59	В	84	с	77
SUCCESS	High School	09 - 12	Yes	48.5%	С	72	В	81	В	88	N/R		F	30
WESTWOOD	High School	09 - 12	No	14.9%	A	94	A	96	В	85	В	88	В	88

### SAN MARCOS CISD

ADDRES: P.O. BOX 1087, SAN MARCOS, TX, 78667 SUPERINTENDENT: MR MICHAEL CARDONA PHONE (512) 393-6744 / https://www.smcisd.net/

Total Student Enrollment: **8,086** Schools: **10** 

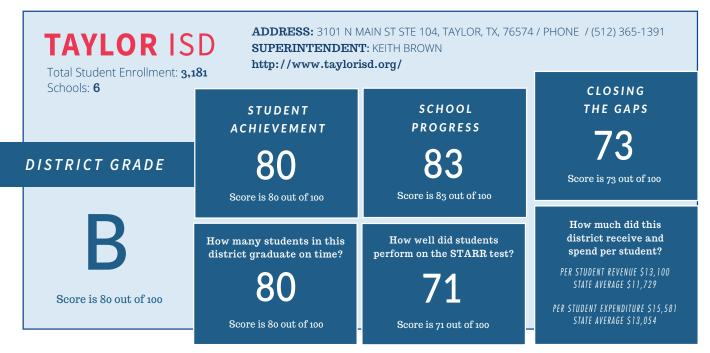
DISTRICT GRADE	student achievement <b>72</b>	school progress <b>79</b>	CLOSING THE GAPS 73 Score is 73 out of 100
	Score is 72 out of 100	Score is 79 out of 100	
C	How many students in this district graduate on time?	How well did students perform on the STARR test?	How much did this district receive and spend per student?
Score is 77 out of 100	70	70	PER STUDENT REVENUE \$12,512 STATE AVERAGE \$11,729 PER STUDENT EXPENDITURE \$12,629
	Score is 70 out of 100	Score is 70 out of 100	STATE AVERAGE \$13,054

	*		:	2019 A-F	- Acco	untab	ility Listir	ng						
					SAN M/	ARCOS	ISD							
										Schoo	Progress			
	School	Grades			Ove	rall	Student A	Achievement	Academi	c Growth	Relative P	erformance	Closing	the Gaps
District / Campus Name	Туре	Served	Ed	Eco Dis	Rating	Score	Rating	Score	Rating	Score	Rating	Score	Rating	Score
SAN MARCOS CISD			No	74.2%	С	77	С	72	F	59	С	79	С	73
BONHAM PRE-K SCHOOL	Elementary	EE - PK	No	96.4%	В	81	N/R		N/R		N/R		N/R	
BOWIE	Elementary	KG - 05	No	71.2%	С	73	D	67	С	72	D	69	С	74
CROCKETT	Elementary	KG - 05	No	65.8%	В	81	С	78	В	80	В	83	С	77
DEZAVALA	Elementary	KG - 05	No	82.4%	С	71	D	62	С	72	D	66	С	70
HERNANDEZ	Elementary	KG - 05	No	68.2%	С	76	С	74	D	60	С	79	D	69
MENDEZ	Elementary	KG - 05	No	85.2%	С	72	D	65	С	72	С	70	С	71
TRAVIS	Elementary	KG - 05	No	84.4%	F	58	F	56	F	59	F	58	F	56
GOODNIGHT	Middle School	06 - 08	No	76.7%	D	67	С	71	F	58	С	79	F	39
MILLER	Middle School	06 - 08	No	67.0%	D	64	С	72	F	57	С	75	F	39
SAN MARCOS	High School	09 - 12	No	68.3%	С	76	С	74	F	57	С	78	С	72



Total Student Enrollment: 1,8 Schools: 4		VTENDENT: MRS CHERYL BURNS vww.smithvilleisd.org	CLOSING
5410013. 4	STUDENT ACHIEVEMENT	SCHOOL PROGRESS	THE GAPS <b>77</b>
DISTRICT GRADE	81 Score is 81 out of 100	<b>81</b> Score is 81 out of 100	Score is 77 out of 100
B	How many students in this district graduate on time?	How well did students perform on the STARR test?	How much did this district receive and spend per student?
Score is 80 out of 100	<b>90</b> Score is 90 out of 100	<b>78</b> Score is 78 out of 100	PER STUDENT REVENUE \$12,055 STATE AVERAGE \$11,729 PER STUDENT EXPENDITURE \$17,585 STATE AVERAGE \$13,054

	2013 AT Accountability Listing													
	SMITHVILLE ISD													
										Schoo	I Progress			
	School	Grades			Ove	rall	Student A	chievement	Academic	Growth	Relative P	erformance	Closing t	he Gaps
District / Campus Name	Туре	Served	Ed	Eco Dis	Rating	Score	Rating	Score	Rating	Score	Rating	Score	Rating	Score
SMITHVILLE ISD			No	58.9%	В	80	В	81	С	70	В	81	С	77
BROWN PRIMARY	Elementary	EE - 02	No	67.2%	D	69	N/R		N/R		N/R		N/R	
SMITHVILLE	Elementary	03 - 05	No	60.7%	D	69	С	72	С	70	С	72	D	63
SMITHVILLE	Middle School	06 - 08	No	58.3%	С	77	С	77	D	69	В	80	С	71
SMITHVILLE	High School	09 - 12	No	51.4%	В	82	В	82	С	72	В	80	В	82



	6 					•			-		0			
				2019 A-I	F Acco	untab	ility Listin	g						
					TAY	LOR ISI	)							
										Schoo	Progress			
	School	Grades			Ove	erall	Student A	chievement	Academic	Growth	Relative P	erformance	Closing	the Gaps
District / Campus Name	Туре	Served	Ed	Eco Dis	Rating	Score	Rating	Score	Rating	Score	Rating	Score	Rating	Score
TAYLOR ISD			No	63.5%	В	80	В	80	D	69	В	83	С	73
MAIN STREET INTERMEDIATE	Elementary	04 - 05	No	71.0%	С	73	С	70	С	72	С	70	С	74
NAOMI PASEMANN	Elementary	01 - 03	No	68.1%	D	67	D	69	N/R		D	69	D	61
TH JOHNSON	Elementary	EE - KG	No	73.1%	D	67	N/R		N/R		N/R		N/R	
TAYLOR	Middle School	06 - 08	No	65.0%	D	63	С	73	D	63	С	75	F	36
LEGACY EARLY COLLEGE	High School	09 - 12	No	44.7%	A	94	A	92	В	81	A	91	A	100
TAYLOR	High School	09 - 12	No	54.7%	С	76	С	77	D	62	С	78	С	72

<b>WIMBERLE</b> Total Student Enrollment: 2,4	YISD SUPERINT	951 FM 232, WIMBERLEY, TX, 7867 ENDENT: DWAIN YORK ww.wimberleyisd.net/	6 / PHONE (512) 847-2414
Schools: <b>4</b>	STUDENT ACHIEVEMENT	SCHOOL PROGRESS	closing the gaps <b>89</b>
DISTRICT GRADE	<b>93</b> Score is 93 out of 100	<b>90</b> Score is 90 out of 100	Score is 89 out of 100
A	How many students in this district graduate on time?	How well did students perform on the STARR test?	How much did this district receive and spend per student? PER STUDENT REVENUE \$10,979 STATE AVERAGE \$11,729
Score is 92 out of 100	<b>95</b> Score is 95 out of 100	Score is 88 out of 100	PER STUDENT EXPENDITURE \$13,155 STATE AVERAGE \$13,054

	2019 A-F Accountability Listing													
	WIMBERLEY ISD													
										Schoo	Progress			
	School	Grades			Ove	erall	Student A	chievement	Academic	Growth	Relative P	Performance	Closing	the Gaps
District / Campus Name	Туре	Served	Ed	Eco Dis	Rating	Score	Rating	Score	Rating	Score	Rating	Score	Rating	Score
WIMBERLEY ISD			No	28.0%	Α	92	Α	93	В	82	Α	90	В	89
JACOB'S WELL	Elementary	02 - 05	No	29.7%	В	83	В	82	В	82	D	69	В	85
SCUDDER PRIMARY	Elementary	EE - 01	No	42.1%	В	83	N/R		N/R		N/R		N/R	
DANFORTH	Middle School	06 - 08	No	25.8%	В	87	A	90	С	77	С	77	В	81
WIMBERLEY	High School	09 - 12	No	20.8%	В	89	A	93	D	66	В	83	С	78



# AUSTIN AREA PRIVATE SCHOOLS LIST

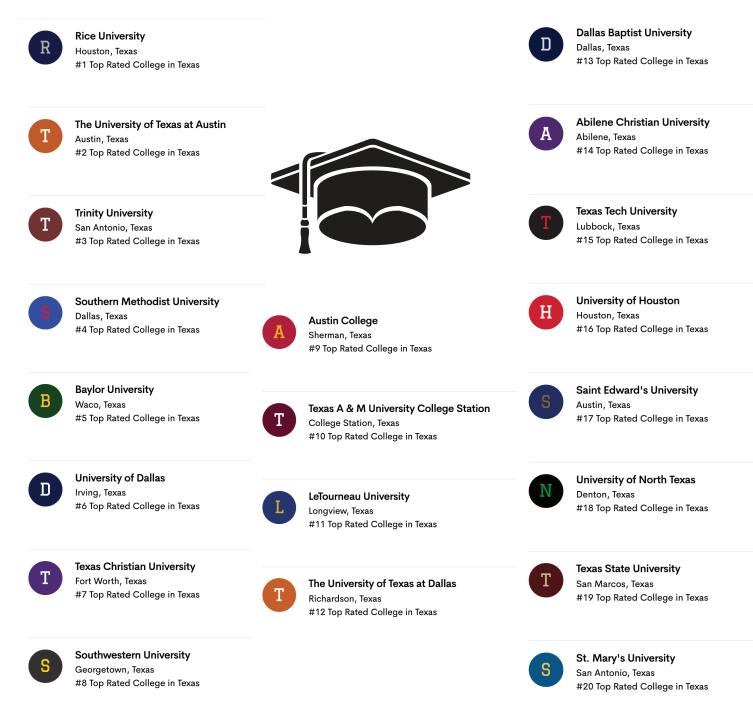
INSTITUTION	LOW GRADE	HIGH GRADE	STREET ADDRESS	CITY	ZIP	PHONE	WEBSITE	TOTAL STUDENTS	STUDENT/ TEACHER RATIO
High Schools & Other Schools with Grades Through 12th									
ACE ACADEMY	PK	12th	3901 SHOAL CREEK BLVD	AUSTIN	78756	512.206.4070	www.austingifted.org	144	3.2
AESA PREP ACADEMY	2nd	12th	14101 CANONADE	AUSTIN	78737	512.774.4822	www.aesaprepacademy.com	106	4.5
AUSTIN CHRISTIAN ACADEMY	KG	12th	1010 WEST FM 1626	AUSTIN	78748	512.292.7848	www.austinchristianacademy.org	75	12.0
AUSTIN PEACE ACADEMY	PK	12th	5110 MANOR RD	AUSTIN	78723	512.926.1697	www.apacademy.org	575	11.8
AUSTIN SCHOOL FOR THE PERFORMING & VISUAL ARTS	6th	12th	3267 BEE CAVE RD, UNIT 139	AUSTIN	78746	512.522.7782	www.TheAustinSchool.org	NA	12.0
AUSTIN TENNIS ACADEMY COLLEGE PREP	8th	12th	3801 N CAPITAL OF TEXAS HWY	AUSTIN	78746	512.276.2272	www.austintennisacademy.com/ata- college-prep/	24	4.4
AUSTIN WALDORF SCHOOL	KG	12th	8700 SOUTH VIEW RD	AUSTIN	78737	512.288.5942	www.austinwaldorf.org	NA	NA
BRENTWOOD CHRISTIAN SCHOOL	PK	12th	11908 N LAMAR BLVD	AUSTIN	78753	512.835.5983	www.brentwoodchristian.org	756	12.9
CONCORDIA ACADEMY	9th	12th	3407 RED RIVER ST SUITE A	AUSTIN	78705	512.248.2547	www.concordiaacademy.org	141	12.3
COVENANT CHRISTIAN ACADEMY	8th	12th	14 CHISHOLM TRAIL	ROUND ROCK	78681	512.255.7676	www.covenantcommunityschools.org	11	11.0
E3 CHRISTIAN ACADEMY	KG	12th	14400 IMMANUEL RD	PFLUGERVILLE	78660	512.989.3698	http://e3bbc.org/	26	5.2
GOSPEL LIGHTHOUSE CHRISTIAN ACADEMY, THE	PK	12th	2220 S COLORADO ST	LOCKHART	78644	512.376.0005	www.thegospellighthouse.com/christi an-academy	28	5.9
GRACE ACADEMY OF GEORGETOWN	KG	12th	225 GRACE BLVD		78633	512.864.9500	www.gracetx.org	189	8.4
GRIFFIN SCHOOL, THE	9th	12th	5001 EVANS AVE	AUSTIN	78751	512.454.5797	www.ariffinschool.ora	116	6.0
HARBOR CHRISTIAN ACADEMY	5th	12th	17317 FM 1431	LEANDER	78641	512.219.5673	www.harboracademv.org	55	6.1
HEADWATERS SCHOOL-RIVER CAMPUS	6th	12th	807 RIO GRAND ST	AUSTIN	78701	512.480.8142		462	NA
HILL COUNTRY CHRISTIAN SCHOOL OF AUSTIN	PK	12th	12124 RANCH ROAD 620 N	AUSTIN	78750	512.331.7036	www.hccsa.com	567	11.6
HILL COUNTRY CHRISTIAN SCHOOL OF SAN MARCOS	PK	12th	1401 DAVIS LN		78666	512.353.8976	www.hillcountryschool.net	206	12.4
HUNTINGTON-SURREY HIGH SCHOOL	9th	12th	5206 BALCONES DR	AUSTIN	78731	512.294.7924	www.huntingtonsurrey.com	37	3.1
HYDE PARK SCHOOLS	PK	12th	PO BOX 4486	AUSTIN	78765	512.465.8338	www.hp-schools.org	622	8.5
ODYSSEY SCHOOL	5th	12th	4407 RED RIVER ST	AUSTIN	78751	512.472.2262		40	3.8
REGENTS SCHOOL OF AUSTIN	KG	12th	3230 TRAVIS COUNTRY CIR	AUSTIN	78735	512.899.8095	www.regentsschool.com	1011	10.5
RENAISSANCE ACADEMY	PK	12th	14401 OWEN TECH BLVD	AUSTIN	78728	512.222.2277	www.racademy.org	187	13.3
ROUND ROCK CHRISTIAN ACADEMY	PK	12th	301 N LAKE CREEK DR	ROUND ROCK	78681	512.255.4491	www.rrca-tx.org	519	10.8
SAN JUAN DIEGO CATHOLIC HIGH SCHOOL	8th	12th	2512 S FIRST ST	AUSTIN	78704	512.804.1935	www.sanjuandiegochs.org	167	13.1
SAN MARCOS ACADEMY	KG	12th	2801 RANCH ROAD 12	SAN MARCOS	78666	512.353.2400	www.smabears.org	261	12.0
SKYBRIDGE ACADEMY	7th	12th	26450 RANCH ROAD 12	DRIPPING SPRINGS	78620	512.484.4976	www.skybridgeatx.com	NA	NA
ST ANDREW'S EPISCOPAL SCHOOL	1st	12th	1112 W 31ST ST	AUSTIN	78705	512.299.9800	www.sasaustin.org	890	8.6
ST DOMINIC SAVIO CATHOLIC HIGH SCHOOL	9th	12th	9300 NEENAH AVE	AUSTIN	78717	512.388.8846	www.saviochs.org	371	12.2
ST MICHAEL'S CATHOLIC ACADEMY	9th	12th	3000 BARTON CREEK BLVD	AUSTIN	78735	512.328.2323	www.smca.com	364	9.2
ST STEPHENS EPISCOPAL SCHOOL	6th	12th	6500 SAINT STEPHENS DR	AUSTIN	78746	512.327.1213	www.sstx.org	688	6.3
STERLING CLASSICAL SCHOOL	PK	12th	11800 RR 2243 SUITE 700	LEANDER	78641	512.259.2722	www.sterlingclassicalschool.com	283	14.7
SUMMIT CHRISTIAN ACADEMY - CEDAR PARK CAMPUS	PK	12th	2121 CYPRESS CREEK RD	CEDAR PARK	78613	512.250.1369	www.summiteagles.org	327	7.2
VERITAS ACADEMY	PK	12th	13401 ESCARPMENT BLVD	AUSTIN	78739	512.891.1673	www.veritasacademy.net	NA	NA

Elementary, Middle, Combined & Ungraded Schools									
AHB COMMUNITY SCHOOL	1	8th	4001 SPEEDWAY	AUSTIN	78751	512.299.5487	www.ahbcs.org	62	6.9
APPLEGATE ADVENTIST JR ACADEM	PK	8th	4 APPLEGATE CIRCLE	ROUND ROCK	78665	512.388.7870	http://aaja-tx.org	NA	NA
AUSTIN CHILDRENS ACADEM	PK	trans 1st	12310 RANCH ROAD 620 N	AUSTIN	78750	512.331.2075	https://austinchildrensacademy.org/	100	
AUSTIN CHILDREN'S MONTESSOR	1	1st	8807 MANCHACA RD	AUSTIN	78748	512.291.5522	http://montessoriaustin.com	40	2.6
AUSTIN CLASSICAL SCHOOL		4th	6301 WOODROW AVE	AUSTIN	78757	512.215.2692	www.austinclassical.org	67	14.5
AUSTIN INTERNATIONAL SCHOOL		5th	4001 ADELPHI LN	AUSTIN	78727	512.331.7806	www.austininternationalschool.org	212	9.9
		7th	7300 HART LN	AUSTIN	78731	512.735.8350	http://austinjewishacademy.org	126	7.7
AUSTIN MONTESSORI SCHOOI AUSTIN MONTESSORI SCHOOL, GAINS CREEK CAMPUS		9th	5006 SUNSET TRL 5677 OAK BLVD	AUSTIN	78745 78735	512.892.0253 512.892.0826	www.austinmontessori.org	350 NA	12.1 N/
AUSTIN MONTESSORI SCHOOL, GREAT NORTHERN CAMPUS			6817 GREAT NORTHERN BLVD	AUSTIN	78757	512.892.0828	www.austinmontessori.org www.austinmontessori.org	NA	N/
BANNOCKBURN CHRISTIAN ACADEM	1	5th	7100 BRODIE LN	AUSTIN	78745	512.892.2706	www.bcaaustin.org	94	10.3
BLUEBONNET MONTESSORI SCHOOL OF LAKEWA		3rd	15099 DEBBA DR	AUSTIN	78734	512.266.6626	www.bluebonnetmontessori.com	58	10.0
CALVARY EPISCOPAL SCHOOL		5th	PO BOX 626	BASTROP	78602	512.321.1610	www.calvaryschool.net	121	12.1
CAPITOL SCHOOL OF AUSTIN	I PK	4th	2011 W KOENIG LN	AUSTIN	78756	512.467.7006	www.capitolschool.com	40	5.9
CASNER CHRISTIAN ACADEM		1st	3838 STECK AVE	AUSTIN	78759	512.453.6605	www.casnerchristian.org	84	10.2
CATHEDRAL SCHOOL OF ST MAR	1	8th	910 SAN JACINTO BLVD	AUSTIN	78701	512.476.1480	www.smcschoolaustin.org	188	8.3
CEDAR PARK MONTESSORI SCHOOL		6th	400 E WHITESTONE BLVD	CEDAR PARK	78613	512.259.8495	www.cedarparkmontessori.com	NA	N/
CEDARS MONTESSORI SCHOOL		6th	9704 CIRCLE DR	AUSTIN	78736	512.288.1245	www.cedarsmontessori.com	NA	N/
CHILDREN'S SCHOOL, THE CITY SCHOOI		1st 8th	2825 HANCOCK DR 1844 TERI RD	AUSTIN	78731 78744	512.453.1126 512.416.7744	http://thechildrensschool.org/ www.citvschooltexas.com	149 NA	15.0
CLEARVIEW SUDBURY SCHOOL			1507 WILSHIRE BLVD	AUSTIN	78722	512.416.7744	http://clearviewsudburvschool.org/	40	12.0
COMMUNITY MONTESSORI SCHOOL		6th	500 PLEASANT VALLEY DR	GEORGETOWN	78626	512.863.7920	http://community-montessori.org	145	11.0
GIRLS' SCHOOL OF AUSTIN	1	8th	2007 MCCALL RD	AUSTIN	78703	512.478.7827	www.thegirlsschool.org	145	8.8
GREATER CALVARY ACADEM	KG	5th	6510 BERKMAN DR	AUSTIN	78723	512.454.6170	www.greatercalvaryschools.net	11	4.2
HEADWATERS SCHOOL-CREEK CAMPUS	KG	5th	9607 BRODIE LN	AUSTIN	78748	512.804.2708	www.headwaters.org	174	15.1
HEBREW ACADEMY PREPARATORY SCHOOL OF AUSTIN		8th	2127 W PARMER LN	AUSTIN	78727	512.977.0770	www.hebrewprepschool.com	NA	6.0
HOLY FAMILY CATHOLIC SCHOOL		8th	9400 NEENAH AVE	AUSTIN	78717	512.246.4455	www.holyfamilycs.org	515	18.5
HOLY WORD CHRISTIAN ACADEMY	5th	8th	10601 BLUFF BEND DR	AUSTIN	78753	512.836.0660	www.holyword.net	8	8.0
INTERNATIONAL SCHOOL OF TEXAS	РК	5th	4402 HUDSON BEND	AUSTIN	78734	512.351.3403	www.internationalachaalaftayaa.aam	68	4.9
JOULE SCHOOL, THE		5th	7200 CREEKSIDE DR A	AUSTIN	78752	818.925.6853	www.internationalschooloftexas.com www.iouleschool.com	28	4.9
		our		////////	10102	010.020.0000	mmjourcontointoint	20	0.0
KINGDOM HEIGHTS CHRISTIAN SCHOOL	РК	7th	14 CHISHOLM TRL	ROUND ROCK	78681	512.255.7676	www.covenantcommunitvschools.org	58	6.0
KIRBY HALL SCHOOL	. PK	11th	306 W 29TH ST	AUSTIN	78705	512.474.1770	www.khs.com	91	6.3
LOCKHART MONTESSORI SCHOOI	. PK	4th	610 WESTWOOD RD	LOCKHART	78644	512.398.5745	www.lockhartmontessori.com	51	9.1
MAGELLAN INTERNATIONAL SCHOOL, THE	1	8th	7938 GREAT NORTHERN BLVD.	AUSTIN	78757	512.782.2327	www.magellanschool.org	455	7.9
MAGNOLIA SCHOOL, THE	PK	3rd	2903 RR 620 NORTH	AUSTIN	78734	512.266.9620	www.themagnoliaschoolatx.com	56	3.8
	DI	0.1	004 514 005		70000	540 000 0054	https://marimontmontessoripreschool.		5.0
MARIMONT MONTESSORI SCHOOI MARIPOSA MONTESSORI SCHOOI		2nd	801 FM 685 3338 PAISANO TRAIL	PFLUGERVILLE	78660 78745	512.990.2351 512.428.4280	<u>net/</u>	113 106	5.8
MARIPOSA MORIESSON SCHOOL MASTER'S SCHOOL, THE		6th	1664 CENTER POINT RD	SAN MARCOS	78666	512.428.4280	www.mariposamontessori.com www.mastersschool.org	82	8.1
MONTESSORI SCHOOL OF THE EPIPHAN	1		13709 W HWY 71	BEE CAVE	78738	512.263.8050	http://msteaustin.org/	7	3.5
OUR SAVIOR LUTHERAN SCHOOL		3rd	1513 E YAGER LN	AUSTIN	78753	512.283.9600	www.oslaustin.org	53	3.3
PARAGON PREPARATORY INC	KG	8th	2001 W KOENIG LN	AUSTIN	78756	512.459.5040	www.paragonprep.com	210	9.3
PARKSIDE COMMUNITY SCHOOL	. PK	6th	3207 W SLAUGHTER LN	AUSTIN	78748	512.472.2559	www.parksidecommunityschool.org	135	6.7
PROGRESS SCHOOL	Ungraded	Ungraded	2200 JUSTIN LN.	AUSTIN	78757	512.680.4559	http://progressschoolaustin.org/	10	5.8
								19	
RAWSON-SAUNDERS-AUSTIN AREA SCHOOL FOR DYSLEXICS									
		10th	2614A EXPOSITION BLVD	AUSTIN	78703	512.476.8382	www.rawson-saunders.org	153	2.8
REDEEMER LUTHERAN SCHOOL	. PK	8th	1500 W ANDERSON LN	AUSTIN	78757	512.451.6478	www.redeemerschool.net	153 508	2.8 14.4
SAN MARCOS ADVENTIST JUNIOR ACADEM	PK KG	8th 10th	1500 W ANDERSON LN PO BOX 801	AUSTIN SAN MARCOS	78757 78667	512.451.6478 512.392.9475	www.redeemerschool.net www.smaja.org	153 508 74	2.8 14.4 12.3
	PK KG PK	8th	1500 W ANDERSON LN	AUSTIN	78757	512.451.6478	www.redeemerschool.net www.smaja.org www.scostx.org	153 508	2.8
SAN MARCOS ADVENTIST JUNIOR ACADEM SANTA CRUZ CATHOLIC SCHOOL	PK KG PK	8th 10th 8th	1500 W ANDERSON LN PO BOX 801 PO BOX 160	AUSTIN SAN MARCOS BUDA	78757 78667 78610	512.451.6478 512.392.9475 512.312.2137	www.redeemerschool.net www.smaja.org www.sccstx.org www.sapientiamontessori.com	153 508 74 244	2.8 14.4 12.3 9.7
SAN MARCOS ADVENTIST JUNIOR ACADEM SANTA CRUZ CATHOLIC SCHOOL	PK KG PK	8th 10th 8th	1500 W ANDERSON LN PO BOX 801 PO BOX 160	AUSTIN SAN MARCOS BUDA	78757 78667 78610	512.451.6478 512.392.9475 512.312.2137	www.redeemerschool.net www.smaja.org www.scostx.org	153 508 74 244	2.8 14.4 12.3 9.7
SAN MARCOS ADVENTIST JUNIOR ACADEM SANTA CRUZ CATHOLIC SCHOOI SAPIENTIA MONTESSORI SCHOOI	PK KG PK PK	8th 10th 8th 6th	1500 W ANDERSON LN PO BOX 801 PO BOX 160 1220 COTTONWOOD CREEK TRAIL	AUSTIN SAN MARCOS BUDA CEDAR PARK	78757 78667 78610 78613	512.451.6478 512.392.9475 512.312.2137 512.260.2261	www.redeemerschool.net www.smaja.org www.scostv.org www.scoolinthehills.com/steiner- canch/ www.schoolinthehills.com/steiner- canch/ www.smithacademyaustin.com	153 508 74 244 NA	2.8 14.4 12.3 9.7 NA
SAN MARCOS ADVENTIST JUNIOR ACADEM SANTA CRUZ CATHOLIC SCHOOI SAPIENTIA MONTESSORI SCHOOI SCHOOL IN THE HILLS SMITH ACADEM ST AUSTIN CATHOLIC SCHOOI	РК КG РК РК РК	8th 10th 8th 6th 6th 8th	1500 W ANDERSON LN PO BOX 801 PO BOX 160 1220 COTTONWOOD CREEK TRAIL 10819 RANCH ROAD 2222 11530 MANCHACA RD, BLDG 5 1911 SAN ANTONIO ST	AUSTIN SAN MARCOS BUDA CEDAR PARK AUSTIN AUSTIN AUSTIN	78757 78667 78610 78613 78730 78748 78705	512.451.6478 512.392.9475 512.312.2137 512.260.2261 512.266.8180 512.282.7739 512.477.3751	www.redeemerschool.net www.smaja.org www.scostv.org www.sapientiamontessori.com www.schoolinthehills.com/steiner- ranch/ www.schoolinthehills.com/steiner- ranch/ www.smithacademyaustin.com www.staustin.org	153 508 74 244 NA 210 NA 216	2.8 14.4 12.3 9.7 NA 5.0 NA 13.9
SAN MARCOS ADVENTIST JUNIOR ACADEM SANTA CRUZ CATHOLIC SCHOOI SAPIENTIA MONTESSORI SCHOOI SCHOOL IN THE HILLS SMITH ACADEM ST AUSTIN CATHOLIC SCHOOI ST FRANCIS SCHOOI	РК КG РК РК РК РК	8th 10th 8th 6th 6th 8th 8th	1500 W ANDERSON LN PO BOX 801 PO BOX 160 1220 COTTONWOOD CREEK TRAIL 10819 RANCH ROAD 2222 11530 MANCHACA RD, BLDG 5 1911 SAN ANTONIO ST 300 E HUNTLAND DR	AUSTIN SAN MARCOS BUDA CEDAR PARK AUSTIN AUSTIN AUSTIN AUSTIN	78757 78667 78610 78613 78730 78748 78705 78752	512.451.6478 512.392.9475 512.312.2137 512.260.2261 512.266.8180 512.282.7739 512.477.3751 512.454.0848	www.redeemerschool.net www.smaja.org www.scostv.org www.scoolinthehills.com/steiner- ranch/ www.schoolinthehills.com/steiner- ranch/ www.smithacademy.ustin.com www.staustin.org www.strancis-school.org	153 508 74 244 NA 210 NA 210 NA 216 403	2.8 14.4 9.7 9.7 5.0 5.0 13.9 9.4
SAN MARCOS ADVENTIST JUNIOR ACADEM SANTA CRUZ CATHOLIC SCHOOI SAPIENTIA MONTESSORI SCHOOI SCHOOL IN THE HILLS SMITH ACADEM ST AUSTIN CATHOLIC SCHOOI ST FRANCIS SCHOOI ST GABRIEL'S CATHOLIC SCHOOI	- РК КG РК РК РК РК РК - РК	8th 10th 8th 6th 6th 6th 8th 8th	1500 W ANDERSON LN PO BOX 801 PO BOX 160 1220 COTTONWOOD CREEK TRAIL 10819 RANCH ROAD 2222 11530 MANCHACA RD, BLDG 5 1911 SAN ANTONIO ST 300 E HUNTLAND DR 2500 WIMBERLY LN	AUSTIN SAN MARCOS BUDA CEDAR PARK AUSTIN AUSTIN AUSTIN AUSTIN	78757 78667 78610 78613 78730 78748 78705 78752 78752 78735	512.451.6478 512.392.9475 512.312.2137 512.260.2261 512.266.8180 512.282.7739 512.477.3751 512.454.0848 512.327.7755	www.redeemerschool.net www.smaja.org www.scostv.org www.schoolinthehills.com/steinet ranch/ www.smithacademyaustin.com www.statustin.org www.stfrancis-school.org www.sgs-austin.org	153 508 74 244 NA 210 NA 210 NA 216 403 457	2.8 14.4 12.3 9.7 5.0 5.0 13.9 13.9 9.4 8.3
SAN MARCOS ADVENTIST JUNIOR ACADEM SANTA CRUZ CATHOLIC SCHOOL SAPIENTIA MONTESSORI SCHOOL SCHOOL IN THE HILLS SMITH ACADEM ST AUSTIN CATHOLIC SCHOOL ST GABRIEL'S CATHOLIC SCHOOL ST HELEN CATHOLIC SCHOOL	- РК КG РК РК РК РК РК РК	8th 10th 8th 6th 6th 8th 8th 8th 8th	1500 W ANDERSON LN PO BOX 801 PO BOX 160 1220 COTTONWOOD CREEK TRAIL 10819 RANCH ROAD 2222 11530 MANCHACA RD, BLDG 5 1911 SAN ANTONIO ST 300 E HUNTLAND DR 2500 WIMBERLY LN 2700 E UNIVERSITY AVE	AUSTIN SAN MARCOS BUDA CEDAR PARK AUSTIN AUSTIN AUSTIN AUSTIN AUSTIN AUSTIN GEORGETOWN	78757 78667 78610 78613 78730 78748 78705 78752 78752 78735 78626	512.451.6478 512.392.9475 512.312.2137 512.260.2261 512.266.8180 512.282.7739 512.477.3751 512.454.0848 512.327.7755 512.868.0744	www.redeemerschool.net www.smaja.org www.scapientiamontessori.com www.schoolinthehills.com/steiner- canch/ www.schoolinthehills.com/steiner- mach/ www.sthithacademyaustin.com www.staustin.org www.stfrancis-school.org www.stfrancis-school.org www.stfrancis-school.org	153 508 74 244 NA 210 NA 210 NA 216 403 457 171	2.8 14.4 12.3 9.7 5.0 5.0 13.9 9.4 8.3 8.3 11.8
SAN MARCOS ADVENTIST JUNIOR ACADEMN SANTA CRUZ CATHOLIC SCHOOL SAPIENTIA MONTESSORI SCHOOL SCHOOL IN THE HILLS SMITH ACADEMN ST AUSTIN CATHOLIC SCHOOL ST GABRIEL'S CATHOLIC SCHOOL ST GABRIEL'S CATHOLIC SCHOOL ST IGNATIUS MARTYR SCHOOL	- РК КG РК РК РК РК РК РК	8th 10th 8th 6th 6th 8th 8th 8th 8th 8th	1500 W ANDERSON LN PO BOX 801 PO BOX 160 1220 COTTONWOOD CREEK TRAIL 10819 RANCH ROAD 2222 11530 MANCHACA RD, BLDG 5 1911 SAN ANTONIO ST 300 E HUNTLAND DR 2500 WIMBERLY LN 2700 E UNIVERSITY AVE 120 W OLTORF ST	AUSTIN SAN MARCOS BUDA CEDAR PARK AUSTIN AUSTIN AUSTIN AUSTIN GEORGETOWN AUSTIN	78757 78667 78610 78613 78730 78748 78705 78752 78755 78755 78735 78626 78704	512.451.6478 512.392.9475 512.312.2137 512.260.2261 512.266.8180 512.282.7739 512.477.3751 512.454.084 512.327.7755 512.660.0744 512.442.8547	www.redeemerschool.net www.smaja.org www.scstv.org www.sapientiamontessori.com www.schoolinthebills.com/steiner- anch/ www.schoolinthebills.com/steiner- anch/ www.staustin.org www.staustin.org www.staustin.org www.staustin.org www.staustin.org www.staustin.org	153 508 74 244 NA 210 NA 210 NA 216 403 457 171 237	2.6 14.4 12.3 9.7 9.7 5.0 NA 13.5 9.4 8.3 11.8 12.6
SAN MARCOS ADVENTIST JUNIOR ACADEM SANTA CRUZ CATHOLIC SCHOOL SAPIENTIA MONTESSORI SCHOOL SCHOOL IN THE HILLS SMITH ACADEM ST AUSTIN CATHOLIC SCHOOL ST GABRIEL'S CATHOLIC SCHOOL ST HELEN CATHOLIC SCHOOL ST IGNATIUS MARTYR SCHOOL ST LOUIS CATHOLIC SCHOOL ST LOUIS CATHOLIC SCHOOL	- PK KG PK PK PK PK PK PK PK	8th 10th 8th 6th 6th 8th 8th 8th 8th 8th	1500 W ANDERSON LN PO BOX 801 PO BOX 160 1220 COTTONWOOD CREEK TRAIL 10819 RANCH ROAD 2222 11530 MANCHACA RD, BLDG 5 1911 SAN ANTONIO ST 300 E HUNTLAND DR 2500 WIMBERLY LN 2700 E UNIVERSITY AVE 120 W OLTORF ST 2114 SAINT JOSEPH BLVD	AUSTIN SAN MARCOS BUDA CEDAR PARK AUSTIN AUSTIN AUSTIN AUSTIN GEORGETOWN AUSTIN AUSTIN	78757 78667 78610 78613 78730 78748 78705 78752 78755 78626 78704 78757	512.451.6478 512.392.9475 512.312.2137 512.260.2261 512.260.2261 512.260.8180 512.282.7739 512.477.3751 512.454.0848 512.327.7755 512.868.0744 512.442.8547 512.614.6622	www.redeemerschool.net www.smaja.org www.scopientiamontessori.com www.schoolinthehills.com/steiner- earch/ www.sthatenerschool.org www.staustin.org www.staustin.org www.staustin.org www.staustin.org www.staustin.org www.staustin.org www.staustin.org www.staustin.org www.staustin.org www.staustin.org www.staustin.org	153 508 74 244 NA 210 NA 210 403 457 171 171 237 228	2.0 14.4 12.5 9.7 9.7 5.0 NA 13.9 9.7 8.3 11.1 11.1 12.0 101
SAN MARCOS ADVENTIST JUNIOR ACADEMN SANTA CRUZ CATHOLIC SCHOOL SAPIENTIA MONTESSORI SCHOOL SCHOOL IN THE HILLS SMITH ACADEMN ST AUSTIN CATHOLIC SCHOOL ST GABRIEL'S CATHOLIC SCHOOL ST HELEN CATHOLIC SCHOOL ST IGNATIUS MARTYR SCHOOL	- PK KG PK PK PK PK PK PK PK PK PK	8th 10th 8th 6th 6th 8th 8th 8th 8th 8th	1500 W ANDERSON LN PO BOX 801 PO BOX 160 1220 COTTONWOOD CREEK TRAIL 10819 RANCH ROAD 2222 11530 MANCHACA RD, BLDG 5 1911 SAN ANTONIO ST 300 E HUNTLAND DR 2500 WIMBERLY LN 2700 E UNIVERSITY AVE 120 W OLTORF ST 2114 SAINT JOSEPH BLVD 520 WASHBURN ST	AUSTIN SAN MARCOS BUDA CEDAR PARK AUSTIN AUSTIN AUSTIN AUSTIN GEORGETOWN AUSTIN	78757 78667 78610 78613 78730 78748 78705 78752 78755 78755 78735 78626 78704	512.451.6478 512.392.9475 512.312.2137 512.260.2261 512.266.8180 512.282.7739 512.477.3751 512.454.0848 512.327.7755 512.868.0744 512.442.8547 512.614.6622 512.365.1431	www.redeemerschool.net www.smaja.org www.scstv.org www.sapientiamontessori.com www.schoolinthebills.com/steiner- anch/ www.schoolinthebills.com/steiner- anch/ www.staustin.org www.staustin.org www.staustin.org www.staustin.org www.staustin.org www.staustin.org	153 508 74 244 NA 210 NA 210 NA 216 403 457 171 237	2.0 14.4 12.3 9.7 NA 5.0 NA 13.0 9.4 8.3 111.4 12.0 10.4 6.5
SAN MARCOS ADVENTIST JUNIOR ACADEM SANTA CRUZ CATHOLIC SCHOOL SAPIENTIA MONTESSORI SCHOOL SCHOOL IN THE HILLS SMITH ACADEM ST AUSTIN CATHOLIC SCHOOL ST GABRIEL'S CATHOLIC SCHOOL ST IGNATIUS MARTYR SCHOOL ST IGNATIUS MARTYR SCHOOL ST LOUIS CATHOLIC SCHOOL ST MARY'S CATHOLIC SCHOOL	- PK KG PK PK PK PK PK PK PK PK PK	8th 10th 8th 6th 6th 8th 8th 8th 8th 8th 8th	1500 W ANDERSON LN PO BOX 801 PO BOX 160 1220 COTTONWOOD CREEK TRAIL 10819 RANCH ROAD 2222 11530 MANCHACA RD, BLDG 5 1911 SAN ANTONIO ST 300 E HUNTLAND DR 2500 WIMBERLY LN 2700 E UNIVERSITY AVE 120 W OLTORF ST 2114 SAINT JOSEPH BLVD	AUSTIN SAN MARCOS BUDA CEDAR PARK AUSTIN AUSTIN AUSTIN AUSTIN AUSTIN AUSTIN AUSTIN AUSTIN AUSTIN AUSTIN AUSTIN	78757 78667 78610 78613 78730 78748 78705 78755 78755 78626 78704 78757 76574	512.451.6478 512.392.9475 512.312.2137 512.260.2261 512.260.2261 512.260.8180 512.282.7739 512.477.3751 512.454.0848 512.327.7755 512.868.0744 512.442.8547 512.614.6622	www.redeemerschool.net www.smaja.org www.scostv.org www.scostv.org www.schoolinthehills.com/steiner- anch/ www.schoolinthehills.com/steiner- anch/ www.straincom www.strancis.echool.org www.strancis.echool.org www.strancis.echool.org www.strancis.org www.strains.org www.strains.org www.strains.org www.strains.org	153 508 74 244 NA 210 NA 210 403 457 171 237 228 125	2 14 12 9 5 NV 13 13 13 13 11 12 10 6 5
SAN MARCOS ADVENTIST JUNIOR ACADEMN SANTA CRUZ CATHOLIC SCHOOL SAPIENTIA MONTESSORI SCHOOL SCHOOL IN THE HILLS SMITH ACADEMN ST AUSTIN CATHOLIC SCHOOL ST GABRIEL'S CATHOLIC SCHOOL ST IGNATIUS MARTYR SCHOOL ST IGNATIUS MARTYR SCHOOL ST JAUS CATHOLIC SCHOOL ST MARY'S CATHOLIC SCHOOL ST MARY'S CATHOLIC SCHOOL ST MARY'S CATHOLIC SCHOOL	- РК КG РК РК РК РК РК РК РК РК РК	8th 10th 8th 6th 6th 8th 8th 8th 8th 8th 8th 8th	1500 W ANDERSON LN PO BOX 801 PO BOX 160 1220 COTTONWOOD CREEK TRAIL 10819 RANCH ROAD 2222 11530 MANCHACA RD, BLDG 5 1911 SAN ANTONIO ST 300 E HUNTLAND DR 2500 WIMBERLY LN 2700 E UNIVERSITY AVE 120 W OLTORF ST 2114 SAINT JOSEPH BLVD 520 WASHBURN ST 610 FOWZER ST	AUSTIN SAN MARCOS BUDA CEDAR PARK AUSTIN AUSTIN AUSTIN GEORGETOWN AUSTIN AUSTIN AUSTIN TAYLOR	78757 78667 78610 78613 78730 78748 78705 78755 78755 78626 78704 78757 76574 76574	512.451.6478 512.392.9475 512.312.2137 512.260.2261 512.266.8180 512.282.7739 512.477.375 512.454.0848 512.327.7755 512.868.0744 512.442.8547 512.614.6622 512.365.1431 512.365.6161	www.redeemerschool.net www.smaja.org www.schoolinthebills.com/steiner- ranch/ www.schoolinthebills.com/steiner- ranch/ www.schoolinthebills.com/steiner- ranch/ www.strithacademyaustin.org www.statisanciseschool.org www.st-ganatius.org www.st-ganatius.org www.st-ganatius.org www.st-ganatius.org www.st-ganatius.org www.st-ganatius.org www.st-ganatius.org www.st-ganatius.org www.st-ganatius.org www.st-ganatius.org www.st-ganatius.org www.st-ganatius.org www.st-ganatius.org	153 508 74 244 NA 210 NA 210 210 457 171 237 228 125 72	2. 14. 12. 9. N. 5. N. 13. 9. 8. 11. 12. 12. 10. 6. 5. 8.
SAN MARCOS ADVENTIST JUNIOR ACADEMN SANTA CRUZ CATHOLIC SCHOOL SAPIENTIA MONTESSORI SCHOOL SCHOOL IN THE HILLS SMITH ACADEMN ST AUSTIN CATHOLIC SCHOOL ST GABRIEL'S CATHOLIC SCHOOL ST GABRIEL'S CATHOLIC SCHOOL ST HELEN CATHOLIC SCHOOL ST LOUIS CATHOLIC SCHOOL ST PAUL LUTHERAN SCHOOL ST PAUL LUTHERAN SCHOOL ST STEPHEN'S EPISCOPAL SCHOOL ST STEPHEN'S EPISCOPAL SCHOOL ST THERESAS CATHOLIC SCHOOL	- РК - РК - РК - РК - РК - РК - РК - РК	8th 10th 8th 6th 6th 8th 8th 8th 8th 8th 8th 7th 8th 8th 8th	1500 W ANDERSON LN PO BOX 801 PO BOX 160 1220 COTTONWOOD CREEK TRAIL 10819 RANCH ROAD 2222 11530 MANCHACA RD, BLDG 5 1911 SAN ANTONIO ST 300 E HUNTLAND DR 2500 WIMBERLY LN 2700 E UNIVERSITY AVE 120 W OLTORF ST 2114 SAINT JOSEPH BLVD 520 WASHBURN ST 610 FOWZER ST 3407 RED RIVER ST 6000 FM 3237 4311 SMALL DR	AUSTIN SAN MARCOS BUDA CEDAR PARK AUSTIN AUSTIN AUSTIN AUSTIN GEORGETOWN AUSTIN TAYLOR TAYLOR AUSTIN WIMBERLEY AUSTIN	78757 78667 78610 78613 78730 78748 78705 78752 78755 78626 78704 78757 78574 78574 78575 786576 78705 78676	512.451.6478 512.392.9475 512.312.2137 512.260.2261 512.260.2261 512.260.2261 512.260.2261 512.260.2261 512.260.247.3751 512.454.0840 512.454.086.0744 512.452.65461 512.452.65461 512.472.3313 512.847.9857 512.451.7105	www.redeemerschool.net www.smaja.org www.scost.org www.scoolinthehills.com/steiner- anch/ www.schoolinthehills.com/steiner- anch/ www.staustin.org www.staustin.org www.staustin.org www.staustin.org www.staustin.org www.stain.org www.stain.org www.stain.org www.staustaylor.org www.stautylorschool.org www.stauludols.org www.stauludols.org www.stauludols.org	153 508 74 244 NA 210 NA 210 403 457 171 237 228 125 72 228 125 72 90 95 406	2. 14. 12. 9. NV 5. NV 13. 13. 13. 13. 13. 13. 13. 5. 8. 8. 8. 8. 5. 12. 12. 10. 10. 11. 12. 13. 13. 13. 13. 13. 13. 13. 13
SAN MARCOS ADVENTIST JUNIOR ACADEM SANTA CRUZ CATHOLIC SCHOOL SAPIENTIA MONTESSORI SCHOOL SCHOOL IN THE HILLS SMITH ACADEM ST AUSTIN CATHOLIC SCHOOL ST GABRIEL'S CATHOLIC SCHOOL ST GABRIEL'S CATHOLIC SCHOOL ST HELEN CATHOLIC SCHOOL ST LOUIS CATHOLIC SCHOOL ST LOUIS CATHOLIC SCHOOL ST PAUL LUTHERAN SCHOOL ST PAUL LUTHERAN SCHOOL ST STEPHEN'S EPISCOPAL SCHOOL ST THERESAS CATHOLIC SCHOOL ST THERESAS CATHOLIC SCHOOL ST THERESAS CATHOLIC SCHOOL	- РК - РК - РК - РК - РК - РК - РК - РК	8th 10th 8th 6th 8th 8th 8th 8th 8th 8th 8th 8th 8th 8	1500 W ANDERSON LN PO BOX 801 PO BOX 160 1220 COTTONWOOD CREEK TRAIL 10819 RANCH ROAD 2222 11530 MANCHACA RD, BLDG 5 1911 SAN ANTONIO ST 300 E HUNTLAND DR 2500 WIMBERLY LN 2700 E UNIVERSITY AVE 120 W OLTORF ST 2114 SAINT JOSEPH BLVD 520 WASHBURN ST 610 FOWZER ST 6000 FM 3237 4311 SMALL DR 4301 KELLY LN	AUSTIN SAN MARCOS BUDA CEDAR PARK AUSTIN AUSTIN AUSTIN AUSTIN AUSTIN GEORGETOWN AUSTIN AUSTIN TAYLOR TAYLOR TAYLOR AUSTIN WIMBERLEY AUSTIN PFLUGERVILLE	78757 78667 78610 78613 78730 78748 78705 78752 78755 78654 78654 78654 78654 78654 78654 78656 78705	512.451.6478 512.392.9475 512.312.2137 512.260.2261 512.260.2261 512.260.2261 512.260.2261 512.260.27739 512.477.3751 512.454.0848 512.327.7755 512.868.0744 512.442.8547 512.614.6622 512.365.1431 512.365.6161 512.72.335 512.447.9857 512.451.7105 512.763.2776	www.redeemerschool.net www.smaja.org www.scoolinthehills.com/steiner anch/ www.schoolinthehills.com/steiner anch/ www.sthatustin.org www.statancis.school.org www.strancis.school.org www.sthatustin.org	153 508 74 244 NA 210 NA 210 403 457 171 237 228 125 72 90 95 95 406 NA	2 14 12 9 N/ N/ 13 9 8 11 10 6 5 8 5 10 10 0 11 10 0 11 12 1 1 1 1 1
SAN MARCOS ADVENTIST JUNIOR ACADEM SANTA CRUZ CATHOLIC SCHOOL SAPIENTIA MONTESSORI SCHOOL SCHOOL IN THE HILLS SMITH ACADEM ST AUSTIN CATHOLIC SCHOOL ST GABRIEL'S CATHOLIC SCHOOL ST GABRIEL'S CATHOLIC SCHOOL ST IGNATIUS MARTYR SCHOOL ST JOUIS CATHOLIC SCHOOL ST PAUL LUTHERAN SCHOOL ST PAUL LUTHERAN SCHOOL ST STEPHEN'S EPISCOPAL SCHOOL ST THERESAS CATHOLIC SCHOOL ST THERESAS CATHOLIC SCHOOL ST THERESAS CATHOLIC SCHOOL ST THERESAS CATHOLIC SCHOOL ST ONEHILL CHRISTIAN ACADEM	РК КG РК РК РК РК РК РК РК РК РК РК	8th 10th 8th 6th 6th 8th 8th 8th 8th 8th 8th 8th 8th 8th 6th 8th 8th	1500 W ANDERSON LN PO BOX 801 PO BOX 160 1220 COTTONWOOD CREEK TRAIL 10819 RANCH ROAD 2222 11530 MANCHACA RD, BLDG 5 1911 SAN ANTONIO ST 300 E HUNTLAND DR 2500 WIMBERLY LN 2700 E UNIVERSITY AVE 120 W OLTORF ST 2114 SAINT JOSEPH BLVD 520 WASHBURN ST 610 FOWZER ST 6000 FM 3237 4311 SMALL DR 4301 KELLY LN 7415 MANCHACA RD	AUSTIN SAN MARCOS BUDA CEDAR PARK AUSTIN AUSTIN AUSTIN AUSTIN AUSTIN AUSTIN AUSTIN TAYLOR TAYLOR AUSTIN WIMBERLEY AUSTIN PFLUGERVILLE AUSTIN	78757 78667 78610 78613 78730 78748 78705 78755 78755 78674 78757 78574 78574 78574 78574 78574 78705 78676 78731 78666 78731 78660 78745	512.451.6478 512.392.9475 512.312.2137 512.260.2261 512.260.2261 512.260.2261 512.260.2261 512.262.7739 512.247.7351 512.454.0848 512.227.755 512.868.0744 512.442.8547 512.365.1431 512.365.1431 512.365.1431 512.365.1431 512.365.2776 512.7451.7105 512.763.2776 512.447.1447	www.redeemerschool.net www.smaja.org www.schoolinthebills.com/steiner- canch/ www.schoolinthebills.com/steiner- canch/ www.schoolinthebills.com/steiner- maximum and	153 508 74 244 NA 210 NA 210 403 457 171 237 228 125 72 90 95 95 95 95 406 NA NA	2.9 14.4 12.3 9.3.7 NA 13.3 9.4 8.3 11.4 13.3 9.4 8.3 11.4 12.4 10.4 6.5.5 5.5 5.5 5.5 12.3 NA NA
SAN MARCOS ADVENTIST JUNIOR ACADEMN SANTA CRUZ CATHOLIC SCHOOL SAPIENTIA MONTESSORI SCHOOL SCHOOL IN THE HILLS SMITH ACADEMN ST AUSTIN CATHOLIC SCHOOL ST FRANCIS SCHOOL ST FRANCIS SCHOOL ST GABRIES CATHOLIC SCHOOL ST HELEN CATHOLIC SCHOOL ST LOUIS CATHOLIC SCHOOL ST LOUIS CATHOLIC SCHOOL ST PAUL LUTHERAN SCHOOL ST PAUL LUTHERAN SCHOOL ST STEPHENS EPISCOPAL SCHOOL ST THERESAS CATHOLIC SCHOOL ST THERESAS CATHOLIC SCHOOL ST STEPHENS EPISCOPAL SCHOOL ST ONEHILL CHRISTIAN ACADEMN STRICKLAND CHRISTIAN SCHOOL	<ul> <li>PK</li> <li>KG</li> <li>KG</li> </ul>	8th 10th 8th 6th 6th 8th 8th 8th 8th 8th 8th 8th 8th 8th 8	1500 W ANDERSON LN PO BOX 801 PO BOX 160 1220 COTTONWOOD CREEK TRAIL 10819 RANCH ROAD 2222 11530 MANCHACA RD, BLDG 5 1911 SAN ANTONIO ST 300 E HUNTLAND DR 2500 WIMBERLY LN 2700 E UNIVERSITY AVE 120 W OLTORF ST 2114 SAINT JOSEPH BLYD 520 WASHBURN ST 610 FOWZER ST 610 FOWZER ST 6000 FM 3237 4311 SMALL DR 4301 KELLY LN 7415 MANCHACA RD 3901 BEE CAVE RD	AUSTIN SAN MARCOS BUDA CEDAR PARK AUSTIN AUSTIN AUSTIN AUSTIN AUSTIN GEORGETOWN GEORGETOWN AUSTIN AUSTIN TAYLOR TAYLOR AUSTIN WIMBERLEY AUSTIN PFLUGERVILLE AUSTIN WEST LAKE HILLS	78757 78667 78610 78613 78730 78748 78705 78752 78755 78626 78704 78574 78574 78574 78574 78574 78575 78676 78731 78660 78745 78746	512.451.6478 512.392.9475 512.312.2137 512.260.2261 512.260.2261 512.260.2261 512.260.2261 512.260.2261 512.262.7739 512.477.375 512.454.0848 512.327.775 512.868.0744 512.442.8547 512.461.6165 512.365.1431 512.365.6181 512.451.7105 512.763.2776 512.451.7105	www.redeemerschool.net www.smaja.org www.scstv.org www.scpolinthehills.com/steiner. (anch/ www.schoolinthehills.com/steiner. (anch/ www.statistin.org www.statistin.org www.stfrancis-school.org www.stfrancis-school.org www.stfrancis-school.org www.stfrancis-school.org www.stranzis-school.org www.stoaultaylorschool.org www.staultaylorschool.org www.staultaylorschool.org www.staultaylorschool.org www.staultaylorschool.org www.staultaylorschool.org www.staultaylorschool.org www.staveschool.org www.stateveschool.org www.staultaylorschool.org www.stoaelitchistianacademy.org www.stokandschool.com	153 508 74 244 NA 210 NA 210 403 457 171 237 228 125 72 228 125 72 90 95 406 NA NA NA	2.6 14.4 12.2 9.7.5 NA 5.0 13.5 9.4 8.5 11.8 12.6 10.4 6.5.5 5.5 5.5 5.5 5.2 12.3 NA NA 9.5 9.4 9.4 9.4 9.5 12.5 12.5 12.5 12.5 12.5 12.5 12.5 12
SAN MARCOS ADVENTIST JUNIOR ACADEM SANTA CRUZ CATHOLIC SCHOOL SAPIENTIA MONTESSORI SCHOOL SCHOOL IN THE HILLS SMITH ACADEM ST AUSTIN CATHOLIC SCHOOL ST GABRIEL'S CATHOLIC SCHOOL ST GABRIEL'S CATHOLIC SCHOOL ST IGNATIUS MARTYR SCHOOL ST JOUIS CATHOLIC SCHOOL ST PAUL LUTHERAN SCHOOL ST PAUL LUTHERAN SCHOOL ST STEPHEN'S EPISCOPAL SCHOOL ST THERESAS CATHOLIC SCHOOL ST THERESAS CATHOLIC SCHOOL ST THERESAS CATHOLIC SCHOOL ST THERESAS CATHOLIC SCHOOL ST ONEHILL CHRISTIAN ACADEM	- РК - РК - РК - РК - РК - РК - РК - РК	8th 10th 8th 6th 6th 8th 8th 8th 8th 8th 8th 8th 8th 8th 6th 8th 8th	1500 W ANDERSON LN PO BOX 801 PO BOX 160 1220 COTTONWOOD CREEK TRAIL 10819 RANCH ROAD 2222 11530 MANCHACA RD, BLDG 5 1911 SAN ANTONIO ST 300 E HUNTLAND DR 2500 WIMBERLY LN 2700 E UNIVERSITY AVE 120 W OLTORF ST 2114 SAINT JOSEPH BLVD 520 WASHBURN ST 610 FOWZER ST 6000 FM 3237 4311 SMALL DR 4301 KELLY LN 7415 MANCHACA RD	AUSTIN SAN MARCOS BUDA CEDAR PARK AUSTIN AUSTIN AUSTIN AUSTIN AUSTIN AUSTIN AUSTIN TAYLOR TAYLOR AUSTIN WIMBERLEY AUSTIN PFLUGERVILLE AUSTIN	78757 78667 78610 78613 78730 78748 78705 78755 78755 78674 78757 78574 78574 78574 78574 78574 78705 78676 78731 78666 78731 78660 78745	512.451.6478 512.392.9475 512.312.2137 512.260.2261 512.260.2261 512.260.2261 512.260.2261 512.262.7739 512.247.7351 512.454.0848 512.227.755 512.868.0744 512.442.8547 512.365.1431 512.365.1431 512.365.1431 512.365.1431 512.365.2776 512.7451.7105 512.763.2776 512.447.1447	www.redeemerschool.net www.smaja.org www.schoolinthebills.com/steiner- canch/ www.schoolinthebills.com/steiner- canch/ www.schoolinthebills.com/steiner- maximum and	153 508 74 244 NA 210 NA 210 403 457 171 237 228 125 72 90 95 95 95 95 406 NA NA	2.8 14.4 12.3 9.7 NA



### THE BEST COLLEGES IN TEXAS RANKED FOR 2019

These are the best four year colleges in Texas as ranked by CollegeSimply. This Texas ranking is a subset of our national ranking of the best colleges in America. Our ranking methodology is purely statistical and not subjective in nature. Measuring factors include but are not limited to: student body intellect as indicated by admission scores, graduation rate and admission selectivity. In order to be considered for the ranking, a school must offer four year undergraduate degrees, selectively admit students and be a non-profit institution. Leading the 2019 ranking as the best college in Texas is Rice University.





7,022		#21	
Location	Houston, Texas	Size	Mid-size
Online	rice.edu	Status	Non-profit
School Type	Private 4 Year	On Campus Housing	Yes
		Religious Affiliation	Undergrad/Graduate

Located in Houston, Texas, Rice University is a mid-size four year private college offering both undergrad and graduate programs. In the most recent statistical year 18,063 prospective students applied, and 2,864 were granted admission. Of those admitted 1,048 enrolled in the school. 6,697 students are enrolled on a full time basis, and 325 attend part time. In-state tuition for 2017/2018, excluding room and board, is \$44,900 plus fees of \$708. Rice is ranked 21 nationally in the CollegeSimply.com 2019 U.S. Colleges Ranking.



### Overview

51,525		<b>#74</b>	
Location	Austin, Texas	Size	Large
Online	utexas.edu	Status	Non-profit
School Type	Public 4 Year	On Campus Housing	Yes
		Religious Affiliation	Undergrad/Graduate

Located in Austin, Texas, The University of Texas at Austin is a large four year public college offering both undergrad and graduate programs. In the most recent statistical year \$1,033 prospective students applied, and 18,620 were granted admission. Of those admitted 8,381 enrolled in the school. 47,980 students are enrolled on a full time basis, and 3,545 attend part time. In-state tuition for 2017/2018, excluding room and board, is \$10,398 plus fees of \$0. UT Austin is ranked 74 nationally in the CollegeSimply.com 2019 U.S. Colleges Ranking.

Overview							
STUDENT POPULATION	4.	NATIONAL BANK					
1,396		#136					
Location	Georgetown,	Size	Small				
LOG HIGH							
LOUGHION	Texas	Status	Non-profit				
Online	Texas southwestern.edu	Status On Campus Housing	Non-profit Yes				

Located in Georgetown, Texas, Southwestern University is a small four year private college offering undergraduate programs. The school has a religious affiliation with the United Methodist faith. In the most recent statistical year 4,133 prospective students applied, and 1,783 were granted admission. Of those admitted 832 enrolled in the school. 1,367 students are enrolled on a full time basis, and 29 attend part time. In-state tuition for 2017/2018, excluding room and board, is \$40,560 plus fees of \$0. SU is ranked 136 nationally in the CollegeSimply.com 2019 U.S. Colleges Ranking.



17,059		#108	
Location	Waco, Texas	Size	Large
Online	baylor.edu	Status	Non-profit
School Type	Private 4 Year	On Campus Housing	Yes
Religious Affiliation	Baptist	Religious	Undergrad/Graduate

Located in Waco, Texas, Baylor University is a large four year private college offering both undergrad and graduate programs. The school has a religious affiliation with the Baptist faith. In the most recent statistical year 37,083 prospective students applied, and 14,422 were granted admission. Of those admitted 3,320 enrolled in the school. 16,308 students are enrolled on a full time basis, and 751 attend part time. In-state tuition for 2017/2018, excluding room and board, is 330,610 plus fees of \$4,180. Baylor is ranked 108 nationally in the CollegeSimply.com 2019 U.S.



### C

11,789 #107 Location Dallas, Texas Size Mid-size Online Status Non-profit smu.edu School Type Private 4 Year On Campus Yes Housing **Religious Affiliation** United Methodist Religious Undergrad/Graduate Affiliation

Located in Dallas, Texas, Southern Methodist University is a mid-size four year private college offering both undergrad and graduate programs. The school has a religious affiliation with the United Methodist faith. In the most recent statistical year 13,128 prospective students applied, and 6,402 were granted admission. Of those admitted 1,423 enrolled in the school. 9,053 students are enrolled on a full time basis, and 2,736 attend part time. In-state tuition for 2017/2018, excluding room and board, is \$46,594 plus fees of \$5,904. SMU is ranked 107 nationally in the CollegeSimply.com 2019 U.S. Colleges Ranking.

	ity University		
Overview			
STUDENT POPULAT	ON	NATIONAL BANK	
2,571		#86	
Location	San Antonio, Texas	Size	Small
Online	trinity.edu	Status	Non-profit
School Type	Private 4 Year	On Campus Housing	Yes
Religious	Presbyterian Church	ricesing	
Affiliation	(USA)	Religious Affiliation	Undergrad/Graduate

Located in San Antonio, Texas, Trinity University is a small four year private college offering both undergrad and graduate programs. The school has a religious afiliation with the Presbyterian Church (USA) faith. In the most recent statistical year 7,663 prospective students applied, and 2,946 were granted admission. Of those admitted 642 enrolled in the school. 2,469 students are enrolled on a full time basis, and 102 attend part time. In-state tuition for 2017/2018, excluding room and board, is \$40,728 plus fees of \$616. Tinity is ranked 86 nationally in the CollegeSimply.com 2019 U.S. Colleges Ranking.



Texas State University

### Overview

Large Non-profit

Yes

Undergrad/Graduate

### 38,666

Location	San Marcos, Texas	Size	Large
Online	txstate.edu	Status	Non-profit
School Type	Public 4 Year	On Campus Housing	Yes
		Religious Affiliation	Undergrad/Graduate

Located in San Marcos, Texas, Texas State University is a large four year public college offering both undergrad and graduate programs. In the most recent statistical year 24,277 prospective students applied, and 17,717 were granted admission. Of those admitted 5,874 enrolled in the school. 30,599 students are enrolled on a full time basis, and 8,067 attend part time. In-state tuition for 2017/2018, excluding room and board, is \$7,548 plus fees of \$2,437. Texas State is ranked 556 nationally in the CollegeSimply.com 2019 U.S. Colleges Ranking

Saint Edward's University

Located in College Station, Texas, Texas A & M University College Station is a large four year public college offering both undergrad and graduate programs. In the most recent statistical year 36,669 prospective students applied, and 25,866 were granted admission. Of those admitted 11,639 enrolled in the school. 58,523 students are enrolled on a full time basis, and 9,406 attend part time. In-state tu on for 2017/2018, excluding room and board, is \$7,883 plus fees of \$3,351. Texas A&M is ranked 170 nationally in the CollegeSimply.com 2019 U.S. Col

#170

Size

Status

On Campus

Housing Religious

Affiliation

67,929

College Station, Texas

tamu.edu

Public 4 Year

Location

School Type

Online





Located in Lubbock, Texas, Texas Tech University is a large four year public college offering both undergrad and graduate programs. In the most recent statistical year 25,207 prospective students applied, and 17,438 were granted admission. Of those admitted 5,883 enrolled in the school. 31,239 students are enrolled on a full time basis, and 5,757 attend part time. In-state tuition for 2017/2018, excluding room and board, is \$6,432 plus fees of \$2,428. Texas Tech University is ranked 387 nationally in the CollegeSimply.com 2019 U.S. Colleges Ranking



Located in Fort Worth, Texas, Texas Christian University is a mid-size four year private college offering both undergrad and graduate programs. The school has a religious affiliation with the Christian Church (Disciples of Christ) faith. In the most recent statistical year 19,740 prospective students applied, and 8,110 were granted admission. Of those admitted 1,955 enrolled in the school. 10,092 students are enrolled on a full time basis, and 397 attend part time. In-state tuition for 2017/2018, excluding room and board, is \$44,670 plus fees of \$90. TCU is ranked 123 nationally in the CollegeSimply.com 2019 U.S. Colleges Rar

4,447		#440	
Location	Austin, Texas	Size	Mid-size
Online	stedwards.edu	Status	Non-profit
School Type	Private 4 Year	On Campus	Yes
Religious Affiliation	Roman Catholic	Housing	
		Religious	Undergrad/Graduate

Located in Austin, Texas, Saint Edward's University is a mid-size four year private college offering both undergrad and graduate programs. The school has a religious affiliation with the Roman Catholic faith. In the most recent statistical year 5,519 prospective students applied, and 4,646 were granted admission. Of those admitted 793 enrolled in the school, 3.681 students are enrolled on a full time basis, and 766 75 entoined in the school, 5,001 students are endued on a full time basis, and attend part time. In-state tuition for 2017/2018, excluding room and board, is \$42,550 plus fees of \$750. St. Edward's University- St. Edward's is ranked 440 nationally in the CollegeSimply.com 2019 U.S. Colleges Ranki

Austin College

STUDI	INT POPULATION	
1,	228	

#140

Location	Sherman, Texas	Size	Small
Online	austincollege.edu	Status	Non-profit
School Type	Private 4 Year	On Campus	Yes
Religious	Presbyterian Church	Housing	
Affiliation	(USA)	Religious Affiliation	Undergrad/Graduate

Located in Sherman, Texas, Austin College is a small four year private college offering both undergrad and graduate programs. The school has a religious affiliation with the Presbyterian Church (USA) faith. In the most recent statistical year 3,545 prospective students applied, and 1,849 were granted admission. Of those admitted 332 enrolled in the school. 1,218 students are enrolled on a full time basis, and 10 attend part time. In-state tuition for 2017/2018, excluding room and board, is \$38,615 plus fees of \$185. Austin College is ranked 140 nationally in the CollegeSimply.com 2019 U.S. aes Ranking





# TOOLS

TO HELP YOU



### STAND OUT FROM THE CROWD

WWW.AUSTINTITLE.COM

This product is being provided as a general service to the community at large without the condition of the referral of title insurance business. Austin Title makes no express or implied warranty with respect to the information contained herein and accepts no liability for the consequences of any actions taken on the basis of said information.