

261 Mountain View Dr Colchester, VT 05446 License #: TLAB0030 802-767-7256 info@onwardanalytics.biz

Certificate of Analysis

Client Name: Gaston Weed Company

License Number: MANU0044

Sample ID: VT1794

Sample Name: 1:1 Distillate

Sample Lot:

Sample Matrix: Solvent Extraction Concentrates

Date Received: 5/26/2023 Date Reported: 6/5/2023 Date Tested: 6/1/2023



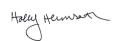
Total Cannabinoids					
% mg/g					
Total THC:	19.187	191.868			
Total CBD:	51.021	510.206			
Total Cannabinoids:	72.277	722.768			

Total theoretical CBD % = (CBD%) + (CBDA% * 0.877) Total theoretical THC % = (delta-9-THC%) + (THCA% * 0.877)

Potency

Standard potency analysis utilizing High Performance Liquid Chromatography (HPLC; SOP-024-OA) | Test ID: #3412

Analyte	%	mg/g	LOD (mg/g)	LOQ (mg/g)
CBDV	< LOQ	< LOQ	0.0008	0.0040
CBDVA	ND	ND	0.0001	0.0040
THCV	ND	ND	0.0016	0.0049
CBDA	ND	ND	0.0002	0.0040
CBD	51.0206	510.206	0.0008	0.0040
CBG	2.0694	20.694	0.0009	0.0040
CBGA	ND	ND	0.0001	0.0040
THCVA	ND	ND	0.0002	0.0040
CBN	< LOQ	< LOQ	0.0004	0.0040
CBCVA	ND	ND	0.0004	0.0040
D9 THC	19.1868	191.868	0.0016	0.0049
D8 THC	ND	ND	0.0012	0.0040
CBNA	ND	ND	0.0002	0.0040
D10 THC	ND	ND	0.0004	0.0040
CBC	< LOQ	< LOQ	0.0003	0.0040
THCA	< LOQ	< LOQ	0.0002	0.0040
CBCA	ND	ND	0.0002	0.0040







261 Mountain View Dr Colchester, VT 05446 License #: TLAB0030 802-767-7256 info@onwardanalytics.biz

Certificate of Analysis

Client Name: Gaston Weed Company

License Number: MANU0044

Sample ID: OA1643

Sample Name: CBD Distillate

Sample Lot: R&D

Sample Matrix: Solvent Extraction Concentrates

Date Received: 5/11/2023 Date Reported: 5/19/2023



Potency

Standard potency analysis utilizing High Performance Liquid Chromatography (HPLC; SOP-024-0A) | Test ID: #3127

Analyte	%	mg/g	LOD (mg/g)	LOQ (mg/g)
CBDV	0.5075	5.075	0.0008	0.0040
CBDVA	ND	ND	0.0001	0.0040
THCV	ND	ND	0.0016	0.0049
CBDA	ND	ND	0.0002	0.0040
CBD	63.2444	632.444	0.0008	0.0040
CBG	< LOQ	< LOQ	0.0009	0.0040
CBGA	ND	ND	0.0001	0.0040
THCVA	ND	ND	0.0002	0.0040
CBN	ND	ND	0.0004	0.0040
CBCVA	ND	ND	0.0004	0.0040
D9 THC	3.5592	35.592	0.0016	0.0049
D8 THC	ND	ND	0.0012	0.0040
CBNA	ND	ND	0.0002	0.0040
D10 THC	ND	ND	0.0004	0.0040
CBC	ND	ND	0.0003	0.0040
THCA	< LOQ	< LOQ	0.0002	0.0040
CBCA	ND	ND	0.0002	0.0040

Total Cannabinoids				
	%	mg/g		
Total THC:	3.559	35.592		
Total Cannabinoids:	67.311	673.111		

Total theoretical THC % = (delta-9-THC%) + (THCA% * 0.877)







Pesticides Pass

Residual pesticide analysis utilizing Liquid Chromatography – Mass Spectrometry (LC-MSMS; SOP-070-0A) - Limit units: ppm | Test ID: #3129

Analyte	Pass/Fail	Result (ppm)	Limit (ppm)	LOD (ppm)	LOQ (ppm)
Abamectin B1a	Pass	ND	0.10000	0.00156	0.01560
Abamectin B1b	Pass	ND	0.10000	0.00011	0.00110
Acephate	Pass	ND	0.10000	0.00168	0.01680
Acequinocyl	Pass	ND	0.10000	0.00167	0.01670
Azoxystrobin	Pass	ND	0.10000	0.00168	0.01680
Bifenazate	Pass	ND	0.10000	0.00167	0.01670
Bifenthrin	Pass	ND	3.00000	0.00167	0.01670
Carbaryl	Pass	ND	0.50000	0.00167	0.01670
Chlorpyrifos	Pass	ND	0.04000	0.00167	0.01670
Cypermethrin	Pass	ND	1.00000	0.00168	0.01680
Etoxazole	Pass	ND	0.10000	0.00168	0.01680
Imazalil	Pass	ND	0.04000	0.00167	0.01670
Imidacloprid	Pass	ND	5.00000	0.00166	0.01660
Myclobutanil	Pass	ND	0.10000	0.00167	0.01670
Spinosyn A	Pass	ND	0.10000	0.00120	0.01199
Spinosyn D	Pass	ND	0.10000	0.00042	0.00415
Pyrethrins	Pass	ND	0.50000	0.00022 0.00498 *	0.00072 0.00015 *

^{*} Pyrethrins action limit represents sum of isomers I & II


Residual Solvents

Pass

Residual solvents and processing chemicals analysis utilizing Headspace Gas Chromatography – Mass Spectrometry (HS-GC-MS; SOP-010-0A) - Limit units: $\mu g/g$ | Test ID: #3128

Analyte	Pass/Fail	Result (ppm)	Limit	LOD (ppm)	LOQ (ppm)
Acetone	Pass	< LOQ	5000.000	17.008	51.538
Acetonitrile	Pass	< LOQ	410.000	4.017	12.172
Benzene	Pass	< LOQ	2.000	0.163	0.495
Chloroform	Pass	< LOQ	60.000	0.489	1.482
Ethanol	Pass	< LOQ	5000.000	44.183	133.887
Heptanes (total)	Pass	< LOQ	5000.000	62.270	188.696
Hexanes (total)	Pass	< LOQ	290.000	1.322	4.005
Isopropyl Alcohol	Pass	< LOQ	5000.000	2.364	7.162
Methanol	Pass	< LOQ	3000.000	27.126	82.201
Methylene Chloride	Pass	< LOQ	600.000	4.046	12.260
Toluene	Pass	< LOQ	890.000	6.317	19.143
Xylenes (total)	Pass	< LOQ	2170.000	19.426 14.858 *	58.868 45.024 *
Additional Solvent Analytes					
Propane	Pass	< LOQ	5000.000	110.712	335.490
2-Methylpropane	Pass	< LOQ	5000.000	150.773	456.887
2,2-Dimethylbutane	Pass	< LOQ	5000.000	2.869	8.693
2,3-Dimethylbutane	Pass	< LOQ	5000.000	1.944	5.892
n-Butane	Pass	< LOQ	5000.000	152.350	461.667
2-Methylpentane	Pass	< LOQ	5000.000	1.664	5.042
3-Methylpentane	Pass	< LOQ	5000.000	2.056	6.231
Isopentane	Pass	< LOQ	5000.000	137.828	417.661
n-Pentane	Pass	< LOQ	5000.000	136.677	414.172
Neopentane	Pass	< LOQ	5000.000	28.431	86.154

^{*} Xylenes action limit represents sum of m,p-Xylene and o-Xylene



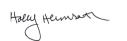




Heavy Metals PASS

Heavy metals analysis utilizing Inductively Coupled Plasma Mass Spectrometry (ICP-MS; SOP-072-0A) - Limit units: µg/kg | Test | D: #3130

Analyte	Pass/Fail	Result (ug/kg)	Limit	LOD (ug/kg)	LOQ (ug/kg)
Arsenic	PASS	< LOQ	1.500	0.00130	0.050
Cadmium	PASS	< LOQ	0.500	0.00002	0.050
Lead	PASS	< LOQ	1.000	0.00095	0.050
Mercury	PASS	< LOQ	1.500	0.00020	0.050







261 Mountain View Dr Colchester, VT 05446 License #: TLAB0030 802-767-7256 info@onwardanalytics.biz

Certificate of Analysis

Client Name: Gaston Weed Company

License Number: MANU0044

Sample ID: OA1642

Sample Name: Distillate

Sample Lot: MANU0044-010-01

Sample Matrix: Solvent Extraction Concentrates

Date Received: 5/11/2023 Date Reported: 5/19/2023



Potency

Standard potency analysis utilizing High Performance Liquid Chromatography (HPLC; SOP-024-0A) | Test ID: #3123

Analyte	%	mg/g	LOD (mg/g)	LOQ (mg/g)
CBDV	ND	ND	0.0008	0.0040
CBDVA	ND	ND	0.0001	0.0040
THCV	< LOQ	< LOQ	0.0016	0.0049
CBDA	ND	ND	0.0002	0.0040
CBD	0.8293	8.293	0.0008	0.0040
CBG	3.0023	30.023	0.0009	0.0040
CBGA	ND	ND	0.0001	0.0040
THCVA	ND	ND	0.0002	0.0040
CBN	0.8011	8.011	0.0004	0.0040
CBCVA	ND	ND	0.0004	0.0040
D9 THC	75.9538	759.538	0.0016	0.0049
D8 THC	< LOQ	< LOQ	0.0012	0.0040
CBNA	ND	ND	0.0002	0.0040
D10 THC	ND	ND	0.0004	0.0040
CBC	1.6713	16.713	0.0003	0.0040
THCA	ND	ND	0.0002	0.0040
CBCA	ND	ND	0.0002	0.0040

Total Cannabinoids					
% mg/g					
Total THC:	75.954	759.538			
Total Cannabinoids:	82.258	822.578			

Total theoretical THC % = (delta-9-THC%) + (THCA% * 0.877)







Pesticides Pass

Residual pesticide analysis utilizing Liquid Chromatography – Mass Spectrometry (LC-MSMS; SOP-070-0A) - Limit units: ppm | Test ID: #3125

Analyte	Pass/Fail	Result (ppm)	Limit (ppm)	LOD (ppm)	LOQ (ppm)
Abamectin B1a	Pass	ND	0.10000	0.00156	0.01560
Abamectin B1b	Pass	ND	0.10000	0.00011	0.00110
Acephate	Pass	ND	0.10000	0.00168	0.01680
Acequinocyl	Pass	ND	0.10000	0.00167	0.01670
Azoxystrobin	Pass	ND	0.10000	0.00168	0.01680
Bifenazate	Pass	ND	0.10000	0.00167	0.01670
Bifenthrin	Pass	ND	3.00000	0.00167	0.01670
Carbaryl	Pass	ND	0.50000	0.00167	0.01670
Chlorpyrifos	Pass	ND	0.04000	0.00167	0.01670
Cypermethrin	Pass	ND	1.00000	0.00168	0.01680
Etoxazole	Pass	ND	0.10000	0.00168	0.01680
Imazalil	Pass	ND	0.04000	0.00167	0.01670
Imidacloprid	Pass	ND	5.00000	0.00166	0.01660
Myclobutanil	Pass	< LOQ	0.10000	0.00167	0.01670
Spinosyn A	Pass	ND	0.10000	0.00120	0.01199
Spinosyn D	Pass	ND	0.10000	0.00042	0.00415
Pyrethrins	Pass	ND	0.50000	0.00022 0.00498 *	0.00072 0.00015 *

^{*} Pyrethrins action limit represents sum of isomers I & II

Residual Solvents

Pass

Residual solvents and processing chemicals analysis utilizing Headspace Gas Chromatography – Mass Spectrometry (HS-GC-MS; SOP-010-OA) - Limit units: $\mu g/g$ | Test ID: #3124

Analyte	Pass/Fail	Result (ppm)	Limit	LOD (ppm)	LOQ (ppm)
Acetone	Pass	< LOQ	5000.000	17.008	51.538
Acetonitrile	Pass	< LOQ	410.000	4.017	12.172
Benzene	Pass	< LOQ	2.000	0.163	0.495
Chloroform	Pass	< LOQ	60.000	0.489	1.482
Ethanol	Pass	< LOQ	5000.000	44.183	133.887
Heptanes (total)	Pass	< LOQ	5000.000	62.270	188.696
Hexanes (total)	Pass	< LOQ	290.000	1.322	4.005
Isopropyl Alcohol	Pass	< LOQ	5000.000	2.364	7.162
Methanol	Pass	< LOQ	3000.000	27.126	82.201
Methylene Chloride	Pass	< LOQ	600.000	4.046	12.260
Toluene	Pass	< LOQ	890.000	6.317	19.143
Xylenes (total)	Pass	< LOQ	2170.000	19.426 14.858 *	58.868 45.024 *
dditional Solvent Analytes	;				
Propane	Pass	< LOQ	5000.000	110.712	335.490
2-Methylpropane	Pass	< LOQ	5000.000	150.773	456.887
2,2-Dimethylbutane	Pass	< LOQ	5000.000	2.869	8.693
2,3-Dimethylbutane	Pass	< LOQ	5000.000	1.944	5.892
n-Butane	Pass	< LOQ	5000.000	152.350	461.667
2-Methylpentane	Pass	< LOQ	5000.000	1.664	5.042
3-Methylpentane	Pass	< LOQ	5000.000	2.056	6.231
Isopentane	Pass	< LOQ	5000.000	137.828	417.661
n-Pentane	Pass	< LOQ	5000.000	136.677	414.172
Neopentane	Pass	< LOQ	5000.000	28.431	86.154

^{*} Xylenes action limit represents sum of m,p-Xylene and o-Xylene







Heavy Metals PASS

Heavy metals analysis utilizing Inductively Coupled Plasma Mass Spectrometry (ICP-MS; SOP-072-0A) - Limit units: µg/kg | Test |D: #3126

Analyte	Pass/Fail	Result (ug/kg)	Limit	LOD (ug/kg)	LOQ (ug/kg)
Arsenic	PASS	< LOQ	1.500	0.00130	0.050
Cadmium	PASS	< LOQ	0.500	0.00002	0.050
Lead	PASS	< LOQ	1.000	0.00095	0.050
Mercury	PASS	< L00	1.500	0.00020	0.050



