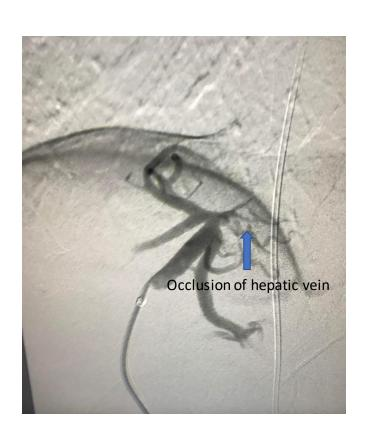
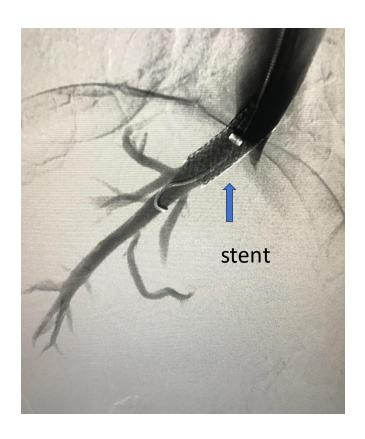


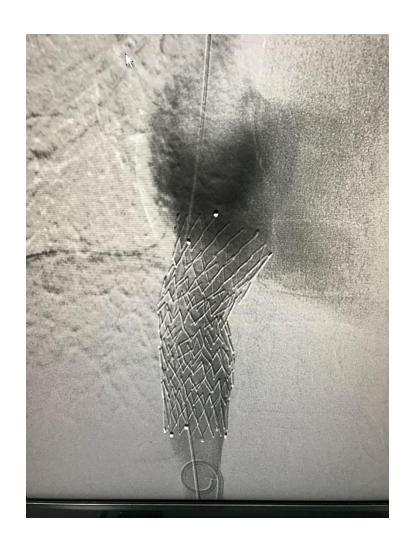
24/ M with right hepatic vein stenosis. Hepatic vein stent done





21/M with membranous IVC occlusion. IVC stent done





20/F. Occluded all hepatic veins with ostial stenosis of hypertrphied caudate lobe vein. Accessory hepatic vein (caudate lobe vein) stenting.

