GOING TO GRADE 2

A parent guide to the Ontario Curriculum



Dear Parents,
We know that this year has been hard. Moving back and forth between online and in-person learning was challenging for both students and educators. This guide is meant to serve as a blueprint for your child's learning. Inside you will find the essential learning goals for your child's grade level.

What's Included:



- Curriculum Essentials
- Strategies for Emerging & Excelling students
- Complimentary Resources



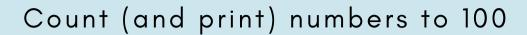






MATH

YOUR CHILD SHOULD KNOW HOW TO..



My child is struggling:

Have your child count using the hundreds chart

See Appendix 2.1 for hundreds

My child is excelling:

Present your child with a random number, have them continue to count from that number

Add and subtract numbers to 10

My child is struggling:

Have your child use small objects (buttons, marbles, lego etc.) to help them add and subtract

My child is excelling:

Practice adding and subtracting numbers up to 20

See Appendix 2.2 flash cards

Recognize 2D & 3D shapes

My child is struggling:

Review 2D shapes and discuss the 2D shapes that make 3D shapes

My child is excelling:

Count the sides, vertices and edges of 3D shapes

See Appendix 2.3 for info sheet

Create size, shape and colour patterns

My child is struggling:

Practice sound patterns with your child (e.g. clap, clap, stomp, clap, clap, stomp)

My child is excelling:

Have your child create and label more complex patterns (ABB,, ABC, ABBC etc.)

Skip count by 2's, 5's & 10's

My child is struggling:

Print out the hundreds chart in Appendix 2.1, colour in the numbers you are skip counting by

My child is excelling:

Skip count by a more difficult number (3s, 20s etc.)

LITERACY

YOUR CHILD SHOULD KNOW HOW TO ..

Spell sight words and high frequency words

My child is struggling:

Practice Kindergarten Dolch words

See Appendix 2.4 for Dolch Words

My child is excelling:

Practice reading and spelling Grade 2 Dolch words

Write 2 complete sentences in response a writing prompt

My child is struggling:

Have your child draw a picture **first**, describe the picture to you orally, and then write about the picture

My child is excelling:

Write 3-4 sentences in response to 1 prompt

See Appendix 2.5 writing prompts

for blend sound



Read DRA levels 14-16

My child is struggling:

Read with your child, at their recommended level, daily. Review and utilize the decoding strategies provided

My child is excelling:

Read more challenging texts with your child. Your child must read 95% of the words independently before moving on

Identify the main idea of a story read to them

My child is struggling:

Review the story's characters and what they did in the story

My child is excelling:

Ask your child to identify the beginning, middle and end of the story

See

for blend 2.7

Read and recognize blend sounds

My child is struggling:

<u>Click here</u> or search, "Jack Hartman Diagraphs" on YouTube and watch them with your child

My child is excelling:

Create words using blend sounds


2.1

Hundreds Chart

1	2	3	4	5	6	7	8	9	10
11	12	13	14	15	16	17	18	19	20
21	22	23	24	25	26	27	28	29	30
31	32	33	34	35	36	37	38	39	40
41	42	43	44	45	46	47	48	49	50
51	52	53	54	55	56	57	58	59	60
61	62	63	64	65	66	67	68	69	70
71	72	73	74	75	76	77	78	79	80
81	82	83	84	85	86	87	88	89	90
91	92	93	94	95	96	97	98	99	100

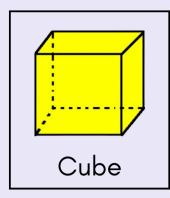
2.2

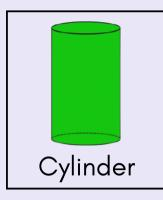
2D Shapes

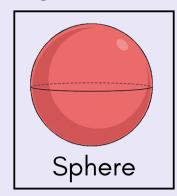




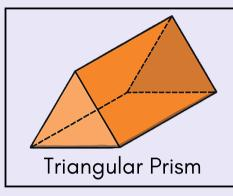
3D Shapes

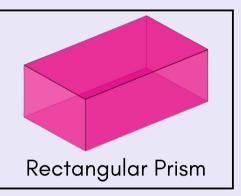


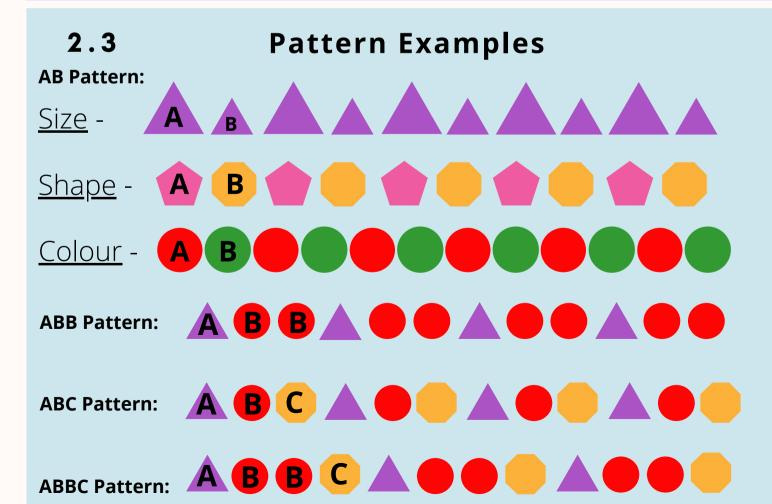












2.4

Dolch Sight Words

Kindergarten (Struggling)

		\ \ \	<i>,</i>	
all	am	are	at	
ate	ate be		brown	
but	came	did	do	
eat	four	get	good	
have	he	into	like	
must	new	no	now	
on	our	out	please	
pretty	ran	ride	saw	
say	she	SO	soon	
that	there	they	this	
too under		want	was	
well	went	what	white	
who	will	with	yes	

Grade 1

after	again	an	any	
as	ask	by	could	
every	fly	from	give	
going	had	has	her	
him	his	how	just	
know	let	live	may	
of	old	once	open	
over	put	round	some	
stop	take	thank	them	
then	think	walk	were	
when				

Grade 2 (Excelling)

always	around	because	been	before	best	both	buy
call	cold	does	don't	fast	first	five	found
gave	goes	green	its	made	many	off	or
pull	read	right	sing	sit	sleep	tell	their
these	those	upon	us	use	very	wash	which
why	wish	work	would	write	your		

2.5 Writing Prompts

- What is your favourite thing to do on a rainy day?
- If you could travel anywhere in the world where would you go?
- What is your favourite book?
- If you could have a superpower what would it be?
- What is something you are really good at?
- If you made dinner for your family what would you make?
- What is something you like to do that makes you happy?
- If you had three wishes what would you wish for?
- How can you be kind to a friend?
- What is your favourite song to dance to?
- If you could invent anything, what would it be?
- What is something you are talented at doing?

2.6 DRA & Decoding Strategies

What is DRA?

The *Developmental Reading Assessment* is an individualized reading assessment tool that educators use to evaluate children's growth in reading performance over time.

*The reading level expectations outlined are based on TDSB recommendations. If you have levelled readers at that use a different system use this <u>correlation</u> <u>chart</u> to see what DRA level they are.

Decoding Strategies

Eagle Eye

Look at the picture. Think, "What is in the the picture that starts with the beginning letter?"

Lips the Fish

Get your mouth ready! Say the beginning sound.

Stretchy Snake

Slowly stretch each letter sound to make the word.

Tryin' Lion

Try to re-read the sentence. Think, "What makes sense?"

Flippy Dolphin

Flip the vowel sound.



and the short sounds

Chunky Monkey

Break the word into chunks you already know ship = sh - i - p

Skippy Frog

Skip the tricky word. Read to the end.



2.7

Blend Sounds

Ch		Sh		Т	h	Wh	
ch ain	lun ch	sh ed	fi sh	th orn	clo th	wh ale	why
ch air	ben ch	sh ip	ca sh	th ink	too th	wheel	wh eat
ch ips	mar ch	sh ark	ru sh	th ree	brea th	wh at	wh en
ch icken	bea ch	sh eet	wi sh	th ank	mon th	wh irl	wh isk
ch erry	cat ch	sh op	di sh	th ing	dep th	wh ip	wh istle
ch in	tou ch	sh ut	ma sh	th ick	nin th	wh ite	wh ere

ABOUT GREEN DUPATTA CHARITABLE ORGANIZATION



Green Dupatta is a non-profit dedicated to creating spaces that educate, empower, and advance sustainable development.

We work with project participants to co-create community based structures and programs centred around education, empowerment and environmental sustainability.

To learn more visit: https://greendupatta.com

PAST PROJECTS

Guyana

- Community centre restoration
- Creation of community garden

India

- Well & shower enclosure for the village of Devdaspur
- Water harvesting & Irrigation
 System in Varanasi
- Community Garden & Recycling program
- Student scholarships

Canada

• Furnishing Minds Program

Trinidad

• Flash flood relief care packages

HOW YOU CAN HELP

Click here to donate!



Click to follow us on Social Media







Click here to check out our YouTube Series!

