

GROWATT NEW ENERGY TECHNOLOGY CO.,LTD

No.28 Guangming Road, Longteng Community, Shiyan, Bao' an District, Shenzhen, P.R.China.

 T: + 86 755 2747 1900
 F: + 86 755 2749 1460

 E: info@ginverter.com
 W: www.ginverter.com

≫GR-CA-013-03

Growaring tomorrow



www.ginverter.com





MTL-string technology Leading Transformerless full - range product Convection without fan High power density High quality production

Safe internal DC switch protection

Simple

Compact design with light weight Easily accessible front wiring compartment

Communication

RS485 RS232 WIFI GPRS PV monitoring system

High yield

Maximum efficiency over 99.06% MPPT efficiency over 99.5%

Contents I

$A/_{07-11}$

Single Phase Inverter

07/ Growatt 1000-S / 1500-S / 2000-S / 3000-S

- 09/ Growatt 2500MTL-S / 3000MTL-S
- 11/ Growatt 3600MTL-S / 4200MTL-S / 5000MTL-S / 5500MTL-S



B/15-17 Three Phase Inverter

15/ Growatt 10000UE / 12000UE / 18000UE / 20000UE 17/ Growatt 30000TL3-S / 33000TL3-S / 40000TL3-S



C/21-23 Storage Product 21/ Growatt SP1000/SP2000/SP3000

23/ Growatt GBLI2701/GBLI5001



D/27-37 Monitoring System

- 27/ ShineVision
- 29/ ShineWiFi
- 31/ ShineGPRS / Shine3G
- 33/ ShineWebBox
- 35/ ShineServer
- 37/ ShinePhone





A New Milestone for Photovoltaic

As the CEO of Growatt New Energy, I am very honored to recommend our excellent team, our high-efficient and cost-effective inverters and smart energy management system and other supporting service to all the partners.

Known by all the customers, Growatt is a new energy company based on an R&D team with 10 years experience in PV and power industry. Growatt team has always been committed to more cost-effective new energy product design and maintains sustainable progress. The technology and product performance has been assessed A level by world first-class certification company and EPC company.

From 2010, Growatt start the R&D and sales for the photovoltaic inverter, until now Growatt has reached an installation of 2.7GW worldwide, quickly growing as the world leading supplier of cost-effective inverters with high efficiency.

Growatt has a full production line of inverters from 1kW to 1.26MW, together with our smart energy management system, which are applicable for residential & commercial roof and ground plants. In

residential application, Growatt provides more efficient and lighter inverters, winning a more extensive global market coverage compared with competitors, while offering simple and more intelligent experience for home users. In utility scale and large power station, more stable and effective inverters together with smart energy management system, also give customers more cost competitive advantage.

Together with the efficient inverters, Growatt provides every customer excellent pre-sales and after-sales service, to ensure the matching products for customized demands, perfect product application service, and prompt maintenance guide. For customers, Growatt is more than just a supplier, but a more reliable partner.

About Growatt

Growatt New Energy Technology Co., Ltd was established on May 2010, a professional and vigorous new energy company focusing on photovoltaic inverters. Until now, Growatt has reached over 2.7GW installation worldwide, famous as a world leading manufacturer of cost-effective photovoltaic inverters with high efficiency.

Our Products

Growatt offers a full line of solar inverters from 1KW to 1.26MW, together with our smart energy monitoring and managing systems, which are completely applicable for residential, commercial roof, utility-scale plant, and small off-grid system. Until now, Growatt has reached over 2.7GW installation in Europe, America, Africa, and Asia Pacific. To be worth raising, Growatt has been the largest inverter exporter for 5 years, being the most popular Chinese inverter supplier in international market.

Our Achievement

At the start of 2012, Sequoia Capital and China Merchants have invested in Growatt strategically, which is the basis for the high and stable development of Growatt. With the excellent performance in both domestic and international market, Growatt has been awarded with some honorable titles, like "TOP 5 Inverter Suppliers in China" "2013 Top 10 Enterprises of Innovation in China" "Equipment China–Award of Innovation Product Pioneer" "2014 Top 10 String Inverter Manufactures in China" "2015 Top 10 String Inverter Manufactures in China"

Growatt, with big steps, is developing to be the Growatt Group, which will consist of 6 business departments, i.e. 1–40kW string inverters, 100kW–1.26MW central inverters, solar system EPC, electric vehicle charger, backup energy system, and investment business dept., and determined into be the leader in the power electronics industry.



Our R&D and Service Team

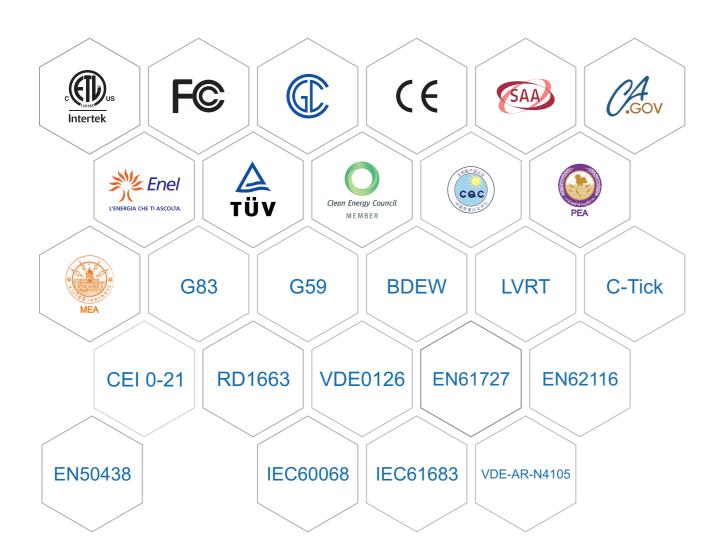
With a R&D team more than 100 engineers, 40% of the staff, who has been deeply engaged in the photovoltaic industry for 10 years, Growatt takes the mission to increase the inverter availability and efficiency, putting continuous innovation to make Growatt inverter easier for installation and operation, and more cost-effective for solar plant construction.

Other than the R&D team, building an elite service team is Growatt's another goal. In Growatt, service is not only the basic principle, but also blends into the hearts of the staff, and reflects in the daily work of everyone. In order to improve the service system worldwide, Growatt has established branch offices in Frankfurt, Sydney, Los Angeles, Shenzhen, Hongkong, and Beijing.





Certification



With world-class components suppliers

Growatt chooses world-class suppliers to ensure the high quality of its products. With top-class partners Growatt provides inverters with high quality and efficiency to the whole world.

Mos IGBT







A/Single Phase Inverter

)-S / 1500-S / 2000-S / 3000-S)MTL-S / 3000MTL-S)MTL-S / 4200MTL-S / 5000MTL-S / 5500MTL-S

Growatt 1000-S / 1500-S / 2000-S / 3000-S

Leading - edge Technology

- Maximum efficiency of 97.6% and wide input voltage range
- Internal DC switch
- Transformerless GT topology
- Compact design
- Ethernet / RF technology / Wi-Fi
- Sound control
- Easy installation
- Comprehensive Growatt warranty program



99% 98% 97% 96% 95% 94% 93% 92% 91%

0% 10% 20% 30% 40% 50% 60%

70% 80%

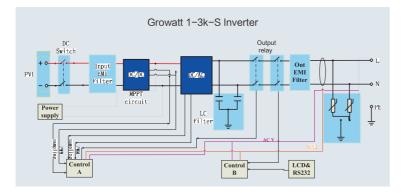
90%

250V

100%

Growatt 1500-S efficiency

Growatt 1-3k -S topology



Datasheet	Growatt 1000-S	Growatt 1500-S	Growatt 2000-S	Growatt 3000-S
Input data (DC)				
Max. recommended PV power (for module STC)	1300W	1900W	2300W	3400W
Max. DC voltage	450V	450V	450V	550V
Start voltage	80V	80V	80V	80V
PV voltage range	70V-450V	70V-450V	70V-450V	70V-550V
MPP work voltage range/ nominal voltage	70V-450V/180V	70V-450V/250V	70V-450V/360V	70V-550V/360V
Full load dc voltage range	110V-400V	175V-400V	200V-400V	250V-500V
Max. input current	10A	10A	11A	13A
Max. input current per string	10A	10A	11A	13A
Number of independent MPP trackers /strings per MPP tracker	1/1	1/1	1/1	1/2
Output (AC)				
Rated AC output power	1000W	1600W	2000W	3000W
Max. AC power	1000W	1650W	2000W	3000W
Max. output current	4.7A	7.8A	9.5A	14.3A
AC nominal voltage; range	220,230,240V; 180Vac-280Vac	220,230,240V; 180Vac-280Vac	220,230,240V; 180Vac-280Vac	220,230,240V; 180Vac-280Vac
AC grid frequency; range	50,60 Hz; ± 5 Hz	50,60 Hz;±5 Hz	50,60 Hz; ± 5 Hz	50,60 Hz; ± 5 Hz
Power factor	1	1	1	1
THDI	<3%	<3%	<3%	<3%
AC connection	Single phase	Single phase	Single phase	Single phase
Efficiency			•	
Max. efficiency	97.4%	97.4%	97.4%	97.6%
Euro weighted efficiency	96.5%	97%	97%	97.3%
MPPT efficiency	99.5%	99.5%	99.5%	99.5%
Protection Devices				
DC reverse polarity protection	yes	yes	yes	Ves
DC switch rating for each MPPT	opt	opt	opt	opt
Output over current protection	yes	yes	yes	yes
Output over voltage protection-varistor	yes	yes	yes	yes
Ground fault monitoring	yes	yes	yes	yes
Grid monitoring	yes	yes	yes	yes
Integrated all – pole sensitive	yes	yes	yes	yes
leakage current monitoring unit	yes	yes	yes	yes
General Data				
Dimensions (W / H / D) in mm	271*267*142	271*267*142	271*267*142	271*320*142
Weight	6.1KG	6.1KG	6.1KG	8.8KG
Operating temperature range	- 25℃ +60℃ with derating above 45℃			
Noise emission (typical)	≤25 dB(A)	≤25 dB(A)	≤25 dB(A)	≤25 dB(A)
Altitude	2000m without derating	2000m without derating	2000m without derating	2000m without derating
Self-Consumption night	<0.5 W	<0.5 W	<0.5 W	<0.5 W
Topology	Transformerless	Transformerless	Transformerless	Transformerless
Cooling concept	Natural	Natural	Natural	Natural
Environmental Protection Rating	IP 65	IP 65	IP 65	IP 65
Relative humidity	100%	100%	100%	100%
Features				
DC connection	H4	H4	H4	H4
AC connection	Connector	Connector	Connector	Connector
Display	LCD	LCD	LCD	LCD
Interfaces: RS232/ RF/ Wi-Fi/ LAN/ GPRS	yes/ opt/ opt/ opt/ opt			
Warranty: 5 years / 10 years	yes /opt	yes /opt	yes /opt	yes /opt
Certificates and Approvals				

CE, VDE 0126-1-1, IEC62109, G83, As4777, AS/NZS 3100, CE10-21, VDE AR-N4105, EN50438, CQC

90% 89%

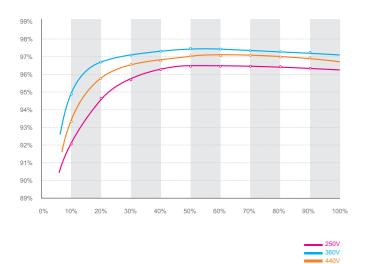
Growatt 2500 MTL-S / 3000 MTL-S

Leading – edge Technology

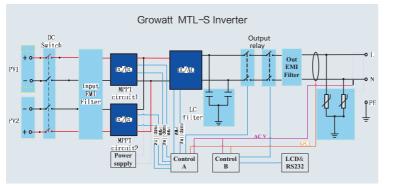
- Double MPPT Tracker, MPPT tracking accuracy more than 99.5%
- Max. Efficiency 97.6%, European Efficiency 97.4%
- Integrated DC switch for added safety protection
- Transformerless design and high power density, offer lighter and more convenient installation
- 5 years standard warranty
- Power factor continuously adjustable
- Flexible communication connection, support RF, WiFi, LAN
- Comply with European, Asia–Pacific safety regulations



Growatt 3000MTL-S efficiency



Growatt 2.5-3k MTL-S topology



Datasheet	Growatt 2500 MTL-S	Growatt 3000 MTL-S
Input Data		
Max. DC power	2900W	3500W
Max. DC voltage	500∨	500V
Start voltage	100V	100V
PV voltage range	70V - 500V	70V - 500V
MPPT work voltage range/nominal voltage	80V-500V/360V	80V-500V/360V
Full load dc voltage range	130V - 450V	160V - 450V
Number of independent MPP inputs /strings per MPP input	2/1	2/1
Max. input current of tracker A /tracker B	10A / 10A	10A / 10A
Max. input current per string of tracker A/tracker B	10A / 10A	10A / 10A
Output (AC)		
Rated AC output power	2500W	3000W
Max. AC power	2500VA	3000VA
Max. output current	11.3A	13.6A
AC nominal voltage; range	220V/230V/240V; 180V - 280V	220V/230V/240V; 180V - 280V
AC grid frequency; range	50,60Hz; ± 5 Hz	50,60Hz;±5 Hz
Power factor	1	1
THDI	<3%	<3%
AC connection	Single phase	Single phase
Efficiency		
Max.efficiency	97.6%	97.6%
Euro-eta	97%	97%
MPPT efficiency	99.5%	99.5%
Protection Devices		
DC reverse polarity protection	yes	yes
DC switch for each MPPT	yes	yes
Output over current protection	yes	yes
Output overvoltage protection	yes	yes
-varistor	yes	yes
Ground fault monitoring		
Grid monitoring Integrated all-pole sensitive	yes	yes
leakage current monitoring unit	yes	yes
General Data		
Dimensions (W / H / D)	355/419/138 mm	355/419/138 mm
Weight	14kg	14kg
Operating temperature range	−25 ° C +60 ° C	-25 ° C +60 ° C
Noise emission (typical)	≤25 dB(A)	≤ 25 dB(A)
Self-Consumption (night)	< 0.5 W	< 0.5 W
Topology	Transformerless	Transformerless
Cooling concept	Natural	Natural
Environmental Protection Rating	IP 65	IP 65
Altitude	2000m without derating	2000m without derating
Relative Humidity	100%	100%
Features		
DC connection	H4/MC4(opt)	H4/MC4(opt)
AC connection	Connector	Connector
Display	LCD	LCD
Interfaces: RS232/RF/ WiFi/LAN/GPRS	yes / opt / opt / opt	yes / opt / opt / opt / opt
Warranty: 5 years / 10 years	yes / opt	yes / opt
Certificates and Approvals		

CE, IEC62109, G83, VDE0126-1-1, G59, AS4777, AS/NZS 3100, CEI0-21, VDE-AR-N4105, EN50438, CQC

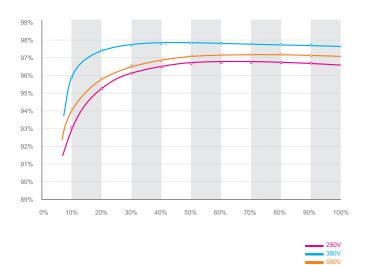
Growatt 3600MTL-S/4200MTL-S/5000MTL-S /5500MTL-S

Leading – edge Technology

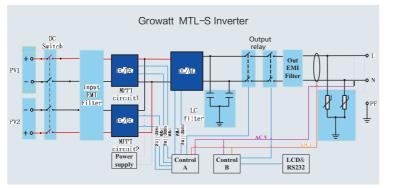
- Double MPPT Tracker, MPPT tracking accuracy more than 99.5%
- Max. Efficiency 97.6%, European Efficiency 97.4%
- Integrated DC switch for added safety protection
- Transformerless design and high power density, offer lighter and more convenient installation
- 5 years standard warranty
- Power factor continuously adjustable
- Flexible communication connection, support RF, WiFi, LAN
- Comply with European, Asia–Pacific safety regulations



Growatt 5500MTL-S efficiency



Growatt 3.6-5.5k MTL-S topology



Datasheet	Growatt 30001011L-S	Growatt 4200MTL-S	Growatt SUUUIVITE-S	Growatt 5500MT
Input Data				
Max. DC power	4100W	4800W	5300W	5750W
Max. DC voltage	550V	550V	550V	550V
Start voltage	100V	100V	100V	100V
PV voltage range	70V-550V	70V-550V	70V-550V	70V-550V
MPPT work voltage range / nominal voltage	80V-550V/360V	80V-550V/360V	80V-550V/360V	80V-550V/360V
Full load dc voltage range	190V-500V	150V-500V	160V-500V	175V-500V
Number of MPP trackers /strings per MPP tracker	2/1	2/1	2/1	2/1
Max. input current of tracker A /tracker B	10A / 10A	15A / 15A	15A / 15A	15A / 15A
Max. input current per string of tracker A/tracker B	10A / 10A	15A / 15A	15A / 15A	15A / 15A
Output (AC)				
Rated AC output power	3600W	4200W	4600W	5000W
Max. AC power	3600VA	4200VA	4600VA	5000VA
Max. output current	16.3A	19A	20.9A	22.7A
AC nominal voltage; range	220V/230V/240V; 180Vac - 280Vac	220V/230V/240V; 180Vac – 280Vac	220V/230V/240V; 180Vac – 280Vac	220V/230V/240V; 180Vac - 280Vac
AC grid frequency; range	50, 60Hz ; ±5Hz	50, 60Hz ; ±5Hz	50, 60Hz ; ± 5Hz	50, 60Hz ; ±5Hz
Power factor	1	1	1	1
THDI	<3%	<3%	<3%	<3%
AC connection	Single phase	Single phase	Single phase	Single phase
Efficiency				
Max.efficiency	97.9%	97.9%	97.9%	97.9%
Euro-eta	97.4%	97.4%	97.4%	97.4%
MPPT efficiency	99.5%	99.5%	99.5%	99.5%
Protection Devices				
DC reverse polarity protection	yes	yes	yes	yes
DC switch for each MPPT	yes	yes	yes	yes
Output over current protection	yes	yes	yes	yes
Output overvoltage protection -varistor	yes	yes	yes	yes
Ground fault monitoring	yes	yes	yes	yes
Grid monitoring	yes	yes	yes	yes
Integrated all-pole sensitive leakage current monitoring unit	yes	yes	yes	yes
General Data				
Dimensions (W / H / D)	355/419/138 mm	355/419/138 mm	355/374/158 mm	355/374/158 mm
Weight	14kg	14kg	14.5kg	14.5kg
Operating temperature range	-25 ° C +60 ° C with	-25 ° C +60 ° C	-25° C+60° C	-25 ° C +60 ° C
Noise emission (typical)	≤25 dB(A)	≤25 dB(A)	≤25 dB(A)	≤25 dB(A)
Self-Consumption (night)	< 0.5W	< 0.5W	< 0.5W	< 0.5W
Topology	Transformerless	Transformerless	Transformerless	Transformerless
Cooling concept	Natural	Natural	Natural	Natural
Environmental Protection Rating	IP 65	IP 65	IP 65	IP 65
Altitude	2000m without derating	2000m without derating	2000m without derating	2000m without derating
Relative Humidity	100%	100%	100%	100%
Features				
DC connection	H4/MC4(opt)	H4/MC4(opt)	H4/MC4(opt)	H4/MC4(opt)
AC connection	Connector	Connector	Connector	Connector
Display	LCD	LCD	LCD	LCD
Interfaces: RS232/RF/	yes / opt / opt / opt / opt	yes / opt /	yes / opt /	yes / opt /
WiFi/LAN/GPRS Warranty: 5 years / 10 years	yes / opt	opt / opt / opt yes / opt	opt / opt / opt yes / opt	opt / opt / opt yes / opt
Certificates and Approvals	300 / opt	,, op.	,,	, 50 / Opt

12

B/Three Phase Inverter

15/ Growatt 10000UE / 12000UE / 18000UE / 20000UE 17/ Growatt 30000TL3-S / 33000TL3-S / 40000TL3-S



Growatt 10000UE /12000UE /18000UE /20000UE

Leading - edge Technology

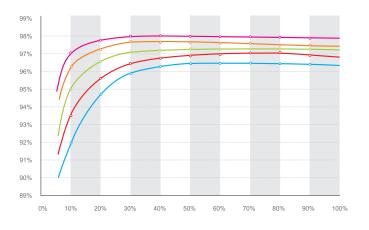
- DC input voltage up to 1000V
- Maximum efficiency of 98%
- Internal DC switch
- Transformerless
- Compact design
- Multi MPP controller
- MTL String
- Ethernet / RF technology / WiFi
- Sound control
- Easy installation
- Comprehensive Growatt warranty program

Europe / Australia ENS

- Simple national setting of line supply monitoring(ENS)
- Easy country configuration
- Multi language display
- Currently available for Germany, Austria, France, UK Switzerland, Italy and Spain etc.

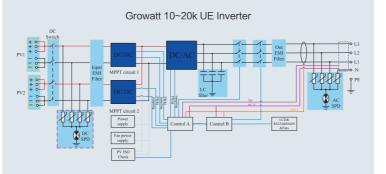
575V 600V 700V 800V 900V

Growatt 2000UE efficiency





Growatt 10-20k UE topology



Datasheet	Growatt 10000UE	Growatt 12000UE	Growatt 18000UE	Growatt 20000U
Input Data				
Max. DC power	11000W	13200W	19800W	22000W
Max DC voltage	1000V	1000V	1000V	1000V
Start Voltage	350V	350V	350V	350V
PV voltage range	180V - 1000V	180V - 1000V	180V - 1000V	180V - 1000V
MPP voltage range / nominal voltage	300V - 1000V / 600V	300V - 1000V / 600V	300V - 1000V / 600V	300V - 1000V / 600V
Full load DC voltage range	400V - 800V	400V - 800V	400V - 800V	400V - 800V
Number of MPP trackers/ strings per MPP tracker	2/2	2/2	2/3	2/3
Max. input current	15A / 15A	17A / 17A	23A / 23A	26A / 26A
Max. input current per string	20A	20A	20A	20A
Output (AC)				
Rated AC output power	10KW	12KW	18KW	20KW
Max. AC apparent power	10KVA	12KVA	18KVA	20KVA
Max. output current	16A	19A	28.6A	32A
AC nominal voltage; range	230V/400V 184 - 275V	230V/400V 184 - 275V	230V/400V 184 - 275V	230V/400V 184 - 275V
AC grid frequency;	50-60Hz;	50-60Hz;	50-60Hz;	50-60Hz;
range	44-55Hz/54-65Hz	44-55Hz/54-65Hz	44-55Hz/54-65Hz	44-55Hz/54-65Hz
Power factor at rated power	1	1	1	1
Displacement power factor configurable	0~0.8leading - 0 0.8lagging	0~0.8leading - 0 0.8lagging	0~1leading -0~1lagging	0~1leading - 0~1laggir
THDI	<3%	<3%	<3%	<3%
AC connection	3/N/PE, 3W+PE(Opt)	3/N/PE, 3W+PE(Opt)	3/N/PE, 3W+PE(Opt)	3/N/PE 3W+PE(Opt)
Efficiency				
Max.efficiency	98%	98%	98%	98%
Euro – eta	97.5%	97.5%	97.5%	97.5%
MPPT efficiency	99.5%	99.5%	99.5%	99.5%
Protection Devices				
DC reverse polarity protection	yes	yes	yes	yes
DC switch for each MPPT	yes	yes	yes	yes
Output AC overcurrent protection	yes	yes	yes	yes
Output AC overvoltage protection – varistor	yes	yes	yes	yes
Ground fault monitoring	yes	yes	yes	yes
Grid monitoring	yes	yes	yes	yes
Integrated residual current	yes	ves	yes	yes
monitoring unit			,	,
General Data	100/710/005	100/7/0/005	570/740/005	570/740/005
Dimensions (W / H / D)	490/740/235 mm	490/740/235 mm	570/740/235 mm	570/740/235 mm
Weight	41kg	41kg	60kg	60kg
Operating temperature range	−25 ° C +60 ° C (with derating above45° C)	−25 ° C +60 ° C (with derating above45° C)	−25 ° C +60 ° C (with derating above45° C)	-25 ° C +60 ° C () derating above45° C
Noise emission (typical)	≤ 55 dB(A)	≤ 55 dB(A)	≤ 55 dB(A)	≤ 55 dB(A)
Self-Consumption (night)	<0.5W	<0.5W	<0.5W	<0.5W
Standby consumption	12W	12W	12W	12W
Topology	Transformerless	Transformerless	Transformerless	Transformerless
Cooling concept	Smart cooling	Smart cooling	Smart cooling	Smart cooling
Environmental Protection Rating	IP 65	IP 65	IP 65	IP 65
Altitude	2000m without derating	2000m without derating	2000m without derating	2000m without derating
Relative Humidity	0~100%	0~100%	0~100%	0~100%
Features				
DC connection	H4/MC4(opt)	H4/MC4(opt)	H4/MC4(opt)	H4/MC4(opt)
AC connection	Screw terminal	Screw terminal	Screw terminal	Screw terminal
Display	LCD	LCD	LCD	LCD
Interfaces: RS232/R485/	yes / yes / opt / opt / opt / opt	yes / yes / opt / opt / opt / opt	yes / yes / opt / opt / opt / opt	yes / yes / opt / opt / opt / opt
LAN/RF/WiFi/GPRS				

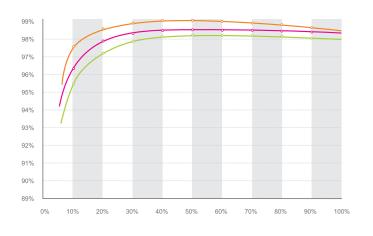
Growatt 30000TL3-S / 33000TL3-S / 40000TL3-S

Leading – edge Technology

- Maximum efficiency of 99%
- Compact design
- Sound control
- Multi MPP controller
- MTL string
- Interanl DC switch
- Optional AC switch
- Transformerless
- Smart string monitoring and Fuse protection
- Supporting AC power supply
- Easy installation
- Comprehensive warranty program
- Built-in PID modular, AFCI modular is optional

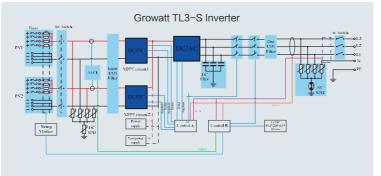


Growatt 40000TL3-S efficiency



550V 695V 800V

Growatt 30-40k-S TL3-S topology



Datasheet	Growatt 30000TL3-
Input Data	
Max. DC power	37500W
Max DC voltage	1000V
Start Voltage	250V
PV voltage range	200V - 1000V
Nominal voltage	580V
Full load MPP voltage range	450V - 800V
Max. input current	34A / 34A
Max. input current per string	12A
Number of MPP trackers/ strings per MPP tracker	2/4
Output (AC)	
Rated AC output power	30KW
Max. AC apparent power	33KVA
Max. output current	44A
AC nominal voltage;range	230V/400V;184~275V
AC grid frequency	50/60Hz
Power factor	0.8 leading – 0.8 lagging
THDi @Full load&Thdv<1%	<3%
AC grid connection type	3W+N+PE
Efficiency	
Max.efficiency	98.9%
Euro – eta	98.4%
MPPT efficiency	99.5%
Protection Devices	
DC reverse polarity protection	yes
DC switch for each MPPT	yes
AC Swittch	opt
DC Surge protection	Class II
Ground fault monitoring	yes
Output short circuit protection	yes
AC Surge protection	Class II
String Fuse protection	yes
String fault monitoring	yes
Anti-PID protection	yes
	-
AFCI protection	opt
General Data	
Dimensions (W / H / D)	470/754/270 mm
Weight	48kg
Operating temperature range	−25 °C +60 °C (with derating above45°C)
Noise emission (typical)	≤ 50 dB(A)
Self-Consumption (night)	<1W
Topology	Transformerless
Cooling concept	Smart cooling
Environmental Protection Rating	IP 65
Altitude	2000m without derating
Relative Humidity	0~100%
Features	
DC connection	Graphic LCD
Interfaces: RS232/R485/	yes / yes /
LAN/RF/WiFi/GPRS Warranty:5 years / 10 years	ópt / ópt / opt / opt yes / opt
	yes / opt
Certificates and Approvals	IEC 62109, CE, G59
	ILC 02 109. CE. C09

Growatt 33000TL3-S

Growatt 40000TL3-S

41250W	50000W
1000V	1000V
250V	250V
200V - 1000V	200V - 1000V
580V	695V
450V - 800V	550V - 800V
38A / 38A	38A / 38A
12A	12A
2/4	2/4
33KW	40KW
33KVA	40KVA
48A	48A
230V/400V;184~275V	277V/480V;245-305V
50/60Hz	50/60Hz
0.8 leading - 0.8 lagging	0.8 leading - 0.8 lagging
<3%	<3%
3W+N+PE	3W+PE
98.9%	99%
98.4%	98.5%
99.5%	99.5%
yes	yes
yes	yes
opt	opt
Class II	Class II
yes	yes
yes	yes
Class II	Class II
yes	yes
yes	yes
yes	yes
opt	opt
470/754/270 mm	470/754/270 mm
48kg	48kg
−25 ° C +60 ° C (with derating above45° C)	−25 ° C +60 ° C (with derating above45° C)
≤ 50 dB(A)	≤ 50 dB(A)
<1W	<1W
Transformerless	Transformerless
Smart cooling	Smart cooling
IP 65	IP 65
2000m without derating	2000m without derating
0~100%	0~100%
Graphic LCD	Graphic LCD
yes / yes / opt / opt / opt / opt	yes / yes / opt / opt / opt / opt
yes / opt	yes / opt
,) 00 / Opt

C /Sistemi di accumulo

21/ Growatt SP1000/SP2000/SP3000
 23/ Growatt GBLI2701/GBLI5001



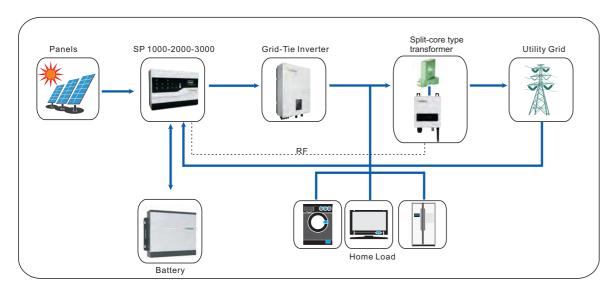
Growatt SP1000/SP2000/SP3000

Leading – edge Technology

- Production in daytime and consumption at night
- Internal DC switch
- Capacity of storage can be expanded
- Ethernet / RS232 / RF / WiFi
- Easy to add into Grid-tie installed solar system
- Charging battery via utility grid**
- PV and battery power load simultaneously
- Battery discharging time is programable
- Comprehensive Growatt warranty program



System Application Diagram



Datasheet	Growatt SP 1000	Growatt SP 2000	Growatt SP 3000
PV input data			
Recommended input power range	2000W~4000W	3000W~6000W	3000W~6000W
Max. input current	30A *1	30A *1	30A *1
Input DC voltage range	100V~580VDC	100V~580VDC	100V~580VDC
Technical data of SP 2000			
Max. charging and discharging power	1000W	2000W	3000W
Full load DC voltage range while charging	100V~450VDC	200V~450VDC	200V~450VDC
Output voltage range while discharging	150V~450VDC*2	150V~450VDC*2	150V~500VDC*2
Rated output voltage while discharging	380V	380V	380V
Max. input current (from PV) while charging	10A	10A	15A
Max. output current (to inverter) while discharging	6.7A	10A	15A
Rated output current (to inverter) while discharging	2.7A	5.3A	4A per string
Number of MPP trackers/strings per MPP tracker	1/3	1/3	2/2
Output strings(to inverter)	2	2	2
Max AC charging power	_	_	1000W
			100000
Battery data			
Battery type	Lead-acid / Lithium	Lead-acid / Lithium	Lead-acid / Lithium
Recommend battery capacity range	50-100AH	90-200AH	150-600AH
Daily total electricity supply	2~5 kWh	2~9 kWh	3~12 kWh
Deep of discharge	50% DOD / 80% DOD	50% DOD / 80% DOD	50% DOD / 80% DOD
Battery voltage range	46V~58VDC	46V~58VDC	46V~58VDC
Max charging voltage	58VDC / 57VDC	58VDC / 57VDC	58VDC / 57VDC
Max charging current	≤23A	≤45A	≤66A
Max discharging current	≤23A	≤45A	≤66A
Protection devices			
Over voltage protection	Yes	Yes	Yes
Low voltage protection	Yes	Yes	Yes
Over current protection	Yes	Yes	Yes
Over load protection	Yes	Yes	Yes
Output current short protection	Yes	Yes	Yes
DC reverse polarity protection	Yes	Yes	Yes
Others			
Maximum efficiency	94.0%	94.0%	94.5%
Dimensions(W/H/D)	482/355/166mm	482/355/166mm	470/100/175mm
Weight	13.2 kg	13.2 kg	15 kg
Input grid voltage range (single phase)	230Vac±15%	230Vac±15%	230V/240V AC
Operating temperature range	0° C~+40° C	0 ° C~+40 ° C	0° C~+40° C
Altitude	2000m	2000m	2000m
Cooling concept	Natural	Natural	Natural
Environmental protection rating	IP20 (indoor used)	IP20 (indoor used)	IP20 (indoor used)
Noise emission (typical)	≤25dB	≤25dB	≤25dB
DC connection	H4/MC4 (opt)	H4/MC4 (opt)	H4/MC4 (opt)
Battery connection	Screw terminal	Screw terminal	Screw terminal
Display	LED+LCD	LED+LCD	LED+LCD
Interfaces: RS232 /Ethernet / Wi-Fi	Yes / opt / opt	Yes / opt / opt	Yes / opt / opt
Warranty	5 years	5 years	5 years
Certificates and approvals	CE	CE	CE

Note: *1 Current from PV array, not only to SP, but also to PV inverter. *2 Default setting 450VDC, can be adjustable to 500VDC. ** It will be available in the near future

Growatt GBLI 2701 / GBLI 5001

Lithium Battery Product



Customer friendly design

- Wall-mounted design, saving installation space
- High energy density, low installation cost
- Wide temperature range and long storage period acceptable

Best battery for Residential solar storage system

- Larger DOD to maximize usage of battery capacity
- Long cycle life to ensure lowest cost per Wh.
- Excellent quality cell along with experienced BMS design team to mostly ensure the safety while operating
- Intelligent over voltage/current/temperature protection, LED to indicate status realtimely.

Datasheet	Growatt GBLI 2701	Growatt GBLI 5001
Nominal parameters		
Voltage	51.1V	51.1V
Capacity	53Ah	95.4Ah
Energy	2708Wh	4875Wh
Electrical parameters		
Operating voltage	46~57 V	46~57 V
Maximum charge voltage	57 V	57 V
Maximum discharge current	23 A	45 A
Maximum charge current	23 A	45 A
Communication parameters		
Network interface	RS485(RJ45)	RS485(RJ45)
Communication protocols	MODBUS	MODBUS
Structural parameters		
Width	580 mm	800 mm
Height	580 mm	610 mm
Depth	137 mm	167 mm
Weight	30 kg	46.5 kg
Other parameters		
Life (25°C)	10 years	10 years
Life cycles (80% DOD, 25°C)	≥5000	≥5000
Maintenance	Free in quality guarantee period	Free in quality guarantee period
Storage time (-20°C~35°C)	3 months power off	3 months power off
Operation temperature	-10°C~45°C	-10°C~45°C
Storage temperature	-40°C~60°C	-40°C~60°C
Transport standard	UN 38.3	UN 38.3
EMC standard	IEC 61000	IEC 61000
Warranty	5 years	5 years

Growari 25

D/Monitoring System

- 27/ ShineVision
- 29/ ShineWiFi
- 31/ ShineGPRS / Shine3G
- 33/ ShineWebBox
- 35/ ShineServer
- 37/ ShinePhone

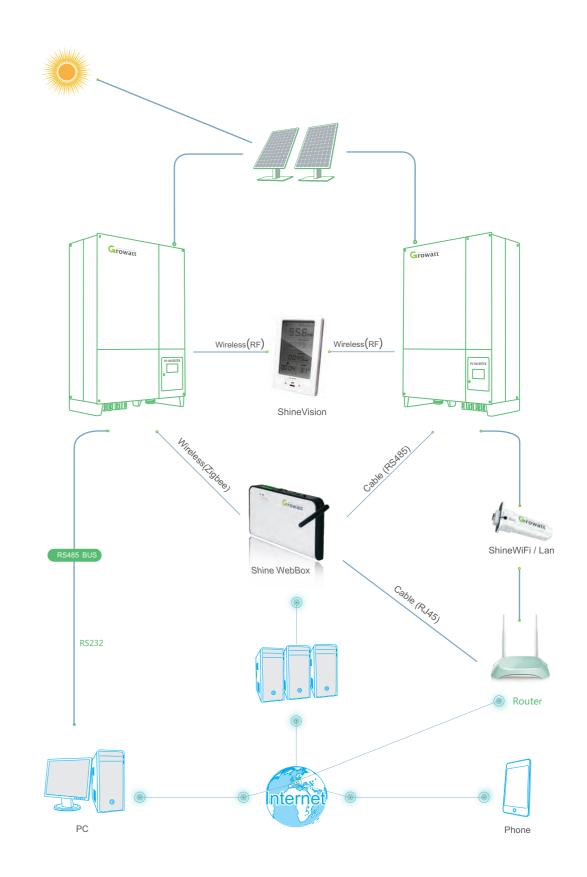


Growatt Monitoring system

Growatt monitoring system provide you the perfect solution for every application, regardless whether you want to monitor the yield of a home roof system or of a solar power station.

Through the powerful back–ups from our hardware and software, various communication protocols and interfaces, our customers can simply manage the portfolis of different systems– from residential to commercial roof to utility scale–from any location of the world.

With our web-enabled platform, you won't miss any change.





ShineVision

The all-in-one wireless monitoring package for home

Informative, cute, and easy to operate, the ShineVision with Radio Frequency not only has sexy design, but also provides an innovative monitoring solution. Key data is visible on its display, including daily, monthly, total power yield and income, DC and AC voltage, energy yield in Euros, US dollars and Pounds, temperature, time, as well as insolation levels, which can be accessed just like a mobile phone. It can update and store the latest data permanently. ShineVision also can be set up to emit an audio signal to tell operators of system errors automatically.

Features

- RF communication for wireless operation
- Automatic monitoring of up to six inverters simultaneously, applicable for small home system
- Simple installation. It can be placed anywhere indoor with signal coverage
- Easy-to-understand data display by simple key operation: real-time power, three-phase AC voltage, PV voltage, daily, monthly and total power yield and income, temperature, light intensity, the date and time
- Data archiving automatically and permanently with high security
- Audio alarm in the event of errors
- Low power consumption, powered by adaptor or battery

Datasheet
Communication
Inverter communication
Number of inverters
Communication range
Partition communication
Power supply
Power adapter
Type of battery
Environmental conditions for operation
Emitter temperature
Monitor temperature
Humidity range
Protection rating
General Data
Dimensions (W / H / D)
Weight
Installation site
Deployment options
Language versions
Features
Display
Operation
Warranty
Information displayed
General Information
System Data

ShineVision

Wireless radio frequency

Max.6 units

Max.30m

Input : 100–240V, 50/60Hz AC Output: 5V/0.1A AC

Number 5 AA alkaline battery

−10°C ~ 60°C

−10 °C ~ 50°C

≤80%

IP20

217/150/72 mm	
0.82kg	
Indoor	
Desktop device	
English	

LCD display

key-press

12 months

Time, date, temperature

AC voltage, PV voltage, daily yield, monthly yield, total yield, etc.



ShineWiFi

Newly recommended for house-owners

- Easy to use
- Plug-and-play commissioning
- 100-meter wireless connection to inverter
- Remote firmware updating for inverter
- Free online monitoring via Shine Server



Datasheet

- General Data
- Dimensions(Length/Width/Height)

Weight

Software language

Language of the manual

Wireless Parameters

Certification

Wireless type

Wireless standard

Frequency range

Antenna gain

Transmit power

Receiver sensitivity

Hardware Parameters

Data interface

Operating voltage

Operating current

Operating temperature

Storage temperature

Network type

Software Parameters

Security mechanisms

Encryption

WLAN default IP

Application Parameters

Supported servers

Inverter communication

Server communication

Supported routers

User configuration interface

Max.communication range

Data transfer interval

Default server URL

Others

Warranty

ShineWiFi

135/79/29 mm

63g

English, Chinese

English, Chinese

FCC/CE

WiFi

802.11 b/g/n

2.412GHz ~ 2.484GHz

2.5 dBi

802.11b: +20dBm(Max.) 802.11g: +18dBm(Max.) 802.11n: +15dBm(Max.) 802.11b: -89dBm(Max.) 802.11g: -81dBm(Max.) 802.11n: -71dBm(Max.)

UART: 9600bps Ethernet: 100Mpbs 9V(+/-15%) 100mA ~ 300mA -25°C ~ +55°C -30°C ~ +60°C AP(Access Point) Mode; Station Mode(with Soft AP)

WEP/WPA-PSK/WPA2-PSK/WAPI WEP64/WEP128/TKIP/AES 192.168.10.100

ShineServer

 RS232(Modbus RTU protocol)

 WiFi via router(Modbus TCP protocol)

 Wireless router(Include 3G router)

 Integrated web server(Internet browser)

 100m

 5 Minutes

 server.growatt.com

1 year



ShineGPRS / Shine3G

Features

- Plug-and-play, easy use, cable-free
- 2G,3G network monitoring, suitable for rural area
- Remote inverter firmware upgrading
- Cloud server for data storage
- Web browser or mobile APP viewing
- Build-in storage and clock supporting local storage and uploading

Datasheet	ShineGPRS	Shine3G
General Data		
Dimensions(Length/Width/Height)	135/79/29 mm	135/79/29 mm
Weight	70g	70g
Language	English, Chinese	English, Chinese
Language of the manual	English, Chinese	English, Chinese
Wireless Parameters		
certificate and approvals	CE	FCC/CE
network type	2G GSM(GPRS)	GSM/GPRS/EDGE/UMTS/HSDPA
GSM/GPRS/EDGE frequency range	850/900/1800/1900MHZ	850/900/1800/1900MHZ
UMTS/HSDPA frequency range	NA	900/2100MHZ
Antena gain	3dBi	3dBi
max output power	GSM850/GSM900: 2W DCS1800/PCS1900: 1W	UMTS850/1900: 0.25W UMTS900/2100: 0.25W GSM850/GSM900: 2W DCS1800/PCS1900: 1W
speed	GPRS -Max.85.6Kbps(DL),MAX.42.8Kbps(UL)	HSDPA -Max.3.6Mbps WCDMA -Max.384Kbps(DL),Max.384Kbps(UL) EDGE Class -Max.236.8Kbps(DL),Max.118Kbps(UL) GPRS -Max.85.6Kbps(DL),MAX.42.8Kbps(UL) CSD -GSM data rate 14.4Kbps -WCDMA data rate 57.6Kbps -WCDMA 64Kbps CSD for Video call
Hardware Parameters		
serial port speed	9600bps	9600bps
operating voltage	9V(±5%)	9V(±5%)
operating current	1.5A	1.5A
operating temperature	-25℃ ~ +55℃	-25℃ ~ +55℃
storage temperature	−30°C ~ +60°C	−30℃ ~ +60℃
Application Parameters		
server	ShineServer	ShineServer
communication with inverter	RS232(Modbus RTU protocol)	RS232(Modbus RTU protocol)
communication with server	TCP(Modbus TCP protocol)	TCP(Modbus TCP protocol)
network supported	2G GSM(GPRS)	2G GSM、3G WCDMA
configuration interface	APP	APP
SIM type	regular SIM card	regular SIM card
uploading interval	5 Mins(1–15 adjstable)	5 Mins(1–15 adjstable)
Default server URL	server.growatt.com	server.growatt.com

Datasheet	ShineGPRS	Shine3G
General Data		
Dimensions(Length/Width/Height)	135/79/29 mm	135/79/29 mm
Weight	70g	70g
Language	English, Chinese	English, Chinese
Language of the manual	English, Chinese	English, Chinese
Wireless Parameters		
certificate and approvals	CE	FCC/CE
network type	2G GSM(GPRS)	GSM/GPRS/EDGE/UMTS/HSDPA
GSM/GPRS/EDGE frequency range	850/900/1800/1900MHZ	850/900/1800/1900MHZ
UMTS/HSDPA frequency range	NA	900/2100MHZ
Antena gain	3dBi	3dBi
max output power	GSM850/GSM900: 2W DCS1800/PCS1900: 1W	UMTS850/1900: 0.25W UMTS900/2100: 0.25W GSM850/GSM900: 2W DCS1800/PCS1900: 1W
speed	GPRS -Max.85.6Kbps(DL),MAX.42.8Kbps(UL)	HSDPA -Max.3.6Mbps WCDMA -Max.384Kbps(DL),Max.384Kbps(UL) EDGE Class -Max.236.8Kbps(DL),Max.118Kbps(UL) GPRS -Max.85.6Kbps(DL),MAX.42.8Kbps(UL) CSD -GSM data rate 14.4Kbps -WCDMA data rate 57.6Kbps -WCDMA 64Kbps CSD for Video call
Hardware Parameters		
serial port speed	9600bps	9600bps
operating voltage	9V(±5%)	9V (±5%)
operating current	1.5A	1.5A
operating temperature	-25℃ ~ +55℃	-25℃ ~ +55℃
storage temperature	−30℃ ~ +60℃	-30℃ ~ +60℃
Application Parameters		
server	ShineServer	ShineServer
communication with inverter	RS232(Modbus RTU protocol)	RS232(Modbus RTU protocol)
communication with server	TCP(Modbus TCP protocol)	TCP(Modbus TCP protocol)
network supported	2G GSM(GPRS)	2G GSM、3G WCDMA
configuration interface	APP	APP
SIM type	regular SIM card	regular SIM card
uploading interval	5 Mins(1-15 adjstable)	5 Mins(1-15 adjstable)
Default server URL	server.growatt.com	server.growatt.com



ShineWebBox

The all-in-one wireless monitoring package for home

It is a cost-effective and compact monitoring device, specially designed for solar power plant. Using stable Linux operating system with high-speed CPU, smartly record your system features. Provide local data storage, wireless and easy TCP/IP configuration, and present plant data over Internet.

Features

- A multi-functional and high-performance communication data logger
- Keep user informed of the system' s status at any time
- Massive storage with flexible parameters setting, system information management, reactive power control, error prompt and record
- Remote monitoring and maintenance for medium and large solar power plants
- Flexible display, evaluation and rapid detection of any change
- Collects data and uploads information over the internet in near real-time to Growatt Shine Server platform

Datasheet Communication Communication with inverters Communication with PC Communication range Electrical Data Power adapter Power consumption **Environmental Conditions** Ambient temperature Relative air humidity General Data Dimensions(W/H/D) Net weight Mounting location Mounting type Status indicator Language Data update frequency

ShineWebBox

RS485 (Wire o ZigBee (Wirele	connection) ess connection)	
10/100 Mbit Eth	iernet	
RS485: 1200m ZigBee: 300m (Ethernet: 100m	(without obstacle)	

Input: 100~240V,50/60Hz AC Output: 5V,2A DC

2.5W

0 – 45°C
5%-95%
105/105/00

185/125/30 mm
0.42kg
Indoor
Wall mounting , tabletop device
LED
English
5 minutes



ShineServer

Whether for residential system or commercial system, even for PV power station, Growatt could deliver a satisfactory monitoring solution based on Shine Server, which acts as a reliable, powerful and secure web-enabled platform. With flexible and sophisticated design, Shine Server provides highly interactive and immediate access to key system data at any time and any place. Special views are enabled accounting for the different requirements of different applicants and target groups. The powerful analysis and reporting functions help owners and operators to improve the productivity of PV plant and the efficiency of operations.

Features

- Ease of operation and maintenance
- Quick overview of all PV plant status
- Monitor and record several of PV plants with centralized management
- Professional analysis function to help maximize the system performance
- Real-time access to key performance worldwide via PC or mobile phones

Datasheet	ShineSe
Languages	
Available languages	English, Chin
System requirements	
Supported operating systems	All
Recommended browsers	Internet Expl Google Chro Opera as of v
Supported data logger	Shine WebBo
Access	
Website	http://server.g
Plant information	
Plant overview	Quick yield ov
Specified plant	All important yield gains, o
Plant installation data	Summary of installation da
Device overview	Display of all environment
Time periods	5 mins
Plant management	
Account	User could m
Monitoring	
Inverter status	All inverter r The warning
Status reporting	
Event reports	Timely e-ma
Background operating	
Plant management	Add new plan
Device management	Intuitive oper
Inverter setting	simple parar power mana

erver

nese, French, Japanese olorer as of version 8, Firefox as of version 5, ome as of version 14, Safari as of version 5, version 11 Box、ShineWiFi、ShineLAN、ShinePhone growatt.com overview of all your PV plants nt data at a glance including energy output, environmential status all plant information which contains data, location data and income data l important data about data logger, inverters, monitor, smart meter and other key devices manage all PV plants with one same account running status are recorded automatically. ig of fault is highlighted and immediate. ail reports on system fault and plant error. ant, edit and delete existed plant ration to manage all devices ameter setting for inverters including agement



ShinePhone

Download Shine Phone



Datasheet

General Data

Available languages

Supported operating systems

Source of data

Plant information

Plant overview

Specified plant

Plant installation data

Device overview

Plant event log

Device information

Inverter data

Environment monitor data

Electric meter data

ShinePhone

English, Chinese, Japanese, Dutch, Hungarian, Italian

Android / iOS

 $\mathsf{server} \cdot \mathsf{growatt} \cdot \mathsf{com}$

Quick yield overview of all your PV plants

All important data at a glance including energy output, yield gains, current power

Summary of all plant information which contains installation data, location data and income data

Display of all important data about inverters, environment monitor, and electric meter

Display of all the warning events of the plant

All inverter running status and data could be obtained at any time

Key parameters about environment could be obtained

Primary parameters at the point of connection are collected in every measured period

Residential String Inverter Project List



Ballarat Hospital


Hungary

Location	Project Volume	Model Used
Australia	50KW	Growatt 5000MTL



Tennis Club	
Location	

Project Volume	Model Used
35KW	Growatt 10000UE



Capalaba Warehouse		
Location	Project Volume	Model Used
Australia	30KW	Sungold 5000



Location	Project Volume	Model Used
Australia	30KW	Sungold 5000



Bayswater I	Playgroud
-------------	-----------

Location	Project Volume	Model Used
Australia	20KW	Sungold 5000



	200MW Household solar systems with thin film panels			
-	Location Project Volume		Model Used	
	Guangdong,Sichuan,Jiangsu	Qty 10000	Growatt 2000-5000HF	



Solar	Poverty Alleviation Pro	ojec	t ir:	n Anhui	
		_			

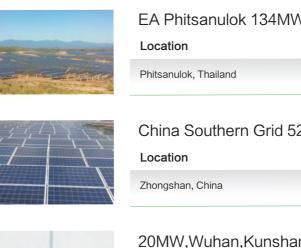




Household solar systems in Jiangxi		
Location	Project Volume	
Jiangxi	Qty 600	

Model Used Growatt 3000

Commercial String Inverter Project List





EA Phitsanulok 134MW Soalr Farm						
Location	Project Volume	Model Used				
Phitsanulok, Thailand	134MW	Growatt 16700TL3-HE				
China Southern Grid 52MW solar plant						
Location	Project Volume	Model Used				
Zhongshan, China	52MW	Growatt 40000TL3				
20MW,Wuhan,Kunshan						
Location	Project Volume	Model Used				
Wuhan,Kunshan	20MW	Growatt 20000UE				
RUIHAI New Energy 20N	/IW solar plant					
Location	Project Volume	Model Used				
Shenzhen, China	20MW	Growatt 20000TL3-HE				
Growatt Zhejiang 10MW	solar plant					
Location	Project Volume	Model Used				
Zhejiang, China	10MW	Growatt 20000TL3-HE				
National Grid 8.5MW sola	ar plant					
Location	Project Volume	Model Used				
Tulufan, China	8.5MW	Growatt 18000UE				
LEZHI New Energy 7MW	/ solar plant					
Location	Project Volume	Model Used				
Suzhou, China	7MW	Growatt 20000TL3-HE				
Gaochuangte New Energy 6MW solar plant						
Location	Project Volume	Model Used				
Suzhou, China	6MW	Growatt 18000UE				

The second		~	
	1		14
			1
1.		1	E.
			1200
			100

EA Phitsanulok 134MW Soalr Farm							
Location	Project Volume	Model Used					
Phitsanulok, Thailand	134MW	Growatt 16700TL3-HE					
China Southern Grid 52MW solar plant							
	-						
Zhongshan, China	52MW	Growatt 40000TL3					
20MW,Wuhan,Kunshan							
Location	Project Volume	Model Used					
Wuhan,Kunshan	20MW	Growatt 20000UE					
RUIHAI New Energy 20MW solar plant							
	-						
Shenzhen, China	20MW	Growatt 20000TL3-HE					
Growatt Zhejiang 10MW solar plant							
Location	Project Volume	Model Used					
Zhejiang, China	10MW	Growatt 20000TL3-HE					
National Grid 8.5MW sola	ar plant Project Volume	Model Used					
Tulufan, China	8.5MW	Growatt 18000UE					
LEZHI New Energy 7MW solar plant							
Location	Project Volume	Model Used					
Suzhou, China	7MW	Growatt 20000TL3-HE					
Gaochuangte New Energy 6MW solar plant							
Location	Project Volume	Model Used					
Suzhou, China	6MW	Growatt 18000UE					





EA Phitsanulok 134MW Soalr Farm						
Location	Project Volume	Model Used				
Phitsanulok, Thailand	134MW	Growatt 16700TL3-HE				
China Southern Grid 52N						
Location	Project Volume	Model Used				
Zhongshan, China	52MW	Growatt 40000TL3				
20MW,Wuhan,Kunshan						
Location	Project Volume	Model Used				
Wuhan,Kunshan	20MW	Growatt 20000UE				
RUIHAI New Energy 20N	/W solar plant					
Location	Project Volume	Model Used				
Shenzhen, China	20MW	Growatt 20000TL3-HE				
Growatt Zhejiang 10MW solar plant						
Location	Project Volume	Model Used				
Zhejiang, China	10MW	Growatt 20000TL3-HE				
National Grid 8.5MW sola	ar plant					
Location	Project Volume	Model Used				
Tulufan, China	8.5MW	Growatt 18000UE				
LEZHI New Energy 7MW solar plant						
Location	Project Volume	Model Used				
Suzhou, China	7MW	Growatt 20000TL3-HE				
Gaochuangte New Energy 6MW solar plant						
Location	Project Volume	Model Used				








EA Phitsanulok 134MW Soalr Farm							
Location	Project Volume	Model Used					
Phitsanulok, Thailand	134MW	Growatt 16700TL3-HE					
China Southern Grid 52MW solar plant							
Location	Project Volume	Model Used					
Zhongshan, China	52MW	Growatt 40000TL3					
20MW,Wuhan,Kunshan							
Location	Project Volume	Model Used					
Wuhan,Kunshan	20MW	Growatt 20000UE					
RUIHAI New Energy 20N							
Location	Project Volume	Model Used					
Shenzhen, China	20MW	Growatt 20000TL3-HE					
	o o lov v lov t						
Growatt Zhejiang 10MW		M					
Location	Project Volume	Model Used					
Zhejiang, China	10MW	Growatt 20000TL3-HE					
National Crid & ENAV and	aralant						
National Grid 8.5MW sola		Madal Llaad					
Location	Project Volume	Model Used					
Tulufan, China	8.5MW	Growatt 18000UE					
LEZHI New Energy 7MW	/ solar plant						
	Project Volume	Model Used					
Suzhou, China	7MW	Growatt 20000TL3-HE					
Gaochuangte New Energ	ny 6MM solar pla	ant					
	Project Volume	Model Used					
Suzhou, China	6MW	Growatt 18000UE					

Commercial String Inverter Project List



LITE

BPCC Beijing 10N	1W solar plant
Location	Project Volume



Upgrade Energy 4MW solar plant					
Location	Project Volume	Model Used			
Gent, Belgium	4MW	Growatt 20000UE			

10MW



T T	Suntension Gmbh 4.4MW solar plant				
UV	Location	Project Volume	Model Used		
	Frankfurt, Germany	4.4MW	Growatt 20000UE		



Shandong LINUO solar power 9MW solar plant				
Location	Project Volume	Model Used		

Location	Project Volume	Model Used
Chifeng, China	9MW	Growatt 10000UE

Model Used

Model Used Growatt 20000UE

Growatt 20000UE

Growatt 20000TL3-HE



Bainian Real Estate 3M	W solar plant
Location	Project Volume

Location	Proje
Zhengzhou, China	3MW



CBI Germany	1 4MW	solar	plant
	1 1 1 1 1 1 1	30101	ριαπ

Location	Project Volume	Model Used
Domitz, Germany	1.4MW	Growatt 20000UE



TC Renewable Energy 2	250 kW solar roo	oftop
Location	Project Volume	Model Used

250kW



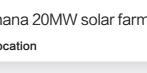
Campus Power 250 kW	solar rooftop	
Location	Project Volume	Model Used
Nakhon Pathom, Thailand	250kW	Growatt 20000UE

Central Inverter Project List



EA Lampang 127MW so	lar farm	
Location	Project Volume	Model Used
Lampang, Thailand	127MW	Growatt CP500 Station
Ghana 20MW solar farm		
Location	Project Volume	Model Used
Location	Project Volume	Model Osed
Ghana	20MW	Growatt CP500TL
China Southern Grid 20M	W solar farm	
Location	Project Volume	Model Used
Foshan,Guangdong ,Province	40MW	Growatt CP500TL
SAIC group 40MW solar fa	arm	
Location	Project Volume	Model Used
Nanjing,Shanghai	40MW	Growatt CP1000 Station
Inner Mongolia Ulate 20M	W solar farm	
Location	Project Volume	Model Used
Ulate,Inner Mongolia	20MW	Growatt CP500TL
Vinijang Vuli 20MM color f	form	
Xinjiang Yuli 20MW solar f		Madallland
Location	Project Volume	Model Used
Yuli County,Xinjiang	20MW	Growatt CP500TL
Hebei Hengshui Economi	c Zone 14MW pla	ant
Location	Project Volume	Model Used
Hehei China	14MW	Growatt CP250, Growatt CP500TI







EA Lampang 127MW sol	ar farm	
Location	Project Volume	Model Used
Lampang,Thailand	127MW	Growatt CP500 Station
Ghana 20MW solar farm		
Location	Project Volume	Model Used
Ghana	20MW	Growatt CP500TL
China Southern Grid 20MV	V solar farm	
Location	Project Volume	Model Used
Foshan,Guangdong,Province	40MW	Growatt CP500TL
SAIC group 40MW solar fa	ırm	
Location	Project Volume	Model Used
Nanjing,Shanghai	40MW	Growatt CP1000 Station
nner Mongolia Ulate 20M\	N solar farm	
Location	Project Volume	Model Used
Ulate,Inner Mongolia	20MW	Growatt CP500TL
Kinjiang Yuli 20MW solar fa	arm	
Location	Project Volume	Model Used
Yuli County,Xinjiang	20MW	Growatt CP500TL
Hebei Hengshui Economic	: Zone 14MW pla	nt
Location	Project Volume	Model Used
Hehei China	14MW	Growatt CP250. Growatt CP500TI

111		- (P).5.">	Tres	
		1	1 -	
N 12			E	1
1	The	2	1i	1

EA Lampang 127MW s	olar farm	
Location	Project Volume	Model Used
Lampang,Thailand	127MW	Growatt CP500 Station
Ghana 20MW solar farm	I	
Location	Project Volume	Model Used
Ghana	20MW	Growatt CP500TL
China Southern Grid 20N	/IW solar farm	
Location	Project Volume	Model Used
Foshan, Guangdong, Province	40MW	Growatt CP500TL
Location Nanjing,Shanghai	Project Volume	Model Used Growatt CP1000 Station
Inner Mongolia Ulate 20N		
Location	Project Volume	Model Used
Ulate,Inner Mongolia	20MW	Growatt CP500TL
Xinjiang Yuli 20MW solai	r farm	
Location	Project Volume	Model Used
Yuli County,Xinjiang	20MW	Growatt CP500TL
Hebei Hengshui Econom	nic Zone 14MW pl	ant
Location	Project Volume	Model Used
Habai China	14MW	Growatt CP250, Growatt CP500TI







1 5	lar farm	
Location	Project Volume	Model Used
Lampang, Thailand	127MW	Growatt CP500 Station
Ghana 20MW solar farm		
Location	Project Volume	Model Used
Ghana	20MW	Growatt CP500TL
China Southern Grid 20M	N solar farm	
Location	Project Volume	Model Used
Foshan,Guangdong,Province	40MW	Growatt CP500TL
SAIC group 40MW solar fa	arm	
Location	Project Volume	Model Used
Nanjing,Shanghai	40MW	Growatt CP1000 Station
Inner Mongolia Ulate 20M		
Inner Mongolia Ulate 20M Location	W solar farm Project Volume	Model Used
-		Model Used Growatt CP500TL
Location Ulate,Inner Mongolia	Project Volume 20MW	
Location Ulate,Inner Mongolia Xinjiang Yuli 20MW solar f	Project Volume 20MW	Growatt CP500TL
Location Ulate,Inner Mongolia	Project Volume 20MW	
Location Ulate,Inner Mongolia Xinjiang Yuli 20MW solar f	Project Volume 20MW	Growatt CP500TL
Location Ulate,Inner Mongolia Xinjiang Yuli 20MW solar f Location Yuli County,Xinjiang	Project Volume 20MW arm Project Volume 20MW	Growatt CP500TL Model Used Growatt CP500TL
Location Ulate,Inner Mongolia Xinjiang Yuli 20MW solar f Location Yuli County,Xinjiang Hebei Hengshui Economic	Project Volume 20MW arm Project Volume 20MW	Growatt CP500TL Model Used Growatt CP500TL
Location Ulate,Inner Mongolia Xinjiang Yuli 20MW solar f Location Yuli County,Xinjiang	Project Volume 20MW arm Project Volume 20MW	Growatt CP500TL Model Used Growatt CP500TL



Hubei Wuhan Economic
Location

Wuhan,China

43

Sirracha, Thailand

Zone 11.25MW plant

Project Volume	Model Used
11.25MW	Growatt CP100、Growatt CP500TL



Service

Choose Growatt Choose golden service 7 X 24 global on line support

Growatt Photovoltaic Inverter

The cost of PV inverter is just a small proportion of the whole PV system, however the system operation and power generation are completely controlled by the inverter. Growatt PV inverter has been tested by many professional organizations, which is very applicable for residential solar system, as well as power plant.

High Efficiency

On the PV market of developed countries, the national power grid conditions are relatively good. Therefore most of the countries choose more environmentally friendly and efficient multicrystalline silicon solar panel. For such applications, the Growatt transformerless inverters brings more stable and sustainable higher power generation. Growatt inverter can also be applied with parts of the noncrystallosilicon modules and concentrator modules.

Easy Installation

Easy wall mount installation, convenient AC/DC connections.Internal DC switch, automatic detection of grid safety and disconnect settings.By simple adjustment, Growatt inverter can be applied in different countries with different grids and safety standards.

Safe and Reliable

Internal DC switch; AC/DC side safety protection and failure checking; communications by RS485, RS232, WiFi.

Smart Monitoring

Growatt inverters can wirelessly communicated by RF technology, WiFi. Using Mornitoring Server to realize power plant monitoring, system diagnostics and maintenance.

Warranty

All the Growatt inverter has 5 years standard warranty.

Service hotline: +86 755 2747 1942 Email: service@ginverter.com Business hotline +86 755 2747 1900 Email: info@ginverter.com

