Elegant Outdoor Living

PERGOLAS



A PERGOLA

The perfect outdoor space.

The refreshment of nature is waiting-in your backyard. All you need to unwind and enjoy family and friends is the time-honored pergola.

The most open and airy of outdoor structures, pergolas block none of the gentle, refreshing breezes you want, while letting in a welcome portion of the sun's warming rays.

Pergolas are adaptable. For a more private area, side curtains are attractive and easy to add. For more protection against strong sun or light rain a variety of covering options are possible, from fabrics to fiberglass to retractable shade canopies.

When woven throughout the top beams, cloth coverings are both beautiful and functional. Cover a pergola with vines or lush greenery and you have an eco-friendly solution for keeping out unwanted sunlight and staying dry in mild showers.

When it comes to style, you can choose from our classic and contemporary designs in a range of looks that will match your home and personal taste. Plus, our wide variety of sizes means you'll find one that perfectly fits the space you have available.

2 🥵 INTRODUCTION



INTRODUCTION	-3
WHY BUY VINYL?	-5
VINYL PERGOLAS	11
COMMERCIAL OPTIONS	13
HOW TO ORDER A VINYL PERGOLA/OPTIONS14-7	15
WHY BUY A WOOD PERGOLA?	17
WOOD PERGOLAS	25
HOW TO ORDER A WOOD PERGOLA/OPTIONS26-2	27
EASY ASSEMBLY	29
ON-SITE GALLERY	31

INTRODUCTION 🌸 3





WHY BUY A VINYL PERGOLA?

Today's vinyl is a high quality product that's strong, durable and beautiful. The best part? Very little maintenance is required to keep it clean and fresh looking year after year-just mild soap and water does the trick. Plus, because our vinyl is made from 50% recycled materials using nonpolluting manufacturing methods, you can feel good about more than just the beauty of your vinyl pergola... You can know that you're helping protect the environment, too.

- Maintenance Free
- Durable
- Won't Warp
- Won't Crack or Split
- Looks fresh

Tall summer grass, swaying in the breeze...

4 💮 WHY BUY A VINYL PERGOLA?

why buy a vinyl pergola? 🎂 5





Custom Retreat

Dress up your landscape with a pergola. It's the perfect place for reading, relaxing, or simply daydreaming. A custom pergola designed just the way you want it will add real elegance to your property. The sturdy posts and curved beams of this model add a true touch of class.



Bird songs, echoing through the trees...





HBWW_Pergola_Final.indd 8-9



Summer sun,

soothing cares away ...







Picnic Paradise

Fire up the grill and invite the neighbors-there's plenty of room for everyone in this casual, comfortable pergola. Built with a sleek design and white vinyl, it's clean, inviting, and sure to become one of the most popular spots in your neck of the woods. Better keep the freezer stocked!

When day is done, a space to rest or play...

HBWW_Pergola_Final.indd 10-11

	-	1	ί.
1		-	5
	1	M	2
À			
	1	>	P







VINYL 🌞 13

BUILD YOUR VINYL PERGOLA



Choose your size. Be sure to check how much space you have available for your pergola. Measurements are based on TOP dimensions, not the bottom posts. Beams and purlins extend 16" past post positions.

Pergola sizes come in 2 foot increments.

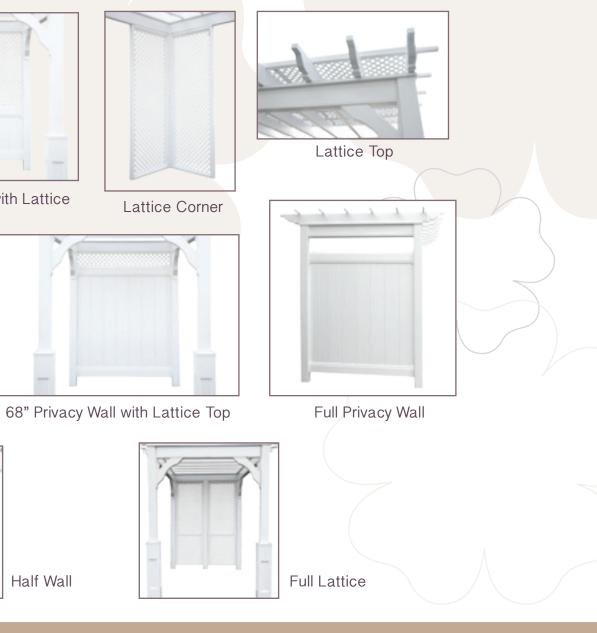
- 8' x 8' 8' x 20'
- 10' X 10' 10' X 24'
- 12' x 12' 12' x 28'
- 14' X 14' 14' X 32'
- 16' x 16' 16' x 32

2. Choose your post style. Posts set the tone of your pergola, from bold to serene.





36" Privacy Wall with Lattice







BUILD YOUR VINYL PERGOLA

36" Decor

Post Cover

Standard

Post

Designed

Post

Tapered

Post

HBWW_Pergola_Final.indd 14-15

Choose your options. Want privacy or protection from the sun? Pick your style.

BUILD YOUR VINYL PERGOLA 🔅 15




Wood pergolas, like their vinyl counterparts, are built to last. Made by expert craftsmen using pressure-treated woods with protective stains or paints, they provide years of worryfree enjoyment. Create the perfect outdoor retreat-one that will stand up to the elements season after season, while adding value to your home. Invite your loved ones over, and enjoy.

- Naturally appealing

WHY BUY A WOOD PERGOLA?

- Warm, elegant good looks
- Treated to withstand the elements









Celebration Center

You're sure to appreciate the style and details of this Asian-inspired design. It's the perfect place for relaxing and recharging both body and mind.

Children's laughter, the purest kind of joy...















Picnic Paradise

Fire up the grill and invite the neighbors—there's plenty of room for everyone in this casual, comfortable pergola. Built with a sleek design and white vinyl, it's clean, inviting, and sur to become one of the most popular spots in your neck of the woods. Bet keep the freezer stocked!

Crysta refe



and the first of the first face of the first	
AND CAREER AND SHA	
or a second s	
nd	
ire	
tter	
tal waters,	
lecting golden rays	



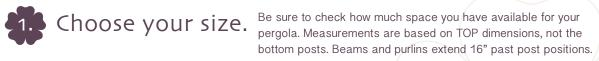








BUILD YOUR WOOD PERGOLA



- 8' x 8' 8' x 20'
- 10' X 10' 10' X 24'
- 12' X 12' 12' X 28'
- 14' x 14' 14' x 32'
- 16' x 16' 16' x 32

2. Choose your post style. Posts set the tone of your pergola, from bold to serene.



Pergola sizes come in 2 foot increments.

36" Privacy Wall with Lattice





68" Privacy Wall with Lattice Top

HOW TO ORDER / WOOD OPTIONS 26

Choose your options. Want privacy or protection from the sun? Pick your style.

HOW TO ORDER / WOOD OPTIONS 27

ASSEMBLING YOUR PERGOLA



What You Will Need:

Basic hand tools are all that's required. If you own a cordless drill/screwdriver, level, wrenches and a hammer, you're good to go. And you don't need to be an expert carpenter, either.






It only takes two to assemble a pergola in half a day. Every piece is clearly marked, and has been carefully inspected to make sure it fits together smoothly. Your finished pergola will not only look great, it will be stable and strong.



With our guide you'll have clear, step-by-step instructions. Each step is illustrated with a photo and contains a clear and detailed explanation. No guesswork, no confusion.







4. ... Or Go With a Pro

You may prefer to have our professionals assemble your pergola for you. Simply let your dealer know. You can count on courteous workmen that will respect your property and clean up completely before they leave.





SEE WHAT OTHER CUSTOMERS BUILT

30 🔅 ON-SITE PICTURE GALLERY

HBWW_Pergola_Final.indd 30-31



ON-SITE PICTURE GALLERY



LANDSCAPE PERGOLAS

 \mathbf{O}