



# Nicole de la Cruz

COMEDY SKETCHES | SINGER | ACTRESS



#### @NICOLEMARIEDLC



#### BACKGROUND

Nicole de la Cruz is a singer-songwriter, actress, filmmaker and TikTok Content Creator. She moved to Los Angeles in 2015 to further her artistic career as a singer and actress. Nicole turned to TikTok as a creative outlet for her music and acting. She began posting short character sketch videos in February 2021 and has since gained over 300 million views and 28 million likes across all her videos and 400k+ followers. Outside of TikTok, you can also find her growing Youtube Channel and Instagram, with her Official Music Video for her single "Moonstruck" having garnered over half a million views on Youtube to date.

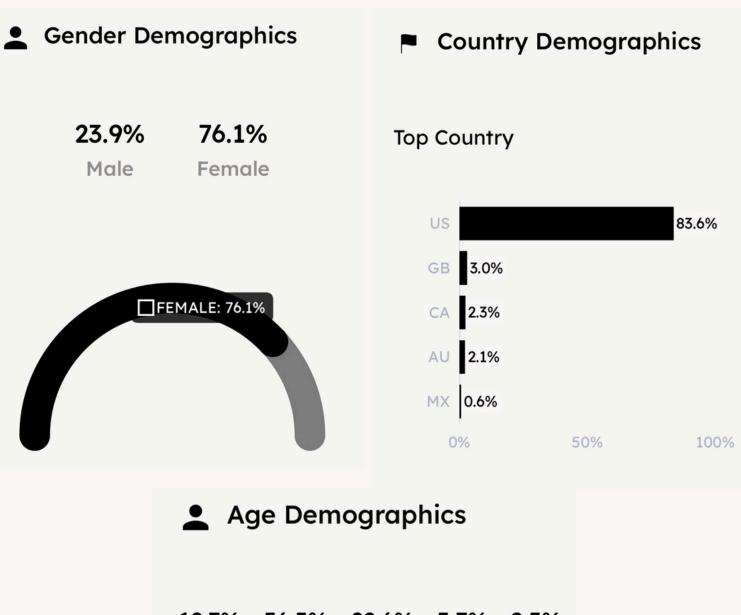


vinny@indieconnect.com

www.nicoledelacruz.com

+1 (615) 568-4736

## Demographics



12.7%	56.5%	22.6%	5.7%	2.5%
13-17	18-24	25-34	35-44	45-65



## Social Blade Statistics - TikTok

#### TIKTOK STATS SUMMARY / USER STATISTICS FOR NICOLEMARIEDLC (2024-05-29 - 2024-06-11)

DATE	FOLLOWE	RS	FOLLOWIN	G	LIKES		UPLC	DADS
2024-05-29 Wed		405,100		101	-	29,100,000		1,337
2024-05-30 Thu	+300	405,400	-	101	+100,000	29,200,000	-	1,337
2024-05-31 Fri	+300	405,700		101	-	29,200,000		1,337
2024-06-01 Sat	+300	406,000		101	-	29,200,000		1,337
2024-06-02 Sun	+500	406,500		101	-	29,200,000		1,337
2024-06-03 Mon	+400	406,900		101	+100,000	29,300,000	-	1,337
2024-06-04 Tue	+400	407,300		101	-	29,300,000		1,337
2024-06-05 Wed	+500	407,800	-	101	-	29,300,000	+4	1,341
2024-06-06 Thu	+600	408,400	+1	102	+100,000	29,400,000	+5	1,346
2024-06-07 Fri	+500	408,900		102		29,400,000	+3	1,349
2024-06-08 Sat	+1,200	410,100		102	+100,000	29,500,000		1,349
2024-06-09 Sun	+800	410,900		102	-	29,500,000		1,349
2024-06-10 Mon	+900	411,800		102	-	29,500,000		1,349
2024-06-11 Tue	+900	412,700	+1	103	+100,000	29,600,000	+3	1,352
Daily Averages	+634		+1		+43,334		+2	
Last 30 days	+19,000		+8		+1,300,000		+55	

#### Additional Statistics Provided by #paid

Average engagements	7,866
Engagement Rate	12.15 %
Cost Per Engagement	US\$0.32
Median Views	21,218
Median View Rate	5.31 %
Average Views	64,719

#### Stats Last Updated: 2024-05-21

The Average Views, Likes, Comments, Shares, and Engagement % are calculated based on data from the last 12 posts. Cost Per Engagement is calculated based on the cost of one TikTok video, divided by the average post engagements.

### Social Blade Statistics - Youtube

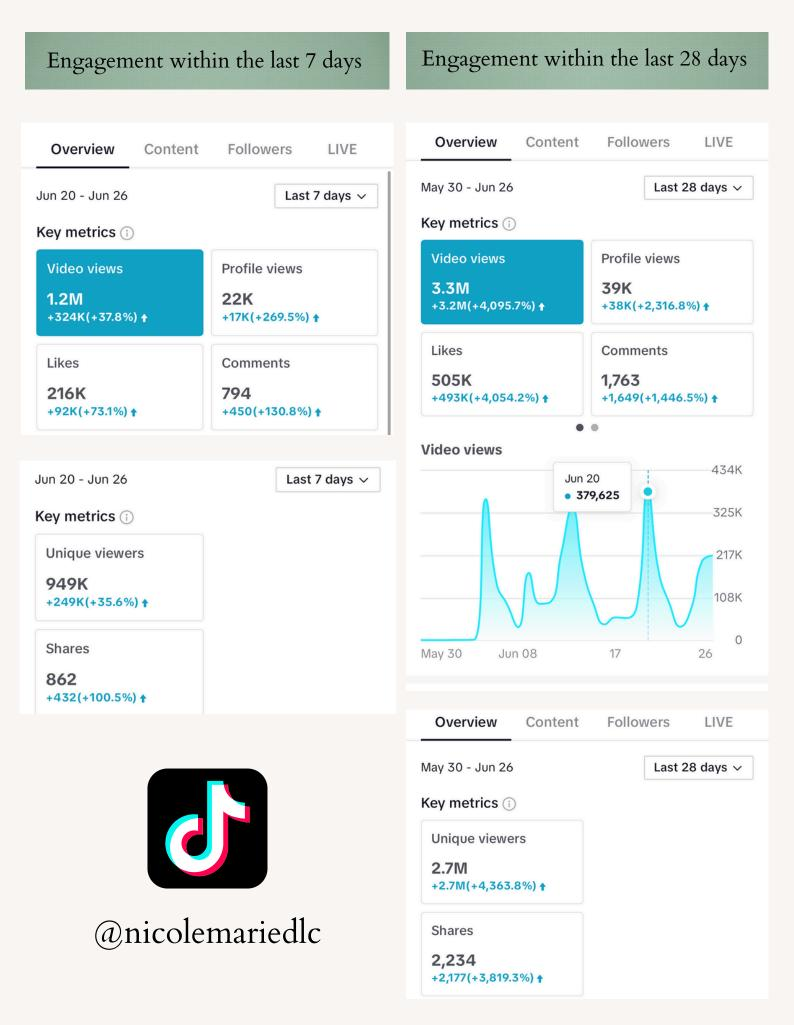
#### YOUTUBE STATS SUMMARY / USER STATISTICS FOR NICOLE DE LA CRUZ (2024-05-29 - 2024-06-11)

DATE		SUBSCR	IBERS	VIDEO VIEW	'S	ESTIMATED EARNINGS
2024-05-29	Wed	+600	19.8K	+287,435	7,825,531	\$72 - \$1.1K
2024-05-30	Thu	+1.3K	21.1K	+231,113	8,056,644	\$58 - \$924
2024-05-31	Fri	+700	21.8K	+365,349	8,421,993	\$91 - \$1.5K
2024-06-01	Sat	+300	22.1K	+337,651	8,759,644	\$84 - \$1.4K
2024-06-02	Sun	+700	22.8K	+409,329	9,168,973	\$102 - \$1.6K
2024-06-03	Mon	+600	23.4K		9,168,973	\$0 - \$0
2024-06-04	Tue	+500	23.9K	+394,291	9,563,264	\$99 - \$1.6K
2024-06-05	Wed	+300	24.2K	+414,043	9,977,307	\$104 - \$1.7K
2024-06-06	Thu	+500	24.7K	+440,595	10,417,902	\$110 - \$1.8K
2024-06-07	Fri	+500	25.2K	+120,170	10,538,072	\$30 - \$481
2024-06-08	Sat	+100	25.3K	-	10,538,072	\$0 - \$0
2024-06-09	Sun	+500	25.8K	+135,259	10,673,331	\$34 - \$541
2024-06-10	Mon	+500	26.3K	+341,237	11,014,568	\$85 - \$1.4K
2024-06-11	Tue	+400	26.7K <b>O LIVE</b>	+195,743	11,210,311	\$49 - \$783
Daily Averages	4	+674		+269,338		\$67 - \$1.1K <sup>@</sup>
Weekly Average	es 📢	+4.71K		+1,885,366		\$471 - \$7.5K 🙆
Last 30 Days «	\$	+20.2K		+8,080,114		\$2K - \$32.3K <sup>©</sup>



#### @nicoledelacruz

# **Engagement Analytics**



### Service

30-60 SECOND SKETCH COMEDY VIDEO INCORPORATING YOUR BRAND AND/OR PRODUCT



## Socials

TIKTOK: @nicolemariedlc INSTAGRAM: @nicolemariedlc YOUTUBE: @NicoledelaCruz WEBSITE: nicoledelacruz.com

#### Contact

Email: vinny@indieconnect.com Phone: +1 (615) 568-4736

