

Rules and Regulations

Last Updated on 17/08/2020 and this version supersedes all earlier versions

These rules belong to Canine Hoopers UK and must NOT be copied or reproduced without written permission.

Contents

About Canine Hoopers UK	4
1.1 Mission Statement	4
2. Canine Hoopers UK Shows	4
2.1 Eligibility for Entry	4
2.2 Registering Dogs	5
2.3 Show Licenses.	5
Progression Events	5
2.4 Registering Handlers	6
3. Dog Sizes	6
3.1 Size Category Chart	6
3.2 Official Measurement	7
4. Levels	7
4.1 Progression	7
4.2 Earning Points	7
4.3 Placings	8
5. Class Types	8
5.1 Hoopers	8
5.2 Barrellers	8
5.3 Tunnellers	8
5.4 Touch N Go	9
5.5 Special Classes	9
5.6 Teams	9
5.7 Pairs	9
6. Equipment Specifications	9
6.1 Hoops	9
6.2 Barrels	
6.3 Tunnels	10
6.4 TanGo Mat	11
7. Scoring	11
7.1 Elimination	12
7.2 General Rules	
8. Competitions and Shows	13
8.1 Holding Canine Hoopers UK Shows	13
8.2 Entries and Schedules	14
8.3 Ring Layout	14
8.4 Course Design	14

8.5 Obstacle Spacing	15
8.6 Not For Competition (NFC)	15
8.7 Rosettes and Awards	15
8.8 Re-Runs	16
8.9 Judges	16
9. Extras	16
9.1 Distance Handling Boxes (DHB)	17
9.2 Bonus Boxes (BB)	17
9.3 Challenge Lines (CL)	17
10. National Finals	
11. Tri Score Tournament	
12. Good Hoopers Awards	
13. Code of Ethics	
14. Disciplinary Procedure	
Appendix 1	

About Canine Hoopers UK

Canine Hoopers UK was formed in 2017 to provide UK handlers and their dogs with a fun, low-impact sport. Clubs are able to host Canine Hoopers UK shows/competitions/Instructors courses.

Canine Hoopers UK Accredited Trainers will have been thoroughly assessed and only accredited to Canine Hoopers UK once instruction is at a high standard. We are committed to making sure that all Canine Hoopers UK Accredited Trainers are teaching to a high standard and that they are using modern force free training techniques. All Accredited Trainers will promote responsible dog ownership and will adhere to Canine Hoopers UK strict code of ethics.

The purpose of the Canine Hoopers UK competitions are to enable competitors to showcase their "teams" abilities, with a team comprising of one handler and dog partnership. Hoopers courses should encourage the dog to run naturally, with suitable teamwork challenges according to level of ability.

1.1 Mission Statement

Canine Hoopers UK strives to protect the long term well-being of the dog by maintaining flowing courses of low impact obstacles. Canine Hoopers UK aims to be an inclusive dog sport making sure that this sport is accessible to all dogs and handlers, in particular those handlers with limited mobility.

Canine Hoopers UK also strives to promote only force free modern training techniques through the assessment and accreditation of Canine Hoopers UK Accredited Trainer Scheme.

2. Canine Hoopers UK Shows

Handlers and their dogs should aim to compete as a smooth functioning team. Handlers should conduct themselves in a sportsmanlike manner and it is the responsibility of the handler to ensure that their dog has received suitable training for the classes in which they are competing. The dog's health and welfare should be the number one priority at all times for the handler.

2.1 Eligibility for Entry

Dogs must be a minimum of 15 months of age in order to compete at a Hoopers UK competition. If a dog turns 15 months of age during a show then it may be entered into the whole show. For example, if a dog was to turn 15 months of age on the Sunday of a 2 day show, it is eligible to enter the classes on the Saturday of that show also.

Any dog, whether pedigree or crossbreed, that is fit and healthy and trained is eligible to enter a Canine Hoopers UK Show. Dogs must be registered with Canine Hoopers UK to be eligible to compete.

No puppies under the age of 8 weeks allowed to attend shows.

Bitches in season are allowed to compete but must be kept away from the ring areas when not competing. Bitches in season must be kept on lead except when in the ring. No mating of bitches allowed within the precinct of the show.

All Canine Hoopers UK shows are open to everyone who is registered with Canine Hoopers UK and agrees to abide by all rules and regulations set forth by Canine Hoopers UK. Canine Hoopers UK reserves the right to refuse membership, show licences and entry fees.

Competitors and all who attend Canine Hoopers UK shows are expected to behave in a civilised and sportsmanlike manner towards other people and dogs. Failure to do so may lead to disciplinary procedures.

No competitors, handlers or spectators, or their dogs may enter a ring when it is out of use. Anyone found to be in a ring without permission may be formally warned or excluded from the remainder of the event without a refund.

Children are the responsibility of their parents or guardians at all times whilst in attendance at Canine Hoopers UK shows.

Judges have the authority to dismiss dogs and handlers from their rings. The judge's decision is final.

Show managers have the authority to dismiss any dog or person from the showground without a refund. The show manager's decision is final.

All dogs and persons entered at Canine Hoopers UK shows are entered at their own risk. Whilst every care will be taken to ensure the health and safety of all attendees, Canine Hoopers UK and any subsequent show managers will not be held responsible for loss, damage or injury however caused, to dogs, persons or property whilst at the event.

2.2 Registering Dogs

A dog must be registered with Canine Hoopers UK in order to compete at a Canine Hoopers UK show.

Dogs can be registered online on the website or you can download a registration form and send it through the post or by email along with the correct fee. Once a dog has been assigned a registration number it will be permanent.

Competitors must always ensure they use the correct registration number for their dog. If a handler enters a dog with an incorrect registration number then any points earned at the show that dog may not be eligible to receive them.

2.3 Show Licenses.

Clubs and individuals can apply directly to Canine Hoopers UK for a License to hold a registered Canine Hoopers UK show. There is a set fee per licence irrelevant of numbers of classes held or size of show. Application forms can be downloaded from the website <u>www.caninehoopersuk.co.uk</u>. Once approved, show licence numbers must be displayed on show schedules.

Progression Events

These events will be licensed and only allowed to take place during the period of disruption caused by the current outbreak of Coronavirus. They will cease once the all-clear has been given for normal show gatherings to take place.

All events must follow Canine Hoopers UK Rules & Regulations and these additional Covid-19 guidelines.

- Organisers must check and confirm that their insurance is valid for the event.
- Courses are set by an ACHUKI or an Adv.ACHUKI. It is suggested that designing courses that can be safely reversed would be advisable.
- Course runs will be judged and timed as normal.
- Points will be accepted towards the handler & dog team's progression through the CHUK competition levels.
- The number of competitors and dog(s) on site must comply with the current Government guidelines regarding the number of people allowed to congregate.
- Hand sanitisers must be available. Competitors should be asked to bring their own, as well as the host providing, hand sanitisers.
- Hand washing facilities should be available if possible.
- Competitors should be advised to bring disposable gloves.
- Current Social Distancing Rules must be adhered to at all times and any competitor breaching these, except in an emergency, may be disqualified from events without any refund.

Entries must be booked to a specific time-slot, allowing time for toilet and rest breaks between runs where more than 1 course is set up, and for competitors to depart before the next person/group arrives.

2.4 Registering Handlers

All handlers must be registered with Canine Hoopers UK in order to compete at a Canine Hoopers UK show. All handlers registered with Canine Hoopers UK agree to abide by Canine Hoopers UK Rules and Regulations. Any handler not adhering to the Rules and Regulations may be subject to disciplinary procedures.

3. Dog Sizes

Dogs will be split into different size categories. Dogs must be measured at their first show in order for them to compete in the correct size category. Dogs will have their foreleg measured, their Ulna. They are measured from their Carpal joint (wrist) up to their elbow. See Appendix 1.

Dogs must be a minimum of 15 months old for their first measure. Dogs must have a second measure once they turn 2years old. Their second measure must take place at the first show they attend after turning 2 years old. If a dog is over the age of 2 years when they are first measured then they do not need to have a second measure.

3.1 Size Category Chart

Ulna Length	Size Category
Up to 15cm	Small
15.1cm and over	Large

3.2 Official Measurement

Once a dog has been measured, their official measurement will be recorded on the Hoopers UK database. A pdf file of all dogs that have been measured will be available to view on the Hoopers UK website.

4. Levels

There are five different levels of competition: Starters, Novice, Intermediate, Advanced and Masters.

Dogs aged over 7years are eligible to register and enter as Veterans. Handlers can opt to move their dogs into Veterans at any point following their 7th birthday, we just ask everyone to use common sense and remain sports-manly with this choice and advise they only to move to veterans once the dog needs it. Once a dog has moved into Veterans they will remain there for the remainder of their competition years.

4.1 Progression

In order to progress up to the next level of competition, you must gain the required number of points at each level. A minimum of 50% of progression points must be gained from qualifying rounds.

Starters to Novice – 200 Points gained in Starters level in order to progress to Novice Level.

Novice to Intermediate – 300 Points gained in Novice level in order to progress to Intermediate Level.

Intermediate to Advanced – 400 Points gained in Intermediate level in order to progress to Advanced Level.

Advanced to Masters – 500 Points gained in Advanced level in order to progress to Masters Level.

Official record books can be purchased directly from Canine Hoopers UK on the website <u>www.caninehoopersuk.co.uk</u>. These are perfect for keeping up to date with points earnt and points needed to progress to the next level. They also contain achievement sections where you can record your Good Hoopers Awards and others achievements.

4.2 Earning Points

Points are earnt by completing a qualifying round at competitions.

EXTRAS	Minimum Points	Maximum Points	Has to be clear?
Bonus Box	5	20	Only for Bonus Section(s)
Distance Handling Box	15	15	Yes
Challenge Lines	5	15	Yes

	Points Awarded
Clear round within standard course time	10
Clear round over standard course time but	5
within maximum course time	
Fastest clear round for that course	5

Points can be earned from multiple sources for one class. E.g. Fido does a clear round in the fastest time whilst his handler remains behind one of the challenge lines. That one run will earn Fido 10+5+10 = 25 points.

4.3 Placings

At Canine Hoopers UK competitions, the winner is the least faults in the fastest time at Starters Level.

Once you are competing in Novice level and above, Extra points are taken into account. From Novice level and upwards, results are least faults, highest points, fastest time.

5. Class Types

There are 7 different class types, offering 4 different progression options.

A dog can only be entered into one level per class type.

Once a dog has gained enough points at their current level for a particular class type, then that dog is required to compete at their new higher level from the following day.

(H) Hoopers – Points gained in Hoopers classes will only count for progression in this class.

(B) Barrellers – Points gained in Barellers classes will only count for progression in this class.

(T) Tunnellers – Points gained in Tunnellers classes will only count towards Tunnellers classes

(TG) Touch n Go – Points gained in Touch n Go classes will only count towards Touch n Go classes.

(S) Special Classes – These classes don't count for progression.

(TM) Teams – These classes don't count for progression

(P) Pairs – These classes don't count for progression

5.1 Hoopers

A course made entirely of Hoops. The judge will design and number the course. You will be given time to walk the course before the class starts.

A judge may include a Bonus Box/Distance Handling Box/Challenge Lines.

5.2 Barrellers

Barrellers is a numbered course set by the judge that may contain Hoops, Barrels and Tunnels. You will be given time to walk the course before the class starts.

A judge may include a Bonus Box/Distance Handling Box/Challenge Lines.

5.3 Tunnellers

A course using mostly Tunnels, but may also contain barrels and hoops. The judge will design and number the course. You will be given time to walk the course before the class starts.

A judge may include a Bonus Box/Distance Handling Box/Challenge Lines.

5.4 Touch N Go

A numbered course designed by the judge that must contain a TanGo Mat and may contain Hoops, Barrels and Tunnels. You will be given time to walk the course before the class starts.

A judge may include a Bonus Box/Distance Handling Box/Challenge Lines.

5.5 Special Classes

These classes will include any of the eligible equipment for a Canine Hoopers UK show and may have special rules. Special classes will have a description included in the show schedule.

5.6 Teams

Three handlers and three dogs must complete the course with the least faults in the fastest time. There is no baton change. Judges will give a briefing for this class when it is ready for walking.

5.7 Pairs

Two handlers and two dogs must complete the course set by the judge with the least faults in the fastest time. There is no baton change. Judges will give a briefing for this class when it is ready for walking.

6. Equipment Specifications


Equipment used for competitions must conform to these standards. Equipment must be maintained to a safe level at all times.

6.1 Hoops

The height of the hoops should be 36" and the width is 34"-36". The hoop is constructed of two pieces, the base and the hoop. The base of the hoop should be 34"-36". There should be support feet extending 12" in each direction on one side and uprights that are 16" - 18" tall. The base is made from $\frac{3}{4}"$ schedule 40 PVC, alternative pipe measuring 21.5mm can also be used. The "hoop" part is made from hula hoops or PEX pipe material that is 92" long and is inserted into the 16" - 18" base uprights. The PEX pipe is pushed in until it contacts the bottom of the hoop base. The top of the rounded hoop should be 36" tall. Below is a photo of a completed hoop.

Hoop bases can be made from other materials providing they are safe and have no sharp areas where a dog could injure themselves.

Hoops can be weighted down or pegged down in order to maintain their position outside in the elements.



6.2 Barrels

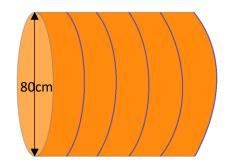
Barrels used should be made of either a mesh material, fibre, cloth, metal or plastic material. Barrels should be 23"-27" in diameter and not less than 28" tall. One end of the barrel should be solid or of a type that a tunnel holder or some other weighted item could be placed inside or on top to hold the barrel in place in case of windy situations. Some of the common types of barrels used are the blue barrels, or EcoBins used for composting, or pop-up mesh barrels that meet the height and width criteria.



6.3 Tunnels

Tunnels should have a diameter of 80cm. Tunnels should be a minimum of 1 metre and a maximum of 3 meters in length.

Tunnels must be safely secured at all times when in use. Sandbags may be used or straps that are pegged down may be used. When securing the tunnel, straps should cross at least one of the Tunnels spines to prevent the fabric from being pulled down in-between the Tunnels spines and therefore decreasing the minimum diameter of the tunnel. Tunnels in the same ring must all have the same diameter. The dogs entry line into tunnels MUST be straight. Tunnel exits must be straight although a slightly offset hoop out of a tunnel will be acceptable. Tunnels must always be secured at the entrance and exit. The acceptable number of sandbag pairs saddle-bagged over the top of the tunnel are; 1m would have 2 pairs, 2m would

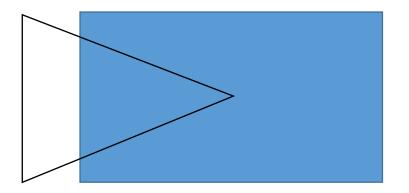


have 2 pairs, 3m would have 3 or 4 pairs.

6.4 TanGo Mat

Tango mats are 900mm wide and 1800mm long. Mats must be made from a non-slip rubber material. The marker poles can be free standing or can stick into the ground and must be between 1000mm and 2000mm in height. The Tango mat must be fully secured at all times using the straps. No sharp entrances onto the mat or exits off the mat. The poles and straps must not be placed directly onto the corners of the TanGo Mat – see picture.





The dog's line when entering and exiting the Tango Mat should mean that the centre of the mat can be seen without the dog having to bend around the marker poles

7. Scoring

5 faults for deliberately making contact with your dog during competition.

5 faults for a refusal – the dog must be in a position to take the obstacle and turned/moved away or the dog must have gone past the point of entering the obstacle correctly and in order to complete the obstacle correctly would have to go back on itself.

If the dog runs past the first or last obstacle, they will incur 5fts for a refusal and will be given the standard course time as their time.

TanGo Mat – the dog must make contact with the mat and must enter between the entrance marker poles and exit between the rear marker poles whilst moving forwards at all times. Any deviation from this will

incur 5 faults. Examples which would lead to 5 faults being awarded at this obstacle are: Dog does not pass between both sets of marker poles in the correct order, dog does not make contact with the mat, dog misses the obstacle entirely, dog becomes stationary, spins or otherwise breaks their forward motion.

Handler and dog teams must attempt the course in a sportsmanlike manner and must do their best to take every obstacle in the correct order. Any deliberate missing of obstacles will result in dismissal from the ring. Any obstacles that are missed by a dog being on an incorrect line from a previous obstacle but that has made an attempt to get to the correct obstacle will be expected to continue without retaking the missed obstacle and will simply be faulted 5f for the missed obstacle. If a dog misses 3 obstacles in one run this will result in an elimination

Standard course time is 45 seconds and maximum course time is 90 seconds.

Time faults - Any fraction of a second over maximum course time will be added to the total number of faults as that fraction of time, e.g., 1.23 seconds = 1.23 faults

7.1 Elimination

Taking an obstacle out of order, even if only partially, the dog does not have to complete the incorrect obstacle to be eliminated. The only exception to this rule is the refusal of an obstacle – see above.

A dog having gone past the point of entering the next obstacle (refusal), should the dog return to take the refused/missed obstacle, the dog shall be eliminated for wrong course.

Fouling in the ring.

Harsh handling – this MUST also be reported to show management immediately.

Carrying something in the hand whilst under test, with the exception of a mobility aid – except in Starters.

Feeding a dog in the ring.

Signs of aggression in the dog – this includes the dog biting the handler. Note – reactive dogs will be given adequate space before during and after their run in order to allow them to join in the fun.

Starting before told to do so.

Dogs running in the wrong level.

Dangly pieces (eg. tag) attached to dogs collar

Dog wearing any incorrect equipment, eg harness.

7.2 General Rules

- Competitors are responsible for ensuring that dogs are adequately trained to a safe standard for the nature of the competition entered.
- Dogs that are suffering from a contagious or infectious disease or have been in contact with any dog suffering from a contagious or infectious disease within 21 days prior to a show must not be brought to the show venue.
- It is the competitors' responsibility to be available for their class.

- Dogs, whilst competing, can either have their collar removed or are permitted to wear a close fitting neck collar with nametags that are flush fitting. No discs or similar may be attached to the collar. No check, half check collars, harnesses or head collars are permitted.
- All awards must be collected on the day of the show.
- All dogs must at all times be kept under proper control whilst at the show venue including exercise areas, car parking and camping areas.
- Any person in charge of a dog is required to remove, as soon as possible any fouling caused by their dogs within the show venue including car parks and camping areas. This includes any adjacent dog exercising areas.
- No person shall carry out any physical disciplining or excessive harsh verbal correction of a dog at any time within the precincts of the show.
- The mating of bitches within the precincts of the show is forbidden
- Judges must judge in accordance with these Rules and Regulations.
- The Judge is responsible for the design of their course and must at all times give total consideration to the safety of the dog and handler.
- Judges must submit course plans as and when requested by the show organisers.
- Judges must observe the dog and handler at all times whilst they are in the ring.
- A silent toy may be carried by the handler when running in the Starters classes only. The dog is not permitted to make contact with the toy at any point during the run.
- Competitors to queue 6ft apart whilst exact spacing will not be completely enforced, competitors are expected to respect each other's space, especially in the case of reactive/yellow dogs.
- Competitors to keep 6ft back from the ring boundary when the ring is in use.
- Dogs are not allowed to be lunging at the rings, other competitors or their dogs.
- No skateboards/roller skates/bikes etc to be used around the show rings.
- Prior to course walking, judges may run a white dog or ask for a white dog to be run in order to check their lines etc. White dogs are not allowed to compete in the same class where they are run as a white dog.
- Handlers must not make deliberate contact with any of the equipment during their run.
- Handlers must not pass over or through any piece of equipment during their run.
- Dogs and handlers may only enter the ring once instructed to do so.
- Dogs may only enter the ring in order to complete their test but should not be in the ring at any other time.
- Toys, Leads and any other Handler belongings must be placed inside the exit chute and not left within the ring boundary whilst the dog and handler are competing.

8. Competitions and Shows

Any club, society or individual can apply to Canine Hoopers UK for a show licence in order to hold shows under Canine Hoopers UK Rules. Such shows will be eligible for point's progression within Canine Hoopers UK.

8.1 Holding Canine Hoopers UK Shows

At every competition the show organiser/manager will provide or make provision for:

- Copy of Canine Hoopers UK Rules and Regulations the most up to date version
- Registration Forms
- Show Schedule MUST contain the CHUK show licence number

- Adequate toilet facilities
- Equipment to Canine Hoopers UK Regulations
- Suitable ring surface
- Electronic Timing
- Back up stopwatches
- Rosettes and Trophies
- Qualified Judges

All shows must be fully insured and have their insurance documentation with them at the show.

In the event of cancellation of the show through circumstances beyond Canine Hoopers UK's or show management's control, the show management may defray such expenses from the entry fees to cover the cost of the show preparation. These accounts must then be made available to the public.

8.2 Entries and Schedules

All competitions will be available to enter by paper. Most shows will also be available to enter online.

The following items must be included in all schedules:

- Canine Hoopers UK logo
- Canine Hoopers UK Show Licence Number
- Dates and announcement that the show is being held under Hoopers UK Regulations
- Closing date of entry
- Schedule of classes and fees
- Description of classes offered
- Name of training centre, individual, club
- Name of Show Manager
- Official Canine Hoopers UK show entry form
- Disclaimer

8.3 Ring Layout

Rings should be a minimum of 20 x 20 metres. Rings must be suitable for the tests being held within them and should not be less than 20m x 20m, ideally rings should be 30 x 30 metres or bigger. The surface should be suitable for the safe running of dogs and handlers and be free from rocks, trees, holes, and so on, and must allow for all obstacles to sit level where placed. Rings must be fully fenced and include an entrance and exit chute.

8.4 Course Design

Judges are responsible for the design of their courses. When designing their courses the judge must at all times give total consideration to the safety of the dog and handler. Particular care should be taken to make sure that the course is smooth and flows from one obstacle to another. This must include safe entry and exit angles to tunnels and TanGo mats. Tunnels must be kept straight. Courses will contain a minimum of 15 obstacles and a maximum of 24 obstacles. Pull-throughs, round the backs, sharp turns and wraps on hoops are not permitted. This includes wrapping the first obstacle. Dogs must start from the numbered

side of the first obstacle and cannot be sent around from the wrong side. No more than 2 changes of direction are permissible on consecutive obstacles. Course design must not allow dogs to return to negotiate the immediately preceding Hoop, Tunnel or TanGo Mat.

Obstacles will be numbered and must be taken in the correct order. The placement of the number for an obstacle will determine in which direction it should be taken. Where a number is placed in the centre of an obstacle, competitors will be able to take the obstacle in either direction. Barrel numbers will usually be placed on the floor out to the side of the side that the dog must pass. Where this is not possible, numbers can be placed on top of the barrels providing it is made clear in which direction the dog must traverse the obstacle.

Standard course time is 45 seconds and maximum course time is 90 seconds.

8.5 Obstacle Spacing

In the Starters level, obstacles are required to be spaced 4-5 metres apart. For Novice level and above obstacles should be spaced a minimum of 5 metres apart.

It is expected that the distance between the obstacles will be increased as the difficulty of the courses increases. E.g. Starters may have between 4 and 5 metres between obstacles, Novice 5-6 metres and then Masters competitors may experience up to 8 metres between obstacles.

When measuring courses, the judges should measure the dog's path between obstacles.

8.6 Not For Competition (NFC)

A handler may choose to run NFC in any class in which they are eligible to compete. The handler must inform the scrime upon entering the ring before commencing their run. The handler then has the standard course time to train in the ring.

A silent toy may be used when running NFC. Alternatively a licky bottle treat, a solid lick stick or a solid chew of some sort may be used, E.g. pigs ears, stag bars, bull bars, horns etc. Training Treats/small individual treats may NOT be taken into the ring. Chews that crumble may NOT be taken into the ring.

8.7 Rosettes and Awards

All rosettes must clearly say Canine Hoopers UK.

All qualifying runs will be eligible for a Q rosette if outside of the placings.

Placement rosettes will be awarded to 20% of pre-entered numbers.

Trophies/Prizes will be awarded based on pre-entered class numbers.

Trophies/Prizes will be awarded as follows:

✓ 5 or less dogs in class – no prize/trophy

- ✓ Less than 20 dogs in class -1^{st}
- ✓ 21 to 40 dogs in class -2^{nd}
- ✓ 41 to 60 dogs in class -3^{rd}
- ✓ 61 to 80 dogs in class -4^{th}
- ✓ 81 to 100 dogs in class -5^{th}

8.8 Re-Runs

If a judge offers a competitor a re-run then faults etc will stand and the competitors will just be running for time. If the handler/dog team are eliminated then no re-run will be given except through judge's discretion. If an incidence occurs which causes the dog to fault but is the same incident that causes the judge to offer a re-run then that fault will be discounted.

Re-runs may be offered when timing equipment fails or if some such circumstances arise that the judge deems it fair to offer one.

Conditions outside of the ring are outside of the judge's control.

8.9 Judges

Level 1 Accredited Canine Hoopers UK Instructors are able to judge starters level only.

Level 2 Advanced Accredited Canine Hoopers UK Instructors are able to judge From Starters level up to Masters level.

Canine Hoopers UK Certified Judges who have passed the Level 1 Judges Course are able to judge Starters and Novice level.

Canine Hoopers UK Certified Judges who have passed the Level 2 Judges Course are able to judge Starters level up to Masters level.

Judges must judge in line with the current Canine Hoopers UK Rules and Regulations at all times.

Judges will always treat everyone fairly and politely. If competitors or other instructors raise concerns with you, you will listen and address their concerns in a fair and polite manner. Sometimes this will mean reassuring them and showing them the rule book. Other times this will mean adjusting something in your course.

9. Extras

Extra points can be gained during competitions. You will only find 1 type of "Extra" per course, eg. Bonus Boxes OR Challenge Lines OR Distance Handling Boxes. All Extras are optional. At all times handlers may run with their dogs and still achieve a qualifying score.

A box of 4 sides with an area measuring between 2m₂ and 16m₂ in a square/rectangular shape.

A hander is deemed to have left the box or crossed the line when one whole foot is placed on the other side of the markers, whilst the other foot remains inside/behind.

For handlers using mobility scooters, the handlers lowest point of contact must remain within the box/behind the line.

All courses are expected to contain an Extra option. Where Challenge Lines are used, all 3 must be present.

9.1 Distance Handling Boxes (DHB)

If a judge includes a DHB in the course then handlers have the chance to earn an extra 15 points.

DHB are usually only seen at Intermediate level and above.

The handler must be inside the DHB before the dog negotiates the first obstacle and must remain inside that box until the dog has completed the last obstacle on the course. If the handler leaves the box at any point before the dog has successfully completed the last obstacle then no extra points will be awarded. The DHB extra points will only be awarded for clear rounds.

9.2 Bonus Boxes (BB)

Bonus boxes allow handlers to remain in place for certain aspects of a course but then move for others without losing any extra points earned.

When designing the course the judge will determine different sections of the course that will be worth different amounts of points when handled from the BB. The judge must outline this in their briefing. The judge must also provide a paper copy showing which sections of their course are worth what amount of points. This paper copy must be on display in the ring whilst the course is walking.

E.g. 3-7 could be worth 5points. 10-15 might be worth 15 points as this section may be more difficult.

The handler is able to step into and out of the BB during their run. They must be completely inside the BB before their dog starts to negotiate a bonus section of the course and they must remain inside that box until that bonus section has been completed successfully in order to get the points for that section. This enables the handler to attempt certain parts of the course from a distance without having to remain in the box for the entire course.

When attempting Bonus Boxes, the extra points will only be awarded per BB section of the course completed successfully without faults.

9.3 Challenge Lines (CL)

A Challenge Line is used to split the ring area up.

There are always 3 Challenge Lines.

A handler that chooses to remain behind the very first CL will be awarded 15 points.

A handler that chooses to cross the first CL but remains behind the second CL will be awarded 10 points.

A handler that chooses to cross the first two CLs but remain behind the third CL will be awarded 5 points.

Challenge Lines will cross the entire ring horizontally so the handler has full freedom of movement across the width of the ring behind whichever CL they choose to remain.

A handler may change their mind during their run if they feel that is better for their dog. Just because the handler attempted to stay behind the first CL for the first part of the course doesn't mean that they cannot cross to the second CL later on. However, they would only be awarded the extra points for the LOWER CL.

CL points will only be awarded for clear rounds.

10. National Finals

From 2019 there will be a National Finals event held. Points gained throughout the year will determine who gets to compete in the Finals.

11. Tri Score Tournament

Annually an international Tournament will be held. This will be a combination of both individual runs and a team event. International Judges and competitors are invited to make this THE event of the Canine Hoopers UK competition year.

12. Good Hoopers Awards

All Accredited Canine Hoopers UK Instructors can off the Good Hoopers Awards scheme within their classes/training clubs/workshops.

There are four exciting levels to work towards: Foundation, Bronze, Silver, Gold.

Level 1 Instructors can teach and assess the Foundation, Bronze and Silver levels.

Level 2 Advanced Instructors can teach and assess the Foundation, Bronze, Silver and Gold levels.

13. Code of Ethics

All Canine Hoopers UK Accredited Trainers, Committee Members, Show Managers and any other representatives of Canine Hoopers UK MUST adhere to the Canine Hoopers UK Code of Ethics at all times.

- Cruelty, abuse or neglect to animals or humans will not be acceptable at any time. Anyone found being cruel, abusive or neglectful will be brought before the Committee and disciplinary action will be taken.
- To train dogs professionally with honesty, integrity and in the best interest of the dog, owner, the public and CHUK.
- Actively provide and promote force-free training methods and actively reject any methods or equipment that may cause physical or mental discomfort. Treatment of dogs being trained, handled or cared for by members must always be in line with accepted standards of good practice.
- Treatment must be humane. CHUK does not condone the use of prong collars, electric collars, electronic collars, choke chains or any other aversive tool.
- Respect the privacy and confidentiality of clients.
- Carry suitable professional insurance including public liability.

- Members agree to work within their professional limits and agree to refer owners with needs beyond those limits to a suitable professional.
- Accept CHUK Committee decisions as final after appeals process.
- Proactively benefit dogs and dog owners.
- Proactively promote CHUK.
- Not to bring the name of Canine Hoopers UK into disrepute
- You will be expected to act at all time within the law. Anyone breaking the law should not expect to receive any support from CHUK.
- Members have a duty to ensure that the general public are not put at risk as a result of their activities.
- Every member should at all times act in good faith towards their employer or client.
- Members should not act in any way, which might be detrimental to relationships with other professions.
- Members must act in good faith towards fellow members and to the organisation.
- CHUK rules should always be complied with, even in training.
- CHUK Instructors are not allowed to run training for instructors.

14. Disciplinary Procedure

If a person wishes to make a complaint against another person or their dog, it must be made to the Show Manager on the day of the event. All details of the incident must be given, along with a required £50 fee. A judge, Show Secretary or Show Manager may make a formal complaint without the required fee.

If a person wishes to make a complaint against a CHUK Accredited Trainer or other representative of CHUK then this must be done with 7 days of the incident occurring and must be done in writing directly to a member of the CHUK Committee.

The Show Manager must then investigate the incident by interviewing the accused and all witnesses. If the Show Manager feels that there is a case to answer, all details and information of the incident and £30 (£20 is kept by the show) must be sent to CHUK. At this time a cooling down period of 7 days begins. If the Show Manager feels that there is no case to answer then this will be stated to the complainant. The complainant may choose to either drop the charge or still proceed. If the decision is to proceed, the information gathered and the £30 must be sent to CHUK. If the decision is to drop the complaint, then £30 will be refunded to the complainant and the show will still keep £20. In addition, all information will still be sent to CHUK.

Once CHUK receives the formal complaint the accused will be notified in writing, to which they should reply within 14 days. At the end of this period, the complainant will be asked if they still want to continue. If they wish to proceed then CHUK will decide whether or not they feel there is a case to answer. If the complainant decides not to continue, then £20 will be refunded and CHUK will keep the remaining £10.

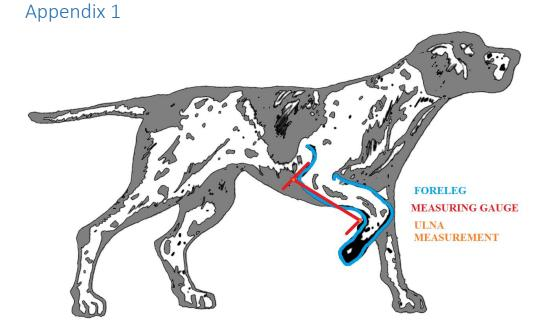
At any point that the complainant chooses to drop the charges, CHUK may still proceed with the case should they feel that it is warranted. CHUK may choose to investigate matters further before making a decision. If CHUK finds there is no case to answer both parties will be notified and all money will remain with CHUK. If the accused is found to be in breach of CHUK regulations, CHUK will inform the accused in writing and may impose fines, written or verbal warnings, bans, and costs. If fines are not paid, the account will be frozen and the accused will not be allowed to compete. In addition, the complainant will be notified of the decision and all money will be refunded.

The accused party will then have 14 days to appeal to CHUK in writing. An appeals hearing will then be set and conducted.

The following are examples of causes for a dog/handler being involved in a disciplinary process:

- Person to person aggression
- Dog to person aggression
- Dog to dog aggression
- Harsh or abusive handling of dog
- Serious breach of CHUK rules
- Impugning a judge's decision(s)
- Bringing the name of CHUK into disrepute
- Copying or reproducing any material belonging to CHUK without prior consent.

• Using social media to impugn or undermine a judge's decision or bringing the name of CHUK into disrepute.



20