



### A new era requires new thinking.

It demands a new understanding of the home; how we live, interact, unwind, and be productive. Bringing together the finest architects, designers, and artisans to deliver this unique vision, Haraya Residences offers an uncompromising new perspective on cosmopolitan living.

Haraya Residences is a vertical gated village located at the heart of Bridgetowne Estate, featuring a collection of 558 beautifully appointed residences in the South Tower and more forthcoming in the North Tower.

Take in the soaring views; lounge in the lofty Italianinspired loggias that redefine the experience of home living; rediscover a sense of freedom and vibrancy among the lush private landscapes and world-class

Welcome home to Haraya Residences.



### Project Overview

The first phase of Haraya Residences is a 558-unit residential development in Bridgetowne Estate. It is a development of Shang Robinsons Properties, Inc. (SRPI), a joint venture between Shang Properties, Inc. and Robinsons Land Corporation.

Bringing together some of the world's foremost architects and designers—such as concept architect P&T Group, interior designer FM Architettura, and landscape architect P Landscape—Haraya Residences dramatically reimagines urban living through the lens of a vertical gated village.

Each of the stunning one-bedroom, two-bedroom, three-bedroom, and penthouse suites features views of the city, lofty Italian-inspired loggia terraces, and sweeping new spatial configurations that expand the very notion of a home.

Haraya Residences is home to a suite of world-class amenities located at the heart of the vertical gated village, including the beautiful tropical pool, an expansive gardenscape, exquisitely appointed private event rooms, and much more.

### Features Summary

Number of residential floors	57
Number of units	558
Number of carparks	702
Passenger Lifts	6
Private Lift (For 3-Bedroom)	1
Service Lift	1
Indoor amenities spaces	2270 SQM
Outdoor amenities spaces	2500 SQM

### Facilities

- 24-hour management services by Shang
- Properties Management Services Inc.
- Dedicated reception and concierge
- 24-hour security
- Intercom with link to reception lobby
- CCTV monitoring system at lobby, all lifts, and amenities floor
- Access card for residents - RFID for vehicles
- RFID for venicles
- Retail entrance via access card
- Centralized fire detection, alarm, and protection system

### Unit Types

One-Bedroom	SQM Approx.	SQFT Approx.
A	68	731
B	62 - 63	667 - 678
C	60 - 61	645 - 656
D	66 - 67	710 - 721
F	86 - 87	925 - 936
I	63	678
Two-Bedroom	SQM Approx.	SQFT Approx.
E	139 - 140	1496 - 1506
H	107 - 108	1151- 1162
J	141 - 142	1517 - 1528
Three-Bedroom	SQM Approx.	SQFT Approx.
G	186 -187	2002 - 2012
Penthouse	SQM Approx.	SQFT Approx.
Penthouse A	497 - 507	5349 - 5457
Penthouse B	507 - 517	5457 - 5565

### BASEMENT

- Parking
- Carwash bay

### GROUND FLOOR

- Concierge
- Mailroom
- Main lobby - Lounge area

### AMENITY FLOOR (LEVEL 7)


- The Veranda
- Indoor
- Al Fresco
- The Tea Room - The Studio
- The Playroom
- The Library
- The Lounge

### AMENITY FLOOR (LEVEL 7 MEZZANINE)


- The Chef's Kitchen
- The Lobby Lounge
- The Game Room - The Viewing Room
- The Viewing Roo
- Changing Rooms
- Sauna

### THE LAWN (OUTDOOR AREA)

- Tropical Pool
- Kiddie Pool
- Jacuzzi
- Children's play area
- Outdoor lounge area - Garden areas
  - ai uei i di eds

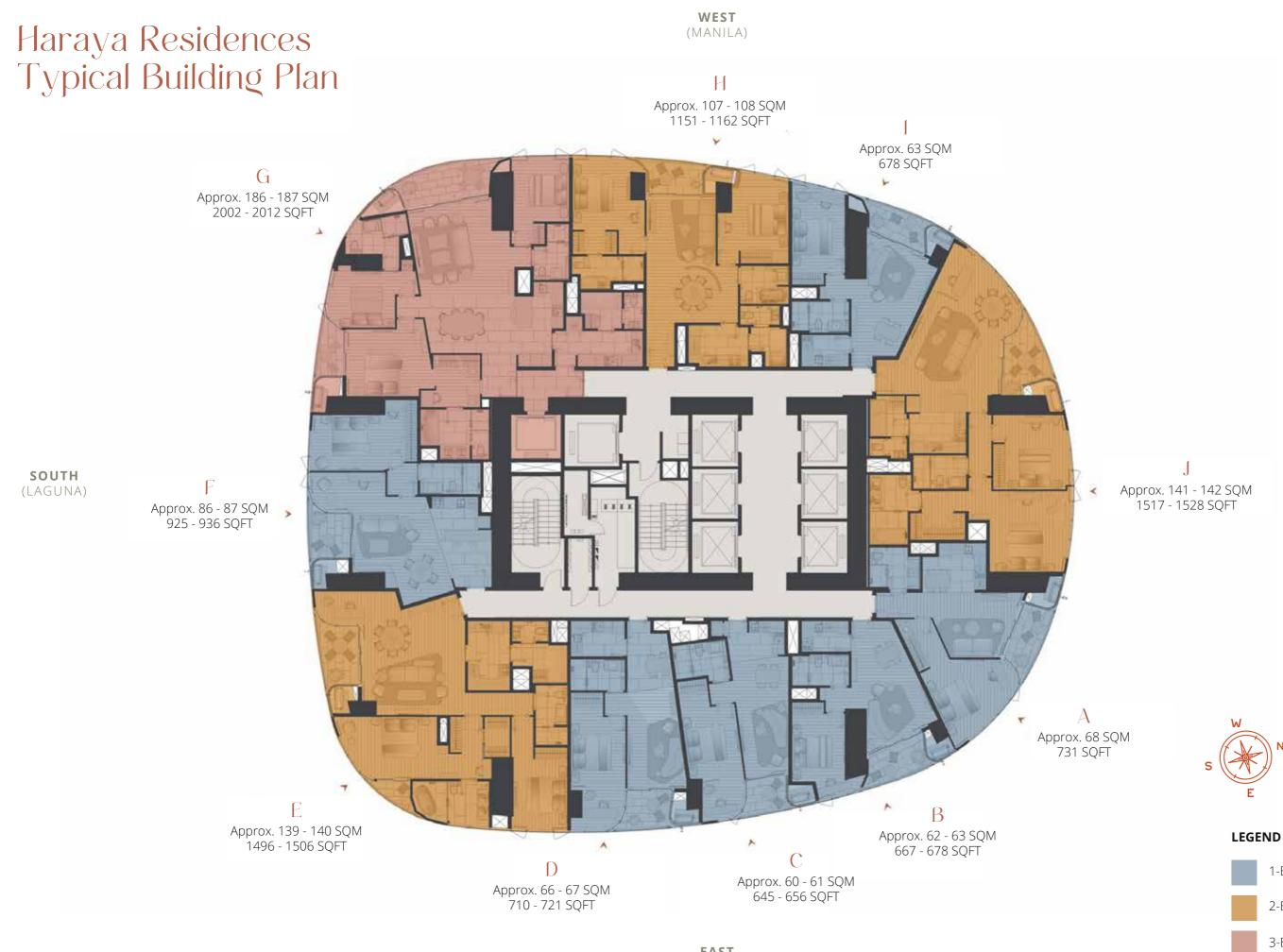


# Amenities



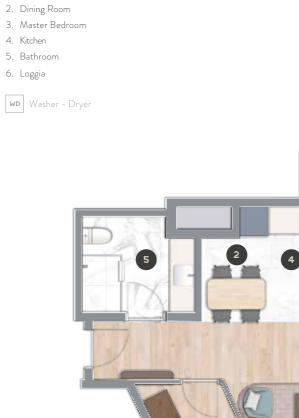
# Amenities Level 7 Mezzanine



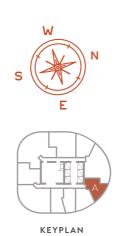


### NORTH (QUEZON CITY)

- 1-Bedroom Layout
- 2-Bedroom Layout
- 3-Bedroom Layout



1. Living Room



- Living Room
  Dining Room
- 3. Master Bedroom
- 4. Kitchen
- 5. Bathroom
- 6. Loggia
- WD Washer Dryer



\*Artist's perspective for illustration purposes only.

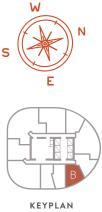
# One-Bedroom B

Unit size (including loggia): approximately 62 - 63 sqm / 667 - 668 sqft Loggia size: approximately 7 sqm / 75 sqft

\*Artist's perspective for illustration purposes only.

### One-Bedroom A

Unit size (including loggia): approximately 68 sqm / 731 sqft Loggia size: approximately 8 sqm / 86 sqft



- 1. Living Room
- 2. Dining Room
- 3. Master Bedroom
- 4. Kitchen 5. Bathroom
- 6. Loggia

WD Washer - Dryer







KEYPLAN

- 1. Living Room
- 2. Dining Room
- 3. Master Bedroom 4. Kitchen
- 5. Bathroom
- 6. Loggia
- Washer Dryer



\*Artist's perspective for illustration purposes only.

# One-Bedroom D

Unit size (including loggia): approximately 66 - 67 sqm / 710 - 721 sqft Loggia size: approximately 7 sqm / 75 sqft

\*Artist's perspective for illustration purposes only.

### One-Bedroom C

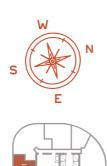
Unit size (including loggia): approximately 60 - 61 sqm / 645 - 656 sqft Loggia size: approximately 6 sqm / 64 sqft



KEYPLAN

- 1. Living Room
- 2. Dining Room
- 3. Master Bedroom
- 4. Kitchen
- 5. Bathroom
- 6. Loggia

WD Washer - Dryer



KEYPLAN



- 3. Master Bedroom
- 4. Kitchen
- 5. Bathroom
- 6. Loggia

WD Washer - Dryer





\*Artist's perspective for illustration purposes only.

# One-Bedroom I

Unit size (including loggia): approximately 63 sqm / 678 sqft Loggia size: approximately 7 sqm / 75 sqft

\*Artist's perspective for illustration purposes only.

# One-Bedroom F

Unit size (including loggia) approximately: 86 - 87 sqm / 925 - 936 sqft Loggia size approximately: 7 sqm / 75 sqft



\*Artist's perspective for illustration purposes only.

# Two-Bedroom E

Unit size (including loggia): approximately 139 - 140 sqm / 1496 - 1506 sqft Loggia size: approximately 10 sqm / 107 sqft

\*Artist's perspective for illustration purposes only.

# Two-Bedroom H

Unit size (including loggia): approximately 107 - 108 sqm / 1151 - 1162 sqft Loggia size: approximately 7 sqm / 75 sqft



0 6



1. Living Room 2. Dining Room 3. Master Bedroom 4. Walk-in Closet 5. En Suite Bathroom 6. Bathrooms 7. Secondary Bedrooms 8. Kitchen 9. Maids Bathroom 10. Maids Room 11. Loggia 12. Private Lift WD Washer - Drye 6 7 0 0 4 5

\*Artist's perspective for illustration purposes only.

### Three-Bedroom G

1.0

Unit size (including loggia): approximately 186 - 187 sqm / 2002 - 2012 sqft Loggia size: approximately 17 sqm / 182 sqft

\*Artist's perspective for illustration purposes only.

# Two-Bedroom J

Unit size (including loggia): approximately 141 - 142 sqm / 1517 - 1528 sqft Loggia size: approximately 9 sqm / 96 sqft



### MANILA View to the West



RIZAL View to the East





View to the North



### LAGUNA View to the South

QUEZON CITY

# Handover Provisions

### ENTRANCE

- Solid core main door with digital lockset

### LIVING AND DINING SPACES

- Engineered wood flooring / Porcelain tile flooring\*
- Painted walls and ceiling
- Split type airconditioning units

### MASTER AND SECONDARY BEDROOMS

- Engineered wood flooring
- Painted walls and ceiling
- Semi-solid core door
- Wardrobe
- Split type airconditioning units

### MASTER BATHROOM

- Porcelain tile flooring
- Full-height wall tiles
- Natural stone vanity countertop
- Glass shower enclosure
- Toto / Kohler (or equivalent) bathroom fixtures & fittings
- Multi-point water heater

### SECONDARY BATHROOM/S

- Porcelain tile flooring
- Full-height wall tiles
- Quartz stone vanity countertop sink
- Glass shower enclosure
- Toto / Kohler (or equivalent) bathroom fixtures & fittings
- Multi-point water heater

### KITCHEN

- F - Porcelain tile flooring Н - Painted walls and ceiling - Quartz stone countertop - Premium kitchen cabinet system Three - Stainless steel sink with pull-out spray faucet G - Branded appliances: fridge, built-in hood, built-in oven, induction cook top - Single-point water heater Penthouse - Combination washer and dryer (1-bedroom and 2-bedroom units) Penthouse A
- Separate washer and dryer (3-bedroom and penthouse units)

### MAIDS ROOM

- Porcelain tile flooring
- Painted walls and ceiling

### MAIDS BATHROOM

- Porcelain tile flooring
- Ceramic tile wall
- Bathroom sink, shower, and water closet

### BALCONY

- Porcelain tile flooring

### **OTHER PROVISIONS**

- Dedicated water and electricity meters
- Telephone / data provision
- Cable TV provision
- Intercom system

### \*depending on unit configuration

186 - 187 2002 - 2012 SQM Approx. SQFT Approx. 497 - 507 5349 - 5457

507 - 517

### - Architect of Record

Penthouse B

Consultants

- Lighting Consultant
- Structural Engineering Consultant
- Electrical Engineering Consultant
- Mechanical Engineering Consultant
- Plumbing Engineering Consultant
- Elevator Consultant
- Façade Engineering
- Conceptual Interior Designer
- Conceptual Architect
- Casas + Architects, Inc. Sy^2 + Associates, Inc. A. Licerio, Evangelista, Conception, Siva, Solis Contractors Inc. (ALECS) Roy Barry & Associates ALT Cladding, Inc. FM Architettura P&T Group

5457 - 5565

### Inclusions

- Fireman's lift

**Building Features** 

- Dedicated parking slots

- Dedicated mail room

- 60% back up power for residential units

- 100% back up power for common areas

- Dedicated utility meters for gas, water, and electricity

Unit Mix		
- One-Bedroom - Two-Bedroom - Three-Bedroon - Penthouse Unit	- 168 units n – 56 units ts – 2 units	
FIGUR Area of Offics		
<b>One-Bedroom</b> A B C D F I	<b>SQM Approx.</b> 68 62 - 63 60 - 61 66 - 67 86 - 87 63	<b>SQFT Approx.</b> 731 667 - 678 645 - 656 710 - 721 925 - 936 678
<b>Two-Bedroom</b> E H J	<b>SQM Approx.</b> 139 - 140 107 - 108 141 - 142	<b>SQFT Approx.</b> 1496 - 1506 1151 - 1162 1517 - 1528
Three-Bedroom	SQM Approx.	SQFT Approx.

### **Facilities and Services**

- 24-hour management services by Shang Properties Management Services Inc. - Dedicated reception and concierge - 24-hour security - Intercom with link to reception lobby - CCTV monitoring system at lobby, all lifts, and amenities floor - Access card for residents - RFID for vehicles - Service entrance via access card - Centralized fire detection, alarm, and protection system

### **Development Information**

- Site Area: 8440 sqm
- Building Height: 224.75 m
- Podium / Podium Carpark footprint: 6014 sqm
- Number of Units: 558
- Developer: Shang Robinsons Properties, Inc.

Worktecht Corporation (HK) Limited Isagani M. Martinez Consulting Engineer (IMMCE) FL Figueroa & Associates Inc. (FLFA)

### Developer Information

Haraya Residences is brought to you by Shang Robinsons Properties, Inc. (SRPI), a joint venture between Shang Properties, Inc. and Robinsons Land Corporation. The other luxury developments of SRPI include Aurelia Residences in Bonifacio Global City.

Haraya Residences joins Shang Properties' other luxury developments such as the Shang Grand Tower, The St. Francis Shangri-La Place, One Shangri-La Place, Shang Salcedo Place, Shang Residences at Wack Wack, and Horizon Homes at Shangri-La at the Fort, and Robinsons Land Corporation's The Residences at Westin Manila Sonata Place.

### Experience Haraya Residences

Riverside Road corner Bridgetowne Blvd., Bridgetowne Destination Estate, E. Rodriguez Ave., Brgy. Rosario, Pasig City

(+632) 5-318-7200

DHSUD LS No.: 489 Date Issued: 3 November 2022 Project Completion: South Tower - 31 July 2028 DHSUD NCR AA No.: 2022 /11 - 4164

Project Location: Riverside Road corner Bridgetowne Blvd., Bridgetowne Destination Estate, E. Rodriguez Ave., Brgy. Rosario, Pasig City Developer: Shang Robinsons Properties, Inc. Land Owner: Robinsons Land Corp.

sales@harayaresidences.com www.harayaresidences.com 0917 5-HARAYA (427292)