## Wyoming Licensed Practical Nurse Report 2015

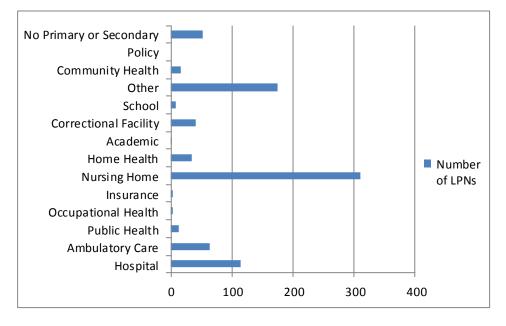


This report is a joint effort between the Wyoming State Board of Nursing and the Wyoming Center for Nursing and Health Care Partnerships.



This is a snapshot of the licensed practical nurse population in Wyoming. The information comes from the nurse licensure data collected by the Wyoming State Board of Nursing in 2015.

Figure 1. LPNs: Primary Employer



**Figure 1:** Most LPNs work in a Nursing Home.

Figure 2: Most LPNs have a vocational—nursing degree.

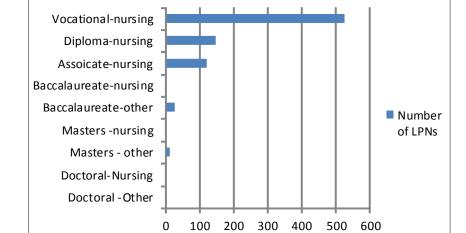


Figure 2. LPNs: Highest Degree Earned

Figure 3. LPNs: Primary Position

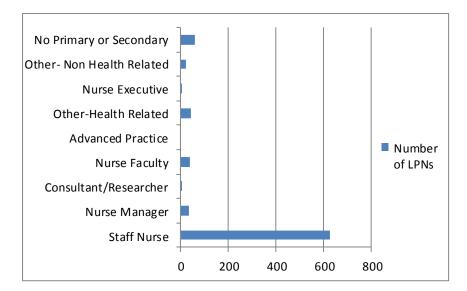


Figure 3:

The majority of LPNs work as staff nurse.

**Figure 4:**The majority of LPNs range from 35 to 54.

Figure 4. LPNs: Age

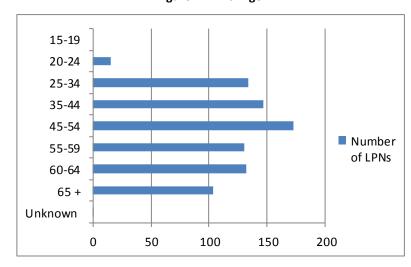
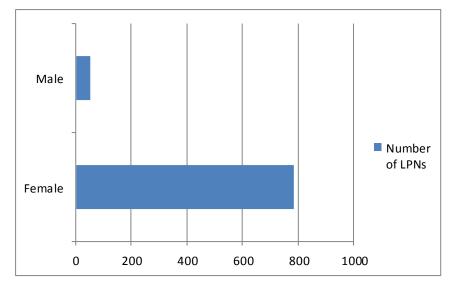


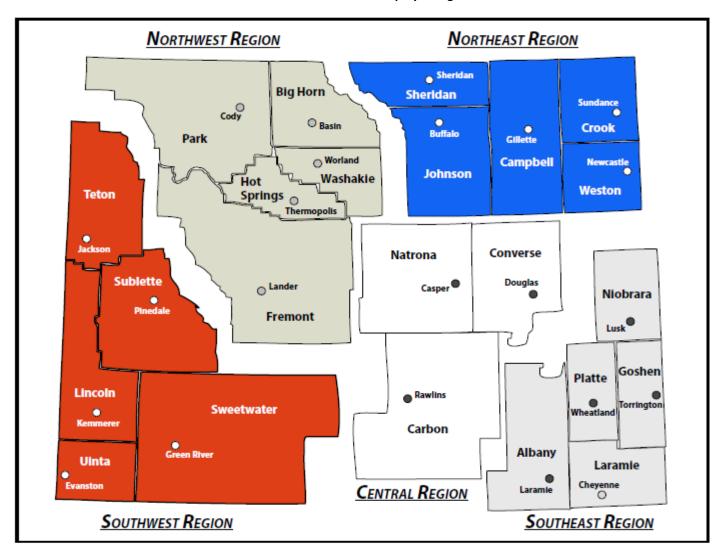
Figure 5. LPNs: Gender



## Figure 5:

The majority of LPNs are Female.

**Table 1. LPNs: Current Employer Region** 



Northwest	109
Southwest	51
Central	173
Northeast	136
Southeast	200
Out of State	63
No Response	104



The Wyoming Center Www.wynursing.org for Nursing and Health Care Partnerships

307-766-6715 Dept 3065 1000 E. University Ave Laramie, WY 82071