

# GL 40W/60W/90W LED Wall Pack Lighting(Adjustable CCT)

# GL-WP-90WH-MC



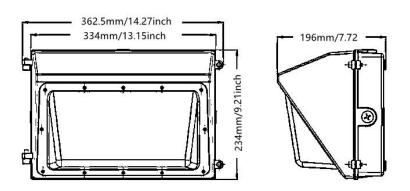


**Photoelectric Switch** 

#### Features

- ETL certified to U.S.and Canadian standards. DLC qualified product.
- Sealed die-casted profile for indoor and outdoor applications.
- Suitable for Canadian full voltage design LED driver: 120-347Vac.
- Adjustable multi color temperature:3000K,3500K,4000K,5000K and 5700K.
- Comes in a standard dark bronze finish to match any area. IP65 Suitable for wet locations.
- 40W,60W,90W, DIP dial adjustable.120lm/W,0-10V dimming.
- Dusk to Dawn Sensor Photoelectric Switch sold separately

#### Dimension





# Canada GL Lighting Technology Inc.


7351 Victoria Park Ave, Unit 3, Markham, ON, Canada, L3R 3A5 T: 905-604-1000 | F: 1-866-756-3987 | <u>info@gl-light.com | www.gl-light.ca</u>

### 40W,60W,90W, DIP dial adjustable



## Adjustable CCT





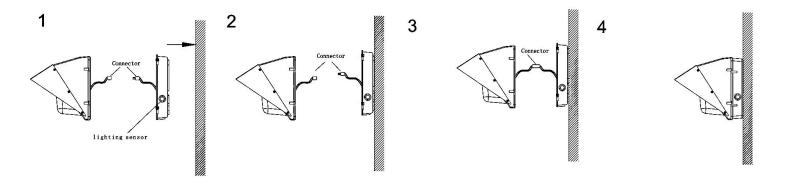


T: 905-604-1000 | F: 1-866-756-3987 | <u>info@gl-light.com |</u> <u>www.gl-light.ca</u>

#### **GL Wall Pack Fixture Installation Guide**

#### Warning:

- 1. Ensure power is off before starting installation, wiring or servicing
- 2. Installation should only be performed by qualified electrician.
- 3. The mounted surface should have enough strength to endure the weight of fixture.
- This fixture is for outdoor use and should not be operated in areas with Limited ventilation or high ambient temperature.
- 5. Adjust the wattage and color temperature you want.
- 6. Double check your power source to make sure the supply voltage is compatible with the unit.120Vac-347Vac or 480Vac.



#### **Order Code:**



Blank (no Photoelectric Switch)

PS (with Photoelectric Switch)