JLU 2018 & UP 4 DOOR SLANT EZ WINDOW ASSEMBLY

#1918 0065

MAKE IT EZ

Print the latest manual & Watch the EZWINDOW Video Part #1918 0065



Scan QR CODE for Video & PDF MANUALS

READ FIRST

There are many variations of Jeeps, soft tops, hardtops, and with & without speakers.

When INSTALLING your EZTRUNK or EZWINDOW in your Jeep, and it doesn't fit due to Jeeps' variations, please call us.

WE HAVE THE COMPONENTS TO MAKE IT WORK PROPERLY. We also offer help with installations via FaceTime, Skype, cell, or any other way you would like to get the install done quickly.



Customer Service Any questions? WE ARE HERE TO HELP!

Text or Call 203-901-0055 / Call 203-591-9060 EMAIL US: SERVICE@EZTRUNK.NET

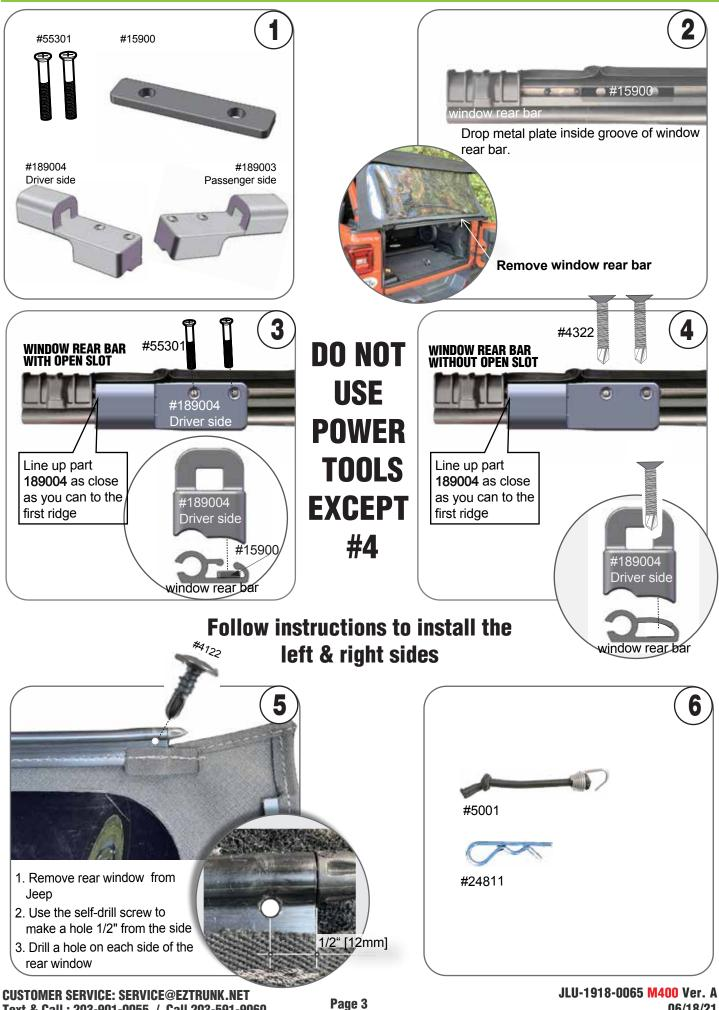
7 day a week 8:30 am EST

DO NOT RETURN, WE CAN HELP YOU!

PO#:

Please read instructions fully before beginning assembly

NO	Illustration	Description	Part #	QTY.
1	0,,,	Clamps For Roll Bar	25653-2B	2
2	#25653-1 #626 #616	Support Bar For Driver Side	73516B	1
3	#617 #627 #25653-1	Support Bar For Passenger Side	73517B	1
4		Plastic Bracket For Driver Side	189004	1
5	57	Plastic Bracket For Passenger Side	189003	1
6	* *	Metal Plates	15900	2
7		Metal Plate Bolts M5x30	55301	4
8		Self-drill Screws	4122	2
9		Self-drill Screws	4322	5
10		Clamp Lock Nuts M6	10062	2+1 extra
11		Pins	25641	2
12		Velcro Straps	251802	2
13		Roll Bar Clamp Screws	66041	2+1 extra
14	5	Wrench	#10	1
15		Corrugated Pins	24811	2+1 extra
16		Bungees w/ Hooks	5001	2
17		Rubber Cap For Clamp Bolt	M6	1 extra



Text & Call : 203-901-0055 / Call 203-591-9060

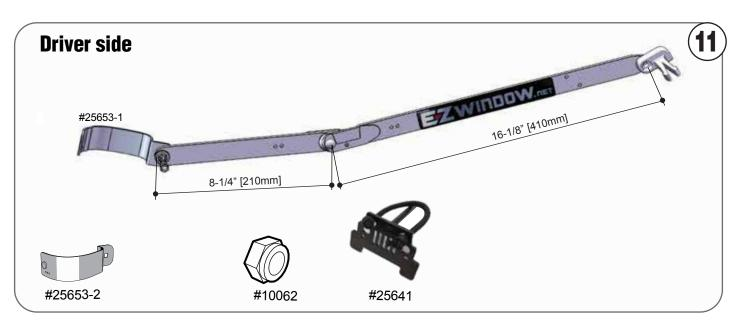
06/18/21




















2.Raise the Clamp 2 inchs on the back side.



1. Install rear aluminum bar to soft windows.











Fold the side of the window with one hand
Pull the EZWINDOW with the other hand



CUSTOMER SERVICE: SERVICE@EZTRUNK.NET Text & Call : 203-901-0055 / Call 203-591-9060

20A Without EZTRUNK



- 1. Open the back door
- 2. Pull up the rear window with both hands



STORING EZWINDOW WHEN YOU INSTALL HARDTOP OR GO TOPLESS





Bend the side bars up to fold the window down



bar to protect it from Scratching.





Press the end to release the support bar then roll back and secure with velcro strap



JLU-1918-0065 M400 Ver. A 06/18/21

CUSTOMER SERVICE: SERVICE@EZTRUNK.NET Text & Call : 203-901-0055 / Call 203-591-9060



Scan QR CODE for Video & PDF MANUALS

Customer Service

Any questions? WE ARE HERE TO HELP!

Text or Call 203-901-0055 / Call 203-591-9060 EMAIL US: SERVICE@EZTRUNK.NET

7 day a week 8:30 am EST

DO NOT RETURN, WE CAN HELP YOU!

CUSTOMER SERVICE: SERVICE@EZTRUNK.NET Text & Call : 203-901-0055 / Call 203-591-9060