

## MAKE IT EZ

Print the latest manual & Watch the EZWINDOW Video Part #1918 0045



Scan QR CODE for Video & PDF MANUALS

# **READ FIRST**

There are many variations of Jeeps, soft tops, hardtops, and those with & without speakers.

When INSTALLING, if your EZTRUNK or EZWINDOW doesn't fit due to your Jeeps' variations, please call us.

WE HAVE THE COMPONENTS TO MAKE IT WORK PROPERLY. We also offer help with installations via FaceTime, Skype, cell, or any other way you would like to get the install done quickly.



# Customer Service

Text or Call 203-901-0055 / Call 203-591-9060 EMAIL US: SERVICE@EZTRUNK.NET

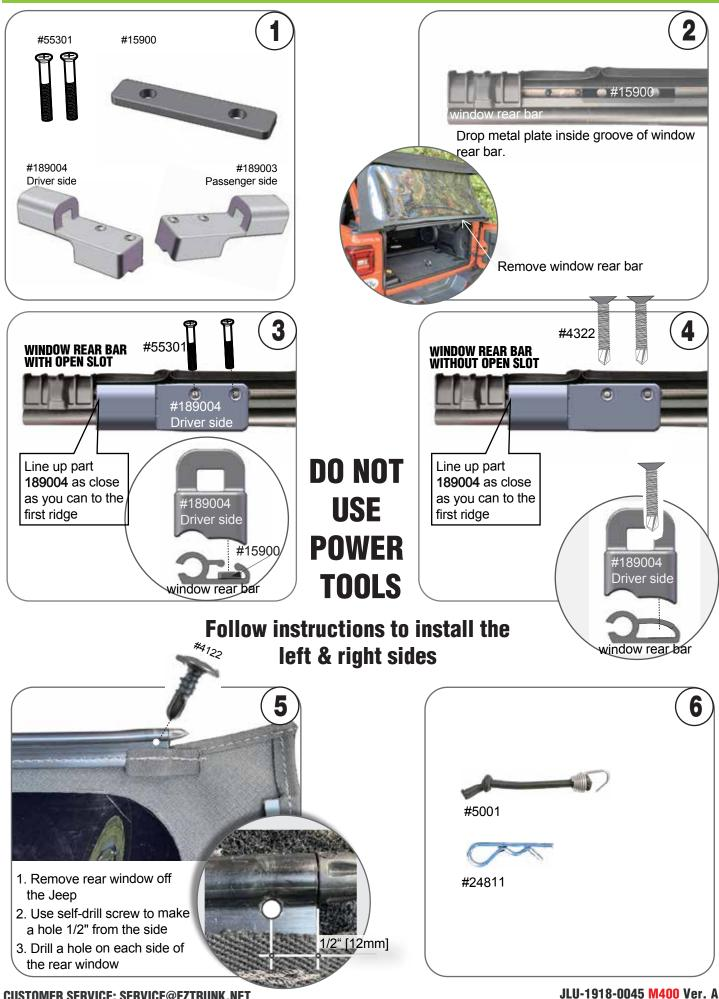
7 day a week 8:30 am EST

## **DO NOT RETURN, WE CAN HELP YOU!**

**PO#:** 

## Please read instructions fully before beginning assembly

NO	Illustration	Description	Part #	QTY.
1	0,,,,,,,,,,,,,,,,,,,,,,,,,,,,,,,,,,,,,,	Clamps For Roll Bar	25653-2B	2
2	#25653-1 #526 #516	Support Bar For Driver Side	53516B	1
3	#517 #527 #25653-1	Support Bar For Passenger Side	53517B	1
4		Plastic Bracket For Driver Side	189004	1
5	57	Plastic Bracket For Passenger Side	189003	1
6	* *	Metal Plates	15900	2
7		Metal Pale Bolts M5x30	55301	4
8	(fauna S	Self-drill Screws	4122	2
9		Self-drill Screws	4322	5
10		Clamp Lock Nuts M6	10062	2+1 extra
11		Pins	25641	2
12		Velcro Straps	251802	2
13		Roll Bar Clamp Screws	66041	2+1 extra
14		Wrench	#10	1
15		Corrugated Pins	24811	2+1 extra
16		Bungee w/ Hooks	5001	2
17		Rubber Cap For Clamp Bolt	M6	1 extra

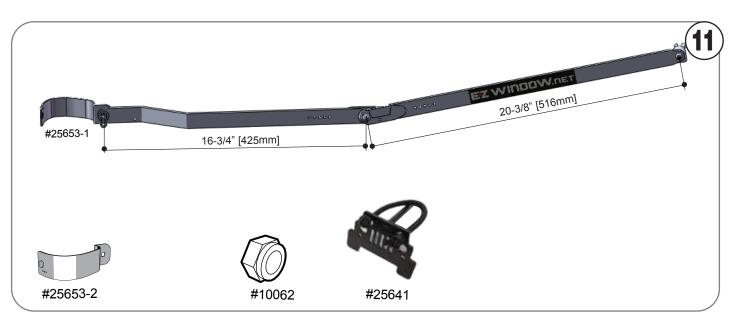




















2.Raise the Clamp 2 inches on the backside.



1. Install rear aluminum bar to softtop windows.







## How to use EZWINDOW



Fold the side of the window with one hand
Pull the EZWINDOW bar towards you



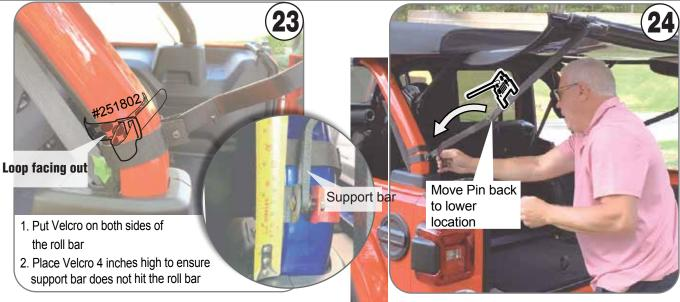
#### CUSTOMER SERVICE: SERVICE@EZTRUNK.NET Text & Call : 203-901-0055 / Call 203-591-9060



- 1. Open the back door
- 2. Pull up the rear window with both hands



## **STORING EZWINDOW WHEN YOU INSTALL HARDTOP OR GO TOPLESS**





Bend the side bars up to fold the window down



to protect it from Scratching.



Press the end to release the Support bar, then roll back and secure with velcro strap



JLU-1918-0045 M400 Ver. A 06/18/21



## Scan QR CODE for Video & PDF MANUALS

# **Customer Service**

Any questions? WE ARE HERE TO HELP YOU!

### Text or Call 203-901-0055 / Call 203-591-9060 EMAIL US: SERVICE@EZTRUNK.NET

7 day a week 8:30 am EST

## DO NOT RETURN, WE CAN HELP YOU!

CUSTOMER SERVICE: SERVICE@EZTRUNK.NET Text & Call : 203-901-0055 / Call 203-591-9060