





| Item # | Description | Drawings | Qty |
|--------|---------------------------|------------|------|
| 1 | Bottom frame | | 4 |
| 2 | End Frame | | 2 |
| 3 | Slant tube | æ | 4 |
| 4 | Brace | | 2 |
| 5 | Bottom support bracket | | 2 |
| 6 | Mounting plate | 0 0 0 0 | 2 |
| 7 | Hex bolt M8x45 | [] | 4 |
| 8 | Washer M8 | \bigcirc | 4 |
| 9 | Lock nut M8 | Ô. | 4+1 |
| 10 | Hex bolt M6x65 | | 4 |
| 11 | Hex bolt M6x60 | j | 4 |
| 12 | Hex bolt M6x40 | j | 8 |
| 13 | Washer M6 | \bigcirc | 16 |
| 14 | Lock nut M6 | Ø) | 16+1 |
| 15 | Rope | O | 1 |
| 23328 | Cover | | 1 |

Installation Instructions

Please read instructions COMPLETELY before assembly.



DO NOT RETURN PRODUCT TO THE STORE

Missing Parts, Need Replacements, or Help with Assembly

PLEASE EMAIL

Customer Service:

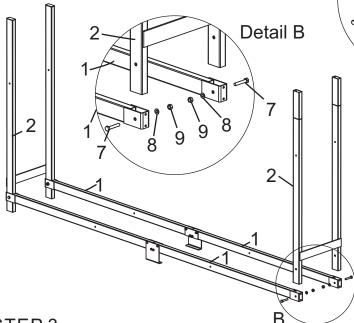
Service@ezgoal.net

203-591-9032 95 Johnson street Waterbury, CT, 06710

Assembly Instructions

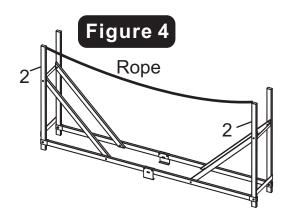
STEP 1

Connect Bottom Frame (#1) together using 2 Bottom support bracket (#5), 2 Mounting plate (#6), 8 Hex bolts (#12), 8 Washers (#13), and 8 Lock nuts (#14). See Figure 1 and Detail A.



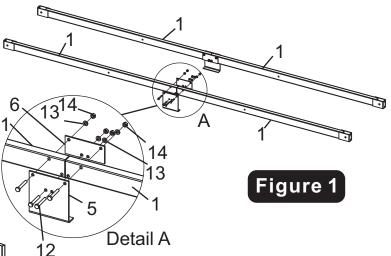
STEP 3

Connect Slant tube (#3) to End Frame (#2). Place Brace (#4) inside End Frame (#2), and place Slant tube (#3) inside Brace (#4), Connect them together using 4 Hex bolts (#10), 4 washers (#13) and 4 Lock nuts (#14).See Detail C. connect the bottom of Slant tube (#3) to Base frame (#1) using 4 Hex bolts (#11), 4 Washers (#13), and 4 Lock nuts (#14). See Detail D. Tighten all the bolts and nuts.



STEP 4

Tie Rope(#15) to Side tubes in the front only (#2), This will make the snow and rain slide off easy and makes the cover look better on the log rack.



STEP 2

Connect End frame (#2) to Bottom Frame (#1).

Lay assembly on the floor as shown in Figure 1, Slide End Frame (#2) thru the bracket welded at the end of Bottom frame (#1), secure them with 2 Hex bolts (#7), 2 Washers (#8) and 2 Lock nuts (#9) for End frame (#2).

See Figure 2 and Detail B.

Repeat this step for the other side.

