

IN/ON Wall Dehumidifier with Bi-Polar Ion Generator

-5UK

Model IW-25-5UK

Specifications

Base Unit	702mm (H) x 362mm (W) x 1	46mm (D)
IN Wall Rough Opening	711mm (H) x 368mm (W) x 1	46mm (D)
Base Unit & IN Wall Cover	772mm (H) x 438mm (W) x 1	84mm (D)
Base Unit & ON Wall Cover	. 702mm (H) x 362mm (W) x 1	84mm (D)
Weight		18 kg
Sound Pressure Level (at 3 Meter	ers in Free Field)	47 dBA
Drain Connection	19mm ID Hose	, 3m Long
Refrigerant R290		140 g

Operation Performance

Water Removal (30°C@80%RH)	33 l/d
Energy Factor (30°C@80%RH)	2.73 l/kW
Air Flow (with Clean Air Filter)	203 m³/h
Operating Temperature Range	8-35°C
Functioning Relative Humidity Range	36-90% RH
Sizing	up to 140 m ²
Ion Type	. Positive and Negative Ions

Power & Electrical

Rated Average Power Consumption (@ 27°C/60% F	RH)300 Watts
Max Power consumption (@32°C/95% RH)	480 Watts
Max Current, F.L.A. (@27°C/60% RH)	2.3 Amps
Defrosting Control System	Automatic
Supply Voltage	. 220-240 VAC, 50 Hz
Power Cord	2.4m Long, Grounded

Shipping

Shipping Dimension	776mm (H) x 438mm (W) x 215mm (D)
Shipping Weight	20 kg

Specifications subject to change without notice

* Layout and moisture conditions vary in every apartment and home; in typical conditions, the IW-25 can maintain the RH of 59% or less but is not guaranteed. Moisture removal will vary in relation to unit's power, temperature, and relative humidity. Amp draw varies at different climate conditions.

Quiet | Sleek | Tankless

The IW25-5 Wall Dehumidifier is the solution to lowering relative humidity and removing excess moisture in apartments, hotels, basements, student housing, and other properties where dehumidification is needed.

The built-in dehumidifier's versatility allows for easy installation in any application. The unit recesses inside a 2x6 interior wall, fits through a 2x4 interior wall, or hangs directly on the wall.







In Wall Cover

Base Unit

On Wall Cover

Features

Washable MERV rated Air Filter
Automatic Restart
Integral Humidity Sensor
LED Maintenance Reminder Light
Drain into hub-drain or existing plumbing
220-240V Outlet or Hardwire

Accessories

Exterior Sleeve - partial recess installation Internal Condensate Pump



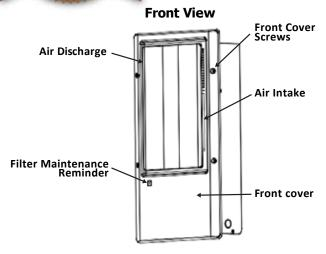


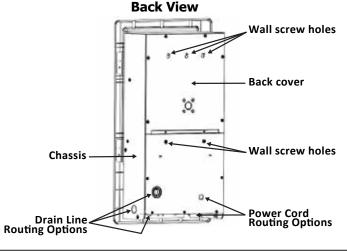


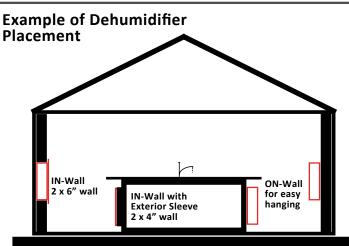


IN/ON Wall Dehumidifier with Bi-Polar Ion Generator





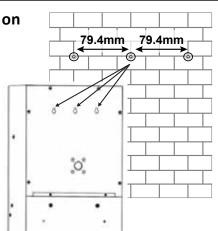




Hanging the unit on the wall

Position keyhole slots over screws in wall. Ensure center keyhole hits stud. Allow unit to drop into stud.

NOTE: The IW25-5 may be installed at any height, the example is for illustrative purposes only.



Optional Integrated Condensate Pump



The Integrated Condensate Pump was designed exclusively for the IW-25. It automatically collects and removes condensate when gravity drainage is not possible or practical. It mounts directly inside the IW-25 for tamper-proof control.

Max. pump lift	3m
Drain Hose Length	6.5m
Drain Hose Inner Diameter	6.35mm

Optional exterior Sleeve for IN Wall Dehumidifier



The Exterior Sleeve allows the IW25-5 IN Wall Dehumidifier to be semi-recessed into the wall. Includes punch out holes on side and bottom for versatile drain and power routing. The Exterior Sleeve frames the dehumidifier for a clean fit.

Dimensions: 444.5mm x 774.7 x 57.2mm

The IW25-5 Dehumidifier utilises its integrated humidistat to monitor the environmental conditions. When the relative humidity goes above the selected set point, the dehumidifier will energises. Air is drawn across an evaporator coil, which is cooler than the dew point of the air. This means moisture will condense out of the air. The air is then reheated through the condenser coil and distributed back into the room. The IN Wall dehumidifier is designed for recessed wall mounting. For semi-recessed applications an IDS Exterior Sleeve (sold separately) should be used. The ON Wall dehumidifier is designed for direct mounting on the surfaces of the wall.



For Complete Installation Instructions Contact: help@breathepure.co.uk

U.S. PATENT PENDING