







HOMETOWN

Elevation B | 2271 sq. ft. (+98 sq. ft. finished basement foyer) (5008)







HOMETOWN

Elevation A | 2322 sq. ft. (+94 sq. ft. finished basement foyer) (5008)









HOMETOWN

Elevation A | 2322 sq. ft. • Elevation B | 2271 sq. ft. (+94 sq. ft. finished basement foyer)

The Purchaser acknowledges that all renderings and photographs, interior and exterior, are artist's concept, for display purposes only and may not be representative of construction details and may contain certain features, upgrade finishes and services which are not included in the standard, or any model type. Floor plans are pre-construction plans, may be revised or improved as necessitated by architectural controls and the construction process. All floor plan dimensions are approximate; actual usable floor space may vary from the stated area. The number of steps at the exterior or interior as shown may vary depending upon grade conditions for individual lots. Plans may be reversed. E. & O. E.







Basement Floor Plan

Elevation A

MAIN BATH

10'6"x11'0"

LOW HEADROOM AS

UNEXCAVATED

CELLAR









HAVEN

Elevation B | 2026 sq. ft. (+100 sq. ft. finished basement foyer) (5001)







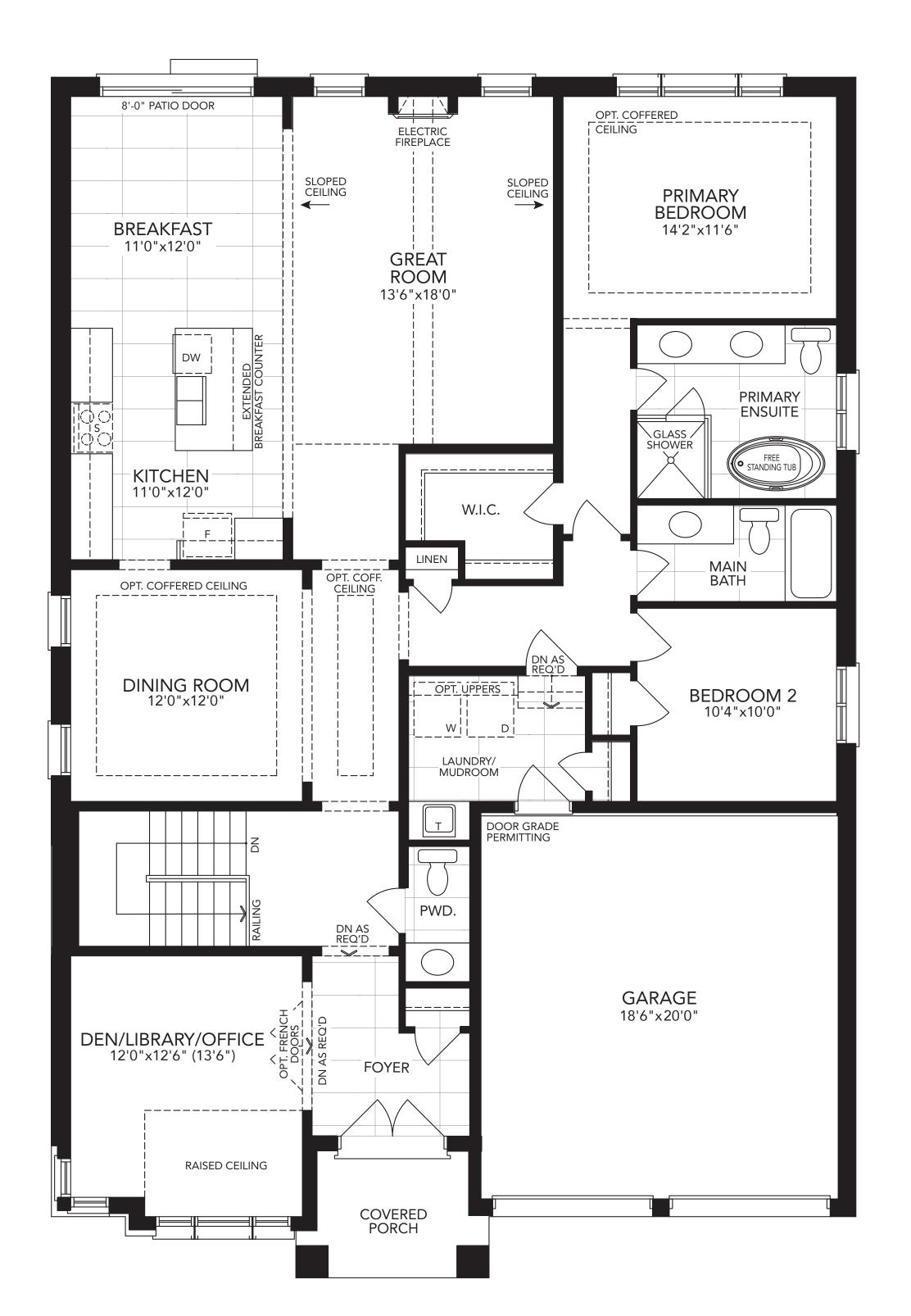
HAVEN

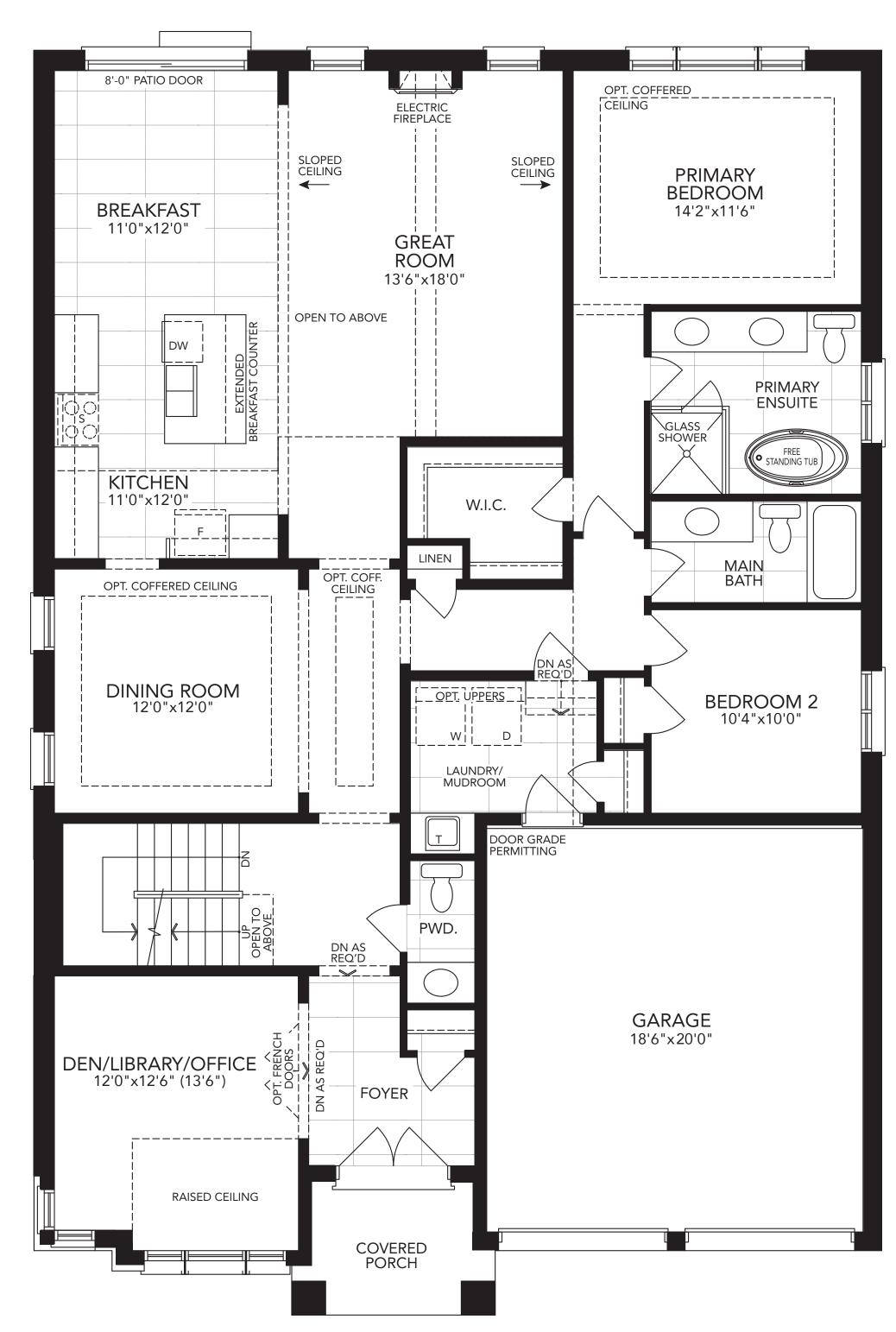
Elevation A | 2036 sq. ft. (+100 sq. ft. finished basement foyer) (5001)











Opt. Ground Floor Plan with Opt. Loft Plan Elevation A

Ground Floor Plan Elevation A



Elevation A | 2036 sq. ft. • Elevation B | 2026 sq. ft.

(+100 sq. ft. finished basement foyer)

(Elev. A Opt. Loft Plan | 2680 sq. ft. • Elev. B Opt. Loft Plan | 2662 sq. ft.)

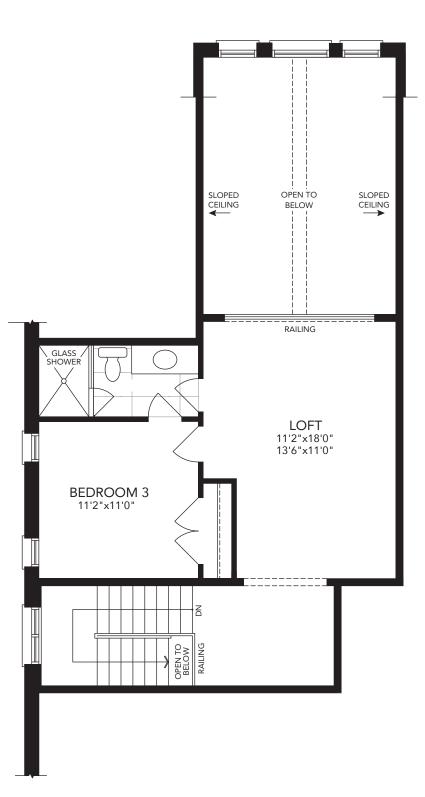
The Purchaser acknowledges that all renderings and photographs, interior and exterior, are artist's concept, for display purposes only and may not be representative of construction details and may contain certain features, upgrade finishes and services which are not included in the standard, or any model type. Floor plans are pre-construction plans, may be revised or improved as necessitated by architectural controls and the construction process. All floor plan dimensions are approximate; actual usable floor space may vary from the stated area.

The number of steps at the exterior or interior as shown may vary depending upon grade conditions for individual lots. Plans may be reversed. E. & O. E.

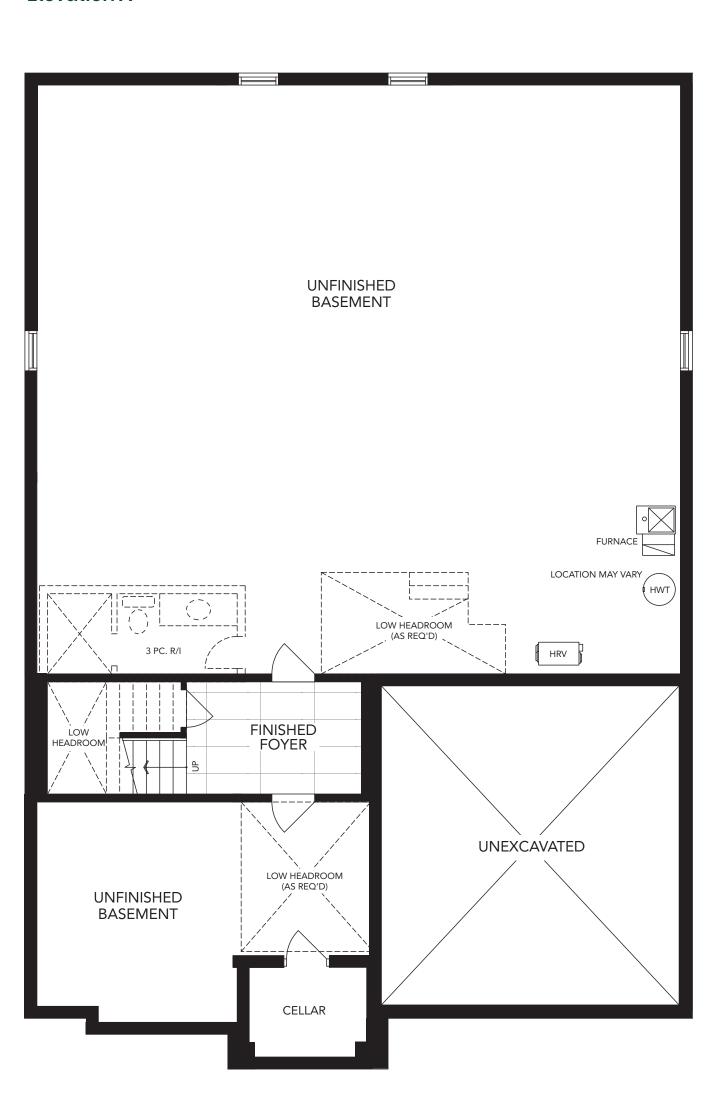








Opt. Loft Floor Plan Elevation A



Basement Floor Plan Elevation A









Elevation B | 2515 sq. ft. (+98 sq. ft. finished basement foyer) (5002)








HAMLET

Elevation A | 2583 sq. ft. (+98 sq. ft. finished basement foyer) (5002)















in the standard, or any model type. Floor plans are pre-construction plans, may be revised or improved as necessitated by architectural controls and the construction process. All floor plan dimensions are approximate; actual usable floor space may vary from the stated area.

The number of steps at the exterior or interior as shown may vary depending upon grade conditions for individual lots. Plans may be reversed. E. & O. E.















HAMLET-A2

Elevation A | 2583 sq. ft. (+98 sq. ft. finished basement foyer) (5002-A2)

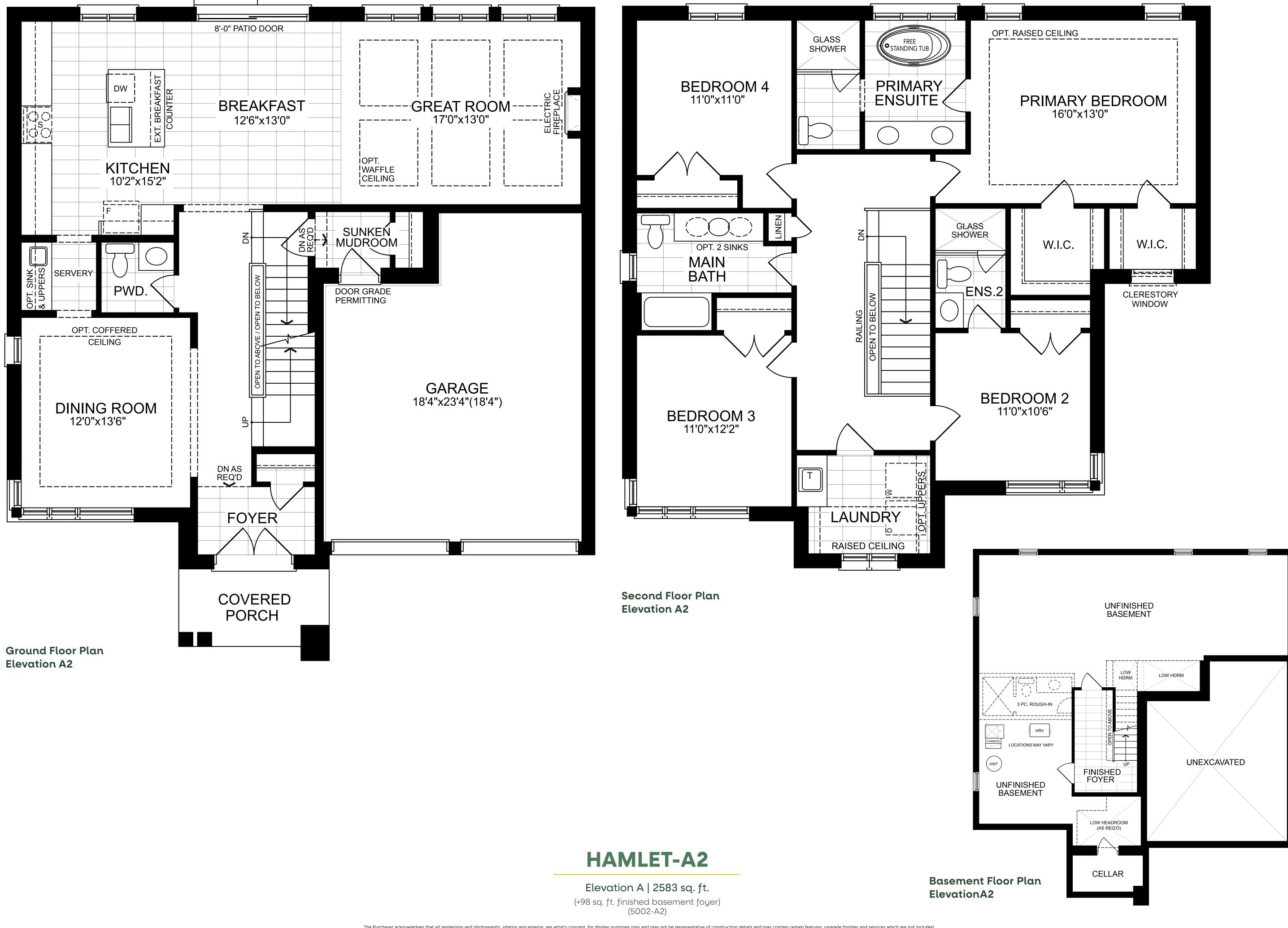
HAMLET-A2

Elevation A | 2583 sq. ft. (+98 sq. ft. finished basement foyer) (5002-A2)









The Purchaser acknowledges that all renderings and photographs, interior and exterior, are artist's concept, for display purposes only and may not be representative of construction details and may contain certain features, upgrade finishes and services which are not included in the standard, or any model type. Floor plans are pre-construction plans, may be revised or improved as necessitated by architectural controls and the construction process. All floor plan dimensions are approximate; actual usable floor space may vary from the stated area.

The number of steps at the exterior or interior as shown may vary depending upon grade conditions for individual lots. Plans may be reversed. E. & O. E.















HOMESTEAD

Elevation B | 2764 sq. ft.

(+65 sq. ft. finished basement foyer) (5003)







HOMESTEAD

Elevation A | 2823 sq. ft. (+65 sq. ft. finished basement foyer) (5003)









Elevation A | 2823 sq. ft. • Elevation B | 2764 sq. ft.

(+65 sq. ft. finished basement foyer) (Elev. A Opt. Second Floor Plan | 3063 sq. ft. • Elev. B Opt. Second Floor Plan | 3004 sq. ft.)

The Purchaser acknowledges that all renderings and photographs, interior and exterior, are artist's concept, for display purposes only and may not be representative of construction details and may contain certain features, upgrade finishes and services which are not included in the standard, or any model type. Floor plans are pre-construction plans, may be revised or improved as necessitated by architectural controls and the construction process. All floor plan dimensions are approximate; actual usable floor space may vary from the stated area.

The number of steps at the exterior or interior as shown may vary depending upon grade conditions for individual lots. Plans may be reversed. E. & O. E.







Basement Floor Plan Elevation A







HOMECOMING

Elevation B | 3002 sq. ft. (+88 sq. ft. finished basement foyer) (5004)







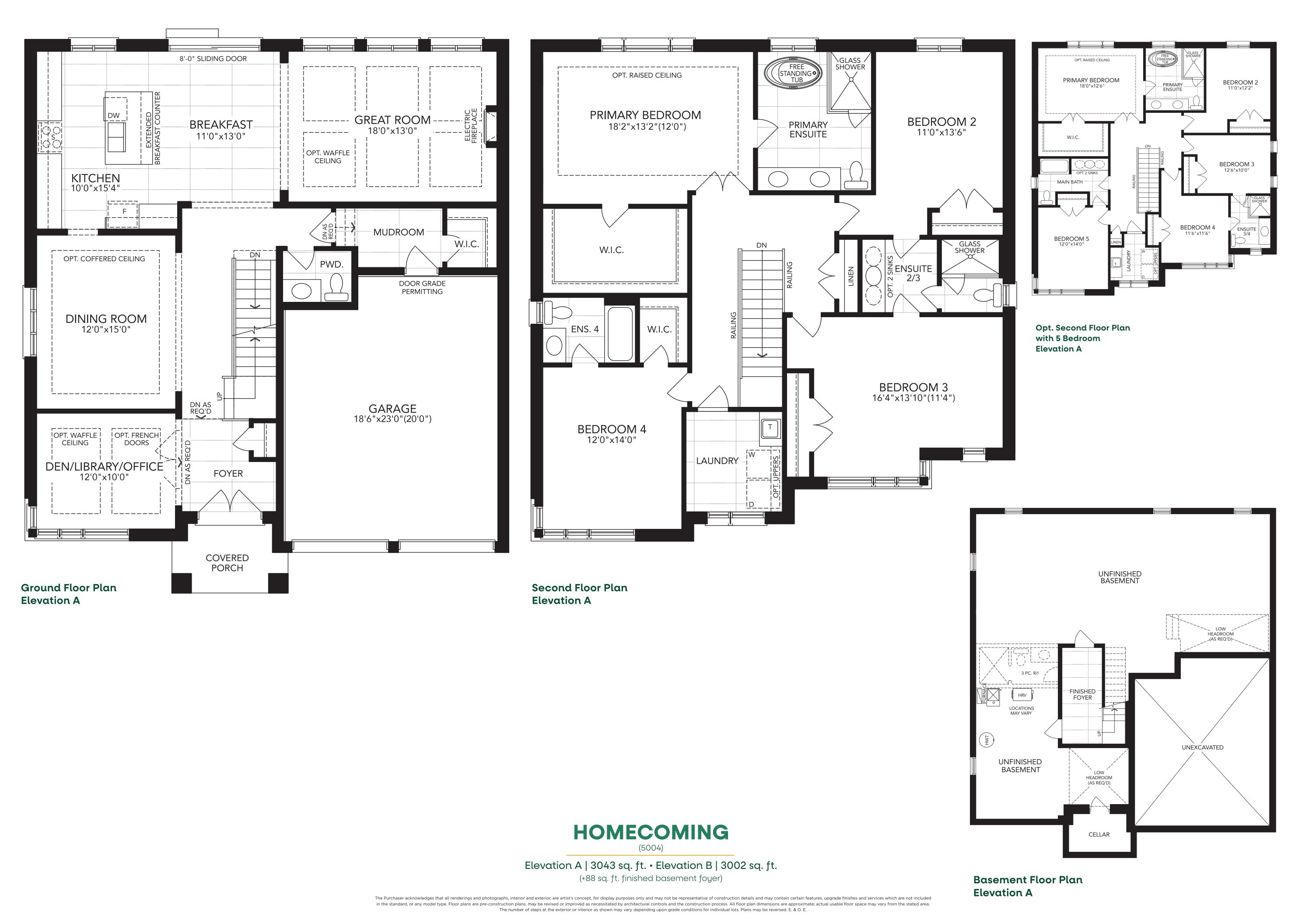
HOMECOMING

Elevation A | 3043 sq. ft. (+88 sq. ft. finished basement foyer) (5004)









CRYSTAL













HARMONY

Elevation B | 3175 sq. ft. (+83 sq. ft. finished basement foyer) (5005)







HARMONY

Elevation A | 3224 sq. ft. (+83 sq. ft. finished basement foyer) (5005)

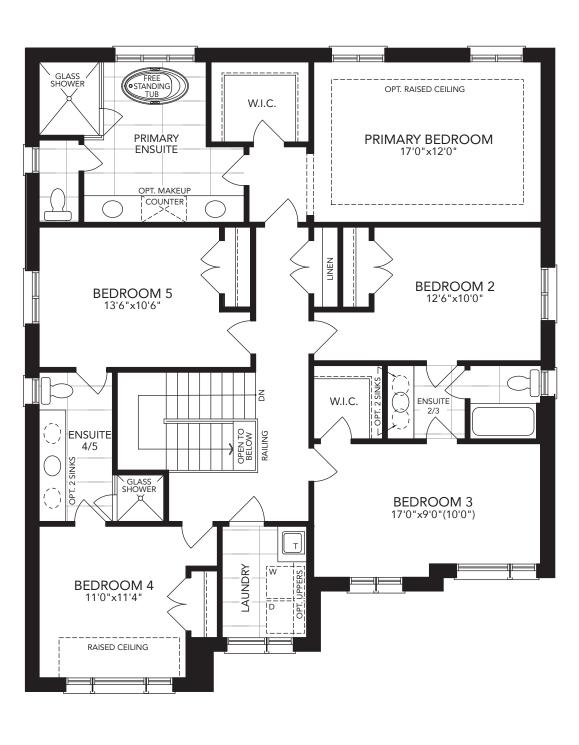












Opt. Second Floor Plan with 5 Bedroom Elevation A

UNFINISHED BASEMENT

FINISHED FOYER

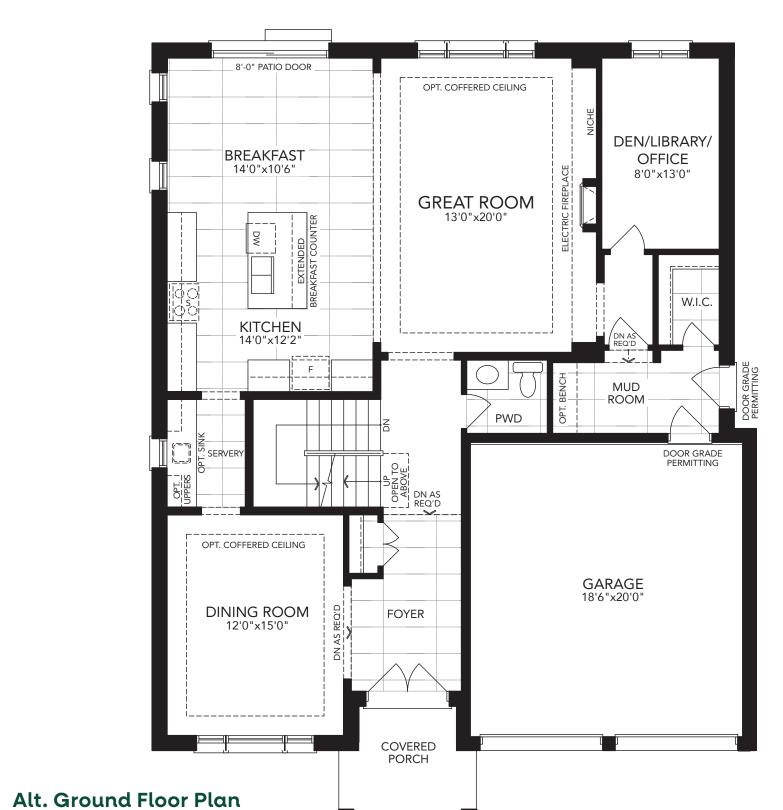
LOW HEADROOM

CELLAR

LOW HEADROOM (AS REQ'D FOR — OPT. GRD. FLR.)

LOW HEADROOM

UNEXCAVATED



Elevation A

HARMONY (5005)

Elevation A | 3224 sq. ft. • Elevation B | 3175 sq. ft.

(+83 sq. ft. finished basement foyer)

The Purchaser acknowledges that all renderings and photographs, interior and exterior, are artist's concept, for display purposes only and may not be representative of construction details and may contain certain features, upgrade finishes and services which are not included in the standard, or any model type. Floor plans are pre-construction plans, may be revised or improved as necessitated by architectural controls and the construction process. All floor plan dimensions are approximate; actual usable floor space may vary from the stated area.

The number of steps at the exterior or interior as shown may vary depending upon grade conditions for individual lots. Plans may be reversed. E. & O. E.





HOMES

Basement Floor Plan Elevation A

UNFINISHED BASEMENT









HEIRLOOM

Elevation B | 3359 sq. ft. (+90 sq. ft. finished basement foyer) (5006)







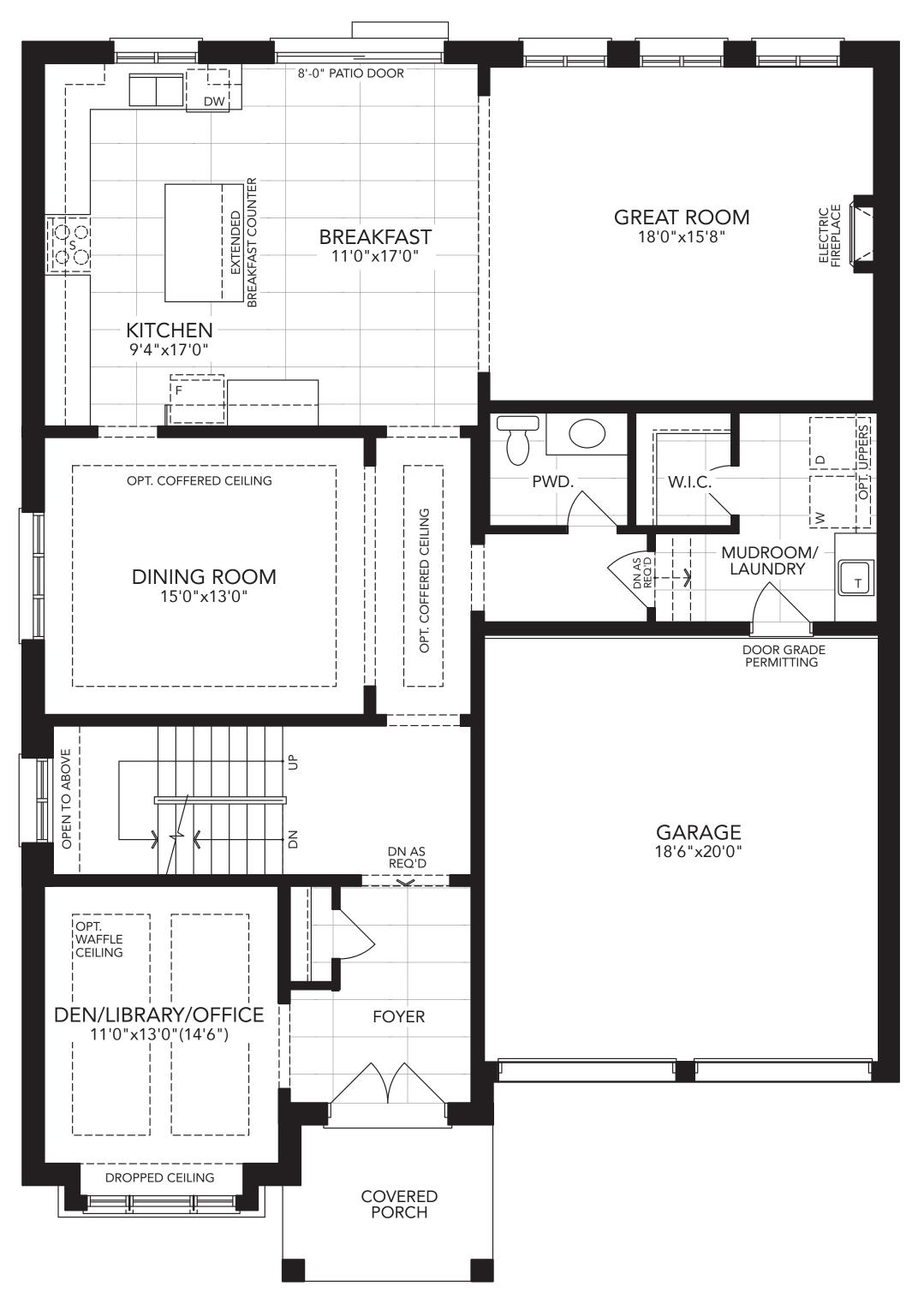
HEIRLOOM

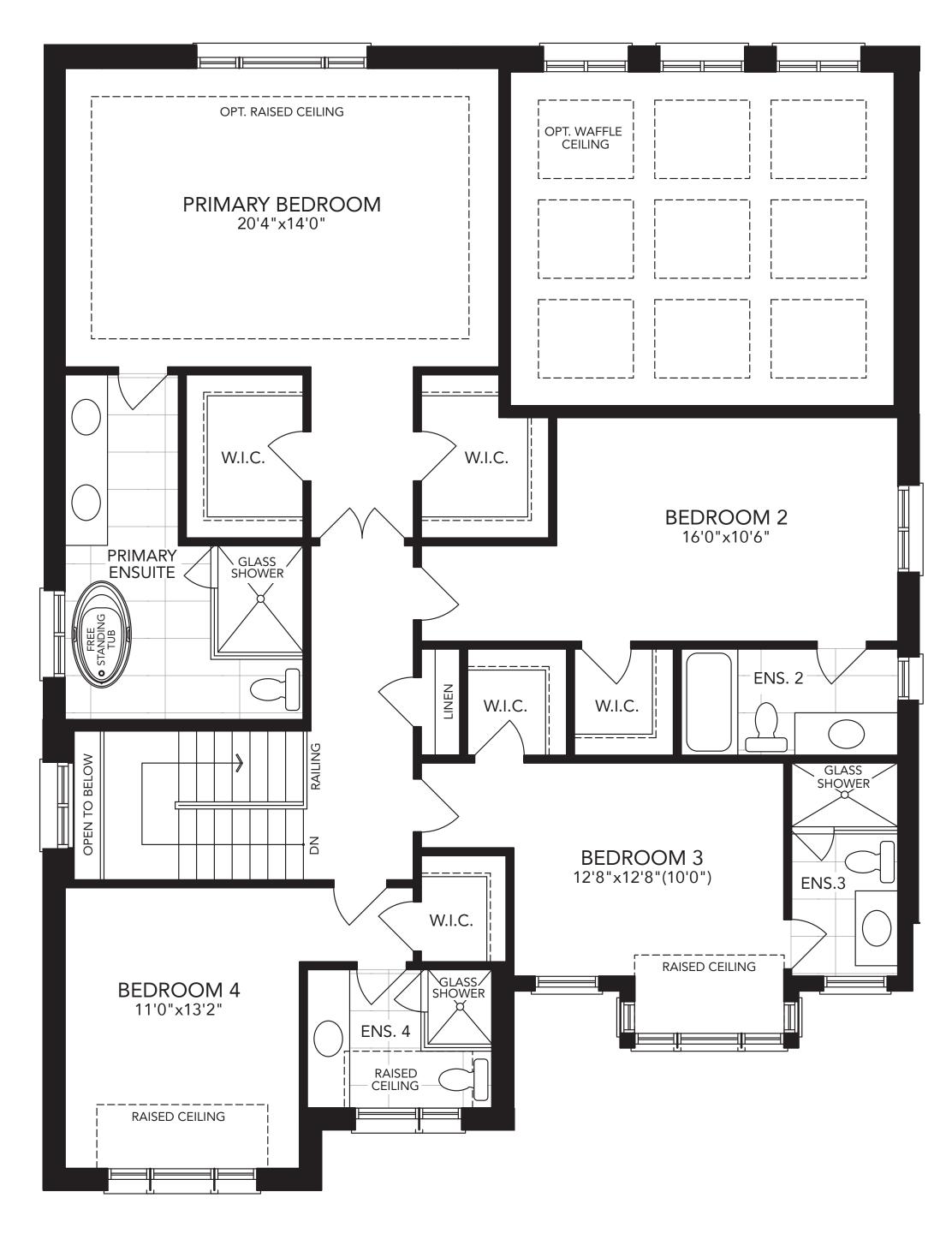
Elevation A | 3415 sq. ft. (+90 sq. ft. finished basement foyer) (5006)

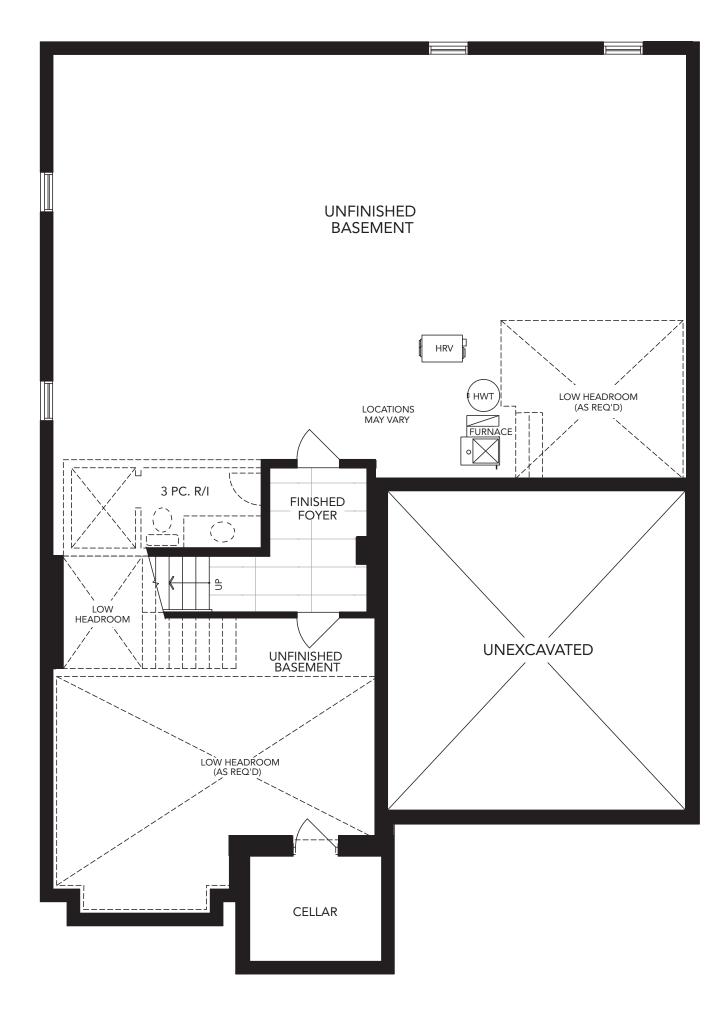












Ground Floor Plan Elevation A Second Floor Plan Elevation A Basement Floor Plan Elevation A



Elevation A | 3415 sq. ft. • Elevation B | 3359 sq. ft.

(+90 sq. ft. finished basement foyer)

The Purchaser acknowledges that all renderings and photographs, interior and exterior, are artist's concept, for display purposes only and may not be representative of construction details and may contain certain features, upgrade finishes and services which are not included in the standard, or any model type. Floor plans are pre-construction plans, may be revised or improved as necessitated by architectural controls and the construction process. All floor plan dimensions are approximate; actual usable floor space may vary from the stated area.

The number of steps at the exterior or interior as shown may vary depending upon grade conditions for individual lots. Plans may be reversed. E. & O. E.















HALLMARK

Elevation B | 3562 sq. ft. (+81 sq. ft. finished basement foyer) (5007)







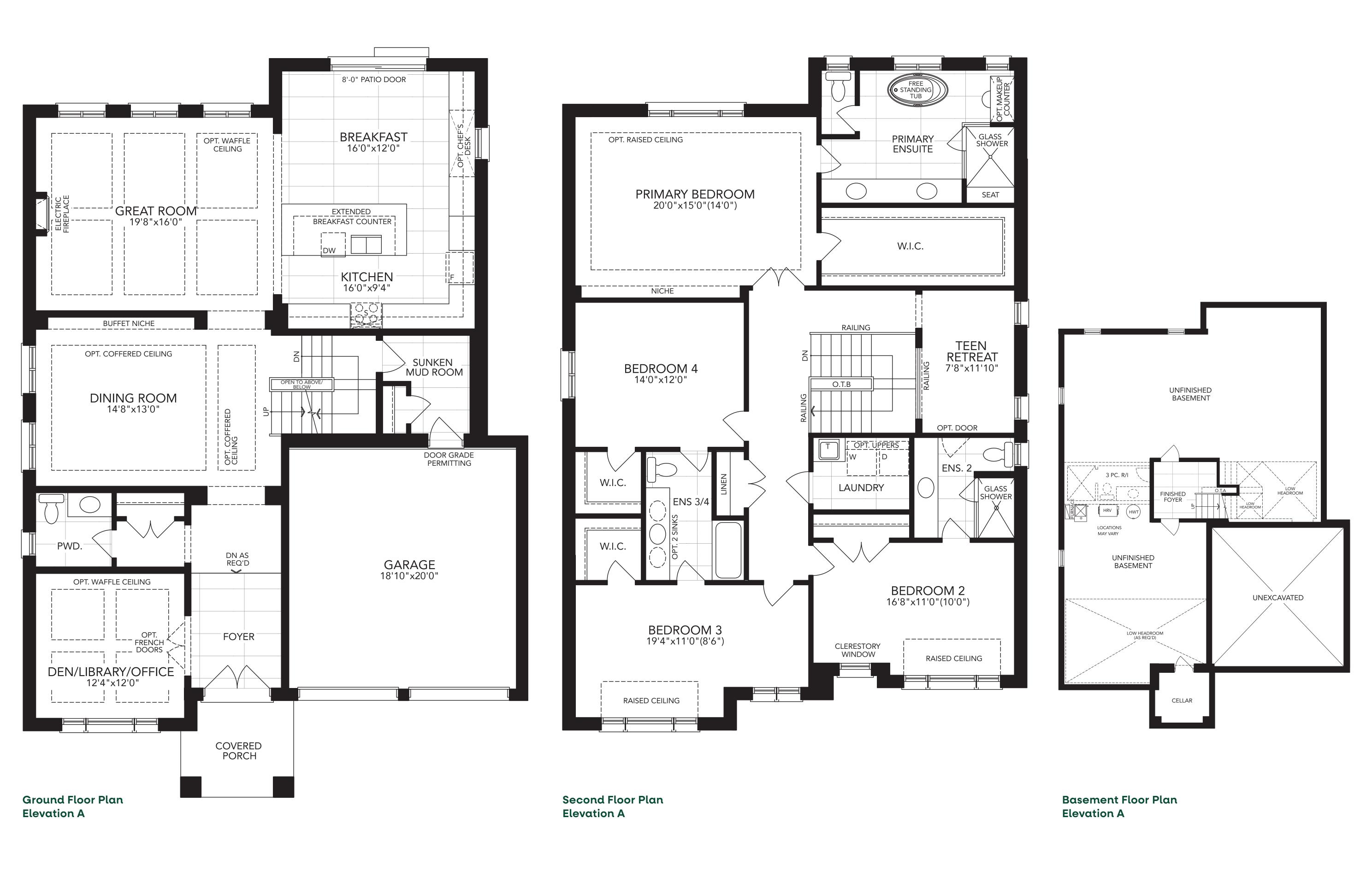
HALLMARK

Elevation A | 3608 sq. ft. (+81 sq. ft. finished basement foyer) (5007)











Elevation A | 3608 sq. ft. • Elevation B | 3562 sq. ft.

(+81 sq. ft. finished basement foyer)

The Purchaser acknowledges that all renderings and photographs, interior and exterior, are artist's concept, for display purposes only and may not be representative of construction details and may contain certain features, upgrade finishes and services which are not included in the standard, or any model type. Floor plans are pre-construction plans, may be revised or improved as necessitated by architectural controls and the construction process. All floor plan dimensions are approximate; actual usable floor space may vary from the stated area.

The number of steps at the exterior or interior as shown may vary depending upon grade conditions for individual lots. Plans may be reversed. E. & O. E.





