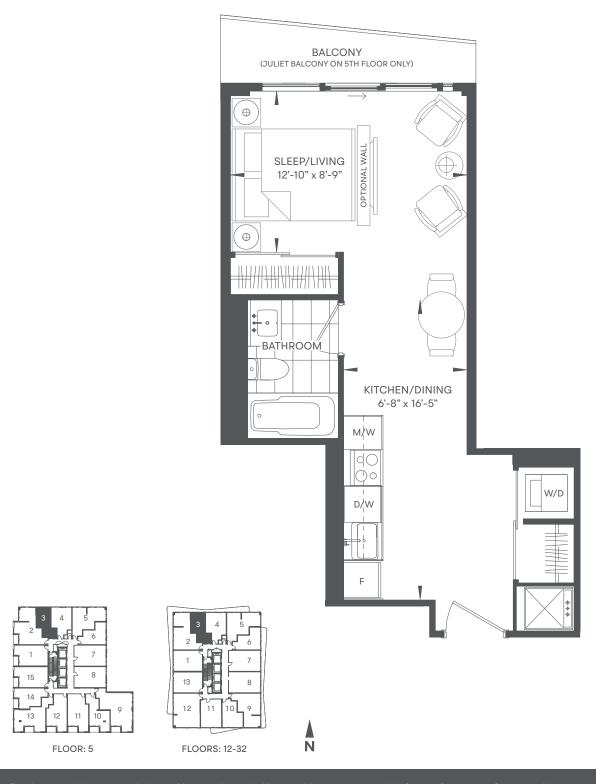
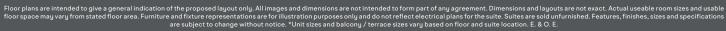


JUNIOR 1 BED / 1 BATH
INDOOR 405 SF / OUTDOOR 0-41 SF / TOTAL 405-446 SF







LAUREL



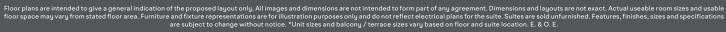
1 BED / 1 BATH INDOOR 465 SF / OUTDOOR 38 SF / TOTAL 503 SF











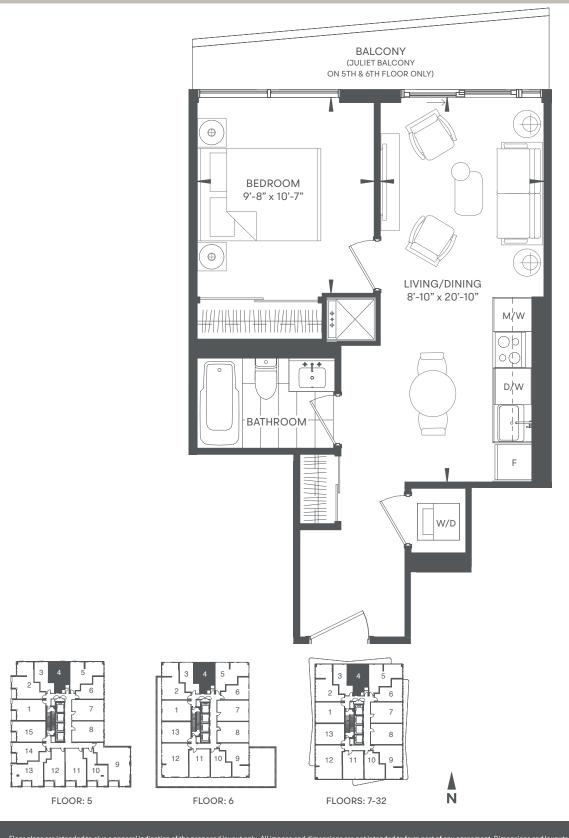


LIME

OLIVE RESIDENCES

1 BED / 1 BATH

indoor $490 \, \text{sf} / \text{outdoor} \, 0-61 \, \text{sf} / \text{total} \, 490-551 \, \text{sf}$



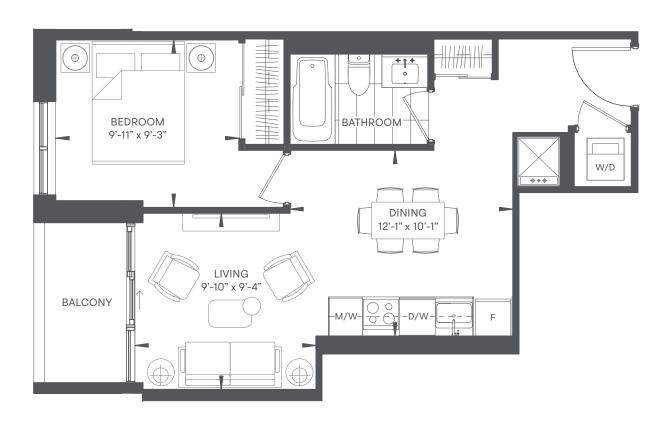








1 BED / 1 BATH INDOOR 508 SF / OUTDOOR 40 SF / TOTAL 548 SF



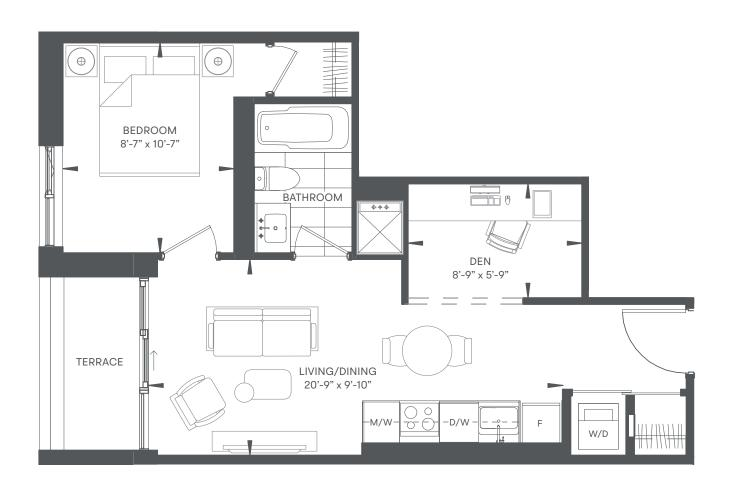




MANTIS



1 BED / 1 BATH INDOOR 528 SF / OUTDOOR 39 SF / TOTAL 567 SF



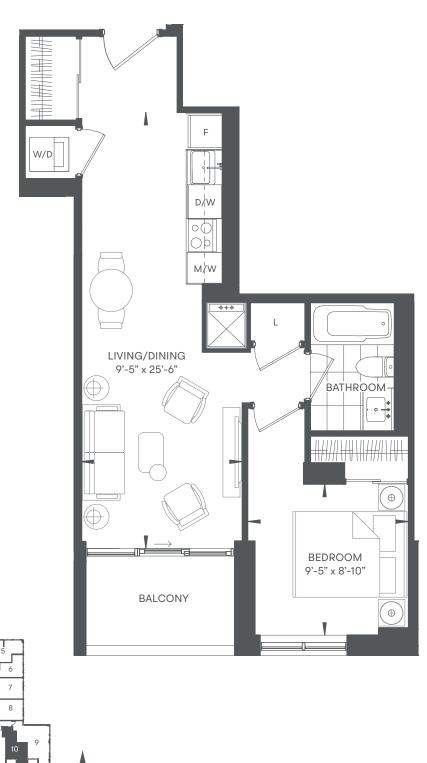




HONEYDEW



1 BED / 1 BATH INDOOR 535 SF / OUTDOOR 45 SF / TOTAL 580 SF









Floor plans are intended to give a general indication of the proposed layout only. All images and dimensions are not intended to form part of any agreement. Dimensions and layouts are not exact. Actual useable room sizes and usable floor space may vary from stated floor area. Furniture and fixture representations are for illustration purposes only and do not reflect electrical plans for the suite. Suites are sold unfurnished. Features, finishes, sizes and specifications are subject to change without notice. *Unit sizes and balcony / terrace sizes vary based on floor and suite location. E. & O. E.



PEAR



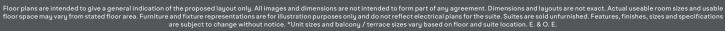
1 BED + DEN / 1 BATH INDOOR 545 SF / OUTDOOR 50 SF / TOTAL 595 SF









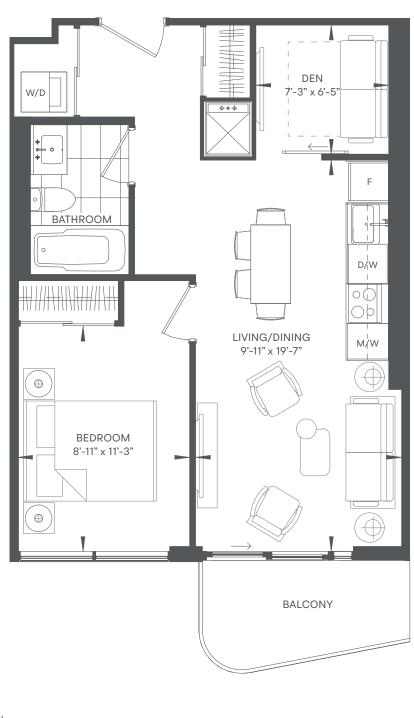




JADE




1 BED + DEN / 1 BATH INDOOR 545 SF / OUTDOOR 50 SF / TOTAL 595 SF







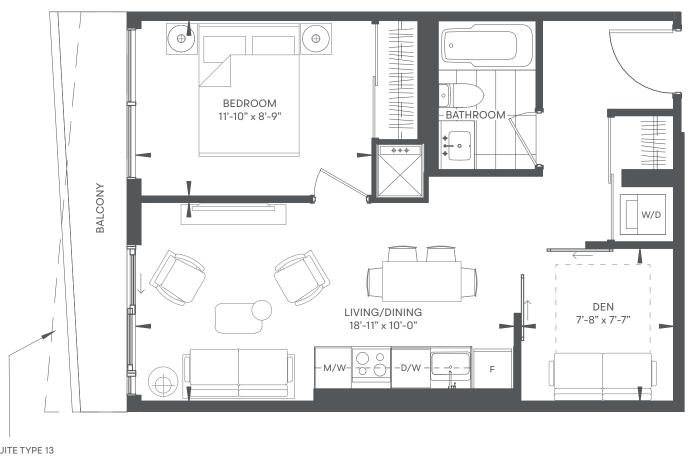




MATCHA




1 BED + DEN / 1 BATH INDOOR 568 SF / OUTDOOR 60 SF / TOTAL 628 SF









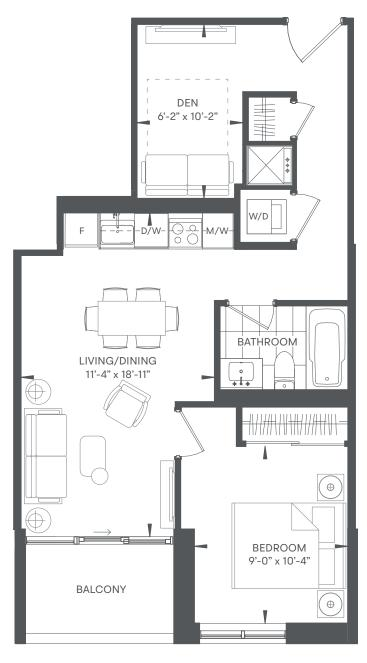




KELLY



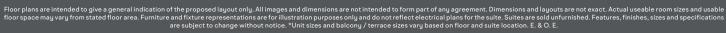
1 BED + DEN / 1 BATH INDOOR 600 SF / OUTDOOR 45 SF / TOTAL 645 SF





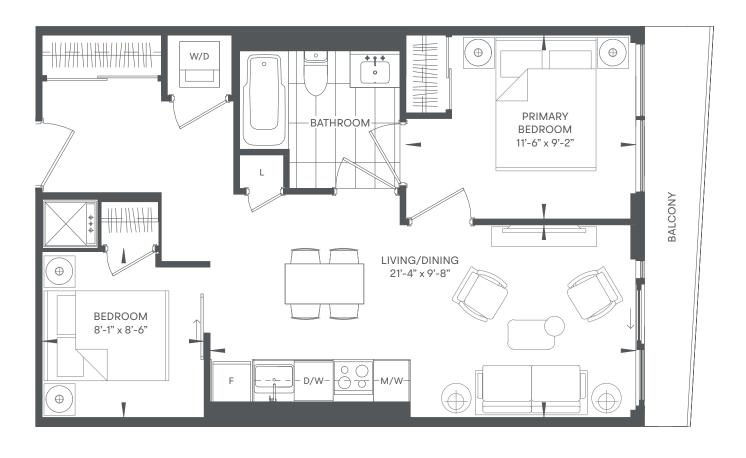

















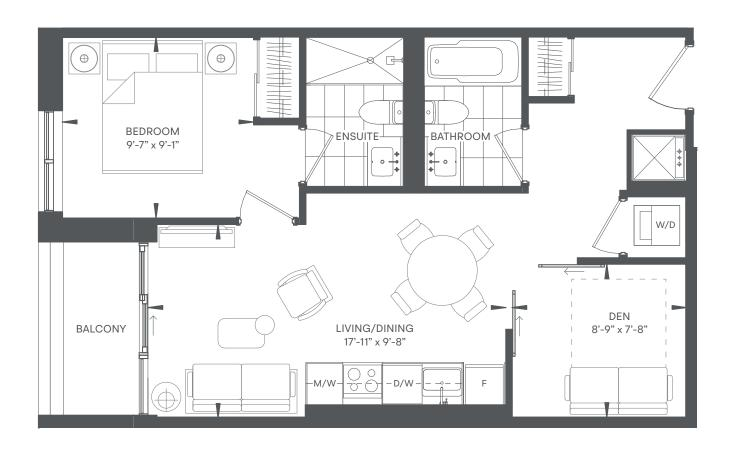




NEON



1 BED + DEN / 2 BATH INDOOR 620 SF / OUTDOOR 39 SF / TOTAL 659 SF



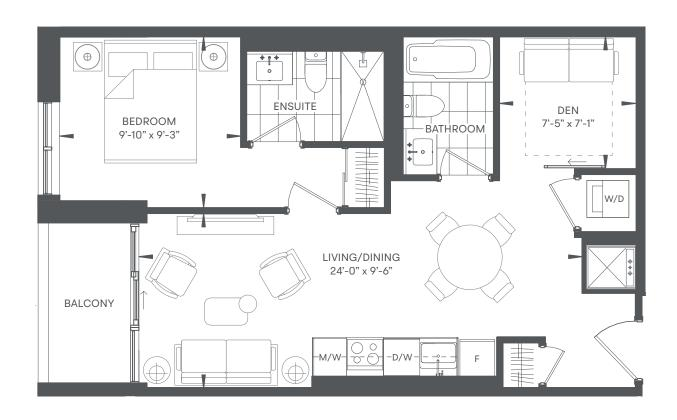


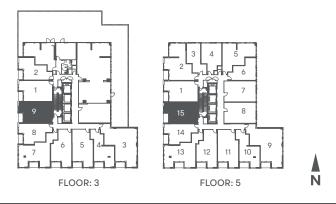


BASIL



1 BED + DEN / 2 BATH INDOOR 620 SF / OUTDOOR 39 SF / TOTAL 659 SF



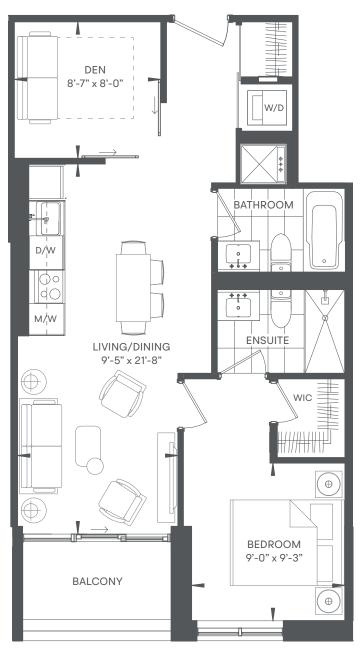


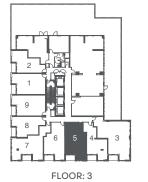


SEA



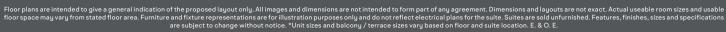
1 BED + DEN / 2 BATH INDOOR 652 SF / OUTDOOR 45 SF / TOTAL 697 SF














PINE

OLIVE RESIDENCES

2 BED / 2 BATH

INDOOR 688 SF / OUTDOOR 0-101 SF / TOTAL 688-789 SF



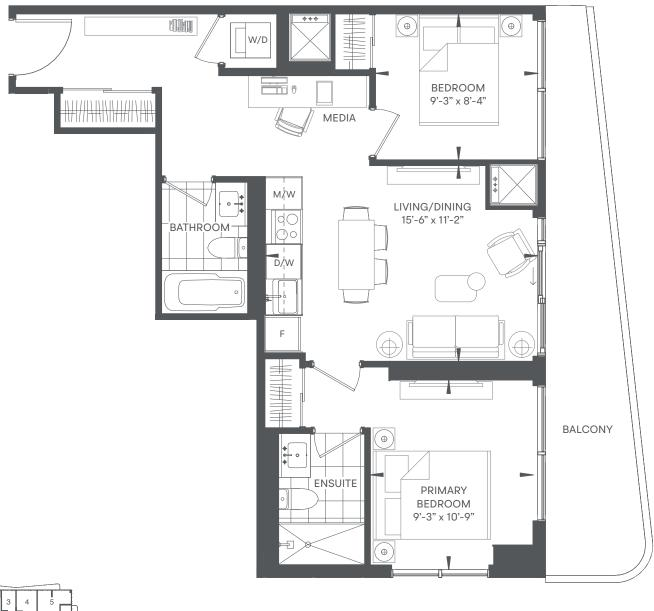




FOREST




2 BED + MEDIA / 2 BATH INDOOR 690 SF / OUTDOOR 131 SF / TOTAL 821 SF





FLOORS: 7-32







JUNIPER




2 BED / 2 BATH INDOOR 718 SF / OUTDOOR 262 SF / TOTAL 980 SF













CLOVER



2 BED / 2 BATH INDOOR 775 SF / OUTDOOR 45 SF / TOTAL 820 SF







ALOE



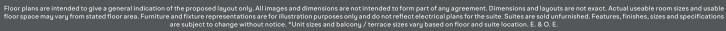
2 BED / 2 BATH

indoor 780 sf / outdoor 39 sf / total 819 sf












AVOCADO



3 BED / 2 BATH INDOOR 845 SF / OUTDOOR 95 SF / TOTAL 940 SF







OLIVE



3 BED / 2 BATH

INDOOR 845 SF / OUTDOOR 95 SF / TOTAL 940 SF

