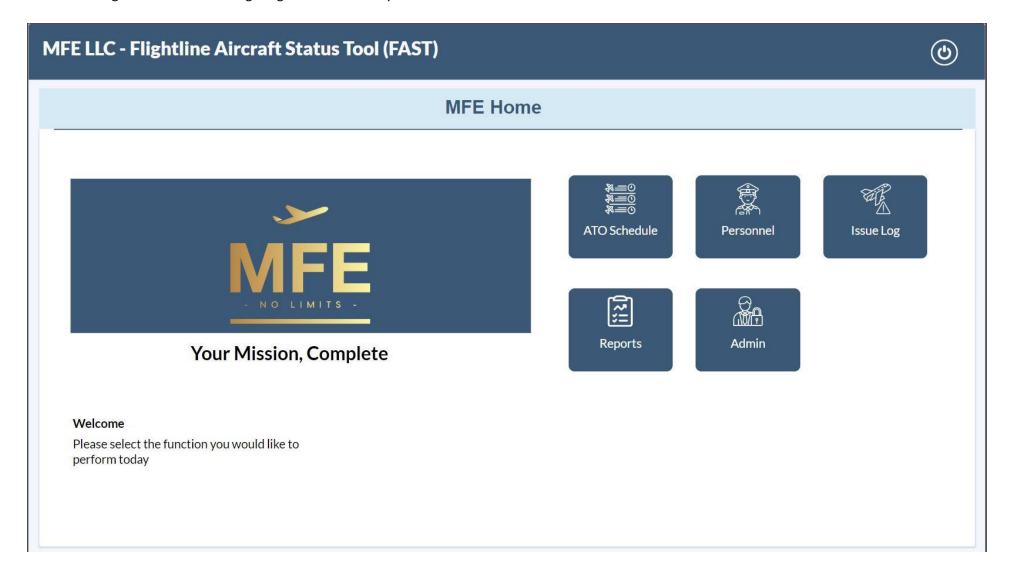
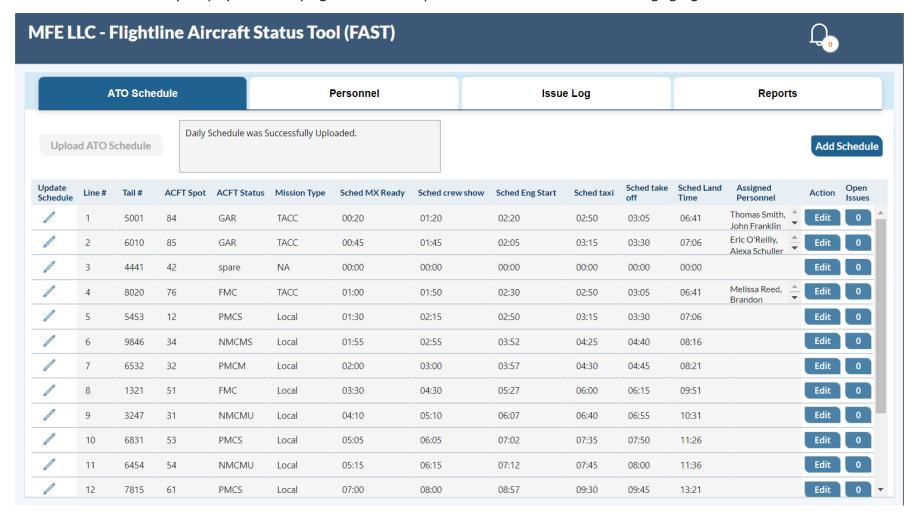
Convenient Log-in with Microsoft Single Sign-on and choose your task from clutter-free menu.



<u>ATO Schedule:</u> No more ATO print-outs, jammed printers, and messy hand-writing! Improve security by reducing radio transmittals and speed up aircraft fix times with live status tracking. Collect data to correct flightline bottlenecks and develop predictive maintenance, optimized staffing, and better MC rates!

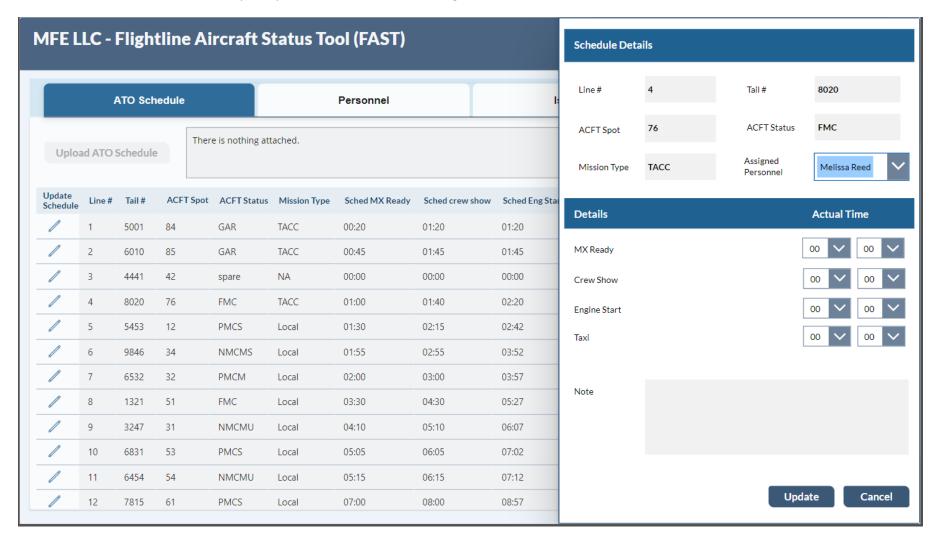
On the "ATO Schedule" tab you can do the following:

- Import the daily flight schedule from Excel template. Instantly view a portable, digital version of the ATO with the day's plan on a tablet.
- Assign the pre-flight team using the "Personnel" field to choose from the available technicians.
- Click the "Edit" button under Action column to input actual times of each sortie. Click the "Open Issues" box to immediately input a discrepancy.
- Edit scheduled times in real-time without driving all the way back to the office for a new print-out. Everyone sees the changes instantly.
- Alerts are always displayed in the top right of screen to update the user of new issues and changing flight status.



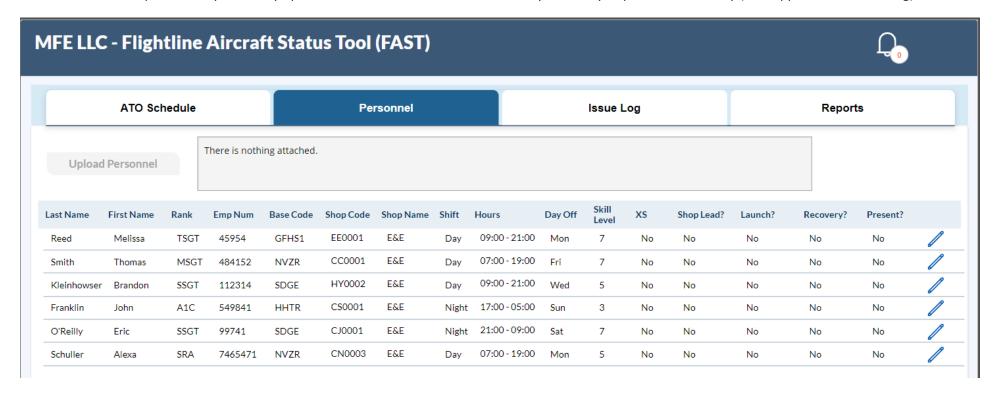
ATO Schedule, continued...

- When clicking edit on any sortie line, easily input the actual event times using simple drop downs in 24-hour time.
- Easily track notes in designated boxes that are stored for later viewing. No more sloppy hand-writing or finding space on the print-out margins
 - O Notes are viewable by everyone with access to the editing role



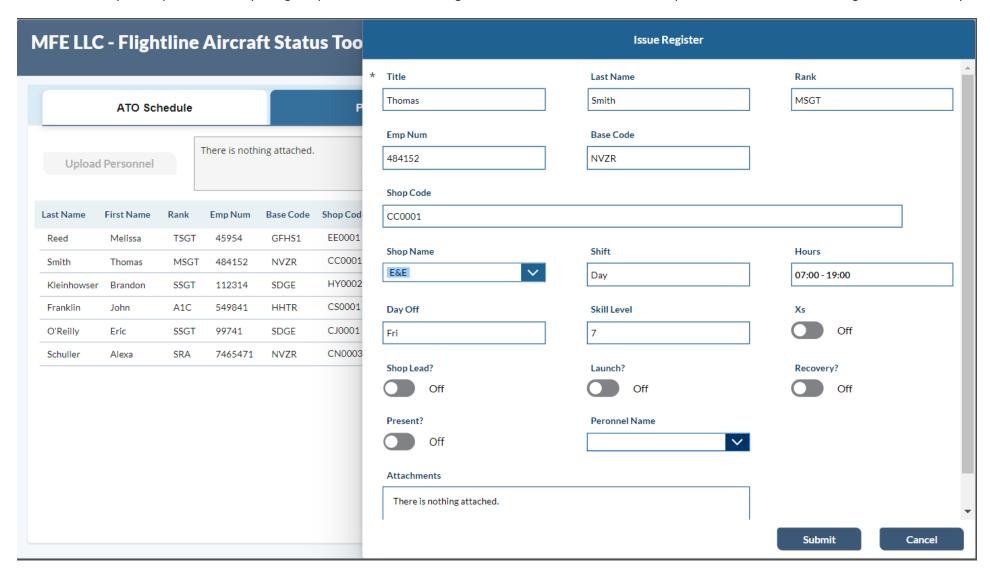
Personnel Tab:

- Input personnel lists with the click of a button to import the latest roster. Great for rotations in deployed areas.
- Personnel list allows to easily assign team members for pre-flights on the ATO Schedule tab.
- Even shop leads can proactively update who is available for launch, recovery, or if they're present for the day (sick, appointments, training)



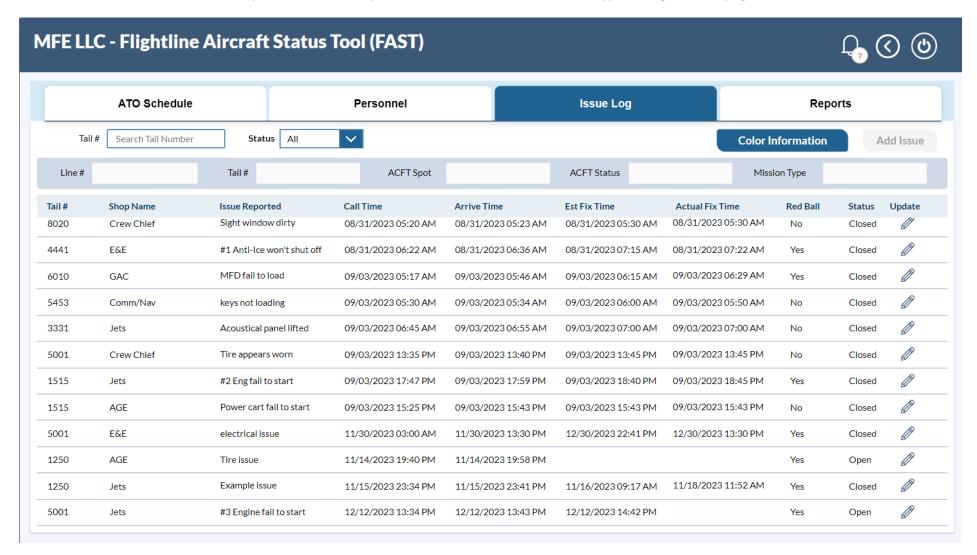
Personnel, continued:

• Easily edit a personnel entry using the pencil icon on the far right for times when a whole roster import is not needed, or to change their availability



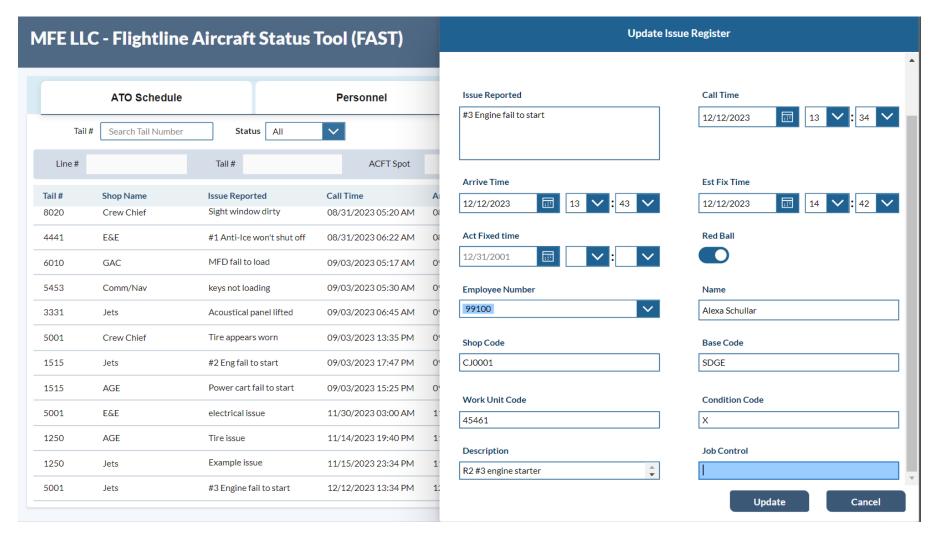
Issue Log:

- Issue tracking is a breeze using simple interface. Quickly identify which issues are being worked and by which shop.
- As soon as an issue is opened with a shop name, an alert is sent to that shop's users for dispatch.
- No more guessing if the problem is fixed or driving to spots. Instantly see if the actual fix time was entered by the shop.
- Filters allows for quickly identifying what's still open and what's been closed
- Add a new issue with a simple button click and pick lists that eliminate errors such as typos (image on next page)



Issue Log, continued:

- Edit an issue to update times or open a redball and instantly get a Job Control # from MOC. Eliminate long radio calls to read out G081 inputs!
- Enter an employee number for a red ball and their info automatically populates, saving time during a critical moment!
- Future updates to have pre-formed discrepancies to choose from the most common issues for each shop



Reports:

• Helpful analysis for the best situational awareness and improvement of flight operations. Easily identify where the bottlenecks exist.

