

MARKET REPORT West Palos Verdes Quarterly Neighborhood Market Report

Here is an updated Market Report summarizing current real estate activity in your area. This data is based on current information from the regional Multiple Listing Service. If you need clarification on any of the figures or if you wish to receive a more detailed version which takes into account the particulars of your home, please contact me directly and I will be happy to provide a comprehensive Comparative Market Analysis (CMA).

Sincerely, Jeffrey Pill



JEFFREY PILL

CalRE: 01206520 Direct: 310-994-3235 Cell: 310-994-3235

jeff@beachhillproperties.com www.beachhillproperties.com



MARKET SNAPSHOT West Palos Verdes Quarterly Neighborhood Market Report

As of 01/03/2024

PENDING

Avg. Days on Market: 86 Days Pending Listings:

86 Days / 86 Days Shortest/Longest:

OFF-MARKET

Avg. Days on Market: 45 Days Off Market Listings:

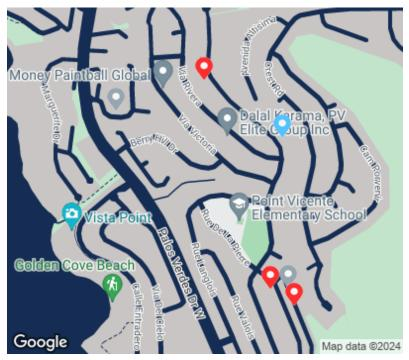
Shortest/Longest: 12 Days / 77 Days

RECENT SALES DATA

Avg. Days to Sell: 42 Days Total Sales: 30-day Sales: 2

Last Sale: 12/12/2023 Shortest/Longest: 6 Days / 105 Days

Months of Supply:



Click on data points to access interactive map.

PENDING OFF-MARKET RECENT SALES DATA

OFF-MARKET

	LIST PRICE	DOM
AVERAGE	\$2,145,000	45
HIGH	\$2,390,000	77
LOW	\$1,900,000	12

Includes the following property statuses: Off Market

PENDING

	LIST PRICE	DOM
AVERAGE	\$2,350,000	86
HIGH	\$2,350,000	86
LOW	\$2,350,000	86

Includes the following property statuses: Pending

RECENT SALES DATA

	LIST PRICE	SALE PRICE	\$ DIFF	% DIFF	DOM
AVERAGE	\$2,126,000	\$2,193,333	\$67,333	3.07% 🕜	42
HIGH	\$2,380,000	\$2,350,000	\$-30,000	-1.28% 🕔	105
LOW	\$1,799,000	\$1,900,000	\$101,000	5.32% 🕜	6

Includes following property statuses: Closed

For an estimated value of your property, please click here:

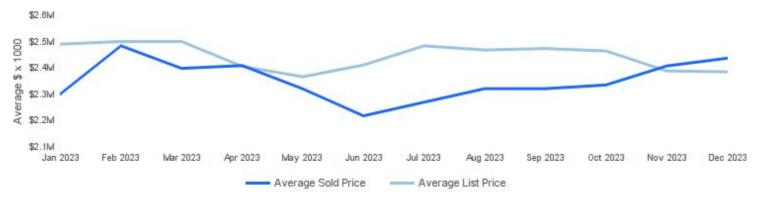
^{**}Estimated time to sell current listing inventory. 6 months is considered a balanced market

MARKET SNAPSHOT

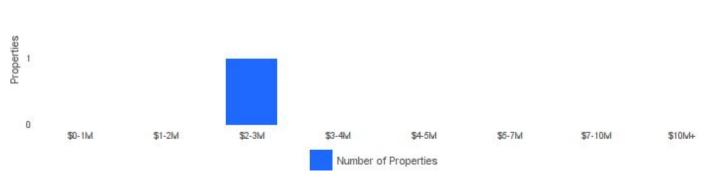
West Palos Verdes Quarterly Neighborhood Market Report

As of 01/03/2024

MARKET PRICE TREND

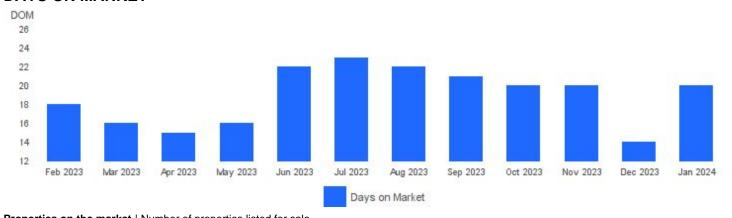


PROPERTIES ON THE MARKET



DAYS ON MARKET

2



Properties on the market | Number of properties listed for sale Average Sales Price | Average sales price for all properties sold. Average List Price | Average sales price for all properties listed for sale. Days on Market | Average days on market for all properties sold.

MARKET SUMMARY West Palos Verdes Quarterly Neighborhood Market Report

As of 01/03/2024

PENDING

Status	MLS ID	Address	City	Bed	Bath(F/P)*	DOM
Pending	PV23169168		Rancho Palos Verdes	4	3/0	86
			AVERAGE	4	3/-	86
			HIGH	4	3/-	86
			LOW	4	3/-	86

RECENT SALES DATA

Status	MLS ID	Address	City	Bed	Bath(F/P)*	Sale Price	DOM
Closed	PV23144978	30816 Rue De La Pierre	Rancho Palos Verdes	5	4/1	\$2,330,000	105
Closed	PV23176394	30127 Via Borica	Rancho Palos Verdes	5	3/0	\$2,350,000	6
Closed	SB23204057	30735 Rue De La Pierre	Rancho Palos Verdes	4	2/0	\$1,900,000	14
			AVERAGE	5	3/1	\$2,193,333	42
			HIGH	5	4/1	\$2,350,000	105
			LOW	4	2/1	\$1,900,000	6

OFF-MARKET

Status	MLS ID	Address	City	Bed	Bath(F/P)*	DOM
Off Market	WS23188576	7405 Via Lorado	Rancho Palos Verdes	4	2/2	12
Off Market	PW23116265	30738 Rue De La Pierre	Rancho Palos Verdes	5	2/2	77
			AVERAGE	5	2/2	45
			HIGH	5	2/2	77
			LOW	4	2/2	12

^{*} Baths: F = Full, P = Partial

