

### LoRa & HASviolet

# About Hudson Valley Digital Network (HVDN)

#### Subpart A—General Provisions

#### §97.1 Basis and purpose.

The rules and regulations in this part are designed to provide an amateur radio service having a fundamental purpose as expressed in the following principles:

(a) Recognition and enhancement of the value of the amateur service to the public as a voluntary noncommercial communication service, particularly with respect to providing emergency communications.

(b) Continuation and extension of the amateur's proven ability to contribute to the advancement of the radio art.

(c) Encouragement and improvement of the amateur service through rules which provide for advancing skills in both the communication and technical phases of the art.

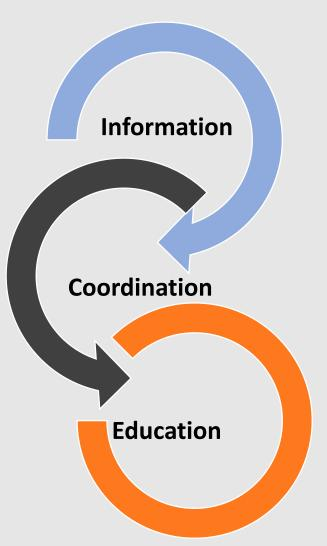
(d) Expansion of the existing reservoir within the amateur radio service of trained operators, technicians, and electronics experts.

(e) Continuation and extension of the amateur's unique ability to enhance international goodwill.

HVDN founded 2017

Digital meets physical world

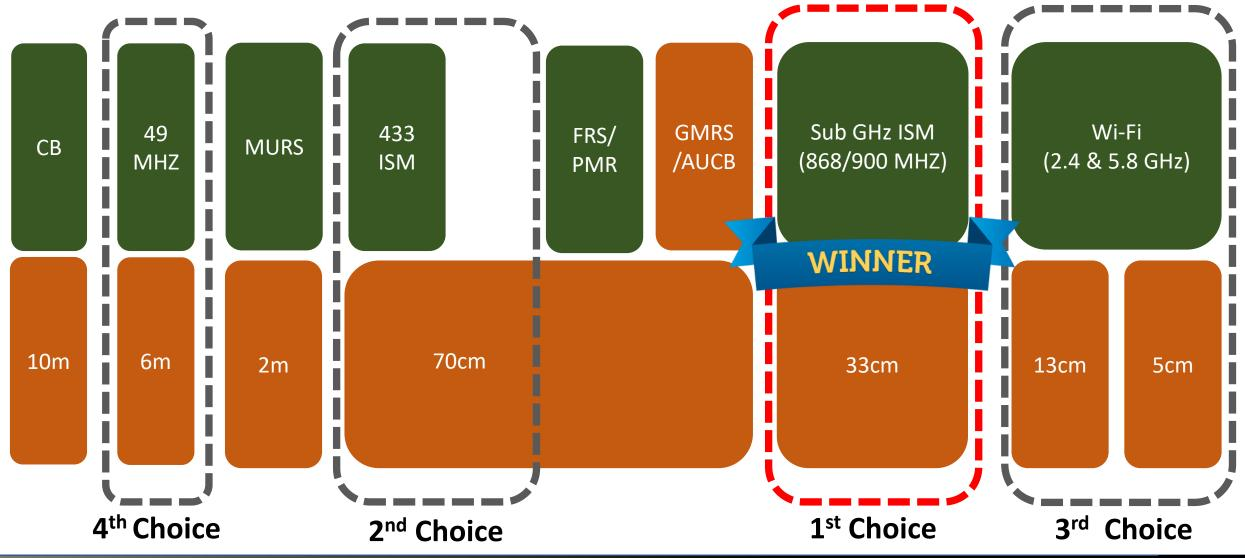
- Deliberate modern & future focus
- Club call sign N2HVD
- Uphold FCC Part 97.1
- 3 pillar approach





Amateur radio lacks the diversity it may have once had. The goal of the HASviolet project is to inspire more use of spectrum, interesting applications and to attract new people into amateur radio through "convergence".







Wi-Fi (2.4 & 5.8 GHz) 13cm 5cm Choice 3<sup>rd</sup>

Good: 2.4 GHz & 5.8 GHz are more known to general population as "Wi-Fi"

- Bad: 2.4 GHz & 5.8 GHz are more known to general population as "Wi-Fi"
- Would be hard to explain benefits of licensed versus unlicensed spectrum
- Even though amateur radio has spectrum above or below common Wi-Fi, getting equipment to support those frequencies at low cost is sometimes troublesome
- Do not want to create image of interference between amateur radio and Wi-Fi spectrum. Branding is important.
- Range is shortest and not as useful.

Larger antenna required

49

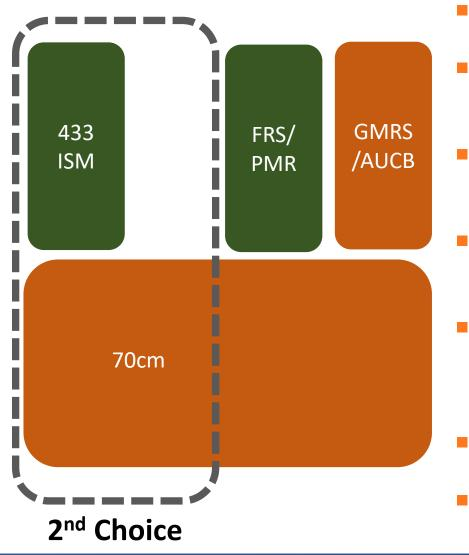
MHZ

6m

4<sup>th</sup> Choice

- Fewer unlicensed users now as cordless phones have shifted to DSS or DECT (900 & 1700)
- No more analog TV interference due to digital shift
- Harder to find off the shelf small equipment
- R/C devices no longer using this spectrum as much. Now using 5.8 GHz and others.
- Did we say larger antenna already?





#### Most potential and best range with moderate sized antennae

- The 420-450 MHz spectrum in USA and 430-440 in other countries is mostly protected as amateur only.
- More unlicensed users in the US and elsewhere in the 432-433 range.
- Do not want to motivate more unlicensed users in amateur spectrum or at least right away.
- Rise of digital hotspots mean we have more users in the lower part of spectrum now than in years past but there is plenty spectrum for everyone.
- Possible satellite interference from 435-438 MHz
- While equipment is easily found, felt best to use 433 band for later focus and use cases.



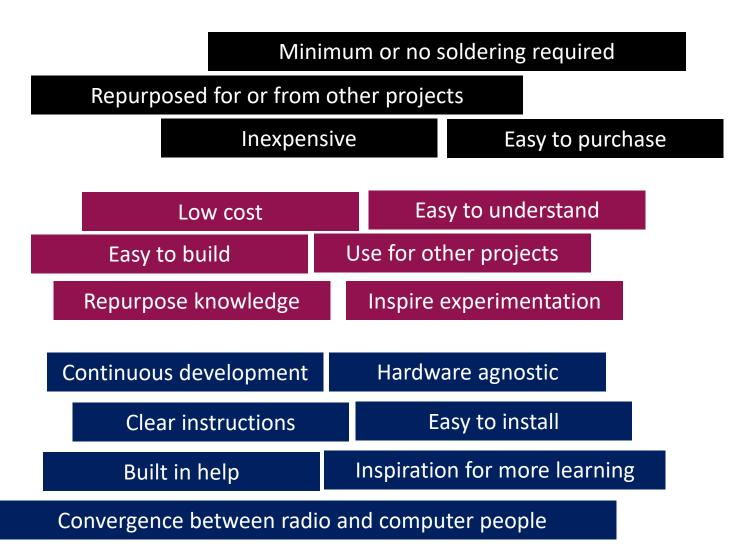


- More unlicensed users in the 902-928MHz more than ever (IoT, utility meters, etc)
- Amateur radio is considered a secondary user in the US.
- Potential for interference is less with amateur radio but more with other users.
- Amateurs must accept interference and that is ok. It makes us better.
- Amateurs can find ways to prevent interference with different modes and antennae.
- Equipment is plentiful and less cost compared to 433 MHz equipment in certain cases.
- Easier to experiment with. Antennae are ½ size of 433 versions.
- Lessons learned in 900 MHz can apply to 433 MHz. Equipment is mostly interchangeable.
- Promote use of existing and potential amateurs in underused spectrum.



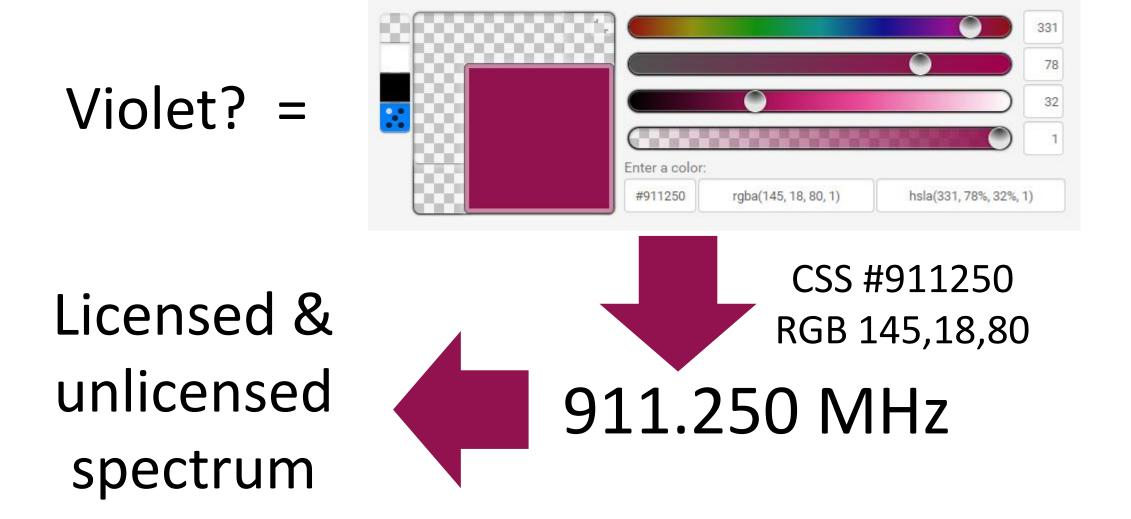
### HASviolet: Where did the name come from?

(H) Hardware Antenna (S) Software





### HASviolet: Where did the name come from?





### Chosen mode

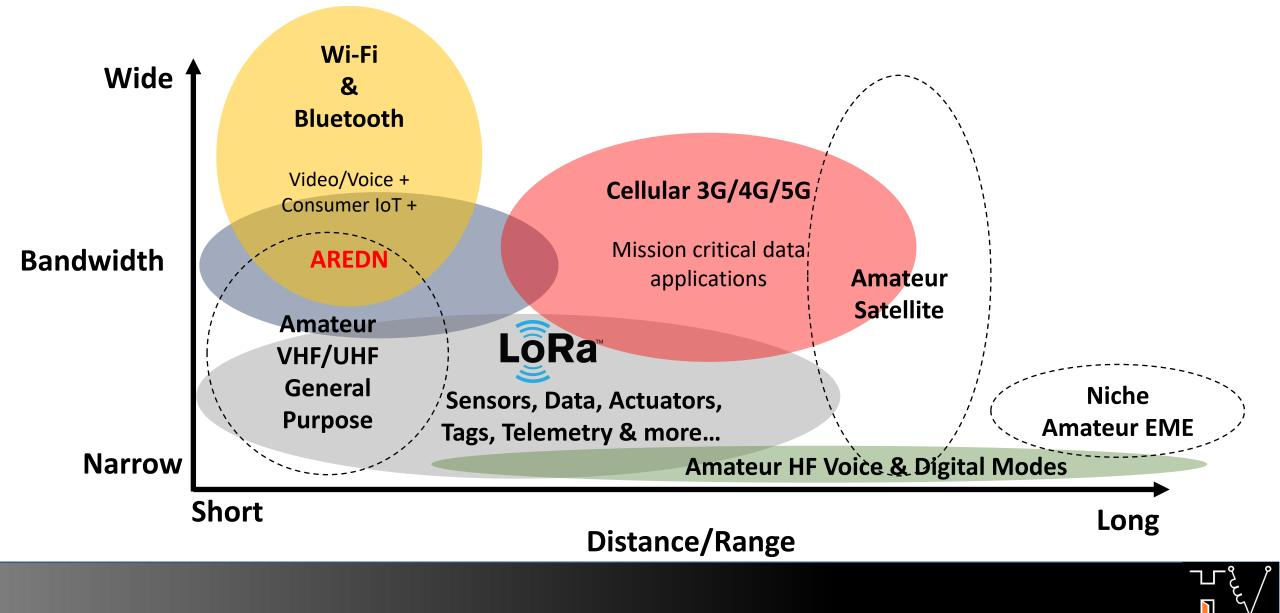


- Now that we found the spectrum and a default frequency, we now needed a mode that will provide innovation and unique applications relevant to the future of amateur radio.
- A commercial communication mode called LoRa is to be the underpinning of the HASviolet project due to its cost and flexibility along with technical benefits worth exploiting.





### Solution Found: What is LoRa?

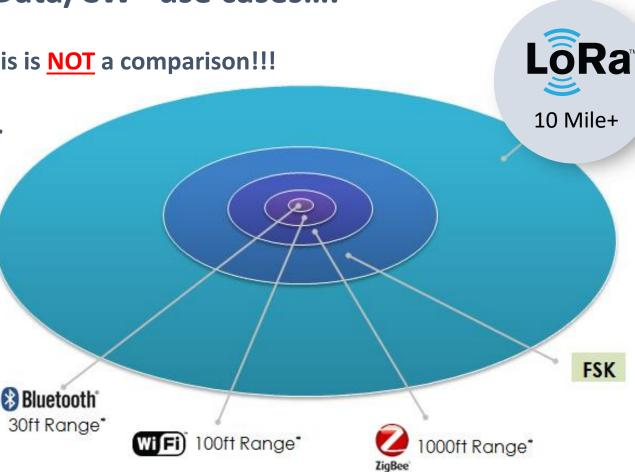


DIGITAL NETWORK

# But what really is LoRa?

### If we compared against amateur "HF Data/CW" use cases....

- It is not to replace CW and other modes on HF. This is <u>NOT</u> a comparison!!!
- This is not for DX only. Promotes other user cases.
- Super low -120dBm signal to noise capability
- 250 characters sent in a <1s "Burst"</p>
- Variable bandwidth from <8kHz to ~250kHz
- Under 20 mA power consumption
- Spread spectrum options for reliability



Suited for underused amateur spectrum? + its cheap....



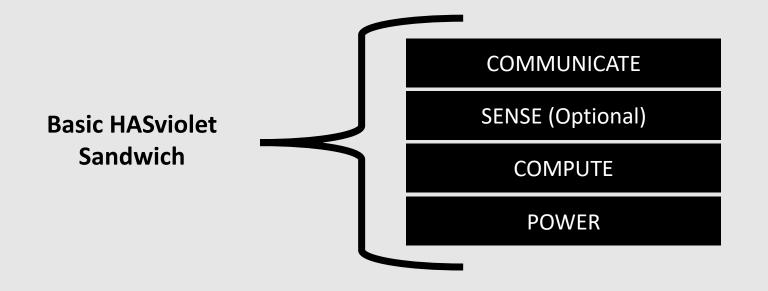
# But what really is LoRa?

- Showing SDR Angel software to visualize a LoRa signal
- Example is a GPS data burst sent from HASvioletgps.py (One of our applications)
- Over 40 different unique data points can be sent in about ¼ of a second
- Example shows wider bandwidth compared to traditional VHF & UHF AX.25 APRS at 12.5 kHz wide.
- More functionality can be realized for different data use cases with LoRa. Bandwidth, spread, etc can be changed. Not possible with APRS!!
- This is just one advanced use case. Its not just about GPS.....

SDRangel	🖉 pi@raspberrypi: ~/HASviolet			
File <u>V</u> iew <u>D</u> eviceSets <u>W</u> indow <u>P</u> references <u>H</u> elp Sampling devices	<pre>prn_num_4='19', elevation_deg_4='69', azimuth_4='340', snr_4='16')&gt; KZGOG-58&gt;BEACON-99   <gsv(num_messages='4', ',="" ,="" ,<="" azimuth_2="285" elevation_deg_2="14" msg_num="3" num_sv_in_view="13" pre="" snr_2="" sv_prn_num_1="" sv_prn_num_2="24" sv_prn_num_3="28"></gsv(num_messages='4',></pre>			
■ ● 0,911,250 <sup>KHz</sup> 3 40000k 0,9911,250 250 NCO + 00,000,000 Hz DC Q	<pre>&gt;</pre>			
SR 05,000,000 S/S Hw 8 - Sw 2	grnd=0.124, true_course=None, datestamp=datetime.date(2020, 8, 2), mag_variation='', mag_			
LP 004,500 KHz FIR 02,500 KHz				
Aut ▼ ● 50 ◎ 15 2 ▼ ◎ 16 ¥ Lo (••) U O D 15.073 MB/s 0% 52C 00	<b>600</b> 550			
	500 450			
LimeSDR[0:0] 1D3A0B16C4D27F,	<b>0</b> 400 350			
AM Demodulator	+ 300			
R0 Kai • 4k • 0 • 100 • No • 2 • 7	250 200 150			
Presets Freq (MHz) M Description				
	9100 9102 9104 9106 9108 9110 9112 9114 0 -20 200 kHz			
	-40			
Presets     Commands				
= = 4 ··· · · · · · · · · · · · · · · ·	SDRangel 4.1			

### Hardware

HASviolet hardware comprises of different functional modules that are easy to assemble



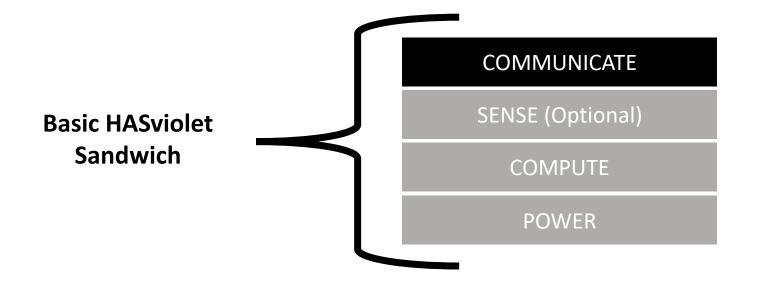
Two versions shown: One built with a full-size Raspberry Pi for stationary use and a more portable one with a Raspberry Pi Zero. The bother otherwise are the same thing.






### Hardware - Communicate

- HASviolet Communicate uses an Adafruit LoRa Radio Bonnet product for "off the shelf simplicity"
- Provides the 900 MHz communication. Can also support 433 MHz if interested....



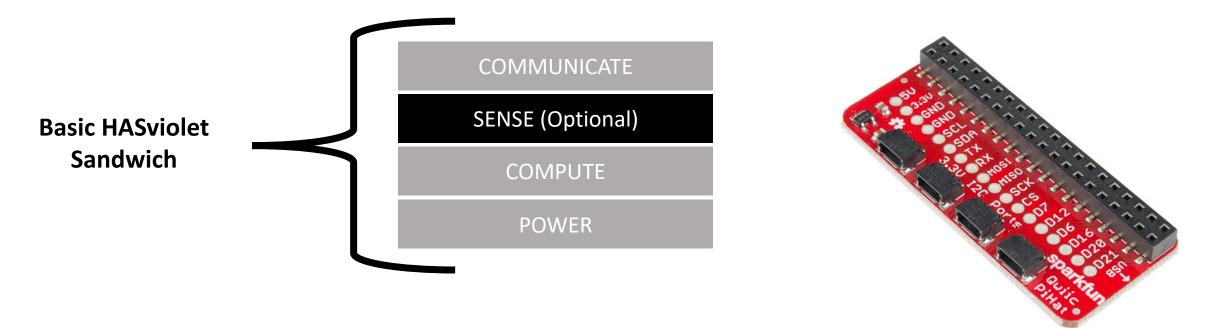


- A great feature of this approach is the 40-pin pass through style connector for use with a Raspberry Pi Zero
- Further technical details in the <u>Addendum Hardware Communicate</u> section



### Hardware - Sense

- **HASviolet Sense uses a Sparkfun QWIIC interface to allow easy integration of sensors with HASviolet**
- The current application library supports different atmospheric, location and range finding I2C based sensors

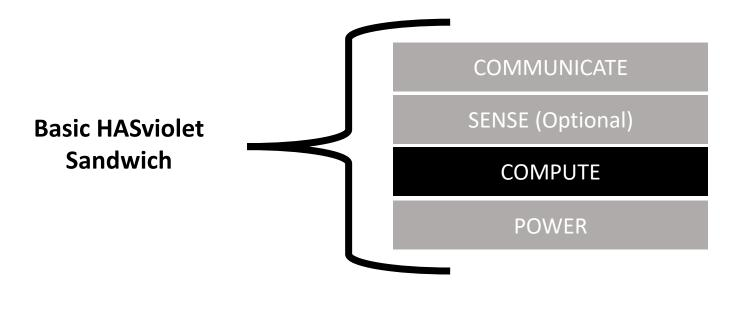



• A great feature of this approach is the 40-pin pass through style connector for use with a Raspberry Pi Zero



### Hardware - Sense

- HASviolet Compute is based on the Raspberry Pi Zero Wireless. Only use v1.1 and v1.3. Avoid v1.2 versions!
- It is ok to purchase one with standard header as pictured or solder your own standard or extended length version.



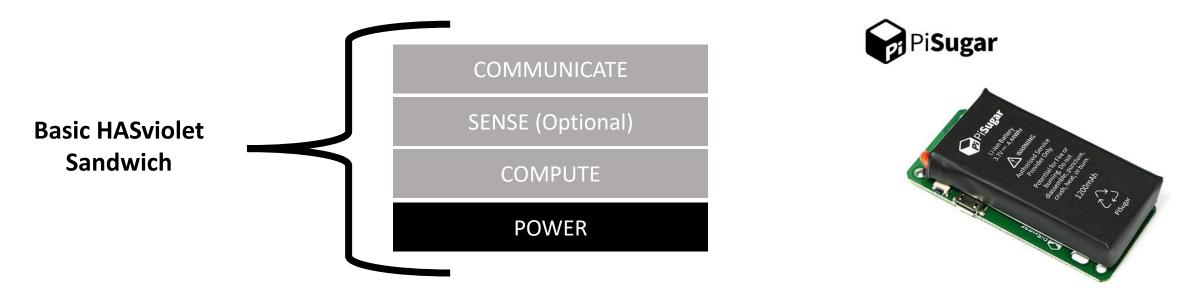


**Raspberry Pi Zero Wireless can be purchased from many different sources far too numerous to list.** 



### Hardware - Power

- HASviolet Power can use different ways to power your device for different use cases
- HVDN recommends the open source Pi Sugar product for streamlined portable use. No soldering is required.

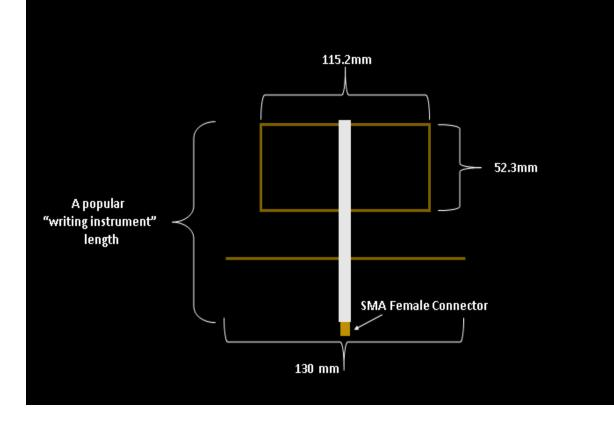


While a power bank can be used to power your device, be wary of stress on connectors to avoid damage of your Raspberry Pi Zero while using outside the home. More detail in <u>Addendum – Hardware – Power section</u>



### Antenna

- There is a lack of non-amateur wireless antenna projects below 1 GHz.
- Our antenna design has been released as open source to permit experimentation and improvement.
- We wanted to show antenna theory beyond simple ground plane and Yagi designs which involve simple math
- The V1 antenna offers omni directional and directional capability for different use cases.
- More details at hvdn.org/violet





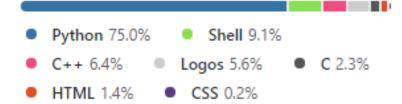
### Software

#### **High Level Overview & Goals**

- Familiar terminal-based access for setup and updates.
- Automated scripts to install all dependencies.
- Detailed project documentation on Git, our website and even built into the software.

#### **Deeper Level Details & Goals**

 Common programming to allow for expansion both for hardware, software and application driven needs.
 Languages

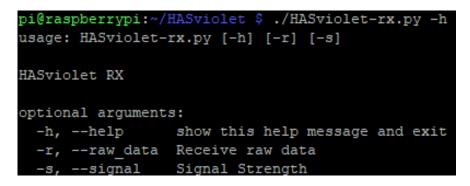


<pre>login as: pi pi@192.168.1.241's password: Linux raspberrypi 5.4.51+ #1327 Thu Jul 23 10:53:06 BST 2020 armv61 The programs included with the Debian GNU/Linux system are free software; the exact distribution terms for each program are described in the individual files in /usr/share/doc/*/copyright. Debian GNU/Linux comes with ABSOLUTELY NO WARRANTY, to the extent permitted by applicable law.</pre>	e software;
Linux raspberrypi 5.4.51+ #1327 Thu Jul 23 10:53:06 BST 2020 armv61 The programs included with the Debian GNU/Linux system are free software; the exact distribution terms for each program are described in the individual files in /usr/share/doc/*/copyright. Debian GNU/Linux comes with ABSOLUTELY NO WARRANTY, to the extent permitted by applicable law.	e software;
The programs included with the Debian GNU/Linux system are free software; the exact distribution terms for each program are described in the individual files in /usr/share/doc/*/copyright. Debian GNU/Linux comes with ABSOLUTELY NO WARRANTY, to the extent permitted by applicable law.	e software;
the exact distribution terms for each program are described in the individual files in /usr/share/doc/*/copyright. Debian GNU/Linux comes with ABSOLUTELY NO WARRANTY, to the extent permitted by applicable law.	
individual files in /usr/share/doc/*/copyright. Debian GNU/Linux comes with ABSOLUTELY NO WARRANTY, to the extent permitted by applicable law.	1 the
Debian GNU/Linux comes with ABSOLUTELY NO WARRANTY, to the extent permitted by applicable law.	
permitted by applicable law.	
permitted by applicable law.	ent
Last login: Sat Aug 1 22:48:18 2020 from 192.168.1.152	
pi@raspberrypi:~ \$ ls	
HASviolet HASviolet install.sh HVDN-repo	
pi@raspberrypi:~ \$	



### HASviolet Applications - Basic

#### HASviolet-rx.py = basic receiver application



#### HASviolet-tx.py = basic transmitter application

#### pi@raspberrypi: ~/HASviolet х the exact distribution terms for each program are described in the individual files in /usr/share/doc/\*/copyright. Debian GNU/Linux comes with ABSOLUTELY NO WARRANTY, to the extent permitted by applicable law. Last login: Sat Aug 1 22:48:18 2020 from 192.168.1.152 pi@raspberrypi:~ \$ ls HASviolet HASviolet install.sh HVDN-repo pi@raspberrypi:~ \$ cd HASviolet pi@raspberrypi:~/HASviolet \$ ls font5x8.bin HASviolet-install-service.sh HASviolet-atmos.py HASviolet-install.sh HASviolet-beacon.py HASvioletRF.py HASviolet-rx.py HASviolet-chat.pv HASviolet-sensors.py HASviolet-config.py HASviolet.service HASviolet-distance.pv HASviolet-duckhunt-config.py HASviolet-service.sh HASviolet-duckhunt.ini HASviolet-tx.py HASviolet-gps.py hvdn-logo.xbm HASviolet-handheld.py pycache HASvioletHID.pv README.md HASviolet.ini rf95.pv HASviolet-install-refresh.sh pi@raspberrypi:~/HASviolet \$



### HASviolet Applications - Basic

#### HASviolet-beacon.py = basic semi-automated transmitter

pi@raspberrypi:~/HASviolet \$ ./HASviolet-beacon.py -h usage: HASviolet-beacon.py [-h] -c COUNT -t TIME [-m MESSAGE] HASviolet Beacon

optional arguments: -h, --help show this help message and exit -c COUNT, --count COUNT number of times to repeat the message -t TIME, --time TIME number of seconds between repeating message -m MESSAGE, --message MESSAGE Message to be broadcast in quotes. Default is beacon setting from INI file

#### HASviolet-chat.py = basic two-way text communicator

pi@raspberrypi:~/HASviolet \$ ./HASviolet-chat.py

HASviolet Chat

(Entering RX mode ... use Ctrl-Z to send, Ctrl-C to exit)

🧬 pi@raspberrypi: ~/HASviolet		-			
the exact distribution terms for each program are described in the ndividual files in /usr/share/doc/*/copyright.					
Debian GNU/Linux comes with A Dermitted by applicable law. Cast login: Sat Aug l 22:48	ABSOLUTELY NO WARRANTY, to the extent :18 2020 from 192.168.1.152				
oi@raspberrypi:~ \$ ls					
HASviolet HASviolet_install	.sh HVDN-repo				
oi@raspberrypi:~ \$ cd HASvio]	let				
pi@raspberrypi:~/HASviolet \$ ls					
ont5x8.bin	HASviolet-install-service.sh				
ASviolet-atmos.py	HASviolet-install.sh				
ASviolet-beacon.py	HASvioletRF.py				
ASviolet-chat.py	HASviolet-rx.py				
ASviolet-config.py	HASviolet-sensors.py				
ASviolet-distance.py	HASviolet.service				
ASviolet-duckhunt-config.py	HASviolet-service.sh				
ASviolet-duckhunt.ini	HASviolet-tx.py				
ASviolet-gps.py	hvdn-logo.xbm				
ASviolet-handheld.py	pycache				
ASvioletHID.py	README.md				
ASviolet.ini	rf95.py				
ASviolet-install-refresh.sh					
<pre>i@raspberrypi:~/HASviolet \$</pre>					



х

### HASviolet Applications – Next Generation

#### HASviolet-gps.py = next generation GPS NMEA strings....

```
i@raspberrypi:~/HASviolet $ ./HASviolet-gps.py
 2GOG-58>BEACON-99 | <TXT(num msg='01', msg num='01', msg type='02', text='u-blo
x ag - www.u-blox.com')>
 2GOG-58>BEACON-99 | <TXT(num msg='01', msg num='01', msg type='02', text='HW U
BX-G70xx 00070000 ')>
 2GOG-58>BEACON-99 | <TXT(num msg='01', msg num='01', msg type='02', text='ROM C
ORE 1.00 (59842) Jun 27 2012 17:43:52')>
K2GOG-58>BEACON-99 | <TXT(num msg='01', msg num='01', msg type='02', text='PROTV
ER 14.00')>
K2GOG-58>BEACON-99 | <TXT(num msg='01', msg num='01', msg type='02', text='ANTSU</pre>
PERV=AC SD PDoS SR')>
K2GOG-58>BEACON-99 | <TXT(num msg='01', msg num='01', msg type='02', text='ANTSTATUS=OK')>
K2GOG-58>BEACON-99 | <TXT(num msg='01', msg num='01', msg type='02', text='LLC FFFFFFF-FFFFFFD-FFFFFFFFFFFFFFFFF
FFFFFFF9')>
K2GOG-58>BEACON-99 | <RMC(timestamp=datetime.time(0, 10, 5), status='A', lat='4140.27286', lat dir='N', lon='07354
30409', lon dir='W', spd over grnd=0.165, true course=None, datestamp=datetime.date(2020, 8, 2), mag variation='',
mag var dir='') data=['A']>
```

HASviolet-duckhunt.py = next generation smart location and sensorbased RDF/Fox Hunt called "Duck Hunt"

This combines location intelligence, sensor data and automated (and controlled) transmission. The reason why the other applications exist!






### **Related LoRa Projects**





- Will be better for "node" applications and the RPI based version will be considered a "gateway" or "enhanced" version since its CPU draws more power.
- ESP32 based development boards can be used as a "lite" but fully compatible with the HASviolet project and better suited for Duckhunt.
- Development work is already on our Git repository
- Different applications compared to Disaster Radio project







### What is next for HASviolet?

- More focus on ESP32 based solutions that integrate LoRa, GPS and power on one board.
- Promote awareness of "Duck Hunt" to engage different audiences for outside in person events to highlight radio direction finding.
- Continued development on "next generation" APRS through XARPS which is a topic in later material as the future of APRS.



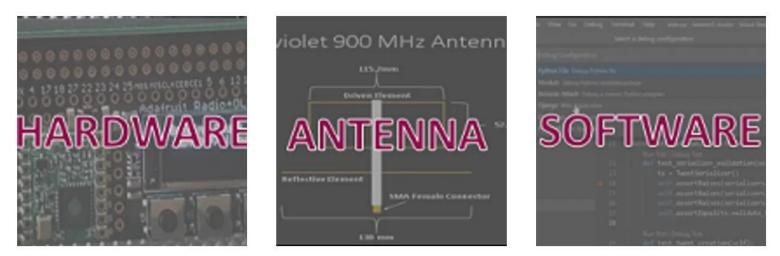
### Where can I find more about HASviolet?

### hvdn.org/violet

Want E-Mail Updates? Email

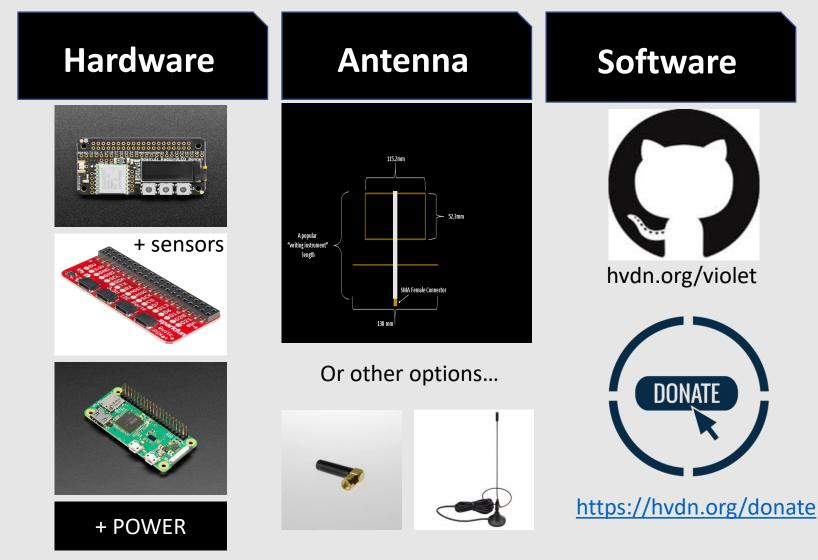
SIGN UP

QUICK ACCESS TO ARTICLES ABOUT ....






# Getting Started for \$100 (USD)








### LoRa & HASviolet

### Addendum - Hardware - Communicate

- You will really want to purchase in multiples of two!
- **<u>RFM95W</u>** (ID: 4074) has longer range since it INCLUDES LoRa. The RFM69HCW does not. Do not try to be cheap!
- The benefit of buying the Adafruit "bonnet" is off the shelf hardware with user interface.
- An alternate option is the <u>RFM95W</u> (ID: 3072) module but will NOT easily connect with a Raspberry Pi Zero.
  - Which ONE to purchase?
    - ✓ LoRa RFM95W @ 915MHz
    - RFM69HCW @ 915MHz (\$19.95)
    - × RFM69HCW @ 433MHz (\$19.95)
    - 🗙 LoRa RFM96W @ 433MHz

Where to purchase? https://www.adafruit.com/product/4074





### Addendum - Hardware - Communicate


Additional Technical Details on the SX1276 based module used by Adafruit and HVDN HASviolet

Packet radio with ready-to-go CircuitPython libraries



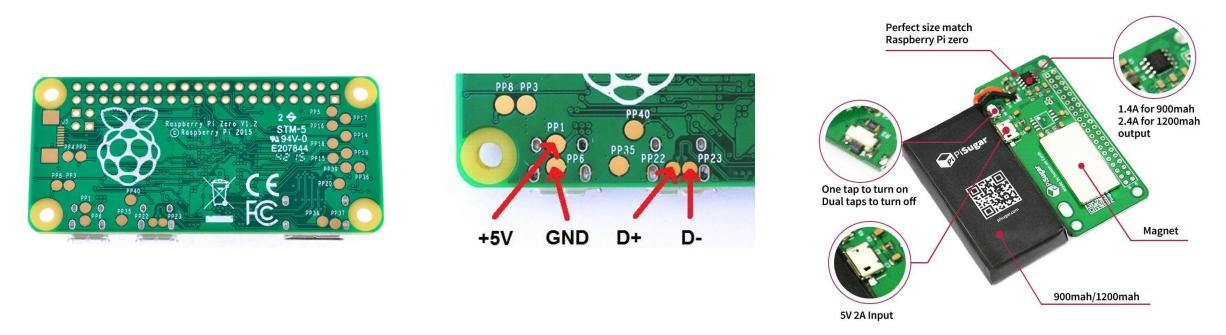
- Use a simple wire antenna or spot for uFL or SMA radio connector
- SX1276 LoRa<sup>®</sup> based module with SPI interface
- +5 to +20 dBm up to 100 mW Power Output Capability (power output selectable in software)
- ~100mA peak during +20dBm transmit, ~30mA during active radio listening.
- Range of approx. 2Km, depending on obstructions, frequency, antenna and power output





### Addendum - Hardware - Power

Applying power and turning off a Raspberry Pi has been confusing for some people since its introduction



- The bottom of the Raspberry Pi Zero has test pads where power and communications can be added
- There are different power solutions that require no solder for use with the Raspberry Pi Zero
- The <u>Pi Sugar</u> products are the most professional open source and reliable solution on the market today

