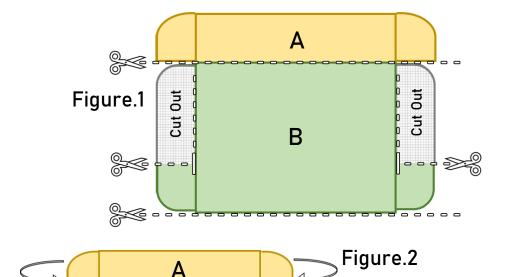
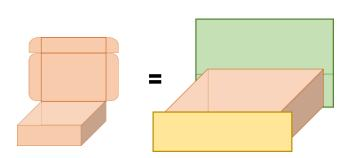
Travel Box

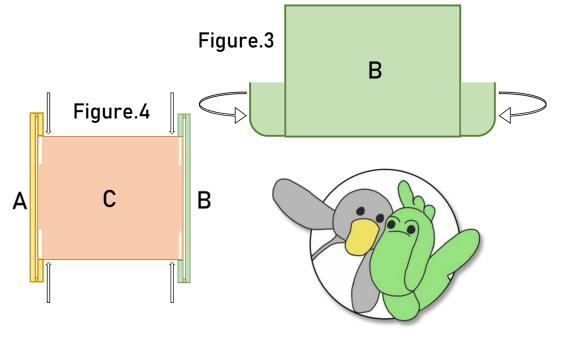
To Bed

- Cut the lid as shown
- 2. Fold in flaps of section A
- 3. Fold in flaps of section B
- 4. Insert the folded flaps into the ends of the box, section C. Creating the head and footboard





Don't forget to customise your beds and then contact us @jensfriendsltd to show us your *Friends* customised bed #JensFriends



friends@jensfriends.co.uk



DON'T FORGET

Contact us @jensfriendsltd to show us your Friends customised bed #JensFriends

