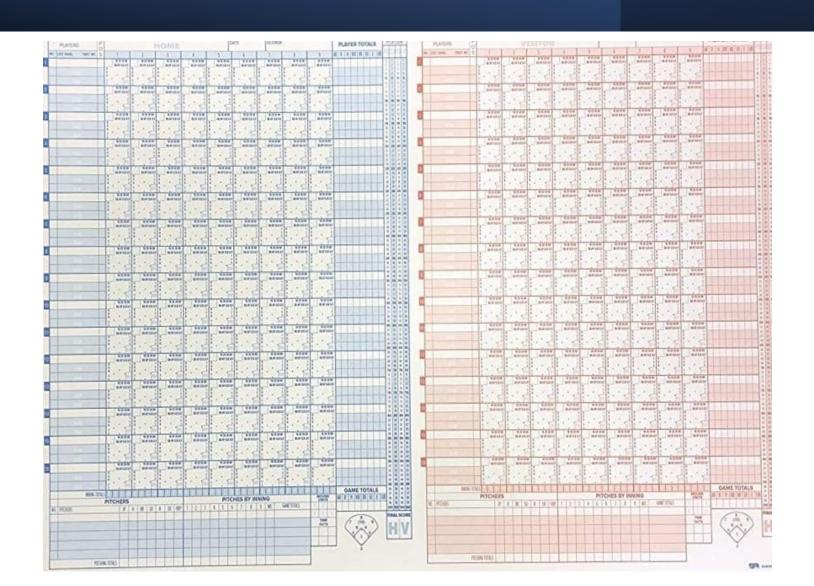
SCOREKEEPING



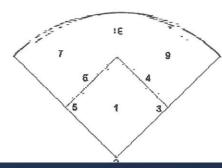
BASEBALL SCOREKEEPING 101

All that is needed to be a successful scorekeeper is a little scorekeeping knowledge and a keen eye when watching the games. The first thing that any person must know is the abbreviations for the terms used in baseball.

1B	Single	HBP	Hit by Pitch
2B	Double	HR	Home Run
3B	Triple	I	Interference
A	Assist	K	Strike Out Swinging
BB	Walk	KC or	Strike Out Called By Umpire
BK	Balk	LOB	Left on Base
CS	Caught Stealing	PB	Passed Ball
DP	Double Play	RBI	Runs Batted In
E	Error	SAC	Sacrifice
F	Fly Out	SB	Stolen Base
f	Foul Out	WP	Wild Pitch
FC	Fielder's Choice		

When keeping score these terms will be used to describe the game. If the terms are used correctly any person who picks up the scorebook will be able to tell what happened in the game. The next thing a person must know to keep score is the numbers used to describe each position. The baseball diamond is as follows


- 1 Pitcher
- 2 Catcher
- 3 First Base
- 4 Second Base
- 5 Third Base
- 6 Short Stop
- 7 Left Field
- 8 Center Field
- 9 Right Field



		PLAYERS		P	V	isitor	Name	Here) DA	TĘ	SCORER	name
	NO.	LAST NAME,	FIRST INT.	S	1	2	3	4 1	5	6	your	VICTIE
1	17	Beam	1	10	18 28 38 HR	18 28 38 HR	18 28 38 HR	18 28 38 HR	18 28 38 HR	18 28 38 HR	18 28 38 HR	0 18 28 38 HR
	1 .	taure	0	W	88 HP SCB SCF 8 1 8 2 8 3	BB HP SCB SCF B 1 B 2 B 3	BB HP SCB SCF B 1 B B 2 B B 3 B	BB HP SCB SCF	BB HP SCB SCF . B 1 B 2 B B 2 B B 3 B	88 HP SCB SCF 1 8 2 8 8 3 8	BB HP SCB SCF	BB HP SCB SCF
10000			,		5 .	5 .	5 . 5		S + S	, 5	. 1	
2	7	Daniels	5	8	18 28 38 HR BB HP SCB SCF B 1	18 28 38 HR BB HP SCB SCF B	18 28 38 HR BB HP SCB SCF B 1 B	1B 2B 3B HR BB HP SCB SCF 1	18 28 38 HR BB HP SCB SCF B 1 8	16 28 38 HR BB HP SCB SCF	18 28 38 HP 88 HP SCB SCF	18 28 38 HR 88 HP SCB SCF
				-	B * 3	8 * 3 5 * *	B * 3 B S S S S		B	* * 3 B	* 3	. 2
3	19	Morga	nc	3	18 28 38 HR BB HP SCB SCF	18 28 38 HR BB HP SCB SCF	18 28 38 HR BB HP SCB SCF	18 28 38 HR BB HP SCB SCF	18 28 38 HR BB HP SCB SCF	18 28 38 HR B8 HP SCB SCF	16 28 38 HR BB HP SCB SCF	18 28 38 HR BB HP SCB SCF
					8 1 8 2	B 1 B 2	B 1 B	1 2	B 1 8	1 8	1 1	B B NY SUB SUP
					B 3	B * 3	B * 3 B S S S S S	3	B 3 B 5 S S S S S S S S S S S S S S S S S S	* 3 8	* * 3	* 3
4	5	Walker	1	1	18 28 38 HR 88 HP SCB SCF	18 28 38 HR BB HP SCB SCF	1B 2B 3B HR BB HP SCB SCF	18 28 38 HR BB HP SCB SCF	18 28 38 HR BB HP SCB SCF	18 28 38 HR BB HP SCB SCF	18 28 38 HR 80 HP SCB SCF	18 28 38 HR
		···			B 1 B 2 B 3	8 1 8 2 8 3	B 1 8 B 2 8 B * 3 8	1 2 2 3	B 1 B 2 B 2 B 2 B 2 B 3 B	1 B 2 B	1 8 2 1	BB HP SCB SCF
					5	5 "	5 " " 5		5 ' ' 5	* * 5		
5	42	Cuervo	1	Б	18 28 38 HR	18 28 38 HR	18 28 38 HR	18 28 38 HR	18 28 38 HR	18 28 38 HR	1B 2B 3B HR	18 28 38 HR
	10	cour or		9	BB HP SCB SCF	BB HP SCB SCF	BB HP SCB SCF 8 1 B 2 B	BB HP SCB SCF	BB HP SCB SCF B 1 B B 2 B	BB HP SCB SCF	BB HP SCB SCF	BB HP SCB SCF
					5 " "	5 " "	5 * * 5	3	5 " " 5	* * 3 B	. 3 8	3
6	20	1 11:00	1	. 1	18 2B 3B HR	S # 18 28 38 HR	5 . S	18 28 38 HR	5 * S	18 28 38 HR	18 28 38 HR	1B 2B 3B HR
0	00	Collins	-	4	BB HP SCB SCF	BB HP SCB SCF	BB HP SCB SCF	BB HP SCB SCF	BB HP SCB SCF	BB HP SCB SCF	BB HP SCB SCF	BB HP SCB SCF
					8 * 3	B 3	8 3 8		8 2 8	* 2 B	2 8	. 2
	- 1			\perp	\$	5 .	\$. 5		5 . 5	# S	* 5	
7	24	Light	C	2	1B 2B 3B HR BB HP SCB SCF B 1	18 28 38 HR BB HP SCB SCF B 1	18 28 38 HR 88 HP SCB SCF 8 1 8	18 28 38 HR BB HP SCB SCF	18 28 38 HR BB HP SCB SCF	1B 2B 3B HR BB HP SCB SCF	18 28 38 HR BB HP SCB SCF	18 28 38 HR 88 HP 5CB 5CF
					8 2	8 2 B = 3	8 2 8 8 8 3 8	* 3	B 2 B B	* 2 B	* 3 8	. 2
					5 .	5 .	5		5 ' ' 5	* * 5		
8	51	G1006C	G	7	18 28 38 HR BB HP SCB SCF	18 28 38 HR BB HP SCB SCF	18 28 38 HR BB HP SCB SCF	18 28 38 HR BB HP SCB SCF	18 28 38 HR 88 HP SCB SCF	18 28 38 HR B8 HP SCB SCF	18 28 38 HR BB HP SCB SCF	18 28 38 HR 88 HP SCB SCF
					B 2 B 3	B 2 B 3	B 1 B 2 B 8 8 3 B	* 1 2 3	8 1 B 8 2 B 8 3 B	1 B 2 B 3 B	1 B 2 B 3 B	. 1
					5	5 .	S * S		5	. 5		
9	55	Light	B	9	18 28 38 HR BB HP SCB SCF	1B 2B 3B HR BB HP SCB SCF	1B 2B 3B HR BB HP SCB SCF	1B 2B 3B HR BB HP SCB SCF	18 28 38 HR 88 HP 5CB 5CF	18 28 38 HR 88 HP SCB SCF	18 28 38 HR BB HP SCB SCF	18 28 38 HR 88 HP SCB SCF
		J			B 2 B 3	9 2 B 3	8 2 8 8 3 8	. 3	B 2 B B 3 B	1 B 2 B 3 B	1 B 2 B 3 B	1 2 3
					5 .	5 .	5 . 5	. 1	5 . 5	5 5		
10					18 28 38 HR BB HP SCB SCF	18 28 38 HR BB HP SCB SCF	1B 2B 3B HR BB HP SCB SCF	1B 2B 3B HR BB HP SCB SCF	18 28 38 HR BB HP SCB SCF	18 28 38 HR 88 HP SC8 SCF	18 28 38 HR 88 HP SC8 SCF	1B 2B 3B HR BB HP SCB SCF
				4	8 2	8 2	8 2 B B	. 2	1 8 2 8 8 * 3 8	* 2 B	1 B 2 B 3 B	1 2 3
					5		5 . 5	. 1	5 . 5			. 1
11	68	Church	H	1	18 28 38 HR BB HP SCB SCF	18 28 38 HR BB HP SCB SCF	1B 2B 3B HR BB HP SCB SCF	18 28 38 HR 88 HP SCB SCF	18 28 38 HR B8 HP SCB SCF	18 28 38 HR BB HP SCB SCF	18 28 38 HR 88 HP SCB SCF	1B 2B 3B HR BB HP SCB SCF
		Blank			B 1 B 2	1 2	B 1 B 2 B	1 1	B 1 B 2 B	1 B	1 B	1 1 2
	12	Hurst	J	-	5 * 3	3	8 * 3 B	3	B 3 B	, 3 B	, 3 8	3
12	國	IMIJI	0	+	S # 18 28 38 HR	18 2B 3B HR	S # S	18 28 38 HR	18 28 38 HR	18 28 3B HR	18 28 38 HR	1B 2B 3B HR
14				+	BB HP SCB SCF	BB HP SCB SCF	BB HP SCB SCF	BB HP SCB SCF	BB HP SCB SCF	BB HP SCB SCF	BB HP SCB SCF	BB HP SCB SCF
				_	B = 2 B = 3	2 3	2 B 3 B	2 3	2 B	2 B	2 B	. 2


Scoring Balls and Strikes

 All scorebooks have a spot to mark balls and strikes. Your scorebooks have three "B's" and two "S's" in the left side of the box. To score a ball or strike you put a line through the appropriate letter for each pitch. For foul balls AFTER there are 2 strikes, make a dot or slash in the box.




Scoring Strikeouts

- There are 2 ways to score a strikeout: Swinging and Looking
- For a strikeout swinging simply put a "K" in the scorebox.
- For a strikeout looking put a BACKWARDS "K" in the scorebox.
- Don't forget to mark the out on the left side of the box.




Scoring Hits

 To score a hit all that needs to be done in know the type of hit it was (single, double, triple or homerun). These are abbreviated as 1B for a single, 2B for a double, 3B for a triple Just simply circle the correct hit. Make sure to advance any players that were on base at the time of the hit to their correct position. Scoring a walk is the same as scoring a hit, just circle the BB in the box and draw a line showing the player at first base.



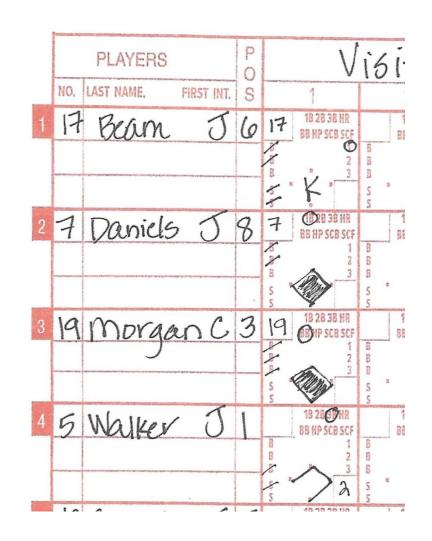
Scoring Walks

 A walk or (Base on Balls) is recorded the same as a hit. When a batter walks you circle the BB abbreviation and draw a line to first base. Be sure to advance any previous runner that may have been on first. (If a batter walks with the bases loaded, he is credited with an RBI.)




Scoring Runs and RBI's

- To score a run, simply color in the entire box of the player who scored.
- Optional: When scoring a run be sure to give an RBI to the player who batted in the runner. This scorebook has a box for RBI in the bottom right-hand corner.



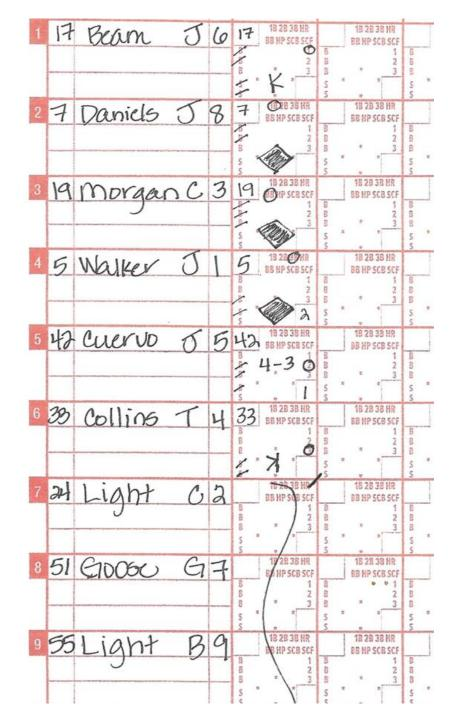
Scoring Outs

 To score an out, know where the ball went, who the ball was thrown to, or who caught the ball. When an out has occurred, write the position number of the player who caught the ball and then who it was thrown to. Be sure to separate the players with a dash. Once this is done make sure to circle the out number 1, 2 or 3 in the right side of the box.



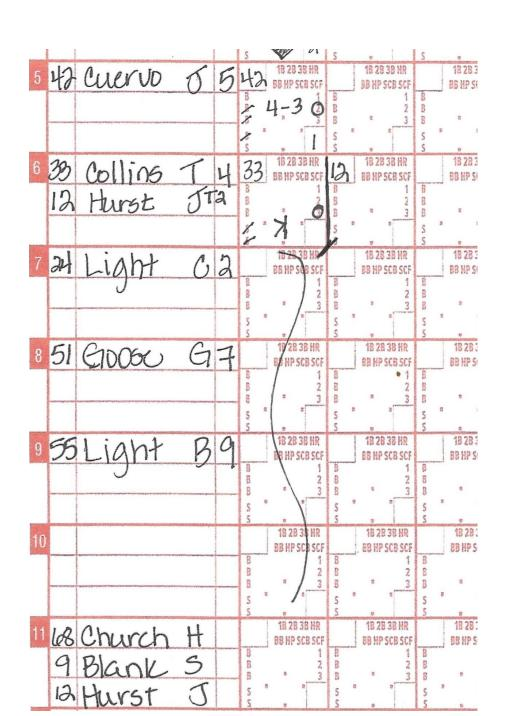
Marking the End of an Inning

 When an inning has ended, there must be a slash put at the bottom right corner the last player to come up in that particular inning. After writing in the slash simply draw a line down the entire inning to make sure no other scoring is done in that inning.

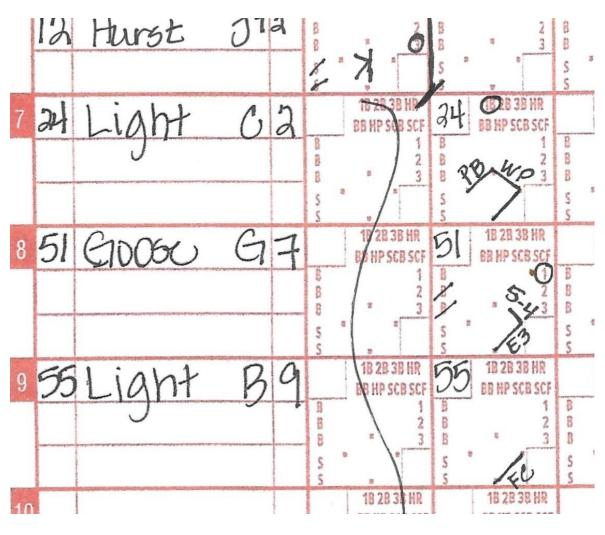


Changing Players

- When a player change has been made, write the players name in the correct position in the lineup Be sure to indicate what inning change was made. Then draw a vertical line on the right-hand side of the box where the player change occurred. It is also a good idea to mark the inning in the lineup box where the new player was inserted.
- To mark a pitcher change, draw a horizontal line on the opposing teams scoring sheet at the bottom of the box where the change was made.



Errors, Fielder's Choice, Wild Pitches & Passed Balls



- To score an error the error must be marked where in the course of the player running that the error occurred. For instance, a batter hits the ball to the pitcher. The pitcher throws the ball over the first base man's head. So, the runner advances to second base. The Error should be recorded next to the line which shows the runner going to second.
- A Fielder's Choice is when a runner reaches base because the player in the field tried to make another out instead of getting the batter out. For instance, a runner is on first base. The batter hits the ball to the third baseman. The third baseman throws the ball to second base to force out the runner going to second. Now the batter reaches first base safely. Therefore, he has reached on a fielder's choice.
- A passed ball is any ball thrown by the pitcher that the catcher drops or misses that should have been routinely caught. A runner must advance from one of the bases to score the passed ball. A PB is put on the line which shows the runner advancing to the next base.
- A wild pitch is a ball that either bounces before it reaches the plate or a ball that is thrown by the pitcher, that leaves the catcher with little or no chance to catch it. A WP is scored the same as a PB except the WP is used instead.

Keep In Mind

- You are a neutral part of the game even though you are from one of the teams playing that game. Please do not give even the impropriety of indiscretion.
- Manager's may NOT approach the scorekeeping box without the umpire present to ask for information. This
 includes asking the score and the pitch count. These are both announced from the announcer in the box at
 the end of each inning.
- The scorekeeper's box is next to one of the dugouts on each field. You may not communicate with the manager, coaches or players in that dugout. (ESPECIALLY if it's "your team" in that dugout.)
- You are NOT responsible for making sure a manager/team gets their substitutions their required minimum play. The umpires are all over this... they will remind the managers to get their substitutions in.
- You are NOT allowed to tell a team that someone has batted out of order. For the most part, one of the
 teams will notice this before or during the at bat and the umpire will tell you to how to score it.
- ONLY USE PENCIL TO SCORE A GAME

Team Book

Pitch Count Data Sheet



Baseball Pitch Count Data Sheet

.eague:	8-1	0 — Ju	nior	Division	ns		Senio	r Le	ague
Division: Additional blank data sheets are available at	League Age	Max Pftches Per Day	188	Fot Phohee Thrown	Dwys of Rest	League	Max Pfiches Per Day		Pitch Thro
LittleLeague.org	8	50)	1-20	0			-	3-3
00000000000000000000000000000000000000	9-10	75	ı	21 - 35	3				31 -
	11-12	85	-	36-50	2	13-16	96	~	46 -
	19.14	95		> 65	3)	>75

					- 30	ore'			# Dwys	Official		
Course	Level of Play	Pluher	Age .	Name of Opponent	Own	Opp	# Phones Thrown	Threshold Resched	Rest Needed	Scorer or Pitch Counter Initials	Manager initials	Tournament Director Signatur
7/1	District	Joe Smith	12	Downtown	7	8	21	20	0	INT	LN.T.	Signature
	8 8		8					- 8		(i)	1 10	
	× =		- 77	8	-	-	-	- 8		*	3 8	
			3			\vdash						
										0		
			-					1		-		
			**							100		
			88					- 9			1 19	
			S							8		
			0							0		
	8		3					- 0		8	. 8	
	8 -		- 2	8	-	-				8		
					_	-		- 22				
					-	1						
	-				-	1	-	-			-	
	3 8		3	8 8				- 8		3	8 8	
	20		20				1			2	-	
			7	*						Transfer of	-	
	Š Š		33							8		
			2	V. 12								
	2 0		2							2	1 6	
						1						
	8 9		88	8		-		- 0		8 1	9	

RECORD OF EJECTIONS

Player/Manager/Coach Name	Opponent	Date	Tournament Director Signature
25 St. 5		1	
		7 7	

[&]quot;The level of tournament play (i.e. District, Sectional, State, Divisional, Regional, or World Series)

[&]quot;Score should be the score when this pitcher finished pitching in the game. A separate sheet may be attached if more space is required.

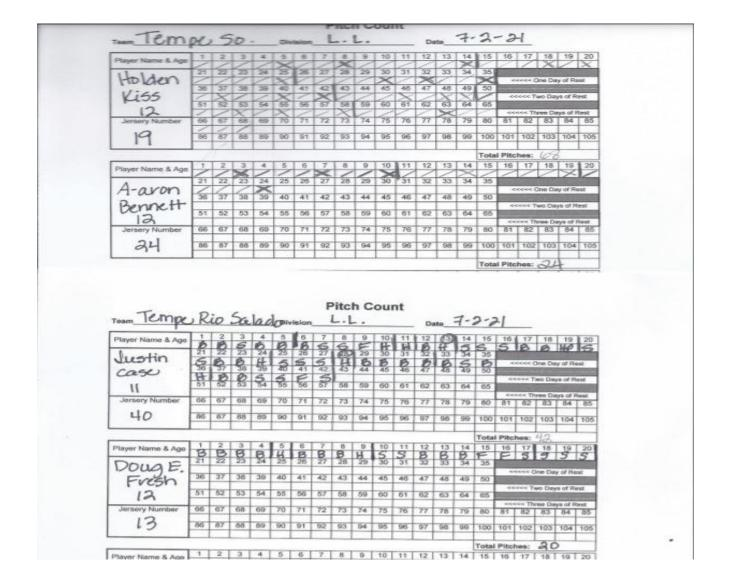
Pitch count sheet



Tempe Tempe	R	io	Sa	lac	lopiv	/ision		Pitc		Oui	IL	Da	ate_	7-	2-8	21				
Player Name & Age	1	2	3	4	5	6	7	8	9	10	11	12	(3)	14	15	16	17	18	19	20
Justin	21	22	23	24		26	27	0	29	30	31	32	33	34	35	5	B	0	110	15
case	36	37	38	39	\$	41	42	# 43	8	B	B	D	B 48	5	50	<	<<<< (One Da	y of R	est
11	51	52	53	54	55	56	5	58	59	00	04					<<	:<<< T	wo Da	ys of R	lest
11						50	31	50	28	60	61	62	63	64	65	<<	see Th	ree Do	ays of F	Past
Jersery Number	66	67	68	69	70	71	72	73	74	75	76	77	78	79	80	81	82	83	84	85
40	86	87	88	89	90	91	92	93	94	95	96	97	98	99	100	101	102	103	104	105
															Total	Pitcl	hae.	42		

Tom	•	-					F	Pitc	h C	ou	nt									
Team Tem	PC) _	00		_ Div	/Isior		١.	L.			D	ate_	7	-2	- 2	4			
Player Name & Age	1	2	3	4	5	6	7	8	9	10	11	12	13	14	15	16	17	18	19	1 2
11.11	21	22	23	24	25	26	27	28	29	30	/	/	1	×		2	1	X	10	X
Holden	/	Z	/	/	X	-	>	20	20	30	31	32	33	34	35					
Kiss	36	37	38	39	40	41	42	43	44	45	46	47	48	49	50	1000	****	One Da	y of R	est
10	51	52	53	54	55	56	57	58	59	60	61	00	X	X		<	<<< T	wo Da	ys of R	est
12	/	/	X	/	X	/	-	X	38	00	61	62	63	64	65			388	100	
Jersery Number	66	67	68	69	70	71	72	73	74	75	76	77	78	79	80	81	82	ree Da	lys of F	Rest 85
19	86	87	88	89	90	91	92	93	0.4	05	0.0	-					JAE	55	04	00
1.1			-	50	50	91	32	93	94	95	96	97	98	99	100	101	102	103	104	105
	4 1	0													Total	Pitc	hes:	108		
Player Name & Age	1	2	3	4	5	6	7	8	9	10	11	12	13	14	15	16		10	40	-

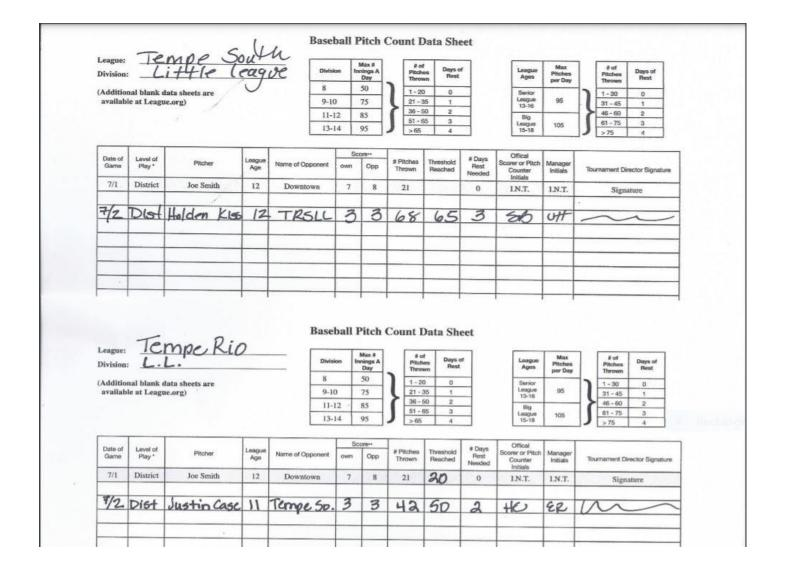
Pitch count sheet





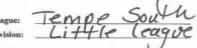
Pitch count data sheet





Pitch count data sheet





(Additional blank data sheets are available at League.org)

Baseball Pitch Count Data Sheet

Division	Max # Innings A Day		# of Pitches Thrown	Days of Rest
8	50)	1-20	0
9-10	75		21 - 35	1
11-12	85	7	36 - 50	2
11-12	- 63		51 - 65	3
13-14	95	1	> 65	4

League Ages	Max Pitches per Day		# af Pitches Thrown	Days of Rest
Senior		1	1 - 30	0
League 13-16	95		31 - 45	1
Big		→	46 - 60	2
League	105		61 - 75	3
15-18		1	>75	4

120.20.1921		/	lane.		Sco	we	No. of Local	Care manual	# Days	Offical		
Date of Game	Level of Play *	Pitcher	Age Age	Name of Opponent	own	Орр	# Pitches Thrown	Threshold Reached	Rest Needed	Scorer or Pitch Counter Initials	Manager Initials	Tournament Director Signature
7/1	District	Joe Smith	12	Downtown	7	8	21		0	I.N.T.	I.N.T.	Signature
7/2	DIST	Holden Kiss	12	TRSLL	3	3	68	65	3	56	UH	
1/2	DIST	A-aron Bennet	12	TRSIL	6	3	24	20	0	88	Ut	w

League: Tempe Rio
Division: L.L.

(Additional blank data sheets are available at League.org)

Baseball Pitch Count Data Sheet

Division	Max # Innings A Day		# of Pitches Thrown	Days of Rest
8	50)	1 - 20	0
9-10	75		21 - 35	1
11-12	85	7	36 - 50	2
11-14	0,2		51 - 65	3
13-14	95	,	> 65	4

League Ages	Max Pitches per Duy		# of Pitches Thrown	Days of Rest
Senior		3	1 - 30	0
13-16	95		31 - 45	1
Big		· >	46 - 60	2
League	105		61 - 75	3
15-18	2000	1	>75	4

Date of Game Play:

Pitcher Play:

Pitcher Age Name of Opponent own Opp Name of Opponent Oppo