


# 11 Screens

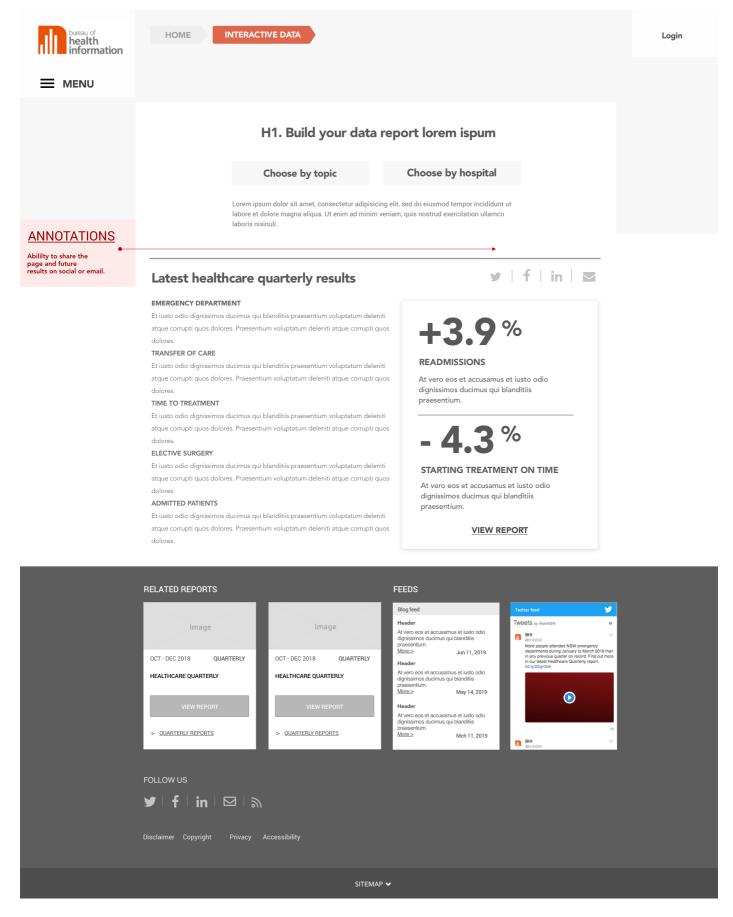


## **CHOOSE BY**

TOPIC	By Topic flow (current UX): Choose topic button . Get drop down of topics = User Chooses – ED Results = 5-10 measures (NSW results) User chooses from "grouped measures" Can choose max of 5. Results = 5-10 measures or more (NSW results) User chooses sub measures Results = 5-10 measures or more (NSW results) User chooses location by postcode and choice of Hospital I LHD I Peer Results = 5-10 measures or more (have changed to hospital or LHD or Peer specific results) (UX change) Compare to: {prepop list in drop down dependant on 1. Location, 2. One of the = Hosp/LHD/Peer Results = 5-10 measures or more (have changed to hospital or LHD or Peer specific *compared results). *There is no choice to swap from NSW to directed results, it was decided by Hilary the user would navigate through NSW results and eventually look at directed results. 12. Time period – Current I Trend (change from last WIP)
HOSPITAL	By Hospital Flow (current UX- reversed ) Choose hospital button . Search by location = Auburn Option to compare Results Auburn Hospital = 5-10 measures User chooses Grouped measures-Can choose max of 5. Results Auburn Hospital = 5-10 measures (of grouped measures) User chooses sub measures Can choose max of 5. Results Auburn Hospital = 5-10 measures (of grouped measures) User chooses sub measures Can choose max of 5. Results Auburn Hospital = 5-10 measures (of grouped measures) Time period – Current I Trend (change from last WIP)



#### Default view



#### Step 1 choose topic or hospital

health information	HOME INTERACTIVE DATA	Login
	H1. Build your data report lorem ispum	
	Choose by topic Choose by hospital	
Split content/data between results by "TOPIC" or by " HOSPITAL"	Lorem ipsum dolor sit amet, consectetur adipisicing elit, sed do eiusmod tempor incididunt ut	
	labore et dolore magna aliqua. Ut enim ad minim veniam, quis nostrud exercitation ullamco laboris nisinuli.	
	Emergency department	
	Latest quarterly results	
5-10 measures NSW results as default. Compared to last quarter.	TOP MEASURES NSW results	
"Treatment presentations"	Measure 01 - ED PRESENTATION Oct-Dec 2018   Oct-Dec 2019 Et iusto odio dignissimos ducimus qui blanditiis praesentium voluptatum deleniti atque	
	corrupti quos dolores. Praesentium voluptatum deleriti atque corrupti quos dolores. At vero eos et accusamus et iusto odio dignissimos ducimus qui blanditiis praesentium	
	voluptatum deleniti atque corrupti quos dolores. Measure 02 - PERCENTAGE OF PATIENTS STARTING TREATMENT ON TIME 756,259 + 5,9%	
	Et iusto odio dignissimos ducimus qui blanditis praesentium voluptatum deleniti atque corrupti quos dolores. Praesentium voluptatum deleniti atque corrupti quos dolores. At Massure	
	vero eos et accusamus et iusto odio dignissimos ducimus qui blanditiis praesentium 2h 54m+12m voluptatum deleniti atque corrupti quos dolores. • Messure	
	Measure 03 - MEDIAN TIME FROM PRESENTATION TO LEAVING ED           Measure 03 - MEDIAN TIME FROM PRESENTATION TO LEAVING ED         70.6%         -3.8%           Measure 03 - MEDIAN TIME FROM PRESENTATION TO LEAVING ED         88.8%         -3.3%	
	Et uso dato dans interna oucinica da calendar presentaria valute accorrupti quos dolores. Presentaria valute corrupti quos dolores. Presentaria valute del interna eta del constructiva del dolores. At vere eos et accusamus et iusto adio dignissimos ducimus qui blanditiis presentariam	
	voluptatum deleniti atque corrupti quos dolores. Measure 04 - PERCENTAGE OF PATIENTS LEAVING THE ED WITHIN 4 HRS	
	Et iusto odio dignissimos ducimus qui blanditis praesentium voluptatum deleniti atque corrupti quos dolores. Praesentium voluptatum deleniti atque corrupti quos dolores. At	
	vero eos et accusamus et iusto odio dignissimos ducimus qui blanditiis praesentium Voluptatum deleniti atque corrupti quos dolores. Praesentium.	
	Measure 05 - TRANSFER OF CARE WITHIN 30 MINUTES	
	Et uisto odio dignissimos ducimus qui blanditiis praesentium voluptatum deleniti atque corrupti quos dolores. Praesentium voluptatum deleniti atque corrupti quos dolores. At vere nos et accusamus et iusto odio dignissimos ducimus qui blanditiis praesentium	
	voluptatum deleniti atque corrupti quos dolores. STARTING TREATMENT ON TIME At vero ess et accusamus et iusto odio diginisimos ducimus qui blandittis	
	Add more measures + pracesentium. DOWNLOAD DATA SAVE DATA SET	
	L.	
	Logged in state	
	RELATED REPORTS FEEDS Biogfeed Twitter feed	
	Image Image Image Hader Twee on the South and the South American S	
	CCT - DEC 2018 QUARTERLY OCT - DEC 2018 QUARTERLY OCT - DEC 2018 QUARTERLY Header Head	
	HEALTHCARE QUARTERLY HEALTHCARE QUARTERLY Af vero exe at accusarua et luto odio delinero di admica gali Balandia Mota ar May 14, 2019	
	VIEW REPORT VIEW REPORT Header A view crease at accusarius of lasto colo digrissimos ductimus qui blanditis	
	> OLARITERLY REPORTS More Meh 11, 2019	
	FOLLOW US	
	୭ ା f ା in ା ⊠ାଇ	
	Disclaimer Copyright Privacy Accessibility	
	SITEMAP 🗸	

#### Add group measures

bureau of health information	HOME INTERACTIVE DATA	Login
—		
	H1. Build your data report lorem ispum	
ANNOTATIONS	Charac hu harrivel	
Split content/data between results	Choose by topic Choose by hospital	
by "TOPIC" or by " HOSPITAL"	Lorem ipsum dolor sit amet, consectetur adipisicing elit, sed do eiusmod tempor incididunt ut labore et dolore magna aliqua. Ut enim ad minim veniam, quis nostrud exercitation ullamco laboris nisinuli.	
	Emergency department	
	Latest quarterly results	
5 -10 measures NSW results compared to • last quarter.	→ TOP MEASURES NSW results	
	Measure 01 - ED PRESENTATION Oct-Dec 2018   Oct-Dec 2019	
	Et iusto odio dignissimos ducimus qui blandritiis praesentium voluptatum deleniti atque corrupti quos dolores. Praesentium voluptatum deleniti atque corrupti quos dolores. At vero eos et accusamus et iusto odio dignissimos ducimus qui blandritis praesentium	
	voluptatum deleniti atque corrupti quos dolores. ED Presentations 750 0 0 0 0 0 0 0 0 0 0 0 0 0 0 0 0 0 0	
	Measure 02 - PERCENTAGE OF PATIENTS STARTING TREATMENT ON TIME 756,259 + 5.9%	
	Et lusto odio dignissimos ducimus qui blanditiis praesentium voluptatum deleniti atque corrupti quos dolores. Praesentium voluptatum deleniti atque corrupti quos dolores. At Measure	
	vero eos et accusamus et iusto odio dignissimos ducimus qui blanditis praesentium 2h 54m +12m voluptatum deleniti atque corrupti quos dolores. • Measure	
	Measure 03 - MEDIAN TIME FROM PRESENTATION TO LEAVING ED	
	Et iusto odio dignissimos ducimus qui blanditiis praesentium voluptatum deleniti atque 88.8%	
	corrupti quos dolores. Praesentium voluptatum deleniti atque corrupti quos dolores. At vero eos et accusamus et iusto odio dignissimos ducimus qui blanditis praesentium	HICS
	voluptatum deleniti atque corrupti quos dolores.	—
	Measure 04 - PERCENTAGE OF PATIENTS LEAVING THE ED WITHIN 4 HRS	
	Et iusto odio dignissimos ducimus qui blanditiis praesentium voluptatum deleniti atque corrupti quos dolores. Praesentium voluptatum deleniti atque corrupti quos dolores. At	
	vero eos et accusamus et iusto odio dignissimos ducimus qui blanditis praesentium At vero eos et accusamus et iusto odio dignissimos ducimus qui blanditis voluptatum deleniti atque corrupti quos dolores. dignissimos ducimus qui blanditis	
	Measure 05 - TRANSFER OF CARE WITHIN 30 MINUTES	_
	Et lusto odio dignissimos ducimus qui blanditiis presentium voluptatum deleniti atque	
NSW results as default.	Et lusto odio dignisimos ducimus qui blanditis praesentium voluptatum delenti atque corrupti quos dolores. Praesentium voluptatum delenti atque corrupti quos dolores. At vere oes et accusamus et listo odio dignisimos ducimus qui blanditis praesentium	
	voluptatum deleniti atque corrupti quos dolores. STARTING TREATMENT ON TIME	
User can start a more data centric journey.	Choose measures Close At vero eos et accusamus et iusto odio dignissimos ducimus qui blanditiis	
data centre journey.	Emergency ED     Description text lorem ipsum     praesentium.	
	Time to treatment Description text forem ipsum DOWNLOAD DATA SAVE DATA S Time spent in ED Description text forem ipsum	Ξ
	Transfer of care Description text forem insum	
	Save selected	
	RELATED REPORTS FEEDS	
	Image Image Biogfeed Tweeter feet A two esist accusanus et lacio actima qui blanditis A two esist accusanus et lacio actima qui blanditis actima qui blanditis	•
	OCT - DEC 2018 QUARTERLY OCT - DEC 2018 QUARTERLY Header have been been been been been been been be	ncy zh 2019 than ind out more port.
	HEALTHCARE QUARTERLY HEALTHCARE QUARTERLY AT VIEW OF 14 USE OF 12 COLUMN AT VIEW OF 12 COLUMNAAT VIEW OF 12 COLUMN	
	presentium. More May 14, 2019	
	VIEW REPORT VIEW REPORT Header Al vero eos et accusarius et lusto odio dorisismos durinus qui blanditis	
	> DUARTERLY REPORTS > OUARTERLY REPORTS Mich 11, 2019	р У
	FOLLOW US	
	y   f   in   ⊠   S	
	Disclaimer Copyright Privacy Accessibility	
	SITEMAP 🗸	

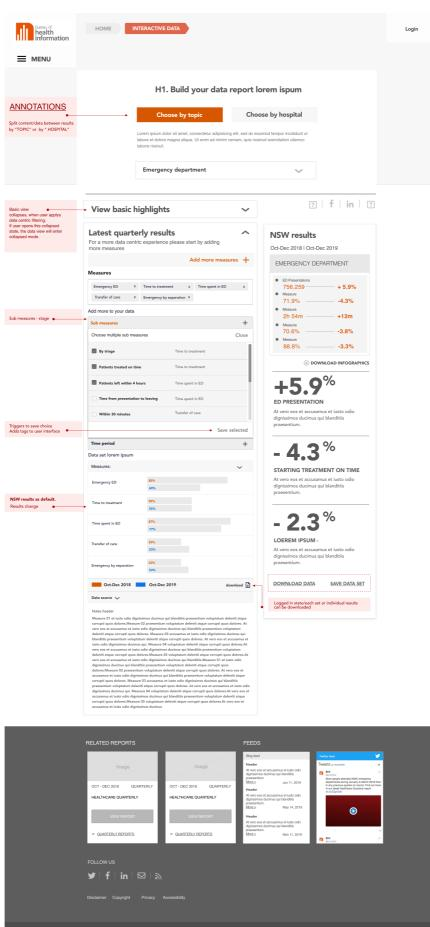
bureau of health information	HOME INTERACTIVE DATA	Login
	H1. Build your data report lorem ispum	
ANNOTATIONS Split content/data between results	Choose by topic Choose by hospital	
by "TOPIC" or by "HOSPITAL"	Lorem ipsum dolor sit amet, consectetur adipisicing ellt, sed do eiusmod tempor incididunt ut labore et dolore magna aliqua. Ut enim ad minim veniam, quis nostrud exercitation ullamco laboris nisinuli.	
	Emergency department 🗸	
	Latest quarterly results	
5 -10 measures NSW results compared to	TOP MEASURES NSW results	
last quarter.	Measure 01 - ED PRESENTATION Oct-Dec 2018   Oct-Dec 2019	
	Et iusto odio dignisismos ducimus qui blanditiis praesentium voluptatum deleniti atque corrupti quos dolores. Praesentium voluptatum deleniti atque corrupti quos dolores. At vere eos et accusamus et iusto colio dignisismos ducimus qui blanditiis praesentium	
	voluptatum deleniti atque corrupti quos dolores.  ED Presentations 756,259 + 5.9%	
	measure 02 - PERCENTAGE OF PATIENTS STARTING TREATMENT ON TIME  Measure  Et iusto odio dignissimos ducimus qui blanditis praesentium voluptatum deleniti atque  71.9%  -4.3%	
	corrupti quos dolores. Præsentium voluptatum deleniti atque corrupti quos dolores. At vero eos et accusamus et iusto odio dignissimos ducimus qui blanditiis præsentium 2h 54m++12m	
	voluptatum deleniti atque corrupti quos dolores.  Measure 70.6% -3.8%	
	Measure 03 - MEDIAN TIME FROM PRESENTATION TO LEAVING ED Measure 09 99/ 2 29/	
	Et iusto odio diginisimos ducimus qui blanditis prasentium voluptatum deleniti atque corrupti quos dolores. Arasentium voluptatum deleniti atque corrupti quos dolores. Arasentium voluptatum deleniti atque corrupti quos dolores. Arasentium voluptatum deleniti prasentium (© DOWNLOAD INFOGRAPHICS	
	voluptatum deleniti atque corrupti quos dolores.	
	Measure 04 - PERCENTAGE OF PATIENTS LEAVING THE ED WITHIN 4 HRS	
	Et iusto odio dignissimos ducimus qui blanditiis praesentium voluptatum deleniti atque corrupti quos dolores. Praesentium voluptatum deleniti atque corrupti quos dolores. At	
	vero eos et accusamus et iusto odio dignissimos ducimus qui blanditiis praesentium At vero eos et accusamus et iusto odio voluptatum deleniti atque corrupti quos dolores. dignissimos ducimus qui blanditiis	
	Measure 05 - TRANSFER OF CARE WITHIN 30 MINUTES	
	Et iusto odio dignissimos ducimus qui blanditiis praesentium voluptatum deleniti atque corrupti quos dolores. Praesentium voluptatum deleniti atque corrupti quos dolores. At	
	vero eos et accusamus et iusto odio dignissimos ducimus glibaladitis praesentium velopatsum deleniti atque corrupti quos dolores. At volupatsum deleniti atque corrupti quos dolores. STARTING TREATMENT ON TIME	
	Add more measures + At vero eos et accusamus et iusto odio dignissimos ducimus qui blanditis	
View results -	Measures praesentium.	
populates data view	Emergency ED X Time to treatment X Time spent in ED X DOWNLOAD DATA SAVE DATA SET	
	Transfer of care X Emergency by separation X	
	View results	
	RELATED REPORTS FEEDS	
	Biog feed Twitter feed	
	Image Image Header Tweets by sunner e A vero ees fa accusarus et lusto otio A vero ees fa accusarus et lusto otio Barrate Vero ees fa accusarus et lusto otio Barrate Vero ees fa accusarus et lusto otio	
	OCT - DEC 2018         QUARTERLY         OCT - DEC 2018         QUARTERLY         Header         More special suindex NW mergers More special suindex NW mergers Jun 11, 2019         More special suindex NW mergers Jun 11, 2019         More special suindex NW mergers in any protoci quarter moreoff and a more in any protoci quarter moreoff and a more in una special suindex NW mergers	
	HEALTHCARE QUARTERLY HEALTHCARE QUARTERLY Al vero eos el accusarnus el iusto odio dgrissarros ducinus qui blanditis presentirum.	
	M202≥         May 14, 2019           VIEW REPORT         Header	
	A tree ose et acoasmus et las do do dipismos durantes et acoasmus et las do dipismos durantes prasentum, qui bandis prasentum, qui ba	
	mai (1,2019 19 19 19 19 19 19 19 19 19 19 19 19 1	
	FOLLOW US	
	שׂו f ו in ו ⊠ ו א	
	Disclaimer Copyright Privacy Accessibility	
	SITEMAP ✔	

#### Group measure results

bureau of health information	HOME INTERACTIVE DATA			Login
	H1. Bu	iild your data report	t lorem ispum	
ANNOTATIONS				
Split content/data between results	→ Choose	by topic Cl	hoose by hospital	
by "TOPIC" or by " HOSPITAL"		amet, consectetur adipisicing elit, sed o a aliqua. Ut enim ad minim veniam, quis		
	laboris nisinuli.			
	Emergency d	epartment	~	
Basic view • collapses, when user applys	<ul> <li>View basic highlights</li> </ul>	~	Ƴ   f   in   ⊠	
data centric filtering. If user opens this collapsed state, the data view will enter		•	NSW results	
collapsed mode.	<b>Latest quarterly results</b> For a more data centric experience plea	se start by adding	Oct-Dec 2018   Oct-Dec 2019	
	more measures	Add more measures +	EMERGENCY DEPARTMENT	
Group measures chosen	Emergency ED × Time to treatment	x Time spent in ED x	ED Presentations	
	Transfer of care × Emergency by separa		756,259 + 5.9% Measure 71.9%4.3%	
	Add more to your data		<ul> <li>71.9%</li></ul>	
	Sub measures	+	• Measure 70.6%	
	Location Time period	+	• Measure 88.8%	
	Data set lorem ipsum		OWNLOAD INFOGRAPHICS	
Results displayed	Measures:	~		
NSW results as default.	Emergency ED 85% 60%		<b>+5.9</b> <sup>%</sup>	
	Time to treatment 55%		ED PRESENTATION At vero eos et accusamus et iusto odio dignissimos ducimus qui blanditiis	
	Time spent in ED 87% 77%		praesentium.	
	Transfer of care 33% 53%		- <b>4.3</b> <sup>%</sup>	
	Emergency by separation		STARTING TREATMENT ON TIME At vero eos et accusamus et iusto odio	
	Oct-Dec 2018 Oct-Dec 2019	download 🚺	dignissimos ducimus qui blanditiis	
	Data source 🗸			
	Notes header Measure 01 et iusto odio dignissimos ducimus qui bland		DOWNLOAD DATA SAVE DATA SET	
	corrupti quos dolores.Measure 02 praesentium voluptati vero eos et accusamus et iusto odio dignissimos ducimus deleniti atque corrupti quos dolores. Measure 03 accusa	s qui blanditiis praesentium voluptatum mus et iusto odio dignissimos ducimus qui	<ul> <li>Logged in state/each set or individual results can be downloaded</li> </ul>	
	blanditiis praesentium voluptatum deleniti atque corrup iusto odio dignissimos ducimus qui. Measure 04 voluptar vero eos et accusamus et iusto odio dignissimos ducimus	tum deleniti atque corrupti quos dolores.At s qui blanditiis praesentium voluptatum		
	deleniti atque corrupti quos dolores.Measure 05 volupta vero eos et accusamus et iusto odio dignissimos ducimus dignissimos ducimus qui blanditiis praesentium voluptati	i qui blanditiis.Measure 01 et iusto odio um deleniti atque corrupti quos		
	dolores.Measure 02 praesentium voluptatum deleniti at accusamus et iusto odio dignissimos ducimus qui blandit corrupti quos dolores. Measure 03 accusamus et iusto o praesentium voluptatum deleniti atque corrupti quos do	iis praesentium voluptatum deleniti atque dio dignissimos ducimus qui blanditiis		
	dignissimos ducimus qui. Measure 04 voluptatum deleni accusamus et iusto odio dignissimos ducimus qui blandit corrupti quos dolores.Measure 05 voluptatum deleniti at	ti atque corrupti quos dolores.At vero eos et iis praesentium voluptatum deleniti atque		
	accusamus et iusto odio dignissimos ducimus			
	RELATED REPORTS	FEE	EDS	
	Image	Hea		
	image	dign	ero eos et accusamus et justo odio tissimos duoimus qui blanditis seenfuru. B2:2 Jun 11, 2019 departer atorided NSW energency department during January to March 2019 than	
		DEC 2018 QUARTERLY Hea THCARE QUARTERLY Al of the		
		prae Man	esentium. B≥≥ May 14, 2019	
	VIEW REPORT	At vi dign prae	ero eos et accusamus et iusto odio tissimos ducimus qui blanditis esennium. Con con terrore te	
	> QUARTERLY REPORTS > QU	JARTERLY REPORTS Man	16≥ Mich 11, 2019 Ματηστία απηστία	
	♥   f   in   ⊠   ৯			
		SITEMAP 🗸		

#### Sub measures

#### **in** BHI - HCO - Phase 03



#### Choose location

health information	HOME INTERACTIVE DATA Login
	H1. Build your data report lorem ispum
ANNOTATIONS	Choose by topic Choose by hospital
Split content/data between results by "TOPIC" or by " HOSPITAL"	Lorem ipsum dolor sit amet, consectetur adpisicing elit, sed do eiusmod tempor incididunt ut labore et dolore magaa aliqua. Ut enim ad minim veniam, quis nostrud exercitation ullamco
	laboris nisiroil.
	Emergency department
Emergency ED activity -	
Time to treatment - By triage - Percentage of patients	View basic highlights ~
treated on time Time spent in ED - Percentage of patients who	Latest quarterly results  Auburn results
Percentage of patients who left within 4 hours.     Time from presentation to leaving.	For a more data centric experience please start by adding Oct-Dec 2018   Oct-Dec 2019
Transfer of care - Transfer of care within 30 minutes - Transfer of care within time	Add more measures + EMERGENCY DEPARTMENT
Transfer of care within time     ED patient experience (drop     down- survey)	Emergency ED x Time to treatment x Time spent in ED x 756,259 + 5.9%
Overall experience     Communication and information     Respect and dignity	Tonder of care × Emergency by separation × ● Measure → Sub measures ● Measure
Engagement are participation     Outcomes	By triage - TT X Patients treated on time X Patients left within dates X     Messure
- Safety and Hygiene Grouped measures Sub measures	Arrivals by ambulance: X Emergency by separation: X 0.6% -3.8% Measure 88.8% -3.3%
oub measures	Add more to your data 00.0%
noose location stage •	Choose by Hospital Local Health District Peer     ED SEPARATION
ow the user will see sults specific to hospitals   HD   Peer.	Aubum Atvero eos et accusamus et iusto odio digrissimos ducimus qui blanditis
	Compare to presentium.
User chooses Hospital/LHD/ ier.	<b>55</b> <sup>%</sup>
User searches for location. Once a location is chosen.	Time period + Time To TREATMENT Data set forem ipsum Save and viow result Time TO TREATMENT
A prepopulated list will appear a drop down that matches with e location searched for.	At vero os et accumus et lusto odio Measures: presentium.
sility to expand data scriptor hover	Emergency ED IN
iis data is results from evious action of choosing Ib measures.	Time to treatment #* 53 %
bility to expand data escriptor hover	Trea speet in ED Treas speet i
	dignissimos ducimus qui blanditis praesentium. Silv
	Energence by separation 37%
	Sib Mesures: Emergency and be downloaded and a statutional statution of the statution of th
	All presentations
	Results Coulum Changes to AREA      Results Coulum Changes to AREA
	Antializ by ambdance Cot-Dec 2018 Oct-Dec 2019 download
	Data source 🗸
	Mosove OT et issto ada digitationa ducima qui Mandilis presentani volpitatum delentă stope camptă quas didores.Masure OZ presentani volpitatum delentă stope ana datore. At vere ose et accamane a tato de didigitatina ducima qui Mandilia presentani volpitatum
	deleti staya compti quo dolares. Masure 12 Jocussen et inite dei digristimo ducinio qui blanditi pranenti un volpitami delimi tangi compti quo dolarito A ture con et a consume et late da dignisimia ducima qui Manuze O4 volgitatmi adheni atapa campti quo dudore At ver e cost e caccuma et lato da dignistimo ducima qui Manuze D4 pranettumi volgitatmi.
	deleniti atque compti quos dobres Massue 05 volgatatum deleniti atque compti quos dobres At vero os et accessmo et alucas do do digrissiones ductura qui blanditta Massue 07 et luto dodo digrinalima doctaria qui blandita gravantimi volgatatum deleniti atque compti quos
	dolous.Meauare 32 parameting which are corrupt igos dolous. At we eas et accusame et lauro do dolynismic doctoria qui buhoffst presentanti wolptatuti delationi stape comparti quos dolors. Meaure 32 accusame et lauto adol disploiniona ducima qui buhoffst parametitare volgettare delati alti que comparti guo dolous. At we ose et accusames et lauto ado
	parameterie volgetalem delevité appear compté pour delorse. Al verse sus et accession et la contra de diparisaines delavries de devantes de la contra dela contra dela contra dela contra dela contra de accessione et la contra de departementa devante da page compté que contra delavrie. Nove no et accessione et la contra de departementa devante da page compté que contra delavrie. Nove no et accessione et la contra de departementa devante da page compté que contra delavrie. Nove no et accessione et la contra de departementa devante da page compté que contra dela contr
	RELATED REPORTS FEEDS
	Image Image Red Televise V
	A reversion of accounting in the data data data data data data data dat
	HEALTHCARE QUARTERLY HEALTHCARE QUARTERLY AT Where exist in a construit of using a bindles and a strategies
	Vice REPORT Vice REPORT Reader of Resource of Units of the Section of Section
	FOLLOW US
	Follow us ✔   <b>f</b>   in   ⊠   ଲ
	sitemap ↓

#### Expanded sub measures

	I <sup></sup>
health information	HOME INTERACTIVE DATA Login
	H1. Build your data report lorem ispum
ANNOTATIONS	Choose by topic     Choose by hospital
plit content/data between results y "TOPIC" or by " HOSPITAL"	Choose by topic     Choose by hospital  Lorem psum doir sit and, consecturir adjusting alt, and do example incideur ut
	Loomin pulan toolar an minis, uonavatan abaptanang aki, aa too ananoo amiyo maadaan aa Iabore et door magaa aligua. Ut enin ad minim veniam, quis nostrud exercitation ullamoo Iaboris risinuli.
	Emergency department
Emergency ED activity - Time to treatment - By triage - Percentage of patients treated on time	View basic highlights
Time spert in ED - Percentage of patients who left within 4 hours.	Latest quarterly results  For a more data centric experience please start by adding For a more data centric experience please start by adding Car Duration of the Duration of
Time from presentation to leaving.	more measures Oct-Dec 20181 Oct-Dec 2019
Transfer of care - Transfer of care within 30 minutes - Transfer of care within time	Add more measures  EMERGENCY DEPARTMENT  Measures  EDPersentions
ED patient experience (drop down- survey) • Overall experience	Emergency ED X Time to treatment X Time spent in ED X 756,259 + 5.9% Transfer of Care X Emergency by separation X • Mossure
Dotters expenses (arop down-survey) Overall (experience Communication and information - Respect and dignity	> Sub measures         71.9%         -4.3%           • Massure         20.54m         +12m
Engagement are participation     Outcomes     Safety and Hygiene	By triage - TT X Patients transed on time x Patients left within days x     Antwis by ambufaroa X Emergines by separation X     70.6% -3.8%
Grouped measures Sub measures	Add more to your data Add more to your data
	Sub measures +
	Lecation + <b>52</b> %
User chooses Hospital/ HD/ Peer. User searches for	Choose by Hospital Local Health District Peer ED SEPARATION
cation. Once a location is tosen.	Auburn At vero eos et accusarus et iusto odio dignissimos ducimus qui blanditis
A prepopulated list will opear in a drop down that	Compare to prassentium.
atches with the location  arched for.	<b>55</b> <sup>%</sup>
	Time period + Time To TREATMENT Data set forem ipsum Peoults Sevel TIME TO TREATMENT
	Data ser lovem (psum)         At vero eos et accusamus et lusto odio dignisimos durinus qui blanditiis presentum.
bility to expand data escriptor hover	Emergancy ED 10%
his data is results from revious action of choosing ub measures.	Time to treatment 53 %
bility to expand data	Transport in ED Transfer TO CARE
escriptor hover •	At vero eos et accusamus et lusto odio dignissimos ducimus qui blanditiis
	12/miler of Care
	Emergency by separation 39% DOWNLOAD DATA SAVE DATA SET
	Cet-Dec 2019 download () Sub Measures: Emergency
	All constitutions  RESULTS COLUMN CHANGES TO AREA  Emrogency preventations
	By triage ∽
	Auburn RNS Jin-Mar 2019 Compand with same quarter lust year T1 Rewachation +15 +5.5% -
	12 Emergency +480 +8.9%
	13 Ugent +2,137 +11.6%
	11.5 Seni ugent +1,259 +0,1%
	Arrivals by unbulance Data source 🗸
	Notes haader Manuar Of it histo sola diprimiera ducima qui Mandilli presentitere vulgataten delenti atqua compel qua do divera. Nanuare 32 presentettere vulgataten delenti atqua competi qua dolena. Al
	comprise que delans. Nateura S2 presentation - eleptication Maleiral que compris que compris que configure a Ma ever en est a casanam dans des de plaquimies des plaquiestes presentantes influenzamentes de la comprise de la comprese de la comprise de la comprise de la comprise
	vero eos el accusarnos et iusto odio digeissimos ducimas qui blanditis praesernium voluptatum
	way ne ne a montante de la distriction de la dis
	compti quo dolores. Messure O3 accuarnas et lanto odo digateirono duolmas qui blanditia presentium volupitam delenti stape compti quo dolores. At vero oso et accuasma et lanto odio digateirano ductama qui. Messure O4 veliptatim delenti stage compti quo dolores At vero es et
	excentrem at tuito del digrinistrem duritma qui Sandifi persenentitari volgataria didetti dique consegito que del desenbanes d'o Svatanta divini deque competi que delores AI vero eso at eccentrem at tuito edio digrinistrem duritma.
	RELATED REPORTS FEEDS
	limago limago Andre Teetta renor €
	Al metro ven et aussanto in del Guido digitationa ductina qui bilindita pratocellari Moz apogia attore Mole energine aussanto ductina qui bilindita
	OOT-REG 2018         QUARTERY         OOT-REG 2018         QUARTERY         AD (1,2)         The second secon
	VEW REPORT VEW REPORT Herder
	A vice ded at clusteristic la gibbonica dignamenta Alcama gui Bandia pateerafun > QUARTERLY REPORTS Moz Mart 11 atre
	Followus ✔   <b>f</b>   in   ⊠   ଲ
	STEMAP ¥

#### Choose time period

health information	HOME INTERACTIVE DATA	Login
	H1. Build your data report lorem ispum	
	Choose by topic Choose by hospital	
content/data between results OPIC* or by "HOSPITAL"	Lorem losum dolor sit amet, consectatur adipisicing elit, sed do elusmod tempor incididunt ut	
	labore et dolotre magna afiqua. Ut enim ad minim veniam, quis nostrud exercitation ullamco laboris nisimuli.	
	Emergency department	
imergency ED activity - ime to treatment By triage Percentage of patients reated on time	View basic highlights ~	
ime react in ED	Latest quarterly results ^ Auburn results	
Percentage of patients who ift within 4 hours. Time from presentation to awing.	For a more data centric experience please start by adding more measures Oct-Dec 2018   Oct-Dec 2019	
ransfer of care Transfer of care within 30 ninutes	Add more measures + EMERGENCY DEPARTMENT	
Transfer of care within time	measures     ED Presentations     Emergency ED X Time to treatment X Time spent in ED X     756.259     + 5.9%	
own- survey) Overall experience Communication and Iformation Respect and dignity Engagement are	Transfer of care x Emergency by separation x • Messure 71.9%	
Respect and dignity Engagement are articipation	Sub measures     Motours     2h 54m +12m     By trigge - TT    X Patients treated on time    X Patients left within 64ms    X     Measure	
articipation Outcomes Safety and Hygiene	By triage - TT X Patients treated on time X Patients left within 4frs X Arrivals by ambulance X Emergency by separation X Emergency by separation X Mossure	
rouped measures ub measures	Add more to your data 88.8%	
	Sub measures +  O DOWNLOAD INFOGRAPHICS Location +	
	Time period + 53 %	
hooses eriod	Choose by Current Trend	
aves • freshes results	Data set lorem ipsum  At vero oso et accusamus et iusto odio  dignissimos ducinus qui blanditiis presentium.	
	55 <sup>/0</sup>	
	Time to treatment 35% TIME TO TREATMENT 35% At vero ea set accusamus et lusto odio	
	Time spent in ED dignissimos ducimus qui blanditiis praesentium.	
	Transfer of care	
	Emergency by separation	
	Ctt-Dec 2018 Oct-Dec 2019 download 🕃 TRANSFER TO CARE	
	Sub Masures: Emergency dignisimos ducimus qui blanditis praesentium.	
	Emissions prosentations DOWINLOAD DATA SAVE DATA SET DV triage ~	
	Auburn RNS Jan - Mar 2019 Compared with same quarter last year	
	T1 Resuscitation +5.8% -	
	+8.9%	
	T3 Urgent 411.6%	
	T5 Non urgent - 693	
	By separation Arrivals by ambulance	
	Data source 🗸	
	Measure 01 et iusto odio dignissimos ducimus qui bilanditis praesentium voluptatum deleniti atque errenni nuro delenes Measure 02 manaentium voluptatum deleniti atque comuni nuro delenas. At	
	verse ne es acoustenes el tuios colo diplacatoria decima que la distancia puesantentes velapatemes decimientas que compara en acouste en acouste en acouste en acouste de la distancia de acouste que la decidar guerranteme en acoustenes en acouste en acouste de la distancia de acouste que la decidar guerrantemente en acouste en acouste en acouste de la distancia de acouste que en acouste en acouste en acouste en acouste en acouste en acouste de la distancia de acouste en en acouste en acouste en acouste en acouste en acouste en acouste	
	were oor at accessmen et hat oo die dignisisme ductimus gaa klaudelik proseestem wakspatsen dekemist angen companyi gaas die die dignisme ductimus gaa klaudelik proseestem wakspatsen were oor at accessmen et hat oo die dignismens ductimus qaa klaudelik klauseur OF at hats ook dignisisme ductimus gaa klaudelik presentem welgektaan definisti gaar companyi gaas oon dignisisme ductimus gaa klaudelik presentem welgektaan definisti gaar companyi gaas	
	dolores. Measure 02 presessentium voluptutum delentii stapa composi quos dolores. A veno eso et accusamus et iusto odio diginisimos ducimus qui blanditis praesentium voluptutum delentii atque corrupti quos dolores. Measure 03 accusarsus et iusto odio diginisimos ducimus qui blanditis	
	presentation voltpation defending the energied gue reference of the energy of the ener	
	compti ques delores.Measure E2 solupitation deleriti atque compti quos dolores.At vero sos et accusamus et inizio dollo dignistimos dudimus	
	RELATED REPORTS FEEDS	
	Big red Test fail	2
	Image Image Header Average statutes and the set of the	÷
	OCT - DEC 2018 QUARTERLY OCT - DEC 2018 QUARTERLY Header Headback Guartery root.	Tan non
	prosentation and the second se	
	VerWisterbolsh VerWisterbolsh Header At werp oss et accusamus et iusto odio	
	> QUARTERLY REPORTS > QUARTERLY REPORTS BEEN	-
	৺াfাinা⊠া৯	