Share a Matterport Space to Facebook

Preview Post

Preview your post beforehand to make sure it looks good.

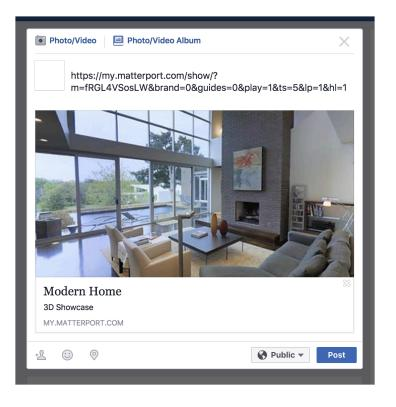
- 1. Login to Facebook.
- 2. Open the Facebook Sharing Debugger.
- 3. Copy and paste the sharing link for the Space and click **Debug**.

facebook for developers Products Docs Tools & Support News Success Stories	C Search Register
Sharing Debugger	
Sharing Debugger Batch Invalidator Access Token	
https://my.matterport.com/show/?m=wpUhyZx1wMc	Debug

Create a Post

Open Facebook. Copy and paste the link to the Matterport® Space. Click Post.


Optional: After the thumbnail image appears, you can delete the URL from the text of the post.



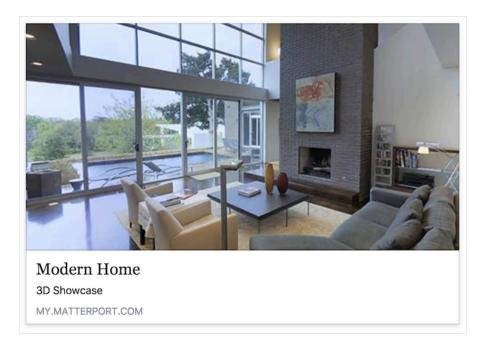
Click the Link

When people click on the post, a new tab opens with the Matterport Space in full screen.

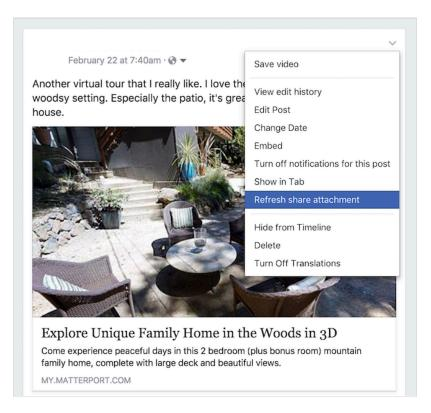
Currently, it is not possible to navigate through a Matterport Space directly from Facebook.



Change Title, Description, & Thumbnail



Then open Facebook and find the post. Open the triangle menu and then Refresh share attachment.



It may take 24 to 48 hours for Facebook to scrape the URL again and replace the thumbnail.