




SEAMLESS JOINTS BETWEEN WALL AND FLOOR TRANSITIONS

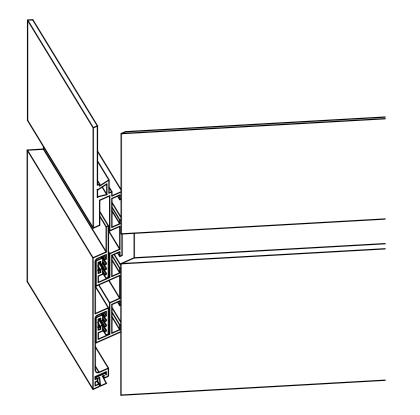
The advanatge of the SLIMLINE baseboard system is the advanced matching properties of powder-coating aluminium to your wall texture. Using the highest-grade powder with premium fine texture creates the most matte finish to match your wall surface while hidding the strength of the aluminium. The result is a wall to floor transition that will keep its shape and finish for decades to come.

All cover profiles come with a standard RAL White 9016 Premium Fine Structure finish. Additional colours of anodized, RAL or NCS is also available upon request.






CLEAN LINES FOR MODERN SPACES



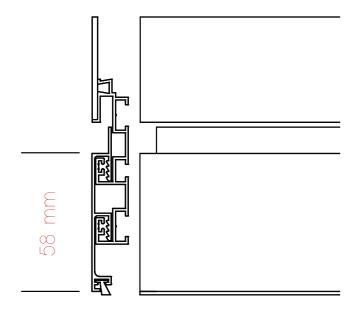
The SLIMLINE alloy baseboards hide into your wall with a minimum height of 58 mm. Any gaps caused by uneven floor installation are sealed with pile brush hidden behide the cover profile.



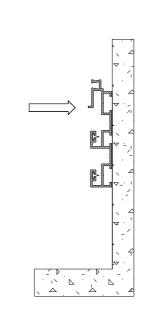
All internal and external corner joints are angle cut to 45°.for a clean line from floor to celing.







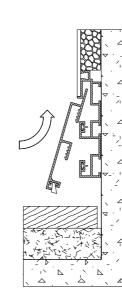




A1

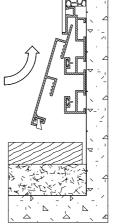
B1

Phase A of installation starts at the beginning of your home build after installion of windows and doors, and before completing sub-floor. A1: Base profile SM-BB-10 is secured to your wall and leveled with a laser to ensure all remaining floor and wall finishes are perfectly level. A2: Both wall gypsum board, or equivalent, and sub-floor are installed. A3: Final floor material is installed with expansion gaps of up-to 12 mm.

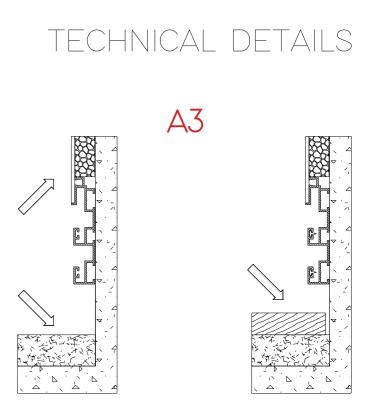


B2

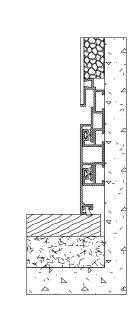
A2

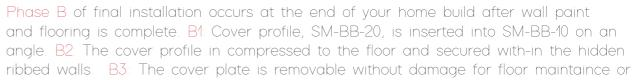


repainting.



B3







Vilanova d.o.o. Ulica borcev za severno mejo 52 1000 Ljubljana Slovenia

www.vilanovagroup.com info@vilanovagroup.com

