


Types of New Development



Non-Residential: 707,253 Total Square Feet Industrial Public/

Commercial Retail 139,549 17,800



Quasi-Public

(Warehouse)* I: 418,120 (W: 224,720)







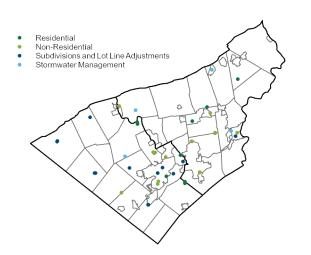


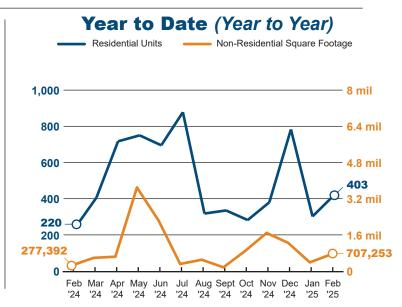
Agriculture



Recreational

Location of Development





^{*} Warehouse number is a subset of industrial total square footage.