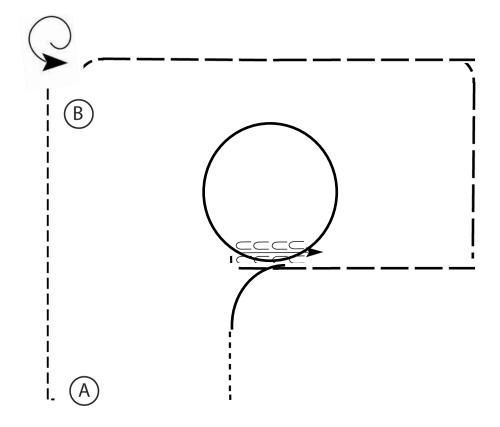


Horsemanship All Level 1

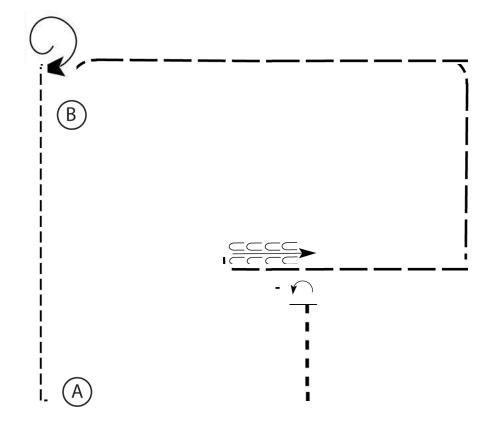


- 1. Begin at cone A, jog past cone B.
- 2.. Stop and do a 270 left turn.
- 3. Extend 2 square corners as shown.
- 4. Stop and back 6 steps.
- 5. Lope a right lead circle.
- 6. After closing the circle, turn left in a counter lope before walking.
- 7. Walk to line or exit.



www.dnqhs.org

Horsemanship All Walk Trot

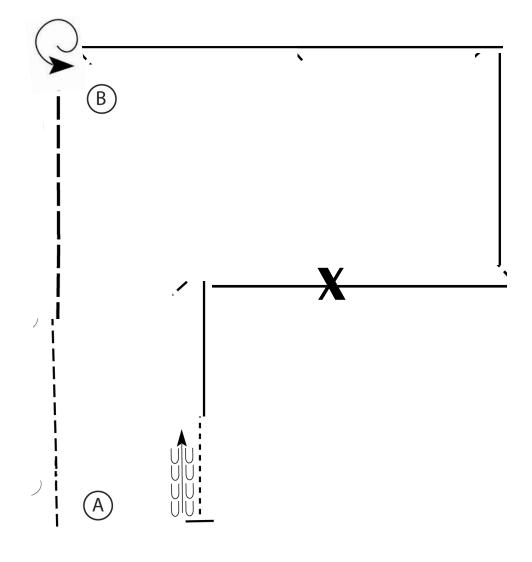


- 1. Begin at Cone A. Jog past cone B.
- 2. Stop and do a 1 1/4 turn to the right.
- 3. Extend trot 2 square corners and stop as shown.
- 4. Back 6 steps.
- 5.90 degree left turn.
- 6. Walk then pattern is complete.



www.dnqhs.org

Horsemanship Amateur, Select Amateur, Youth



- 1. Begin at cone A. Jog halfway to B.
- 2. Extend trot halfway to cone B and past cone B.
- 3. Stop and turn left 270.
- 4. Right lead lope 2 square corners.
- 5. At X change leads
- 6. Square corner left.
- 7. Prior to cone A walk, stop and back 6 steps.