#### **Surrey Property Exchange**

# LOCAL MARKET UPDATE

WITH

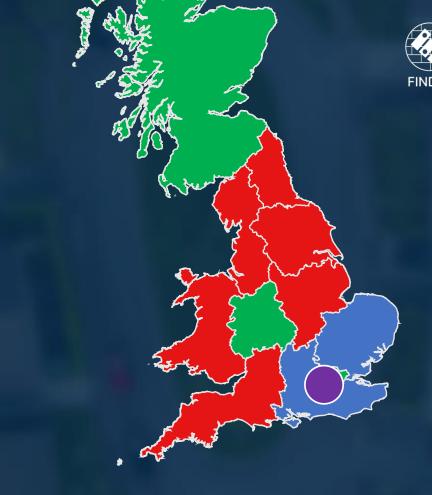


#### MARKET DATA - Surrey Property Exchange

## Yield UK Overview

London	4.2%	+0.2%
Scotland	5.7%	+0.2%
North West	4.8%	-0.4%
Wales	4.3%	-2.3%
West Midlands	4.0%	+0.2%
South West	4.2%	-0.6%
North East	<b>5.2</b> %	-3.0%
East Midlands	4.1%	-1.5%
South East	4.0%	0.0%
Yorks. & Humber	4.5%	-1.2%
East of England	3.9%	0.0%
Meeting Surrounding	3.9%	+0.5%

Meeting Surrounding - For Sale Data			
Av. Asking Price	£593,865		+0.4%
Av. Days to Sell	70		+0.1%
Av. Days to Complete (STC)	57	$\blacksquare$	-7.8%



Meeting Surrounding - To Rent Data			
Av. Rent PCM	£1,920		+0.8%
Av. Days to Let	81	$\blacksquare$	-0.7%
Av. Days in Void	60	$\blacksquare$	-0.2%



## For Sale

**Last 30 Days** 

New listings	1886 🔺	+5.4%
Fallen through	<b>522</b> ▲	+7.4%
Price reduced	<b>735</b> ▲	+5.8%
New listings > 90 day	<b>780</b> ▲	+12.1%
STC > 90 day	<b>1581</b> ▲	+40.8%
STC	1489 🔺	+2.6%
Sold	854 ▼	-3.7%

### **To Rent**

**Last 30 Days** 

New listings	<b>759 A</b>	+0.4%
Let	1697 🔺	+33.7%

## **Strategies Stock**

Buy to let	1831 • +2.2%
<b>HMO PD Conversion</b>	3404 4 +5.2%
HMOs in A4 area	0 • 0.0%
BRRR & Flip	<b>975 ▼</b> -0.9%
1 to 2-bed conv.	133 4 +2.3%
Short leases	<b>77 ^</b> +10.0%
Lease options	<b>392</b> ▲ +0.5%
Block of flats	<b>16 \( \Lambda \)</b> +33.3%
R2R	132 ▼ -5.7%
Com. To Resi.	<b>160 \( \Lambda \)</b> +1.9%



### For Sale

**Last 30 Days** 

Last 30 Days

New listings	208 🔺 +6.7%
Fallen through	<b>66</b> ▲+11.7%
Price reduced	98 🛦 +27.3%
New listings > 90 day	<b>72</b> ▲ +18.0%
STC > 90 day	<b>163</b> ▲ +44.2%
STC	<b>248 \( \Limes \)</b> +9.5%
Sold	<b>72 ▼</b> -20.9%

### **To Rent**

New listings 107 ▲ +13.8%

Let 184 ▼ -20.7%

## **Strategies Stock**

Buy to let	216 • +8.0%
<b>HMO PD Conversion</b>	281 4 +7.7%
HMOs in A4 area	0 • 0.0%
BRRR & Flip	<b>87 ▼ -7.4</b> %
1 to 2-bed conv.	16 • 0.0%
Short leases	9 4+12.5%
Lease options	65 🔺 +3.2%
Block of flats	0 • 0.0%
R2R	44 \( +37.5\)
Com. To Resi.	30 4 +7.1%



### For Sale

**Last 30 Days** 

Last 30 Days

New listings	194 🔺	+10.9%
Fallen through	56 ▼	-6.4%
Price reduced	<b>84 ▼</b>	-4.5%
New listings > 90 day	<b>78</b> ▲	+90.2%
STC > 90 day	288 🔺	+11.0%
STC	138 ▼	-15.5%
Sold	92 ▼	-9.8%

### **To Rent**

 New listings
 95 ▲ +14.5%

 Let
 300 ▲ +12.2%

## **Strategies Stock**

Buy to let	207 • 0.0%
<b>HMO PD Conversion</b>	321 4 +7.0%
HMOs in A4 area	0 • 0.0%
BRRR & Flip	<b>120 \( \Limes\)</b> +9.1%
1 to 2-bed conv.	13 • +8.3%
Short leases	4 • 0.0%
Lease options	44 +10.0
Block of flats	2 • 0.0%
R2R	8 4+60.0%
Com. To Resi.	9 *+28.6%



### For Sale

**Last 30 Days** 

Last 30 Days

New listings	<b>259</b> ▲ +22.2%
Fallen through	<b>56 ▼</b> -25.5%
Price reduced	<b>82 ▼</b> -16.3%
New listings > 90 day	<b>102 +</b> +25.9%
STC > 90 day	<b>210 \( \Limes\)</b> +25.7%
STC	205 • +5.1%
Sold	<b>129 ▼</b> - <sub>11.0%</sub>

### **To Rent**

New listings 84 ▲ +44.8%

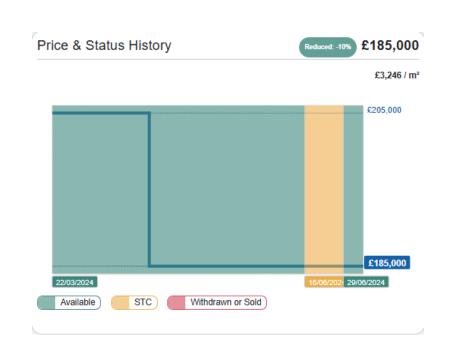
Let 222 ▲ +50.0%

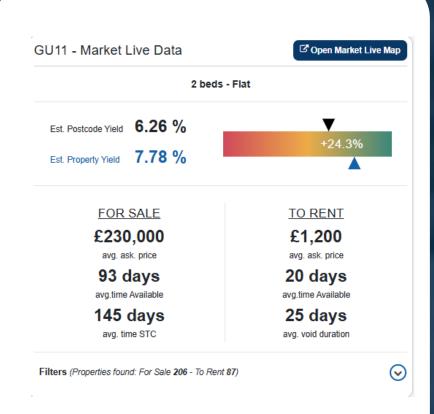
## **Strategies Stock**

Buy to let	241 +2.6%
<b>HMO PD Conversion</b>	400 • +6.1%
HMOs in A4 area	0 • 0.0%
BRRR & Flip	<b>157 ▼ -1.9</b> %
1 to 2-bed conv.	<b>14 ▼</b> -6.7%
Short leases	29 ^+16.0%
Lease options	40 • +14.3
Block of flats	0 • 0.0%
R2R	6 ▼ -53.8%
Com. To Resi.	<b>18</b> ▼ -10.0%

## Deal of the month







#### **Access An Unlimited Deal Flow of Motivated Sellers**

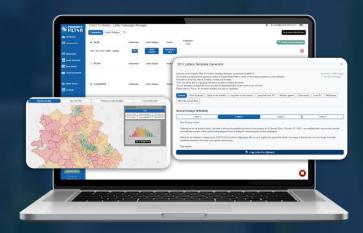




**Find Motivated Sellers, Fast** 



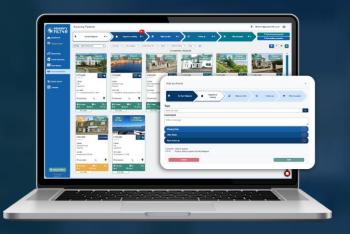
**Find The Best Area For Your Strategy** 



High Performing Dtv Letter Campaigns (coming soon)



**Assess Deals In Seconds** 



**Fill Your Pipeline With Deals** 



**Award Winning Support & Resources** 







First OFF OFF



**SCAN ME NOW** 

https://register.property-filter.co.uk/richards