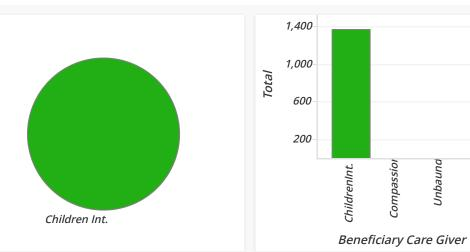
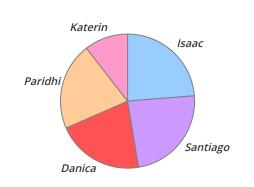
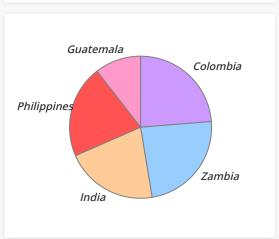
2019 (NET) - Summary by Care Giver					
Care Giver	Sponsorship	Birthday	Christmas	Total	Percent
Children Int.	\$1,368.00	\$0.00	\$0.00	\$1,368	100.00%
Compassion	\$0.00	\$0.00	\$0.00	\$0	0.00%
Unbaund	\$0.00	\$0.00	\$0.00	\$0	0.00%
Total	\$1,368.00	\$0.00	\$0.00	\$1,368	100.00%

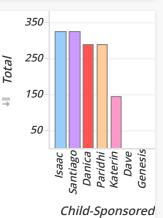


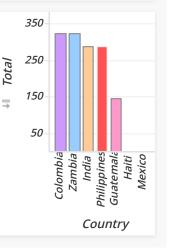
## 2019 (NET) - Detail by Care Giver with Child-Country Comparison

Care Giver	Country	Child	Spons.	B-Day	X-Mas	Total	Percent
Children	Colombia	Santiago	\$324	\$0	\$0	\$324	24%
Int.	Zambia	lsaac	\$324	\$0	\$0	\$324	24%
	India	Paridhi	\$288	\$0	\$0	\$288	21%
	Philippines	Danica	\$288	\$0	\$0	\$288	21%
	Guatemala	Katerin	\$144	\$0	\$0	\$144	11%
	Total		\$1,368	\$0	\$0	\$1,36	100%
Compassion	Haiti	Dave	\$0	\$0	\$0	\$0	0%
	Total		\$0	\$0	\$0	\$0	0%
Unbaund	Mexico	Genesis	\$0	\$0	\$0	\$0	0%
	Total		\$0	\$0	\$0	\$0	0%
Total			\$1,368	\$0	\$0	\$1,36	100%





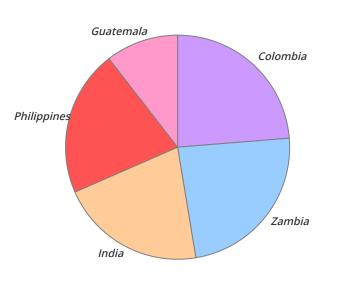


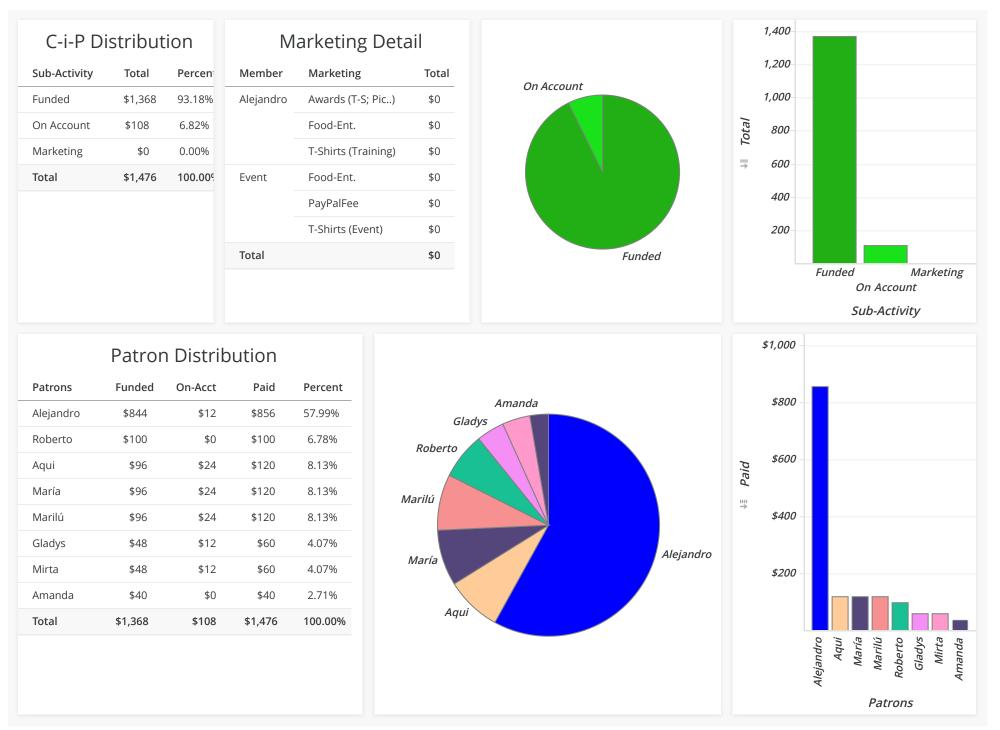




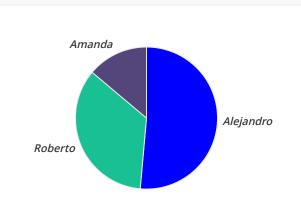
## 2019 (NET) - World Map - Country Distribution

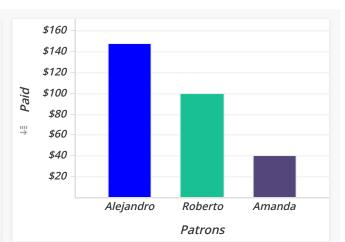
Care Giver	Country	Child	Spons.	B-Day	X-Mas	Total	Percent
Children Int.	Colombia	Santiago	\$324	\$0	\$0	\$324	24%
IIIC.	Guatemala	Katerin	\$144	\$0	\$0	\$144	11%
	India	Paridhi	\$288	\$0	\$0	\$288	21%
	Philippines	Danica	\$288	\$0	\$0	\$288	21%
	Zambia	lsaac	\$324	\$0	\$0	\$324	24%
	Total		\$1,368	\$0	\$0	\$1,368	100%
Compassion	Haiti	Dave	\$0	\$0	\$0	\$0	0%
	Total		\$0	\$0	\$0	\$0	0%
Unbaund	Mexico	Genesis	\$0	\$0	\$0	\$0	0%
	Total		\$0	\$0	\$0	\$0	0%
Total			\$1,368	\$0	\$0	\$1,368	100%

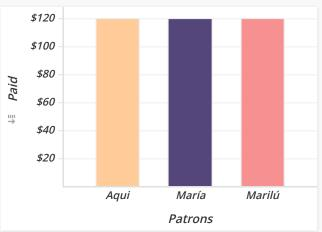


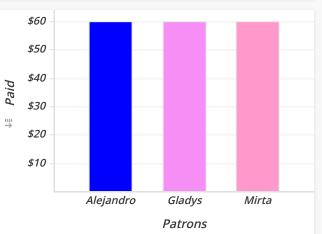


Team Danica (NET)				
Patrons	Paid	Percent		
Alejandro	\$148	51.39%		
Roberto	\$100	34.72%		
Amanda	\$40	13.89%		
Total	\$288	100.00%		



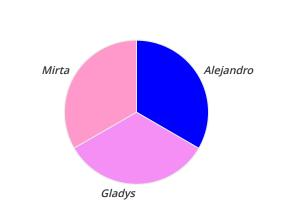






	Team Paridhi (NET)			
Patrons	Paid	Percent		
Aqui	\$120	33.33%		
María	\$120	33.33%		
Marilú	\$120	33.33%		
Total	\$360	100.00%		





Team	Katerin	(NET)
rearri	Racerni	

Patrons	Paid	Percent
Alejandro	\$60	33.33%
Gladys	\$60	33.33%
Mirta	\$60	33.33%
Total	\$180	100.00%

