

HEADLIGHT ASSEMBLY WIRING CONNECTIONS




REMOVE HEADLIGHT, TURN UPSIDE DOWN, REMOVE WIRE COVER TO EXPOSE WIRING

GENTLY PULL OUT WIRING



THERE ARE 3 CONNECTORS IN THE HEADLIGHT ASSEMBLY




FROM HEADLIGHT ASSEMBLY:

1) (RED, GREEN, BLACK) CONNECTS TO WIRING HARNESS CONNECTOR (RED, BROWN, BLACK)

2) (PURPLE, WHITE) CONNECTS TO HARNESS (WHITE, GRAY) USED FOR OPTIONAL LED LIGHTS SWITCH

3) (BLUE, BLUE) CONNECTS TO HORN (RED, BLACK)

HARNESS CONNECTORS




FROM TOP TO BOTTOM:

- 1) (BLACK, WHITE) CONNECTS TO THE THROTTLE FORWARD/REVERSE BUTTON (WHITE, WHITE)
- 2) (BLACK, YELLOW) CONNECTS TO BRAKE LEVER SAFETY SWITCH (RED, BLACK)
- 3) (WHITE, GRAY) CONNECTS TO HEADLIGHT (WHITE, PURPLE) OPTIONAL LED SWITCH
- 4) (RED, BROWN, BLACK) CONNECTS TO HEADLIGHT (RED, GREEN, BLACK)

5) (BLACK, WHITE W RED STRIPE, BROWN) CONNECTS TO (BLACK, WHITE W RED STRIPE, BROWN) OF BLACK JUNCTION BOX HARNESS HOUSING USB INVERTER/OPT. LED INV.


6) (BLACK, BLUE, GREEN) CONNECTS TO THROTTLE (BLACK, RED, GREEN)

THROTTLE




THROTTLE TO WIRING HARNESS

THROTTLE REVERSE SWITCH



REVERSE SWITCH TO HARNESS

BRAKE SAFETY SWITCH



BRAKE CONNECTOR TO HARNESS


USB CONNECTOR



OPTIONAL LED LIGHTS



HARNESS TO JUNCTION BOX



BLACK PLASTIC JUNCTION BOX MOUNTED ON VERTICAL HANDLEBAR SHAFT HOUSES INVERTERS FOR USB AND OPTIONAL LED LIGHTS

JUNCTION BOX SEPARATED FROM SCOOTER WITH WIRING EXPOSED

