







- Original 400PL Water Breaker® Nozzle
- 30" Length
- Comfortable Foam Rubber Grip
- Carded, Uncarded, Displays display on pg. 35















HAND HELD WATERING TOOLS













- · Designed for Increased Stability
- · Large Pattern Controls for Ease of Use
- Variable Settings Cover up to 3,000 sq. ft.
- Cases and Displays- pg. 45



# **ColorStorm™ Spinning Sprinkler**

- Durable Metal Base & Spinner Head
- Beautiful Spray Pattern
- Covers up to 38' Diameter
- Compatible with Low Water Pressure
- Cases and Displays- pg. 45



# Durable Metal • All Brass Sprinkler Head

- · Cases and Displays
- · Circular Metal Base, option of Wheeled Base or 6" Stake with Step
- Cases and Displays- pg. 45



# **ColorStorm™ Whirling Sprinkler** Heavy Duty Metal Base • 3 Arm Sprinkler on 6" wheeled Base • Cases and Displays- pg. 45

**COLORSTORM™ SPRINKLERS** 



# **ColorStorm**<sup>™</sup> **Premium Soaker Hose**

- Conveniently Water Gardens and Beds
- Evenly Water from Beginning to End of Hose
- Thicker Wall Reduces "Geyser Effect"
- Brass Fittings
- Available in 25' or 50' lengths
- Made in U.S.A. from Recycled Material





# **ColorStorm™ Soaker Ring**

- Conveniently Water Trees, Shrubs, Plants
- Evenly Waters throughout Hose Length
- Available: 5' or 10' Rings
- Brass Fittings
- Made in U.S.A. from Recycled Material

# **ColorStorm<sup>™</sup> Water Timer**

- Mechanical Water Timer
- Turns Water Off Automatically
- Easy to Use
- Up to 120 Minutes Run Time
- Carded and Displays see display section on pg. 45



# **ColorStorm**<sup>™</sup> Premium Rubber Hose

- EPDM Rubber- Durable Like Car Tires
- Crush Proof Nickel Plated Couplings
- Resists Kinking, Coils Easily
- Available in 5/8" diameter 25' or 50' lengths

Now Available in 25', 1/2" diameter
 Lightweight, Easy to Handle for Patio, Deck, & Other Small Spaces

Made in U.S.A.

• 6-Packs Displays display pg. 45 & 47



# Garden Gard<sup>™</sup> Hose Guide & More

- Guides Hose Around Flowers, Shrubs, & Sharp Corners
- Pulling Hose is Easy with Spinning Post Design
- Quick Mowing with Removable Post Design
- Lifetime Guarantee







COLORPOINT™ CUTTING TOOLS







# **ColorPoint™ Compact Shear**

- Stainless Steel Blade
- Fine Point Great for Bonsai
- Great for Cuttings and Clean-up
- Carded or Displays see display section on pg. 35

• Bypass Pruner








"We're a small grower & sell at local markets... Drammatic fertilizer helps us deliver a superior product."

Mary R. Wisconsin











# ColorWear™ Garden Apron

- 3 Pockets Hold Tools, Produce or Dead Heads
- Convenient, Washable, Durable, Fashionable
  - Generous Tie Length Ensures Proper Fit
    - Spring Green, Red, Yellow or Berry
    - Packaged in Zip Pouch & Displays see display section on pg. 37










HOSE END ACCESSORIES





Original professional nozzle. Crafted of cast aluminum and brass. Gentle, full flow at 11.1 gpm\*



Crafted of cast aluminum and brass. Narrow pattern for containers/baskets or low pressure systems. Flow at 7gpm\*



Professional's lightweight alternative to the 400AL. ABS plastic & aluminum. Gentle, full flow at 11.1 gpm\*



Softest full flow available. Water plugs or seedlings. ABS plastic & stainless steel with over 1000 micro-holes. Medium pattern with flow at 8 gpm\*



Soft full flow watering- great when other nozzles have too much flow. ABS plastic & stainless steel with 750 holes create a soft shower at 8 gpm\*



Professional's lightweight alternative to 170AL. ABS plastic & aluminum. Narrow pattern for containers/baskets, or low pressure. Flow at 7 gpm\*



Water fragile plants, seedlings, or cuttings. Produces an extra fine, hollow "cone mist pattern" at 1/2 gpm\*



Mist delicate seedlings, raise humidity around wilting plants. Three mist jets create a conical pattern at 1 gpm\*



9-Pattern spray head for multiple watering functions. For use on any extension handle.

#### 12380 ADJUSTABLE NOZZLE





Solid brass adjustable nozzle. Traditional styling with twist barrel to adjust water from fan to cone to powerful stream. Great cleanup nozzle.


### 22310 JET WASH NOZZLE





Solid brass nozzle creates powerful stream. Great cleanup nozzle.

#### 22311 SWEEPER NOZZLE





Solid brass nozzle creates powerful, broom-like pattern. Great cleanup nozzle.

#### 13825 BRASS HOSE SWIVEL





Brass swivel works under pressure & allows hose-end accessories to turn independently of hose. Commercial duty for every watering need.

#### 12353 BRASS SHUT-OFF





The Brass shut-off offers unmatched durability & full flow. Designed with replaceable internal components and a 1/2" ball opening, assembled in USA of U.S. & foreign components

#### 22373 ALUMINUM SHUT-OFF





The Aluminum shut-off offers unmatched durability in lightweight, fatigue-reducing aluminum. Same internal components as the 300 Brass. assembled in USA of U.S. & foreign components

### 12365 PLASTIC SHUT-OFF



Lightweight valve made of durable ABS plastic for everyday use. Larger valve opening & higher flow than comparable valves.

### 22732 SHUT-OFF



Ultra heavy duty, lightweight valve with 5/8" ball opening for full water flow. Designed for all day use.

### 12351 TWIN SHUT-OFF





Water two places at one time. Durable, lightweight ABS body & handles with 3/4" male and female hose thread.

#### 22729 BRASS QUICK DISCONNECT





Heavy duty brass quick disconnect. No more turning! Pull collar back to quickly connect or disconnect accessories

### 22728 QUICK CHANGE SYSTEM



Eliminates the hassle of connecting disconnecting hose-end accessories. Set of 4; 1 hose, 3 tool adaptors stay in accessories for quick connections.

### **HOSE END MENDER SETS**





Nickel plated brass w/metal clamps for 5/8" ColorStorm™ hose. Available as Male, Female, or #22312 Male/Female combo set.

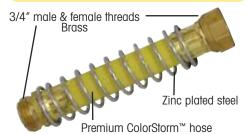
#### 22314 HOSE SPLICE SET





Nickel plated brass w/metal clamps for 5/8" ColorStorm™ hose. Leakproof & reuseable.

#### 12625 HOSE PROTECTOR





12340

Quickly connects between faucet and hose to save hose ends from stress & strain. Prevents hose-end kinking & damage to couplings.

### HANDI-REACH" or HANGING BASKET HANDLE



REPLACEMENT WASHERS





Siphon dilutes mixtures at approx. ratio of 20 parts water: 1 part concentrated solution. Filled polypropylene body for lightweight durability. 170PL Nozzle included.



Leak-free garden hose connections. EPDM rubber, for flexibility and durability. Pack of 12.

Eliminate stretching & stooping associated with hand watering. Compatible with any Dramm nozzle. Multiple lengths available.

- 90° Bend Waters Hard-To-Reach Hanging Baskets Easily
- Compatible with 170 Water Breakers for Basket Watering



**DISPLAYS** 



# **DISPLAYS**

















**DISPLAYS** 





Carded Hose-End Accessories containing:

4: 1000PL, 4: RainSelect Nozzle, 4: 750PL, 4: 400AL, 4: 400DC, 4: 400PL, 4: 170AL, 4: 170PL, 6: Seedling Nozzle, 6: Fogg-It Nozzle, 6: Jet Wash, 6: Sweeper, 6: QAV Shut-Off, 6: Heavy Plastic Shut-Off, 6: Aluminum Shut-Off, 6: Brass Shut-Off, 6: Twin Shut-Off, 6: Adjustable Nozzle, 6: Hose Protector, 6: Washers, 4: Quick-Change, 6: Male Hose Mender, 6: Female Hose Mender, 6: Hose Swivel, 4: Syphonject™



6 Classic Container Wands

12 24" Classic Wands



30" Chocolate™ wand display

24 30" Classic Wands

## **ADD DRAMM to YOUR PLAN**

## Make Dramm part of your store set

- All Dramm items available for peghook display
- Merchandising accessories available.
   Call for availability and minimum purchase requirements
- Contact your Dramm Representative for assistance in planning your in-store display



Small Spaces 2 foot Store Set



Drammatic<sub>®</sub> organic<sub>™</sub> Endcap



Plan-O-Grams & Small Space Gardening

John G. Dramm 1904–1951

Johny– florist, inventor

Founder of the Dramm Company



Perdita Dramm 1905–1996

Owned & managed the Dramm Company after the premature death of her husband.

Worked every day in the company until age 89.

She was the reason the company survived.



John Peter Dramm 1932–1978
Business graduate, self-taught engineer.
Designed & produced the machines to produce the products

Hans Dramm, & Heidi Dramm Becker from Marlene & Kurt Dramm 2013



Kurt W. Dramm 1938– Horticulturist, salesman, Chairman of the Board. President from 1978–2013



PO Box 1960 • 2000 North 18th Street
Manitowoc, WI U.S.A. 54221-1960 • 920.684.0227