DONATIONS TO CAL VET BY SCVQG

APRIL 2021





Made by Joan Anderson as a donation to our vets.

Quilting was done with rulers.

#2 CROCHET SPREAD

Donated by









#4 Samples of clothing protectors (vests) # 5 Wall Hanging









By Carol Carter













By Melissa Nilsen

The pattern is Wonky Stars







This was one of our VA kits, blocks and fabric provided and the quilter designed from there. Blocks were made as part of the BOM monthly patterns but were left over from other sets. The quilter was very inventive in putting them together!







A long time member of the bed quilt box, waiting for someone to quilt it. The top was a donation many years back, but the quilting gives it new life. It will now find a new home with one of our vets. Thank you to the quilter for a beautiful job.






Jean Carter made this version of the Missouri Star. She says it was easy in spite of the way it appears! The secondary patter complements the blocks and it's scrappy colors give real life to it.





Top donated to guild and on its way into someone's life at the VA. Quilted and bound by one of members



By Joan Anderson





#16



Kris Dolan

The postage stamp feel to the centers and the flying geese on the corners make this sawtooth block really shine.








Made from blocks in Linda Buesching's class

Assembled and quilted by one of our members



#20









Penny Lawrence

Made from her fabrics and with choices that make it sparkle. A lucky vet will get this one.





The Monday Mavens made the blocks in this project. Wild fabric against black makes the log cabin star arrangement shine.





Another kit project from our BOM blocks. The quilter who put this one together used spacing strips around the blocks for an even sizing. Lovely meandering with additional stars in the quilting adds to the finished quilt.





TOUCE

TOUCS

1

7000





A CONTRACTOR OF A CONTRACTOR O







#25

#27











From Doryce Fitzgerald with love – the fabric choices make the friendship star stand out.



From Doryce Fitzgerald again, with a different color spread. Hearts to say thank you to our vets.



Jean Carter used her scraps to make a light and happy set of stars. The alternating blocks make this unusual arrangement fascinating. The quilting brings out the patterns.

#31



BOM blocks Qulited by Carol Carter

#32






Top donated to guild Quilted by Joan Anderson



Kris Dolan made this Ohio Star, Sawtooth variation for a lap size warmer. The star fabric brings twinkle!







Top donated to the guild

Quilted by one of our members





Blocks from Linda Buesching's class Assembled and quilted by





Made from a mix of BOM blocks

Assembled by

Quilted by Joan Anderson











The blocks were in several bags from a friend Jean's stash. Her friends split it up among the guilds. The centers were appliqued by hand and stitched over the strips (also applique). The underside was cut away. Patti Voyles assembled them and drew fabric from her stash to complement the blocks. It was quilted by Melissa Nilsen for the perfect finishing touch.



This wheelchair quilt was made and donated by Melissa Nilsen. It should be very warm and cozy with the flannels used in it's construction. She also quilted and bound it.






















THANKS FOR WATCHING. IF YOU MADE OR WORKED ON ANY OF THE QUILTS, EMAIL US SO WE CAN GIVE CREDIT!

