

SCVQG HOLIDAY SHOW AND SHARE

BY CAROL CARTER

This is from Shabby Fabrics Design. Precut appliqué. I quilted the raw edges on domestic machine in 2018.



BY CAROL CARTER

This table runner was done with embroidery of adorable snowman family with a border. I quilted it on my simply sixteen. Did ruler work in borders and a simple meander around the snowman family. Done in 2020




TOUCAN BY ADVA PRICE

It's a 17" square mini quilt that i made for an Instagram swap. It's paper-pieced. Pattern by @joejuneandmae that I follow on Instagram.



SNOWFLAKES BY PATTI VOYLES

Created through a Debbie Mumm
Club project at Blazing Star. Fabric
from her collection. Snowflakes are
quilted with a large stitch
embroidery thread. The remainder
was machine quilted using free
motion on a home machine. I chose to
make it with green as the primary
color and used red in the quilting. I
have a matching pillow too!



BY YVONNE ANGEL

Not quilted yet, but his is a Christmas table runner. Fabric is a vintage Scandinavian print. I used English Paper Piecing for the stars. Only two fabrics used to create the five different stars. The pieces are cut with a special mirror.



BY DORYCE FITZGERALD

I bought this pattern in Houston last year to try out a new paper piecing technique. It uses freezer paper so you can move the paper. Also it works from the front rather than the back like traditional paper piecing. I like the result, but not sure if I'd use this technique again.



BY DORYCE FITZGERALD

Here's another holiday quilt wall hanging I made a few years ago, just because I thought it was cute.



BY BARBARA MONTEJO

These are pictures of 3 wall hangings that I made for my 3 sons this spring. While I can't be with them at Christmas time because of COVID 19, I can share in their celebration.

Son 1



BY BARBARA MONTEJO

These are pictures of 3 wall hangings that I made for my 3 sons this spring. While I can't be with them at Christmas time because of COVID 19, I can share in their celebration.

Son 2



BY BARBARA MONTEJO

These are pictures of 3 wall hangings that I made for my 3 sons this spring. W hile I can't be with them at Christmas time because of COVID 19, I can share in their celebration.

Son 3



CHRISTMAS TREE BY MELISSA NILSEN

We redecorated our front room this year, and my hubby made a quilt rack so I can hang my quilts. I plan to make one for each season to hang in the front room. This is the Christmas one that I just finished last week. It's done with curved piecing. This is a wall hanging.



SANTA ADVENT CALENDAR BY MELISSA NILSEN

I made this in a class at Pollards (in Glendora) last November. The numbers, text, and Santa outline are machine-embroidered. The Santa hat moves from pocket to pocket to mark the day.



SNOWMAN ADVENT CALENDAR BY MELISSA NILSEN

I found this cute snowman panel last summer and made it into a quilted advent calendar by attaching velcro dots to each snowman and present, and the matching velcro dot to red bows. Each day, a bow is added to the quilt. There is a pocket in the top left corner to store the bows.



SNOWMAN BY MELISSA NILSEN

I made this wall hanging in Dec 2018. The hills are appliqued and the snowman and text are machine-embroidered. The big snowflakes are the fabric print, but the smaller ones are embroidered.



SANTA POT HOLDER BY MELISSA NILSEN

I made this pot holder and towel in a class at Pollards (in Glendora) in Nov 2018. It's machine-embroidered.



ASPEN SPLENDOR BY CONNIE SITAR

I have always admired the art quilts that I see at Quilt Shows, but I had never attempted to make one. When the pandemic began, I wanted to embark a project that would keep me occupied for a long time so I decided to try my hand at making an art quilt. I worked this quilt from a photo that I had taken years ago, in Grand County Colorado, near Rocky Mountain National Park. I loved the photo for the fall colors created by the quaking aspen trees and the dirt road that lead me the forest. I tried to duplicate the natural colors in the forest, using the raw edge applique technique.



BY DEBBIE ACKERMAN

Pieced and long arm quilted by Debbie Ackerman

Farm fresh trees was a block of the month by Shabby Fabrics I started about 3 years ago and completed it this year. Don't look to closely at it as there are many mistakes but it's done, looks great from a distance and I am enjoying it in my entryway.



BY PENNY LAWRENCE

McKenna Ryan Journey of Light. The wall hanging is machine appliqué where each figure is either blanket stitched or straight stitched. The quilt is free motioned and the border has a Greek key motif. It is embellished with crystals, French knots, metallic thread and various beads. This was my first attempt at machine appliqué. I made this in 2008.



BY SUE BENNORTH

My most recent Christmas projects



BY
DOLORES
ROUX
JONES



BY DOLORES ROUX JONES



BY
DOLORES
ROUX
JONES




BY KAREN NELSON

Here is a photo of a "mini" quilt I made. It stands on a 4.6 acrylic photo frame. I got the pattern from our recent instructor Elizabeth Eastmond's website.




MERRION SQUARE BY KAREN NELSON

This is the finished Merrion Square wall hanging I made in the Elizabeth Eastmond class. 22x24



BY VIKI RETI

This wall hanging is a combination of piecing and fusable appliqué. I found the pattern at Candy's and decided to make it this year. Mostly from stash and scraps.



BY VICKI RETI

This wall hanging is a combination of piecing and fusible appliqué. I found the pattern at Candy's and decided to make it this year. Mostly from stash and scraps.



BY VICKI RETI


Christmas place mats for gifts. Got the pattern from Missouri Star on YouTube.



A SWEET AND SNOWY CHRISTMAS BY LINDA VON MOHR

I machined pieced this quilt back in 2015 using various cute Christmas fabrics I purchased from Sew 'n Sew quilt shop in Glendora. I decided to finally try to get around to doing the machine quilting now so I can snuggle with it this Christmas!

This picture shows the quilt layered and pinned ready to quilt



MORE FROM LINDA VON MOHR

This shows the cute "presents" backing fabric I chose



BY MARCIA DAINS

Christmas Cottage: Single block from a Piecemakers 12 block quilt

Went crazy with button embellishments




WE'RE AT THE END!

Thank you to everyone who shared their quilts. Hope to see more next time.



THANK YOU JOYCE!!



YES, IT'S LABELED!





A CLOSER LOOK AT THE BLOCKS















NOW, IT'S
REALLY THE
END!

