SCVQG Show and Share

November 11, 2021

Judith Chaffee

After a year, I finally finished the last of my 40 quilts for COVID nurses in a Pasadena hospital.

Thank you to Rhea for help with the binding.

The quilt in the picture is the first of 15 quilts I decided to do for COVID nurses at Henry Mayo

hospital in Santa Clarita. The flower fabric was donated by Rhea that she won in the southern CA quilt run.



Carol Carter

Mug rug
inspired from
Missouri star
quilt Turkey
Trot



These 4 quilts are all destined for the VA.

July 2021 "Star Crossed" Blocks by members.

Top assembled by Melissa Nilsen

Quilting and binding by Carol Carter



Quilt #2

June 2021 "Revised Jacob" Blocks made by members of SCVQG

Top assembled by Darlene Stump.

Quilting and Binding by Carol Carter

Wheelchair



Quilt # 3

June 2021 "Revised Jacob". Blocks made by members of SCVQG

Top assembled by Darlene Stump

Quilting and binding by Carol Carter

Wheelchair



Quilt #4

March 2021 "Four Patch Diamond Blocks" Blocks made by members of SCVQG

Top assembled by Connie Sitar


Quilting and binding by Carol Carter

Wheelchair



Jean Carter

A Jen Kingwell pattern - Gypsy Wife. Frustrating to make, but has turned out to be one of my favorite quilts.



Jean Carter

Workshop that Sue Bennorth taught using the stack n' whack technique. I used Christmas fabrics. Donna Chipperfield quilted this for me.



Jean Carter

A Tula Pink
English paper
piecing project
using all of my
own fabrics. It
took 3 months to
complete.



Sue Bennorth

 I made this quilt for the new baby that arrived across the street. I used fabric from my stash and layered, quilted and bound it all myself!!



Two quilts using the same fabric line. I bought the kit for this first one and then extra fabric because I liked the theme - Polar Opposites

This one goes to Coe who I get to meet in two weeks!



My sister calls this one an "I spy" quilt because the child can find matching things. It goes to her grandson.

It is a pattern out of Quilts from the Quiltmaker's Gift and is really simple to strip piece.



Made from blocks and a lot of scraps given to me by a friend. The quilt is a specialized form of Stack n Whack called a one block wonder. It goes to my great niece Riley who I will be visiting soon.






"Water Lily" based on a pattern in the first 9 degree ruler book. This is done from strip sets, cut on the diagonal. I did all the quilting.

This is one possible project for a workshop.




At a publisher seminar, I took a class from Louisa Smith with techniques in her book Strips and Curves. The quilts in her book are amazing. You basically use strips to build your fabric and then cut out the pies and L shapes and arrange them as you see fit. This reminds me of the con-trail out of an SR-71 (you need to see it to understand, balls of fire!

Another possible workshop for next year.



Jeanae Graham

 This quilt is made by Jeanae, a visitor tonight. Quilted by Joyce Wilkinson



Pattern based on "Heartstrings" by Gail Yakos. I quilted it on a domestic machine using a walking foot.



I had previously made a quilt with similar stars, which use a triangle ruler, and decided to swap out the corners with curved piecing blocks for a very different look. I quilted it on a domestic machine using a walking foot.




"Morroccan Vibes" by Sew Knd of Wonderful. I quilted it on a domestic machine using a walking foot.



Pattern is "Lucky" by Sew Kind of Wonderful. I quilted it on a domestic machine using a walking foot.



Design is adapted from "Paw of the Bear" by Pam Bono Designs. I quilted it on a domestic machine using a walking foot.



Star blocks are "Evening Star" pattern by Peggi Martin. I took her strip paper piecing workshop when she presented at the guild a couple years ago, and went right home and made 8 more blocks. But, I couldn't decide on the rest of the design for the top, so they sat in my closet ever since. I finally pulled them out and sewed them together and added a few borders to turn it into a 57" lap quilt.



That's all for this month!



This is Miss Emma - GCH CH Coaster Kees Outside of Time RN NA NAJ OF

And she is bidding y'all a "good night"