

## How specific is site-specific?

# Guidance for selecting and evaluating approaches for deriving site-specific water quality guideline values

#### Rick van Dam<sup>1</sup>, Andrew Harford<sup>1</sup>, Chris Humphrey<sup>1</sup> & Alicia Hogan<sup>2</sup>

<sup>1</sup> Environmental Research Institute of the Supervising Scientist (ERISS), Darwin, NT, Australia <sup>2</sup> NRA Environmental Consultants, Cairns, Qld, Australia

SETAC AU, 3-7 Sept 2017



## Outline

#### > The need

#### Context for site-specific GVs


- $\circ$  What they are
- Why we need them
- Decisions, complexity and gaps in guidance
- Guiding principles

#### > Types of site-specific GVs

- How can we assist end users?
- > Key messages

## The need

- Still a general lack of understanding of site-specific GVs
  - What they are
  - $\circ$  How they can be derived
  - Relative strengths and limitations
  - How they can be appropriately applied (i.e. what is fit for purpose?)
- Little new guidance on *site-specific* GVs provided as part of the revision of the Aust/NZ Water Quality Guidelines
  - Except guidance on *how* to derive GVs





## **Context for site-specific GVs**

# Context for site-specific GVs What are they? Spatial and temporal scales

#### Default GV (DGV)

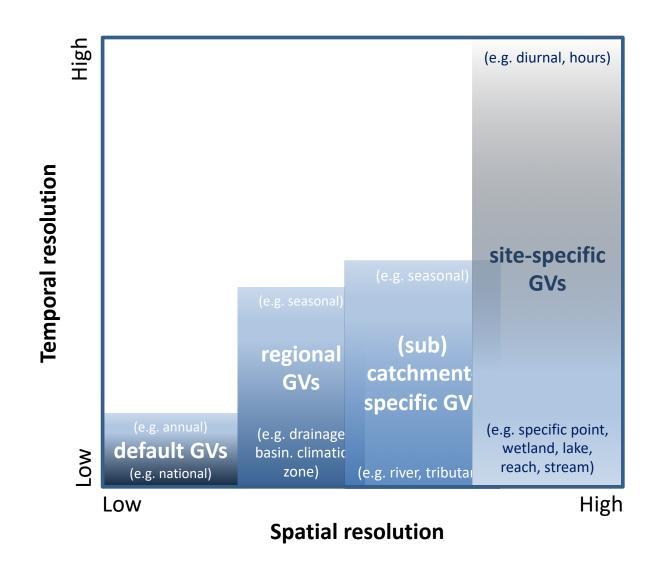
> A generic guideline value recommended for application in the absence of a more specific guideline value (e.g. site-specific)



#### **Site-specific GV**

A guideline value that is relevant to the specific location or conditions that are the focus of a given assessment or issue

## Context for site-specific GVs What are they? *Spatial and temporal scales*



Much complexity at the scale at which site-specific GVs are used

# Context for site-specific GVs Why/when are they needed?

- > Where 1. a toxicant identified as a significant hazard to the site of interest,
- > And 2. aquatic ecosystems are the key (& most sensitive) community value,
- > And 3. a default GV doesn't exist\* or the existing default GV is not appropriate/applicable
  - e.g. o Existing default GV considered too under- or over-protective
    - High conservation area
    - Local species/ecosystems of particular importance
    - Specific water quality that has potential to affect bioavailability/ toxicity of contaminant of concern
    - Nature of exposure is substantially different
    - Natural background concentrations exceed the default GV

#### > Site-specific GVs being increasingly applied in regulatory settings

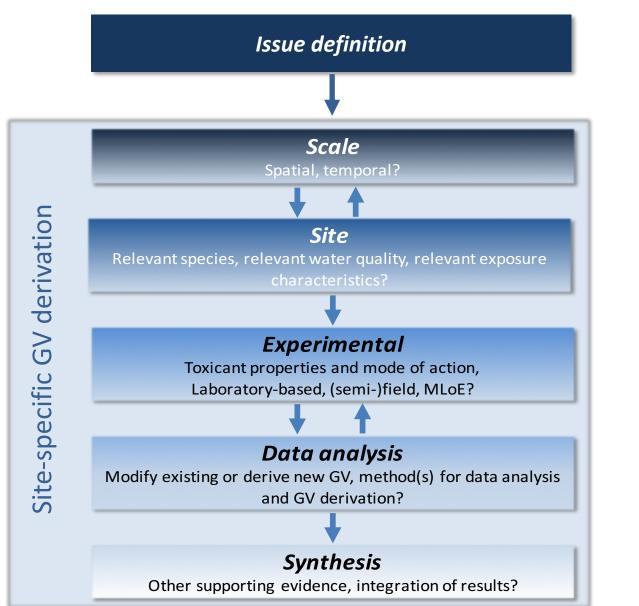
• Importance of doing it well, and for end users on all sides of the fence being informed

\* Could first consider cost-benefit of deriving *site-specific* GV versus *default* GV.

SETAC AU 2017

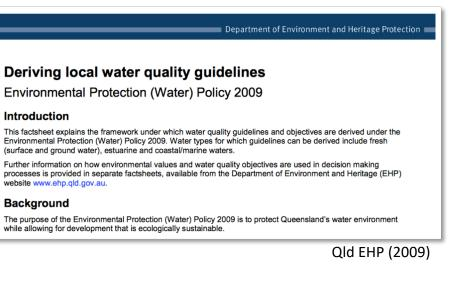
#### Context for site-specific GVs

## Decisions, complexity and gaps in guidance



How are regulators and industry meant to know

- what is good versus what is bad?
- o what is fit-for-purpose?
- what to use where?



# Context for site-specific GVs **Guiding principles**\*

- Importance of understanding the issue
- Ensuring the outcome addresses the issue and is fit-for-purpose
- Need for robust derivation methods
- Appropriate balance between prescription and flexibility
- Strengths of using multiple lines of evidence
- Importance of transparency and quality
- Importance of independent peer review
- → New guidance adds a layer beneath these principles







*SETAC AU 2017* 

1. Modifying default GVs

2. Deriving new site-specific GVs

### 1. Modify default GV to suit local conditions ('site-adapted')

- Added risk approach
- Non-local species removal ('recalculation procedure')
- Local species addition
- > Water effect ratio (WER) approach
- Adjusting default GV based on a generic toxicity correction
- Biotic ligand model



#### Ammonia

Table 8.3.7 Freshwater trigger values as total ammonia-N in  $\mu$ g/L at different pH (Temperature is not taken into consideration)

pН	Freshwater Trigger value	Marine Trigger value		
	(μg/L as total ammonia-N)	(μg/L as total ammonia-N)		
6.0	2570	5960		
6.1	2555	5870		
6.2	2540	5760		
6.3	2520	5630		
6.4	2490	5470		
6.5	2460	5290		
6.6	2430	5070		
6.7	2380	4830		
6.8	2330	4550		
6.9	2260	4240		
7.0	2180	3910		
7.1	2090	3560		
7.2	1990	3200		
7.3	1880	2840		
7.4	1750	2490		
7.5	1610	2150		
7.6	1470	1850		
7.7	1320	1560		

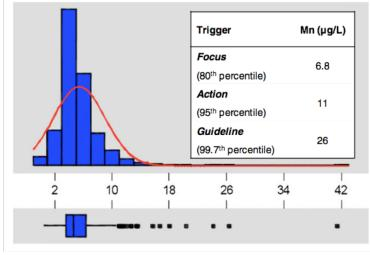
#### ANZECC & ARMCANZ (2000)

#### *SETAC AU 2017*

## **2.** Derive new site-specific GV

- Background / reference water quality approach
- > Non-local species in local water quality
- Local species in local water quality
  - supplemented with other relevant data (e.g. non-local species in 'relevant' water quality)
  - adjusted based on local data for modifiers of toxicity
- > Field or semi-field (mesocosm) data
- Multiple lines of evidence

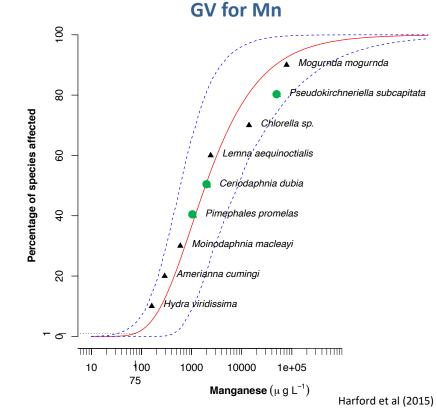




lles (2004)

## **2. Derive new site-specific GV**

- Background / reference water quality approach
- > Non-local species in local water quality
- Local species in local water quality
  - supplemented with other relevant data (e.g. non-local species in 'relevant' water quality)
  - adjusted based on local data for modifiers of toxicity
- Field or semi-field (mesocosm) data
- Multiple lines of evidence



## 2. Derive new site-specific GV

- Background / reference water quality approach
- > Non-local species in local water quality
- Local species in local water quality
  - supplemented with other relevant data (e.g. non-local species in 'relevant' water quality)
  - adjusted based on local data for modifiers of toxicity
- Field or semi-field (mesocosm) data
- Multiple lines of evidence

DOC modified U GV =  $GV_2 / (1 + 2 \times 0.09) \times (1 + DOC_{Ck} \times 0.09)$ 

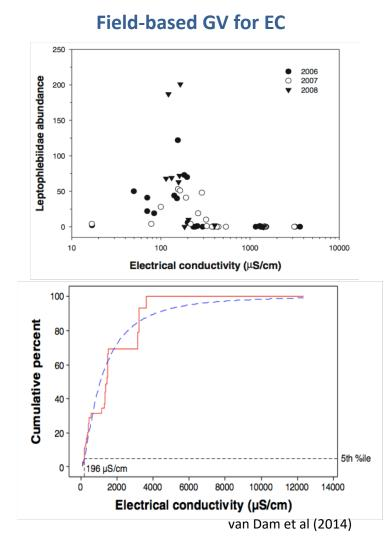
#### **Uranium GV DOC correction**

DOC in creek water (mg/L)	DOC modified U guideline value (µg/L)
2	2.8
3	3.0
4	3.2
5	3.4
6	3.7
7	3.9
8	4.1
9	4.3
10	4.5
15	5.6
20	6.6

van Dam et al (2017)

## **2.** Derive new site-specific GV

- Background / reference water quality approach
- > Non-local species in local water quality
- Local species in local water quality
  - supplemented with other relevant data (e.g. non-local species in 'relevant' water quality)
  - adjusted based on local data for modifiers of toxicity
- Field or semi-field (mesocosm) data
- Multiple lines of evidence



## 2. Derive new site-specific GV

- Background / reference water quality approach
- > Non-local species in local water quality
- Local species in local water quality
  - supplemented with other relevant data (e.g. non-local species in 'relevant' water quality)
  - adjusted based on local data for modifiers of toxicity
- Field or semi-field (mesocosm) data
- Multiple lines of evidence

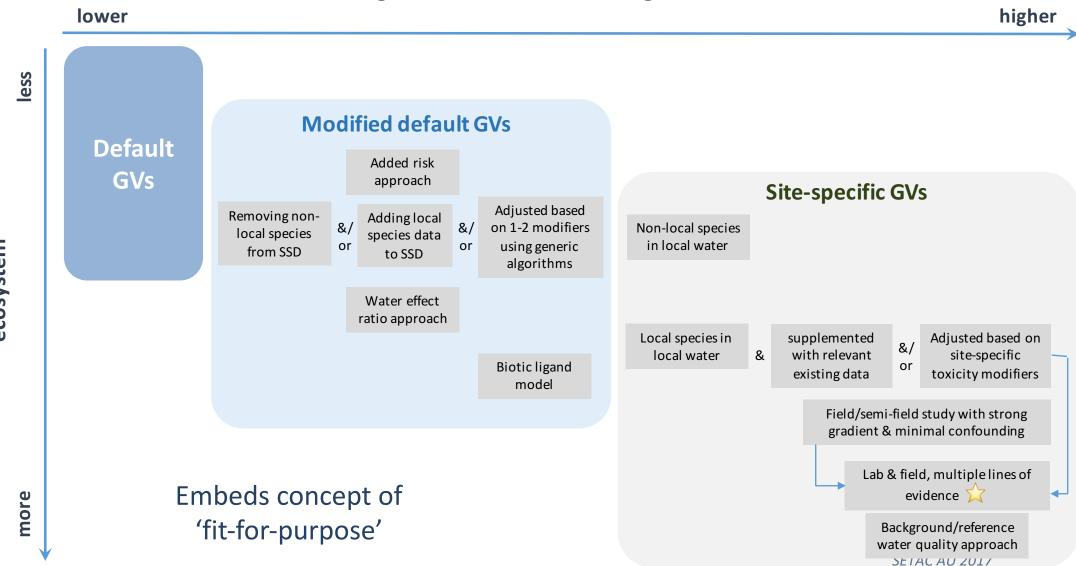
Line of evidence and response	Conditions	Candidate GVs (mg/L)
Laboratory Sub-lethal toxicity, 6 local species	Short-term: chronic 72-144 h exposures; Mg:Ca <9:1	2.5
Mesocosms Zooplankton: 4 weeks: Similarity Zooplankton: 4 weeks: Taxa number Chlorophyll a concentration: 4 weeks Chlorophyll a concentration: 8 weeks	Mid-term and sustained: chronic 4-8 week exposures; Mg:Ca <20:1	2.4 <b>2.3</b> 1.5 2.7
Billabong macroinvertebrates GTB similarity GTB taxa number SSD: All sites SSD: GTB TITAN: All minesites, filtered TITAN: All minesites, unfiltered	Long-term and sustained: average of antecedent wet and dry seasons median contaminant values; Mg:Ca ~3.5:1	5.6 <b>3.9</b> 4.7 5.0 1.3 2.4

## How can we help end users?

#### How to help end users?

### **Conceptual hierarchy of approaches**

#### Significance of the issue being assessed



Confidence that approach will protect ecosystem

#### How to help end users?

### **Document relative strengths and limitations**

Table 2 Attributes of methods that can be used to derive water quality benchmarks for specific sites.

	Scientific defensibility			Applicability				Practicality			Cost-effectiveness	
Approach	Based on biological effects data?	Considers potential for bioaccumulation	Considers site- specific conditions?	Applicable to all classes of chemicals?	Degree of site- specificity	Uncertainty in the applicability	Acceptability to stakeholders	Supports the development of numerical benchmarks	Level of complexity	Timeliness	Relative expense of implementation	Requires generation of new biological data?
Modification of existing generic benchmark (modified default, site- adapted)												
Added risk approach	No		No	No	Low	High		Yes	Low	Fast	Low	No
Recalculation procedure (species removal)	No		No	Yes	Low	High		Yes	Low	Fast	Low	No
Water effect ratio (WER) approach	Yes		Yes	Yes	Moderate	Moderate		Yes	High	Moderate	Moderate	Yes
Species addition	Yes		Yes/No	Yes	Low	Low - Moderate		Yes	Moderate	Moderate	Moderate	Yes
Adjustment based on 1-2 modifiers of toxicity	Yes		Yes	No	Moderate	Moderate		Yes	Moderate	Fast	Low	No
Biotic ligand model	Yes		Yes	No	High	Moderate		Yes	Moderate	Fast	Low	No
Derivation of new site-specific benchmark												
Background/reference water quality approach	No		No	No	Low	Low		Yes	Low	Fast	Low	No
All local species but not in local water quality	Yes		No	Yes	Low	High		Yes	Moderate	Moderate	Moderate	Yes
All local species in local water quality	Yes		Yes	Yes	High	Low		Yes	Moderate	Moderate	Moderate	Yes
Non-local species in local water quality	Yes		Yes	Yes	Moderate	Moderate		Yes	Moderate	Moderate	Moderate	Yes
All local species in local water quality supplemented with other relevant data (e.g. non-local species in similar water quality)	Yes		Yes	Yes	Moderate	Moderate		Yes	Moderate	Moderate	Moderate	Yes
All local species in local water quality with adjustment based on data for local toxicity modifying factors	Yes		Yes	Yes	High	Low		Yes	Moderate - High	Moderate - Slow	Moderate - High	Yes
Use of field or semi-field data	Yes		Yes	Yes	High	Moderate		Yes	High	Slow	High	Yes
Weight of evidence approach	Yes		Yes	Yes	High	Low		Yes	High	Slow	High	Yes

#### How to help end users?

## **Develop a site-specific GV 'applicability' classification?**

Table 3 Potential scoring system to determine the robustness of approaches used to derive biological effects-based site-specific water quality benchmarks

	effects-based site-specific water quality benchmarks.	Site-specific GV examples from ERISS					
	Element of a modified generic/site-specific benchmark	Points					
	Laboratory (single species data)	NH <sub>3</sub>	U	Mn	Mg		
	Modified generic benchmarks						
	Modified a generic benchmark by removing non-local/relevant	1	-	-	-	-	
	Incorporated corrections to the benchmark based on generic quantitative relationships for toxicity modifiers (i.e. not locally-		1 per correction	1	-	-	-
	validated)						
	Modified a generic benchmark based on the water effect ratio	(WER)	ER) 1 per species	_	-	_	_
	approach						
	Site-specific benchmarks	Site-specific benchmarks					
	Assessed toxicity to local/locally-relevant species in local water having demonstrated adequate representativeness of the asse	2 per species	16	14	12	12	
	Incorporated corrections to the benchmark based on locally-de	2 per correction	2	2		4	
	-validated quantitative relationships for relevant toxicity modif other relevant conditions	2	Z	-	4		
	Retained data for non-local species tested in similar water qua						
Table 4 Sco	oring system to determine the applicability of approaches	lerive	-	-	1	-	
biological	effects-based site-specific water quality benchmarks.					C	
Category	Example of application	Points	GV Type*	-	-	-	6
	Clickale (as a lower by distance of a second second	<6		_	_	_	2
Α	Slightly/moderately disturbed ecosystems		M-D				2
B Slightly/moderately disturbed ecosystems where		>6	M-D or	-	-	-	2
	contaminant represents a moderate or higher risk		S-S	_	_	_	3
с	High ecological / conservation value ecosystems	>12	S-S				5
Č	Their ecological / conservation value ecosystems			-	-	-	2
D High ecological / conservation value ecosystems where		>20	S-S				_
	contaminant represents a moderate or higher risk			-	1	1	3
* M-D: Mo	dified default GV; S-S: Site-specific GV			19	17	14	34
					at al (2017). N	un lleufeud et e	1/2015): Ma

NH<sub>3</sub> – Mooney et al (in prep); U – van Dam et al (2017); Mn – Harford et al (2015); Mg – Humphrey et al (2017)

SETAC AU 2017

## Key messages

### Key messages

- ➤ There is no 'one size fits all' approach for site-specific GVs
  → flexibility is essential
- More guidance is needed for the selection, use and assessment of site-specific GVs
  - Available approaches
  - Strengths and limitations
  - Applicability
  - Importance of independent peer review
- > Must be done under an overarching framework/set of principles that
  - Emphasises issue definition
  - Allows adequate balance between prescription and flexibility
  - Maximises quality and rigour by appropriately using best available science
  - Recognises and ensures 'fit-for-purpose'
- Final guidance will represent a useful support tool for those deriving and assessing site-specific GVs (and hopefully will be incorporated into the new WQGs website)



#### Acknowledgments

Tom Mooney, Lisa Chandler, Andrew Butler

