

# Tulsa Garden Club

## Presents



## An NGC Design Specialty Flower Show

1 – 4 p.m., Saturday, March 20, 2021 Free Admission - Open to the Public

Tulsa Garden Center 2435 South Peoria Avenue \* Tulsa, OK 74114

#### TABLE OF CONTENTS

Show Committee	2
General Rules	3
Awards	4
Division I – Design Rules	7
Division I – Design Entry Section Chairs	10
Division I – Design Sections	10
Division II – Education Entry Chairs	15
Division II – Education Rules	14
Division II– Education Exhibits	15
Division III – Botanical Arts Rules	16
Division III - Botanical Arts Entry Section Chairs	16
Division III - Botanical Arts Horticulture	16
Division III– Botanical Arts Design	18
Division III – Botanical Arts Artistic Crafts	19
Division III – Botanical Arts Photography	20

Creativity is contagious, Pass it on.

Albert Einstein



#### SHOW COMMITTEE


Club President – Rose Schultz, roses@jswtech.com
General Chair – Judy Carter, judithmcarter@valornet.com918-355-8020
Schedule Chair – Linda Smith, artshs@gmail.com918-968-3881
Staging Chair – Judy Weaver, johnandjudy@ymail.com918-605-2124
Design Classification Chair – Nancy Moerer, nmoerer@cox.net918-938-6977
Award of Distinction Chair – Sue Lovelace, suelovelace@cox.net918-286-3226
Designer's Choice Chair – Carol Puckett, osu295@cox.net918-809-4181
Petite Design Chair – Sadie Gordon, sadiegordon@att.net918-791-4539
Table Design Chair – Kathi Blazer, khromas@gmail.com405-612-5570
Tri-Color Chair – Lynda Vance, lyndav050@gmail.com918-361-2531
Education Entry Chair – Laura Chalus, lchalus@tulsagardencenter.com918-699-9652
Botanical Arts Horticulture Chair – Cindy Davis, cdavis51554@aol.com918-645-7364
Botanical Arts Artistic Crafts Chair – Sue Hicks – ronandsueh@hotmail.com
918-704-7753 Botanical Arts Botanical Design Chair – Nancy Gleeson, ngleeson@cox.net 918-671-7746 Botanical Arts Photography Chair – Fleta Haskins, fleta@tulsaconnect.com 918-775-1009
918-704-7753 Botanical Arts Botanical Design Chair – Nancy Gleeson, ngleeson@cox.net 918-671-7746 Botanical Arts Photography Chair – Fleta Haskins, fleta@tulsaconnect.com 918-775-1009 Judges Chair – Judy Grotts, grotts@ctoc.net
918-704-7753 Botanical Arts Botanical Design Chair – Nancy Gleeson, ngleeson@cox.net 918-671-7746 Botanical Arts Photography Chair – Fleta Haskins, fleta@tulsaconnect.com 918-775-1009 Judges Chair – Judy Grotts, grotts@ctoc.net
918-704-7753 Botanical Arts Botanical Design Chair – Nancy Gleeson, ngleeson@cox.net 918-671-7746 Botanical Arts Photography Chair – Fleta Haskins, fleta@tulsaconnect.com 918-775-1009 Judges Chair – Judy Grotts, grotts@ctoc.net
918-704-7753 Botanical Arts Botanical Design Chair – Nancy Gleeson, ngleeson@cox.net 918-671-7746 Botanical Arts Photography Chair – Fleta Haskins, fleta@tulsaconnect.com 918-775-1009 Judges Chair – Judy Grotts, grotts@ctoc.net
918-704-7753 Botanical Arts Botanical Design Chair – Nancy Gleeson, ngleeson@cox.net 918-671-7746 Botanical Arts Photography Chair – Fleta Haskins, fleta@tulsaconnect.com 918-775-1009 Judges Chair – Judy Grotts, grotts@ctoc.net

You make this show a success by entering the Design, Educational, and Botanical Arts Divisions. Thank you for participating in this flower show.



#### **GENERAL RULES**

- 1. This Flower Show conforms to the standards established by National Garden Clubs, Inc. (NGC). The *NGC Handbook for Flower Shows*, revised 2017 2nd Edition (HB17), with revisions printed in *The National Gardener* magazine (TNG), is the authority for all issues not covered by the Schedule, which is the Law of the Show.
- 2. Entries are open to all members of the Tulsa Garden Club, members of the affiliate clubs of the Tulsa Garden Center, or guest members of Oklahoma Garden Clubs, Inc. and the public, provided they are approved by the Class Chairs.
- 3. All entries will be accepted beginning Friday, March 19, 2021 from noon 6:00 p.m. and Saturday, March 20, 2021 from 7:00 a.m. 9:00 a.m. at the Tulsa Garden Center.
- 4. Registration for your exhibitor number will be available during the time entries are accepted.
- 5. This schedule and the Exhibitor's Sheets for Design and Botanical Arts are available online at <u>www.tulsagardenclub.org</u> and at each Tulsa Garden Club Meeting
- 6. Entries in the Design Division and Botanical Arts Division must be pre-registered with the Section Entries Chairs. The Design and Botanical Arts Section Entries Chairs will prepare all entry cards for all section classes and place them in the section for the exhibitors. The exhibitor will prepare the plant identification card to be placed with the exhibit.
- 7. Table dimensions are expressed as width by length by height.
- 8. Exhibitor positions will be determined by order of registration for entries.
- 9. Judging will begin at 10:00 a.m. Saturday, March 20, 2021, the day of the show. Judging will be by the NGC Standard System of Awarding, as per the HB17, and additions found in *The National Gardener*.
- 10. Entries are to be removed between 4:00 pm and 5:00 pm on Saturday, March 20, 2021.
- 11. The Classification Chair for each division check exhibits for conformity to the schedule prior to judging. Final determination for conformance is the judges' responsibility.



- 12. The General Chair and Classification Chairs must be available during judging for possible consultations. They, along with the judges and clerks, are the only personnel allowed on the floor during judging.
- 13. The decisions of the judges are final. Awards may be withheld if not merited.
- 14. There must be an emphasis on FRESH plant material. No artificial plant material is permitted in any exhibit in any division.
- 15. Each exhibitor is limited to one entry per class.
- 16. The Tulsa Garden Club will strive to assure the safety of all items after arrival and placement, but is not responsible for any loss or damage to exhibits.
- 17. No plants on the state endangered species list or on the state noxious plant list will be allowed. Native wildflowers obtained legally may be entered. For information: <u>https://plants.usda.gov/threat/html;</u>

https://plants.usda.gov/noxious?rptType=state&statefips=40.

18. All entries must be pre-registered with the Class Chair by 5 p.m. March 14, 2021.

#### AWARDS

The National Garden Club Standard System of Awarding is used in all divisions.

Only one (1) first place (blue) ribbon per class or subclass; must score 95 points or more.

Only one (1) second place (red) ribbon per class or subclass; must score 85 points or more.

Only one (1) third place (yellow) ribbon per class or subclass; must score 80 points or more.

One (1) or more Honorable Mention (white) ribbons as merited; must score 75 points or more.

Judges will sign, date, and write 95+, if merited, on entry cards that do not win a blue ribbon.



#### **DESIGN DIVISION TOP EXHIBITOR AWARDS**

**Division Award – Award of Design Excellence** (HB17– p. 42) – A minimum of four (4) exhibits per class. Only one (1) award will be offered to the highest scoring blue ribbon exhibit in the entire Design Division. It is a rosette of gold ribbons.

Section Awards – Unlimited number offered (only one per section). Award of Distinction – All plant material used in the exhibit must be dried and/or treated, but not fresh. It is a rosette of brown ribbons.

**Designer's Choice Award** – Plant material used in the exhibit may be dried, treated dried and/or fresh. It is a rosette of purple ribbons.

**Petite Award** – Will be offered to the most outstanding petite design in a show of otherwise full-sized designs. It is a small rosette of blue and white ribbons.

**Table Artistry Award** – Award for Functional and Exhibition Tables. It is a rosette of burgundy ribbons.

**Tricolor Award** – All plant material must be fresh. It is a rosette of red, blue, and yellow ribbons.

#### EDUCATIONAL DIVISION TOP EXHIBITOR AWARD

**Division Award – Educational Top Exhibitor Award** (HB17– p. 43) – A minimum of two (2) educational exhibits designated as eligible must be present. The exhibit may be the work of an individual or organization. Only one (1) award will be offered per show. It is a rosette of brown and white ribbons.

#### BOTANICAL ARTS DIVISION TOP EXHIBITOR AWARDS Section Awards


Each section must consist of at least three (3) classes with at least four (4) exhibits in each class. The exhibit must be the work of one (1) individual.

**Botanical Arts Artistic Crafts Award** – Winning exhibit must be the work of one individual and

Must contain some plant material. It is a rosette of navy blue ribbons.

**Botanical Arts Design Award** – The award is a rosette of yellow and orange ribbons.

**Botanical Arts Horticulture Award** – The award is a rosette of light brown ribbons.



**Botanical Arts Photography Award** –Photographs **must** relate to NGC goals and objectives. The award is a rosette of black and white ribbons.

#### **RECOGNITION AWARDS**

**Sweepstakes Award** – One (1) award will be given for the Overall Flower Show. It is a rosette of green/white ribbons. Awarded to the one exhibitor scoring the most points for exhibiting in the each of the following divisions in the Overall Flower Show.

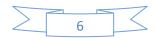
#### SPECIAL TULSA GARDEN CLUB AWARDS

**Denise Caves Creativity Award** – Awarded for the highest scoring Creative Design in the Design Division. It is a rosette of green and blue ribbons.

**Edith Bernard Award** – Awarded for the highest scoring Design by a novice\* designer in the Design Division. It is a rosette of white ribbons.

**Patty Moore Award** – Awarded for the highest scoring Exhibition Table in the Table Artistry Division. It is a rosette of two shades of blue ribbons.

\*Definition of a novice designer/exhibitor is a Tulsa Garden Club member who has not won a blue ribbon in a Tulsa Garden Club Flower Show.



#### **DIVISION I – DESIGN**

(All blue ribbon winners scoring 95 or above are eligible for the **Award of Design Excellence**.)

#### **DIVISION I – DESIGN RULES**

- The NGC Exhibit Policies are printed in the NGC Handbook for Flower Shows, revised 2017 – 2nd Edition, Ch. 7 – p. 79, Exhibiting in the Design Division, NGC Policies and Guidelines.
- 2. Plant materials permitted and not permitted in the Design Division are printed in the HB17– p. 80.
- 3. Designers may view the show site any day and/or time the Tulsa Garden Center is open.
- 4. Designers may obtain specific staging materials at any Tulsa Garden Club meeting or by appointment with the show or staging chairs. A minimum of four designs per class are required.
- 5. A minimum of four designs is required in each class.
- 6. Entry cards will be provided, filled out, and placed in your location by the Show Committee in order of registration for each class.
- 7. In an effort to educate the public, all plant material used in the design must be identified on a 3" x 5" card provided by exhibitor and placed with the entry tag. This plant material card is required for each entry. (Botanical and/or common name is acceptable.)
- 8. When design techniques are required, they must be listed on a card.
- 9. If specified the designer is required to conform to the stated description and limitations of the Design Type named in the class.

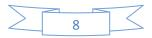
a. Traditional design is based on a single "set pattern" of geometric forms using plant material in a naturalistic manner radiating from one point with space of little importance. Plant material, forms, and colors are



integrated rather than grouped. For more information, refer to (HB17– pp.70-71).

b. Creative design is not bound by traditional patterns or styles. They are designs with a relationship between space and form. For more information, refer to (HB17 - pp. 71-72).

- 10. Rules for design types, advanced design types, table designs, and table appointments are printed in the (HB17- p.76- 80).
- 11. Some plant material must be used in every design. This includes fresh and/or dried plant material.
- 12. Plant material need not be grown by the exhibitor.
- 13. Exhibitor may enter multiple classes within the Design Division, but only one (1) design per class.
- 14. The Design entered into competition must be the work of only one (1) designer and that designer's name must appear on the entry card.
- 15. If the designer is unable to fulfill the assignment, it is the designer's responsibility to provide a **substitute design**.
- 16. If the designer is unavailable to transport and/or set up her/his completed design, a substitute person may enter the exhibit for the designer. The designer may still receive exhibiting credit if needed. This is permitted only for completed designs.
- 17. A single flower is not a design. Container-grown plants are fresh plant material and are permitted in the Design Division, where appropriate, but they are **never** considered floral designs. Landscapes or scenes are not permitted in the Design Division.
- 18. Religious symbols used in a design must be displayed in a respectful manner.
- 19. Painting, flocking, glittering, or dyeing of fresh plant material in any manner is **not permitted**. (All other physical embellishments of fresh plant material are permitted, such as clipping, stripping, bending, or otherwise manipulating.)
- 20. Dried plant material may be treated to alter its exterior appearance.



- 21. Backdrops **are** permitted unless stated otherwise in the class description.
- 22. Underlays **are** permitted unless stated otherwise in the class description.
- 23. Artificial flowers, foliage, fruits, and vegetables are not permitted. (Artificial is defined as "imitation" or a "copy," handcrafted or manufactured to represent and/or appear as real plant material.)
- 24. Silk, plastic, or other imitation plant material is **not permitted**.
- 25. Manufactured items simulating plant material are **not permitted**. (Examples singing/speaking flowers, motorized flowers and metallic flowers and foliage, fountains featuring metal cattails and/or water lilies.
- 26. American and other national flags are not permitted.
- 27. Living members of the animal kingdom and/or taxidermal representations are **not permitted**.
- 28. Designer is on her/his honor that the design being entered has not been previously entered or previously judged in an NGC Flower Show.
- 29. Rules for Design Types, Advanced Design Types, Table Designs, and Table Appointments are printed in the (HB17- p. 77-80).

#### **All Designs Scale of Points**


Conformance to Type –7 points; Conformance to Schedule Requirements – 7 points;

Design Principles – 48 points; Selection of Components – 8 points;

Organization of Components - 8 points; Expression - 8 points;

Distinction – 14 points;

TOTAL – 100 points.



#### **DIVISION I- DESIGN**

#### Design Classification Chair – Nancy Moerer, <u>nmoerer@cox.net</u> 918-938- 6977

#### SECTION A – Design - "School Days" Section Chair: Sue Lovelace, <u>suelovelace@cox.net</u> 918-286-3226

All correctly named blue ribbon winners scoring 95 or above are eligible for the *Award of Design Excellence* (HB17– p. 42) – rosette of gold ribbons and one *Award of Distinction* (HB17 – p. 42) – rosette of brown ribbons and the *Denise Caves Creativity Award* – rosette of green and blue ribbons.

*Edith Bernard Award* – rosette of white ribbons

All plant material used in the exhibit must be dried and/or treated, but **not** fresh.

Can only be awarded to a novice exhibitor. (A novice is defined as an exhibitor who has yet to win a blue ribbon in a National Garden Clubs, Inc flower show).


#### Class 1 – "Head, Shoulders, Knees and Toes"....... 4 entries Eligible for Edith Bernard Award

**Creative Angular Design** – (HB17– p. 73) – Creative Design emphasizing strong angles that may be acute, obtuse, reflex, right angles or combination of angles. Plant material is designer's choice, but not fresh. Exhibit not to exceed 32" in width. Staging will be on  $\frac{1}{2}$  of a 30" x 72" x 30" table covered with a black tablecloth.

#### Class 2 – "Wheels on The Bus" ...... 4 entries Eligible for Tri-Color Award

**Creative Design** – With a \*Featured Plant (HB17 – p.74) –Any part of the plant may be used. Design to be displayed on a 14" x 14" x 40" cream pedestal.

\*Featured Plant: Any flowering spring bulb, such as Daffodils, Tulips, Hyacinths.



#### Class 3 – "Ding Dong Bell"......4 entries Eligible for Edith Bernard award to Novice Exhibitors

**Creative Design** – (HB17– p. 71-72) – All plant material must be dried and/or treated, but not fresh. Staging will be on  $\frac{1}{2}$  of 30" x 96" x 30" table covered with a black tablecloth.

#### SECTION B – Design - "Happy Trails" Section Chair: Carol Puckett, <u>osu295@cox.net</u> 918-809-4181

All correctly named blue ribbon winners scoring 95 or above are eligible for the *Award of Design Excellence* (HB17 – p. 42) – rosette of gold ribbons and one *Designer's Choice Award* (HB17 – p. 42) – rosette of purple ribbon and the *Denise Caves Creativity Award* – rosette of green and blue ribbons.

*Edith Bernard Award* – rosette of white ribbons

All plant material used in the exhibit must be dried and/or treated, but **not** fresh.

Can only be awarded to a novice exhibitor. (A novice is defined as an exhibitor who has yet to win a blue ribbon in a National Garden Clubs, Inc flower show).


#### Class 4 – "Over the River and Through the Woods"....... 4 entries Eligible for Edith Bernard award to Novice Exhibitors

**Creative Tubular Design** – (HB17– p. 77) – Staging in front or on a mirror is not acceptable. Staging will be on 1/3 of 30" x 96" x 30" table covered with a black tablecloth. All plant material is designer's choice and may be dried, treated and or fresh. Completed design not to exceed 32" in width.

#### 

**Traditional Design** - (HB17- p. 70-71) - All plant material is designer's choice and may be dried,

Treated and or fresh. Completed design not to exceed 32" in width. Staging will be on 1/3 of 30" x 96" x 30" table covered with a black tablecloth.




#### 

**Reflective Design** – (HB17 – p. 75) – a Creative Design containing reflective materials giving back images of light to the viewer. The reflective materials are an integral part of the overall design. All plant material is designer's choice and may be dried, treated and or fresh. Staging in front or on a mirror is **not** acceptable. Staging will be on 1/3 of 30" x 96" x 30" table covered with a black tablecloth. Completed design not to exceed 32" in width.

#### SECTION C – Design - "Come Follow Me" Section Chair: Lynda Vance, <u>lyndav050@gmail.com</u> 918-361-2531

All correctly named blue ribbon winners scoring 95 or above are eligible for the *Award of Design Excellence* (HB17 – p. 42) – rosette of gold ribbons, one *Tricolor Award* (HB17 – p. 43) – rosette of red, blue and yellow ribbons and the *Denise Caves Creativity Award* – rosette of green and blue ribbons. All plant material **must** be fresh. Non-plant material may be included. Backdrops and underlays permitted unless stated otherwise.



#### SECTION D – Petites - "Twist and Shout" Section Chair: Sadie Gordon, <u>sadiegordon@att.net</u> 918-791-4539

All correctly named blue ribbon winners scoring 95 or above are eligible for the *Award of Design Excellence* (HB17– p. 42) – rosette of gold ribbons and one *Petite Award* (HB17 – p. 43) – small rosette of blue and white ribbons and the *Denise Caves Creativity Award* – rosette of green and blue ribbons.

Edith Bernard Award – rosette of white ribbons

All plant material used in the exhibit must be dried and/or treated, but **not** fresh.

Can only be awarded to a novice exhibitor. (A novice is defined as an exhibitor who has yet to win a blue ribbon in a National Garden Clubs, Inc flower show). Backdrops and underlays permitted.


#### Class 10 – "If You're Happy and You Know It"......4 entries Eligible for Edith Bernard award to Novice Exhibitors

**Creative Design** – (HB17– p.70-72) – All plant material used in the design **must** be dried. Exhibit not to exceed 6" in any direction. Staged on a black riser on a 30" x 96" x 30" table covered with a black tablecloth.

#### Class 11 – "Hokey Pokey" ...... 4 entries Eligible for Edith Bernard award to Novice Exhibitors

**Creative Design** – (HB17-70-72) Plant material may be dried, treated or fresh. Exhibit not to exceed 8" in any direction. Staging will be on a black riser on a 30" x 96" x 30" table covered with a black tablecloth.

SECTION E – Table Designs - "Pat-A-Cake" Section Chair: Kathi Blazer, <u>kathiblazer@gmail.com</u> 405-612-5570



All correctly named blue ribbon winners scoring 95 or above are eligible for the *Award of Design Excellence* (HB17– p. 42) – rosette of gold ribbons and one *Table Artistry Award* (HB17 – p. 43) – rosette of burgundy ribbons, and for the **Tulsa Garden Club** *Patti Moore Award* – a rosette of two shades of blue ribbons. Plant material used in the exhibit may be dried, treated dried and/or fresh. Exhibitor has freedom to choose other components within NGC policies.



#### **DIVISION II - EDUCATION**

#### Entry Chair: Laura Chalus, <u>lchalus@tulsagardencenter.com</u> 918-699-9652

#### **DIVISION II – EDUCATION – RULES**

- 1. The NGC Exhibit Policies are printed in the NGC Handbook for Flower Shows, revised 2017 2nd Edition, Ch. 8, Education Division, p. 85.
- 2. Education Exhibits **may** be the work of more than one individual or organization unless a Student Judge or an Accredited Judge is seeking exhibiting credit for preparing an education exhibit.
- 3. For an Educational Top Exhibitor Award an exhibit must occupy a minimum of eighteen (18) square feet surface area.
- 4. Exhibits will be staged on a 30" x 96" x 30" table covered with a black tablecloth furnished by the staging committee.
- 5. Some plant material is required.
- 6. Exhibits are competitive.

#### **Education Exhibits Scale of Points**

Educational Value – Interest to Viewer – 25 points; Clear, concise presentation – 15 points; Adequate signage – 10 points; Conforms to NGC Objectives – 10 points; Staging – Craftsmanship/Technique – 10 points; Distinction – 10 points; Creativity and Expression – 20 points; TOTAL – 100 points

#### SECTION A - "I'll Tell You A Story"

#### Exhibit 1 – "Lengthening Days"

**Educational Exhibit** – (HB 17- p.29-30) Exhibit must occupy a minimum of 18 square feet surface area. A black tablecloth will be provided by Staging, if desired.

#### Exhibit 2 – "A Seasonable Song"

**Educational Exhibit** – (HB 17- p.29-30) Exhibit must occupy a minimum of 18 square feet surface area. A black tablecloth will be provided by Staging, if desired.



#### DIVISION III BOTANICAL ARTS - "The Enormous Turnip" Section Chair: Cindy Davis, <u>cdavis51554@aol.com</u> 918-645-7364


#### **BOTANICAL ARTS RULES**

- 1. The NGC Exhibit Policies are printed in the *NGC Handbook for Flower Shows*, revised 2017 2nd Edition p. 91.
- 2. All Botanical Arts Design, Horticulture, and Artistic Craft exhibits must contain some plant material.
- 3. All plant material should be identified with correct binomial names either individually or with a diagram.
- 4. No artificial plant material is permitted in any exhibit.
- 5. The Scale of Points for judging Botanical Arts Design, Horticulture, Artistic Crafts, and Photography are listed in the (HB17–pp.129-131

#### Botanical Arts Horticulture Section A – "How Does A Plant Grow?"

#### **Botanical Arts**

- 1. Eligible for the Botanical Arts Horticulture Award (HB17– pp. 44, 91) rosette of light brown ribbons.
- 2. All exhibits must be correctly named by its binomial or currently accepted scientific designation.
- 3. No additional embellishments (dyes, glitter, spray paint, or manipulation such as cutting or twisting) permitted. Materials such as Petal-Proof<sup>©</sup>, Super Surface Sealer<sup>©</sup> or hairspray are permitted to prevent shattering of fragile flowers, seed heads, etc. Entries may be treated by drying, pressing, glycerinizing, skeletonizing, etc.
- 4. All horticulture tables are covered with a black tablecloth.
- 5. Staging of plant material is at the discretion of the exhibitor.
- Unless specified in Class rules, all exhibits shall be judged by the Horticulture Scale of Points located in the (HB17 – p.129-130)



 All entries must be preregistered by 5 p.m. March 16, 2021 with Cindy Davis at <u>cdavis51554@aol.com</u> – 918-645-7364.

#### Class 1 – "What's Growing in Grandma's Garden?"

**Minimum 4 entries, Max. 6 entries Manipulated Plants** – (HB.p.93) – Must be a live plant, which has been manipulated. (Examples: topiary, grafted cacti, lucky bamboo). Displayed on  $1/4^{\text{th}}$  of a 30''x96''x30'' table covered with a black tablecloth.

#### Class 2 - "The Boy Who Grew Dragons"

**Minimum 4 entries, Max. 6 entries Fairy Garden** – (HB.17- p.92) – A miniature garden. Allotted space shall be no larger than 14" X 14" and must include some live plant material. All types of accessories permitted. Each plant specimen must be correctly labeled with the current scientific designation in a manner that easily identifies the plants location in the garden. This may be done on a 3" x 5" card. Horticulture Scale of Points for Combination Plantings (HB17- p.130) will be used. Exhibits will be displayed on <sup>1</sup>/<sub>4</sub> of a 30"x96'x30' table covered in a black tablecloth.

#### Class 3 – "Penguin and Pinecone"

Class 4 – "Kindness Grows".....Minimum 4 entries, Max. 6 entries Dried Flowers – (HB.17– p.92) can be air dried, pressed, dipped in a desiccant, dried in a convection oven or by glycerinizing. Amount of staging of plant material is at the discretion of the exhibitor. Table space not to exceed 13"x14", height not specified. Exhibits will be displayed on ¼ of a 30"x96'x30' table covered in a black tablecloth.



#### Botanical Arts Design Section B – "This Little Artist" Section Chair: Nancy Gleeson, ngleeson@cox.net

tion Chair: Nancy Gleeson, <u>ngleeson(a)cox.n</u> 918-671-7746

#### **Botanical Arts Design Rules**

- 1. The NGC rules for Botanical Arts Design are printed in the *Handbook for Flower Shows*, Chapter 10, pages 93-94.
- 2. All exhibits must contain some plant material.
- 3. No artificial plant material permitted in any exhibit.
- 4. Components include plant material and other found objects.
- 5. Staged in upright position on walls, easels or other vertical structures.
- 6. All exhibits must include a card listing all plant material used in the design.
- Eligible for the *Botanical Arts Design Award* (HB17– pp. 44, 93) rosette of yellow and orange ribbons.
- Judged by the Design Scale of Points located in the HB17, Ch. 14 – p. 130.

#### **All Designs Scale of Points**

Conformance to Type -7 points; Conformance to Schedule Requirements -7 points:

Requirements – 7 points;

Design Principles – 48 points; Selection of Components – 8 points; Organization of Components

8 points;

Expression – 8 points; Distinction – 14 points; TOTAL – 100 points.

#### Class 5 – "The Most Magnificent Thing"......4 entries Bonded Design

**Collage** (HB17– p. 93) – Abstract Design created on a background foam board with the design not to exceed 20" x 30" with a dominance of components attached in a non-realistic arrangement. Must contain some plant material. Other found objects allowed unless prohibited by General Rules of the Show. Staging will be on an easel provided by staging. Plant material card required. Exhibits will be displayed on  $\frac{1}{4}$  of a 30"x96'x30' table covered in a black tablecloth.



#### Botanical Artistic Crafts Section C – "Anywhere Artist" Section Chair: Sue Hicks, <u>ronandsueh@hotmail.com</u> 918-704-7753

#### **Botanical Artistic Crafts Rules**

- 1. The NGC rules for Botanical Arts Crafts are printed in the *Handbook for Flower Shows*, Chapter 10, pages 94-95.
- 2. Exhibit must contain some fresh and/or dried plant material. Only dried material may be treated.
- 3. No artificial, endangered or locally invasive plant material may be used.
- 4. A 3" x 5" card listing plant material must be included with all artistic craft entries.
- 5. Eligible for the *Botanical Arts Artistic Crafts Award* rosette of navy blue ribbons.
- 6. Judged by the Artistic Crafts Scale of Points located in the (HB17 p.131).



#### **Artistic Crafts Scale of Points**

Conformance – 25 points; Design – 30 points; Craftsmanship/Technique – 25 points; Distinction – 20 points; TOTAL – 100 points.

#### **Botanical Arts Crafts**

#### Class 9 – "Through the Window" 4 entries

Artistic Craft Decoration Dried Flower Plaque – (HB17 - p. 95) - A creative picture 12" or less in any direction including embellishments to be staged on an easel placed on 1/8 of a 30" x 96" x 30" table covered with a black tablecloth.

#### **Botanical Arts Photography "Oh, the Places You'll Go"**

Section D – "Photography Chair – Fleta Haskins <u>fleta@tulsaconnect.com</u> – 918-775-1009

#### Botanical Arts Photography Rules The NGC Exhibit Policies are printed in the *Handbook for Flower Shows,* Chapter 10, Photography, pages 95-96.

- 1. Classes are open to all photographers regardless of skill level.
- 2. Exhibit must be the work of one individual under whose name it is registered.



- 3. An Exhibitor may enter as many classes as desired but only one exhibit per class.
- 4. Photographs being entered cannot have been previously entered or judged in an NGC Flower Show.
- 5. All exhibits must relate to horticulture, gardening, design or other NGC goals, objectives and/or initiatives.
- 6. All entries must be 8"x10" mounted on foam core cut to 11"x14". No frames are allowed.
- 7. Entries may be black and white or color and may have a vertical (portrait) or horizontal (landscape) orientation.
- 8. Professional printing and matting is permitted.
- 9. Images will be displayed on a 30"x96'x30" table covered with a black tablecloth and displayed individually on easels. Table, tablecloth and easel will be provided by Staging.
- Exhibitors are encouraged to label photographed plant material, preferably with current scientific designation on a 3"X5" card lying flat in front of the photo.
- 11. Creative techniques including color or clarity enhancement, removal of part of the image, cropping, combining images, or distorting the original subject must be the work of the Exhibitor.
- 12. Information to include on the back of the foam core: name, address, phone, email, class number and class name. The top of the photograph must be indicated.
- 13. Eligible for the *Botanical Arts Photography Award* rosette of black and white ribbons.
- 14. Judged by the Photography Scale of Points located in the HB17, Ch. 14 p. 131.
- All entries require preregistration by five o'clock, March 16, 2021 with Fleta Haskins, <u>fleta@tulsaconnect.com</u> 918-775-1009.



#### **Photography Scale of Points**

Conformance – 5 points; Interpretation of Class Title – 10 points; Composition – 25 points;

Artistry/Creativity – 25 points; Technical Achievement – 25 points; Distinction – 10 points;

TOTAL – 100 points.


#### Photography

Class 11 – "Picture This"......Minimum 4 entries, Max. 12 entries A Single Photo, (HB17– pp. 95-96) – A macro photograph is an extreme closeup image (some plant material required) in which the size of the subject is greater than life size. Photos will be placed on an easel provided by staging.


**Class 12 – "The Giving Tree".Minimum 4 entries, Max. 12 entries A Single Photo – Landscape** (HB17– pp. 95-96) – A photograph with a large depth of field combining the use of a manmade structure, which highlights the plant material. Photos will be placed on an easel provided by staging.

Class 13 – "Chicka, Chicka, Boom Boom"


**Minimum 4 entries, Max. 12 entries A Single Photo – Focusing on Texture** (HB17 – pp. 95-96) – (some plant material required in the photo) incorporating texture. Photos will be placed on an easel provided by staging.



## Notes



## Notes



#### Everyone can grow in our garden!

Tulsa Garden Club, Inc. PO Box 521003 Tulsa OK 74152-1003

#### TulsaGardenClub.org

EIN 73-1359566 – 501(c)(3) Oklahoma Garden Clubs Group Exemption Member of National Garden Clubs, Inc., South Central Region of National Garden Clubs, Oklahoma Garden Clubs, Inc., Northeast District of Oklahoma Garden Clubs, and Tulsa Council of Federated Garden Clubs Affiliate/Plant Society of Tulsa Garden Center